

NOTA DI LAVORO

150.2010

Drought and Civil War in Sub-Saharan Africa

By **Mathieu Couttenier**, University of Paris 1 Panthéon-Sorbonne, CES and Sciences-Po

Raphael Soubeyran, INRA-LAMETA and IDEP Montpellier

SUSTAINABLE DEVELOPMENT Series

Editor: Carlo Carraro

Drought and Civil War in Sub-Saharan Africa

By Mathieu Couttenier, University of Paris 1 Panthéon-Sorbonne, CES and Sciences-Po

Raphael Soubeyran, INRA-LAMETA and IDEP Montpellier

Summary

In this paper, we show that drought has a positive effect on the incidence of civil war over the 1945-2005 period in Sub-Saharan Africa. We use the Palmer Drought Severity Index which is a richer measurement of drought than the measures used in the literature (rainfall and temperature) as it measures the accumulation of water in the soil in taking into account the temperature and the geological characteristics of the soil. We show that the risk of civil war increases by more than 42% from a "normal" climate to an "extremely drought" climate. Surprisingly, only 2.5% of this effect is channeled through economic growth.

Keywords: Climate Change, Drought, Civil War

JEL Classification: O10, O55, P0, Q0

We are grateful to Pierre Courtois, Mathieu Parenti, Thierry Mayer for their constructive and helpful comments. Raphael Soubeyran acknowledges financial support from the ANR project "RISECO", ANR-08-JCJC-0074-01.

Address for correspondence:

Raphael Soubeyran INRA-LAMETA 2 Place Viala 34060 Montpellier France

E-mail: soubeyra@supagro.inra.fr

Drought and Civil War in Sub-Saharan Africa*

Mathieu Couttenier[†]

Raphael Soubeyran[‡]

Abstract

In this paper, we show that drought has a positive effect on the incidence of civil war

over the 1945-2005 period in Sub-Saharan Africa. We use the Palmer Drought Severity

Index which is a richer measurement of drought than the measures used in the literature

(rainfall and temperature) as it measures the accumulation of water in the soil in taking into

account the temperature and the geological characteristics of the soil. We show that the risk

of civil war increases by more than 42% from a "normal" climate to an "extremely drought"

climate. Surprisingly, only 2.5% of this effect is channeled through economic growth.

Keywords: Climate Change, Drought, Civil War.

JEL Codes: O10, O55, P0, Q0

*We are grateful to Pierre Courtois, Mathieu Parenti, Thierry Mayer for their constructive and helpful comments. Raphael Soubeyran acknowledges financial support from the ANR project "RISECO", ANR-08-JCJC-0074-01.

[†]University of Paris 1 Panthéon-Sorbonne, CES and Sciences-Po

Mail: mathieu.couttenier@univ-paris1.fr

[‡]INRA-LAMETA and IDEP Montpellier

2 Place Viala, 34060 Montpellier, France

Mail: soubeyra@supagro.inra.fr

1

1 Introduction

"Darfur is the first of many climate wars" – Jan Egeland, former head of OCHA/UN, 2007.

Climate change will generate an increase in abnormal climatic events, such as droughts, floods and hurricanes (Intergouvernemental Panel on Climate Change, 2007). Those climatic anomalies might have disastrous consequences for countries where fresh water is scarce and whose economy depends on local agriculture. Given that the poorest of African households derive between 60% and 100% of their income from agricultural activities (Davis et al., 2007) and that they often have no access to safe water, Sub-Saharan Africa is one of the most adversely affected regions in the world by climate change. The civil war in Darfur is known as an ethnic conflict between Arabs and Black Africans but drought (and desertification) is now an agreed upon causes of the war as it increased disputes over arable land and water. Climatic anomalies increase resource competition and tensions which may escalate to civil war.

The first graph of Figure 1 shows the evolution of drought measured by the average Palmer Drought Severity Index (PDSI) in Sub-Saharan Africa (SSA) and the evolution of average PDSI for the rest of the World for the post World War II period (1945-2005). The graph suggests a break in the trend of the evolution of drought around 1980. The Sub-Saharan Africa climate is more volatile than the climate in the rest of the world over the period.² Moreover, the average PDSI value in Sub-Saharan Africa increases by more 13% from the 1945-1979 period to the 1980-2005 period whereas the average PDSI has increased only by 5% in the rest of the world. The second graph of Figure 1 shows the number of ongoing civil wars in SSA and in the rest of the world. One may draw a parallel between the increase in drought and the large number of

¹Many African people have no secure access to fresh water. Only 22% of Ethiopians, only 29% of Somalis and only 42% of Chadians have a secured access to fresh water.

²The standard deviation of PDSI is 1.4 and 0.67 for SSA and the rest of the world, respectively.

ongoing civil war in Sub-Saharan Africa during the 1980-2005 period.

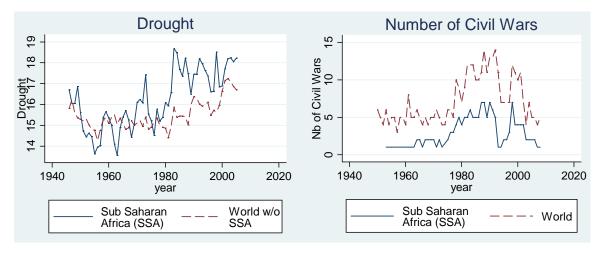


Figure 1: Drought and Number of Civil Wars since 1945

In this paper, we show that drought has a positive and robust effect on the incidence of civil war over the 1977-2005 period in Sub-Saharan Africa. We use the Palmer Drought Severity Index (PDSI) and find that the risk of civil war increases by more than 42% from a "normal" climate to an "extremely drought" climate. We then find that only 2.5% of this effect is channeled through economic growth.

Systematic studies linking climate and wars are few. The literature uses rainfall measures to assess the causal link between economic performance and civil war. The study by Miguel et al. (2004) covers the Sub-Saharan African countries for the period 1981-1999 and shows that rainfall positive variations decrease the likelihood of civil war through their positive impact on GDP. Bruckner (2009) uses a similar approach and show that civil war is more likely following an increase in population size. Ciccone (2010) provides a methodological contribution to this literature. He shows how to estimate the effect of transitory income shocks on the likelihood of civil war. Using the latest civil conflict data, he shows that civil conflicts are more likely following negative rainfall shocks and that instrumental variables estimates do not yield a robust link between transitory income shocks and civil war.

In this paper, we exploit a large dataset of a commonly used drought index in hydrology, named Palmer Drought Severity Index (Palmer, 1965). The PDSI is based on a supply and demand model of soil moisture and is calculated using precipitation and temperature data, as well as the local Available Water Content (AWC) of the soil. All the basic terms of the water balance equation can be determined, including evapotranspiration, soil recharge, runoff, and moisture loss from the surface layer. The PDSI is a richer measurement of drought than the level of precipitations as it measures the accumulation of water in the soil in taking into account the temperature and the geological characteristics of the soil.

The remainder of our paper is structured as follows. Section 2 describes data on the PDSI and the usual control variables and our estimation framework. Section 3 presents our results regarding the effect of drought on the incidence of civil war. Section 4 focuses on the economic growth channel. Section 5 concludes.

2 Data and Estimation Framework

The Palmer Drought Severity Index: The PDSI has not been widely exploited in economics (at the exception of Landon-Lane et al. (2009) for the United States). The PDSI measures the moisture departure from a climatological normal. The PDSI is based on a supply and demand model of soil moisture and is calculated using precipitation and temperature data, as well as the local Available Water Content (AWC) of the soil. All the basic terms of the water balance equation can be determined, including evapotranspiration, soil recharge, runoff, and moisture loss from the surface layer. The PDSI is a weighted cumulative sum of monthly terms measured as differences with the monthly average for the month over the 1870-2005 period. This index captures departures from the average local climatic conditions. The PDSI data is a world time

series available over 1870-2005, geolocalised and available at a resolution of 2.5 degrees by 2.5 degrees. We choose the scale [0,30] for the values of the PDSI. Using this scale, a PDSI value of 15 refers to the "normal" climatic situation. As defined by Palmer, for a PDSI value above 25, climate is said "extremely drought" whereas for a PDSI value below 5 climate is said "extremely wet". Our analysis is made at the country-year level. We agregated the monthly geolocalised PDSI data by computing the country-year average. The distribution of this variable is a normal, the average value is 15.376, which is close to the normal climatic situation and the standard deviation is 2.52, that is 16.4% of the average.

Other Usual Control Variables: We use the last version from UCDP/PRIO civil war data.⁴ This new version extends and seems to correct some coding errors of the previous one. We use the variable of civil war which is 1 for years with a number of deaths larger than 1000 and 0 otherwise. We also consider other determinants often used in the literature (Fearon and Laitin, 2003; Collier and Hoeffler, 2004). *GDP* and *Population* come from the World Bank. The *Percentage of Mountainous Terrain, Oil, U.K. and French colony* come from Fearon and Laitin (2003). *Oil* is a dummy which is 1 if the country has fuel exports exceeding one third of its exports revenue. *Polity 2* comes from the Polity IV project; its scale is the unit interval with higher values indicating stronger democratic institutions. *U.K. Colony and French Colony* are two time invariant dummies for U.K. and French colonies.

Estimation Framework: We will estimate the following equation which links civil war and drought:

$$War_{it} = \beta_0 + \beta_1 Drought_{it} + \beta_2 Z_{it} + Trends_{it} + \alpha_i + \mu_{it}$$
(1)

where i denotes the country and t denotes times. War_{it} will be either the incidence of civil war

³According to the Chi square test.

⁴http://www.prio.no/CSCW/Datasets/Armed-Conflict/UCDP-PRIO/

or civil war onset. The incidence of civil war index is a dummy variable which is 1 for years with a number of deaths larger than 1000 and 0 otherwise (peace). The civil war onset indicator is coded 1 for the first year of the civil war, 0 for each year of peace and set to missing from the second year of civil war to the last year of the civil war.

 $Drought_{it}$ is the PDSI index, Z_{it} contains other explanatory variables and μ_{it} is the error term. In most specifications we use country specific time trends $(Trends_{it})$ and country fixed effects (α_i) . Most of our estimates use the OLS procedure because using the probit estimates procedure with country fixed effects excludes countries which never experienced a civil war (and leads to consider 13 countries instead of 37). Thus, we choose to estimate all our regressions with the OLS procedure to keep a maximum of observations and control for country fixed effects (our database contains 37 countries among the 50 countries of Sub-Saharan Africa).⁵

3 Drought and the Incidence of Civil War

Our baseline estimates link the value of drought and the incidence of civil war. Table 1 contains different specifications using OLS. Our preferred specification (column (1)) runs over the 1960-2005 period and 37 countries. The level of democracy (Polity 2), available since 1960 only, restricts our sample. Drought has a positive and significant effect on the incidence of civil war. All other usual control variables have the expected signs. The size of the population has a positive effect and the number of peace years has a negative effect on the incidence of civil war. In column (2) we run the regression using supplementary control variables. Drought is robust to these inclusions and all the other variables have still the expected signs. In column (3), we introduce country-specific time trends as in Miguel et al. (2004), and in column (4) we

⁵The 37 countries are listed in the first column of Table 7.

introduce country fixed effects.⁶ In column (5) we add both country-specific time trends and country fixed effects. The results are not affected, despite the coefficient of drought is reduced.

Table 1: Drought and Civil War Incidence

	(1)	(2)	(3)	(4)	(5)
	Incidence	Incidence	Incidence	Incidence	Incidence
Drought (PDSI)	1.320***	1.446***	0.685**	0.631**	0.562**
	(0.253)	(0.282)	(0.291)	(0.273)	(0.281)
GDP Growth	-0.0645	-0.0662	-0.0608	-0.0646	-0.0476
	(0.0444)	(0.0457)	(0.0425)	(0.0447)	(0.0426)
Log Population	0.0228***	0.0193***	0.0380***	0.113***	-0.553***
	(0.00483)	(0.00583)	(0.0120)	(0.0316)	(0.185)
Peace Years	-0.00772***	-0.00661***	-0.00951***	-0.00550***	-0.00870***
	(0.000580)	(0.000601)	(0.00154)	(0.000969)	(0.00182)
Polity 2	0.0224	0.0657	0.0997	0.0699	0.203
	(0.0226)	(0.110)	(0.106)	(0.0998)	(0.143)
Polity 2 Sq.		-0.0628	-0.0999	-0.0926	-0.243
		(0.113)	(0.116)	(0.102)	(0.151)
Log % Mountain		0.00685	-0.00832		
		(0.00426)	(0.00768)		
U.k Colony		-0.141***	-0.299***		
		(0.0351)	(0.0670)		
French Colony		-0.183***	-0.357***		
		(0.0333)	(0.0650)		
Oil		0.0375*	0.0566		
		(0.0216)	(0.0391)		
Observations	1473	1426	1426	1426	1426
R-squared	0.255	0.294	0.461	0.454	0.514
Year:	1960 - 2005	1960 - 2005	1960 - 2005	1960 - 2005	1960 - 2005
Country Fixed Effect:	No	No	No	Yes	Yes
Country Specific					
Time Trends:	No	No	Yes	No	Yes

Note: Standard errors in parentheses with ***, ** and * respectively denoting significance at the 1%, 5% and 10% levels.

Due to control variables missing data (Polity IV, Growth and Population for Africa before 1960), all the previous estimates do not use the full time range of available PDSI data (1870-2005). However, the time range we have considered (1960-2005) is larger than the usual range used in the literature (typically beginning around 1980). As civil war data is available since 1945, we can ask whether drought is an old or recent determinant of civil war. Since the control variables are not available since 1945, we estimate the link between drought and the incidence of civil war with country-specific time trends and country fixed effects only. Column (1) in table 2 shows the results for the whole 1945-2005 period. The effect of drought is no more significant

⁶All time invariant variables are dropped.

and the results presented in Table 1 suggest that the effect of drought on civil war is valid for recent decades only. Figure 1 suggests a change in the trend of the evolution of drought around the end of 70°. In columns (2) and (3), we run the regression for the 1945-1976 and 1977-2005 periods, respectively. This confirms that the effect of drought on civil war is significant for the last decades only. In column (4), we add control variables for the 1977-2005 period and the results are not affected.

Table 2: Drought and Civil War Incidence (1945-2005)

	(1)	(2)	(3)	(4)
	Incidence	Incidence	Incidence	Incidence
Drought (PDSI)	0.301	0.154	0.750**	0.836**
	(0.201)	(0.164)	(0.359)	(0.364)
GDP Growth				-0.0329
				(0.0432)
Log Population				-0.550*
				(0.314)
Peace Years				-0.00456*
				(0.00276)
Polity 2				0.158
				(0.237)
Polity 2 Sq.				-0.167
				(0.228)
Observations	2257	1147	1073	992
R-squared	0.355	0.302	0.580	0.624
Year:	1945 - 2005	1945 - 1976	1977 - 2005	1977 - 2005
Country Fixed Effect:	Yes	Yes	Yes	Yes
Country Specific				
Time Trends:	Yes	Yes	Yes	Yes

Note: Standard errors in parentheses with ***, ** and * respectively denoting significance at the 1%, 5% and 10% levels.

We now provide quantifications for the effect of drought on probability of civil war. We simulate the effect of drought, everything else being constant. We quantify changes in the distribution of the probabilities of civil war incidence for the Sub-Saharan African countries using different scenarii. The probabilities are computed after a probit estimation using the same specification as Table 1 (column (2)).⁷ Typically, we consider variations in the probabilities of civil war incidence for year 2004 when climate goes from a "normal" situation (PDSI=15) to

⁷The estimated coefficient for PDSI is 5.48 and it is significant at the 10% level (Table available upon request).

an "extremely dry" situation (PDSI=25). The variation of the average probability of civil war incidence is large. In Sub-Saharan Africa, a change of climate from "normal" to "extremely dry" increases the average probability of civil war incidence for year 2004 by approximatively 42%. This probability is 7% for a "normal" climate and 12% for an "extremely dry" climate. We also make this comparison at the country level. We simulate three different probabilities of civil war for each country. First, we compute the predicted probability of civil war for each country in 2004. Second, we compute these probabilities in replacing all the PDSI values by 15, which refers to the "normal" climatic situation. Last, we compute the probabilities for PDSI values equal to 25 ("extremely dry" climate). The three predicted probabilities for each country are reported in Table 7 and Figure 2 shows the distribution for the Sub-Saharan African region for each of the three predictions (see Appendix). With a "normal" climatic situation (PDSI = 15) the probabilities of civil war are lower than 50% (per year).⁸ Moving to an "extremely dry" climate (PDSI=25), the distribution become flatter with a shift to the right and a hole appears around 50%. A group of four countries (Angola, Liberia, Sudan, Uganda) has a very high estimated probability of civil war (around 60-70%) for the "extremely dry" climate situation. Even if those four countries have a high probability of civil war with "normal" climatic conditions (PDSI=15), it increases by more than 30% when moving to a "extremely dry" climate (PDSI=25). Figure 3 shows the probabilities for the nine countries with the highest estimated probabilities of civil war for the year 2004 (see Appendix). Besides Uganda, Angola, Sudan, and Liberia, it is worth noticing that countries like Congo, Ethiopia, Mozambique and Zimbabwe could face the risk of civil war in case of drought, with predicted probabilities around

⁸But Angola with a probability 51%.

⁹Uganda and Sudan were suffering from civil war in 2004 but Angola and Liberia were not. However, Angola experienced civil war from 1975 to 1995 and from 1998 to 2002 and Liberia had one year of civil war in 2003.

20% and up to a very high predicted probability of 40% for Ethiopia. 10

These quantifications have to be interpreted cautiously as we have considered changes in drought without considering any changes in the other variables. However, this makes clear that drought has a strong effect on the risk of civil war.

4 The Economic Growth Channel

Direct and Indirect effect: Growth of gross domestic product is an important channel for the effect of drought on the incidence of civil war (see Miguel et al. (2004) and Ciccone (2010)). This is consistent with our previous estimates. We found no significant effect of GDP growth whereas it is usually significant in the literature when no measure of drought is included in the regressions. We now quantify the relative importance of GDP growth as a channel. We estimate the share of the effect of drought on the incidence of civil war that is channeled through GDP growth using the methodology of Papyrakis and Gerlagh (2007). Their methodology enables to estimate the direct effect and the indirect effect of an explanatory variable. We first estimate the link between drought and economic growth:

$$Growth_{it} = \gamma_0 + \gamma_1 Drought_{it} + \epsilon_{it}$$
 (2)

Results are presented in table 5 (see Appendix). Drought has a negative and significant effect on growth. Substituting the estimated equation of equation (2) into equation (1), we obtain the

¹⁰Congo experienced a civil war from 1997 to 1998, Ethiopia experienced civil war from 1975 to 1985 and from 1987 to 1991, Mozambique experienced a civil war from 1981 to 1991 and Zimbabwe experienced a civil war from 1976 to 1979.

overall effect of drought on the incidence of civil war:

$$Incidence_{it} = (\beta_0 + \beta_2 \widehat{\gamma}_0) + (\beta_1 + \beta_2 \widehat{\gamma}_1) Drought_{it} + \beta_2 \widehat{\epsilon}_{it} + \beta_3 Z_{it} + \beta_4 Trend_{it} + \alpha_i + \mu_{it}$$
 (3)

where β_1 represents the direct effect and $\beta_2 \widehat{\gamma}_1$ the indirect effect of drought on the incidence of civil war. Table 6 shows the estimates of various specifications of equation (3). The estimated coefficient of the effect of drought on civil war incidence is only slightly larger than it was in our baseline estimates (Table 1). This reveals that the residual effect of growth on civil war incidence is non significant, i.e the effect of growth on the incidence of civil war is fully explained by drought. Our preferred specification corresponds to column (5) of Table 6 because it includes country fixed effects and country specific time trends (see Appendix).

We now quantify the relative importance of the direct and the indirect effect of drought on the incidence of civil war. Table 3 summarizes our results. The estimated effect of drought on the incidence of civil war $\widehat{\gamma}_1$ = -0.329 comes from Table 5. The residual effect of growth on the incidence of civil war, $\widehat{\beta}_2$ = -0.0418 and the total estimated effect of drought on the incidence of the civil war ($\widehat{\beta}_1 + \widehat{\beta}_2 \widehat{\gamma}_1 = 0.576$), come from Table 6 (column (5)). The indirect effect of drought on civil war, i.e. the effect of drought that is channeled through growth, is then $\widehat{\beta}_2 \widehat{\gamma}_1 = 0.014$ and the direct effect is $\widehat{\beta}_1 = 0.562$. The economic growth channel represents only 2.5% ($\widehat{\beta}_2 \widehat{\gamma}_1/(\widehat{\beta}_1 + \widehat{\beta}_2 \widehat{\gamma}_1)$) of the total effect of drought on the incidence of civil war.

Outbreak of Civil War, Growth and Drought: The direct effect of drought may be thought to be artificial and due to GDP measurement problems. Authors have questioned the validity of poor country GDP data (Deaton, 2005; Young, 2009) and these concerns are much more salient

Table 3: Relative Contribution of the Growth Channel

Transmission Channel	\widehat{eta}_2	$\widehat{\gamma}_1$	Contribution to $\widehat{\beta}_1 + \widehat{\beta}_2 \widehat{\gamma}_1$	Relative Contribution (%)
Drought			0.562	97.5
Growth	-0.0418	-0.329	0.014	2.5
Total			0.576	100

Note: $\widehat{\beta}_2$ comes from column (5) of table 1, $\widehat{\beta}_1$ comes from table 5 and $\widehat{\beta}_1 + \widehat{\beta}_2 \widehat{\gamma}_1$ comes from column (5) of table 6

during civil war episodes. Given that African countries remain highly dependent on agriculture for both employment and economic production, with agriculture accounting for more than 50% of gross domestic product (World Bank 2009), one can think that the effect of drought on civil war is mainly channeled through economic growth. In order to provide a first insight, we estimate the link between drought and the outbreak of civil war (onset). This index is less sensitive to GDP measurement problems for civil war episodes than the civil war incidence index because it only takes the first year of civil war into account and the other years of civil war are set to missing values. Table 4 summarizes our estimates of the link between drought and civil war onset. This table shows that the direct effect of drought remains significant over the 1977-2005 period (column (3)) even when control variables are included (column (4)) and it remains non significant over the 1945-1976 period (columns (2)). Finally, one cannot exclude the possibility of a real direct effect of drought on the risk of civil war.

Table 4: Drought and Civil War Onset

	(1)	(2)	(3)	(4)
	Onset	Onset	Onset	Onset
Drought (PDSI)	0.172	0.0519	0.436**	0.423*
	(0.125)	(0.131)	(0.210)	(0.240)
GDP Growth				-0.0394
				(0.0310)
Log Population				-0.214**
				(0.109)
Peace Years				0.00349
				(0.00241)
Polity 2				0.116
				(0.172)
Polity 2 Sq.				-0.126
				(0.165)
Observations	2152	1130	987	906
R-squared	0.080	0.080	0.160	0.218
Year:	1945 - 2005	1945 - 1976	1977 - 2005	1977 - 2005
Country Fixed Effect:	Yes	Yes	Yes	Yes
Country Specific				
Time Trends:	Yes	Yes	Yes	Yes

Note: Standard errors in parentheses with ***, ** and * respectively denoting significance at the 1%, 5% and 10% levels.

5 Conclusion

We have shown that drought has a strong effect on the incidence of civil war and that this effect is not only channeled through economic growth. Drought, in altering crops and devastating livestock, reduces drastically households home consumption and increases competition for resources as drinking water and arable land. We have shown that drought has a positive and robust effect on the incidence of civil war over the 1977-2005 period in Sub-Saharan Africa. The risk of civil war increases by more than 42% from a "normal" climate to an "extremely drought" climate and only 2.5% of this effect is channeled through economic growth.

Appendix

Table 5: The Effect of Drought on Growth

	Palmer	Constant	Observations	R-squared
Growth	-0.329*	0.105***	1426	0.003
	(0.186)	(0.0301)		

Note: Standard errors in parentheses with ***, ** and * respectively denoting significance at the 1%, 5% and 10% levels.

Table 6: Drought and Civil War: Direct and Indirect Effects

	(1)	(2)	(3)	(4)	(5)	(6)
	Incidence	Incidence	Incidence	Incidence	Incidence	Incidence
Drought (PDSI)	1.338***	1.468***	0.704**	0.651**	0.576**	0.883**
	(0.262)	(0.281)	(0.289)	(0.271)	(0.280)	(0.374)
Residual GDP Growth	-0.0711	-0.0597	-0.0537	-0.0588	-0.0418	-0.0320
	(0.0483)	(0.0465)	(0.0434)	(0.0456)	(0.0434)	(0.0466)
Log Population	0.0256***	0.0193***	0.0381***	0.114***	-0.553***	-0.641*
	(0.00548)	(0.00585)	(0.0120)	(0.0316)	(0.186)	(0.362)
Peace Years	-0.00790***	-0.00660***	-0.00950***	-0.00549***	-0.00869***	-0.00449
	(0.000593)	(0.000601)	(0.00154)	(0.000970)	(0.00183)	(0.00276)
Polity 2	0.0272	0.0677	0.102	0.0710	0.206	0.160
	(0.0229)	(0.110)	(0.106)	(0.0998)	(0.143)	(0.238)
Polity 2 Sq.		-0.0647	-0.102	-0.0937	-0.245	-0.170
		(0.113)	(0.116)	(0.102)	(0.151)	(0.229)
Log % Mountain		0.00691	-0.00831			
		(0.00425)	(0.00768)			
U.k Colony		-0.142***	-0.300***			
		(0.0351)	(0.0671)			
French Colony		-0.183***	-0.357***			
		(0.0333)	(0.0651)			
Oil		0.0375*	0.0565			
		(0.0217)	(0.0391)			
Observations	1426	1426	1426	1426	1426	954
R-squared	0.258	0.294	0.461	0.454	0.514	0.623
Year:	1960 - 2005	1960 - 2005	1960 - 2005	1960 - 2005	1960 - 2005	1977 - 2005
Country Fixed Effect:	No	No	No	Yes	Yes	Yes
Country Specific						
Time Trends:	No	No	Yes	No	Yes	Yes

Note: Standard errors in parentheses with ***, ** and * respectively denoting significance at the 1%, 5% and 10% levels.

Figure 2: Estimated Distributions for the year 2004

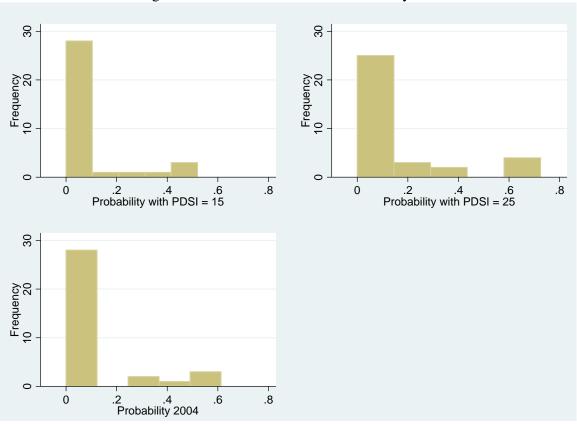


Figure 3: Cases

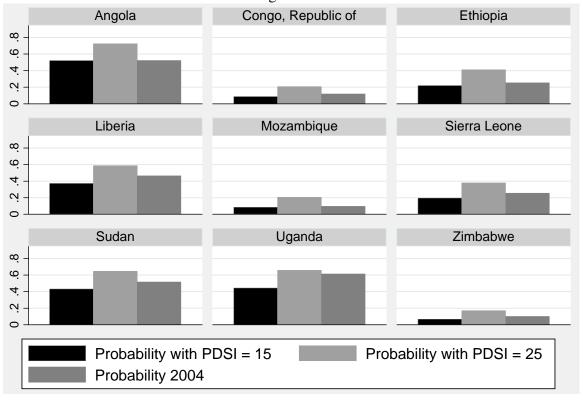


Table 7: Probabilities and Climatic Scenarii (%)

Country	PDSI in 2004	Ongoing Civil War in 2004	Estimated Probability in 2004	Estimated Probability with Drought = 15	Estimated Probability with Drought = 25	Variation between "normal" climate and
				("normal" climate)	("extremely dry" climate)	"extremely dry" climate
Uganda	22.8	Yes	61.3	44.3	65.7	48
Angola	15.1	No	52.2	52	72.5	39
Sudan	19	Yes	51.6	43.1	64.6	49
Liberia	19.3	No	46.4	37.1	58.7	58
Sierra Leone	18.6	No	25.4	19.5	37.8	93
Ethiopia	17	No	25.3	22	41.1	87
Congo, Republic of	18.3	No	11.9	8.6	20.8	140
Zimbabwe	19	No	10	6.6	17	155
Mozambique	16.3	No	9.6	8.5	20.4	141
South Africa	16.9	No	3.1	2.4	7.7	217
Chad	16.6	No	1.5	1.2	4.4	264
Nigeria	17.6	No	<1%	<1%	2	328
Cameroon	18.9	No	<1%	<1%	<1%	609
Kenya	16.5	No	<1%	<1%	<1%	673
Swaziland	22	No	<1%	<1%	<1%	843
Tanzania	18	No	<1%	<1%	<1%	831
Namibia	15.8	No	<1%	<1%	<1%	955
Lesotho	18.3	No	<1%	<1%	<1%	1034
Malawi	16	No	<1%	<1%	<1%	1026
Ghana	23.2	No	<1%	<1%	<1%	1342
Zambia	17.4	No	<1%	<1%	<1%	1191
Gabon	20	No	<1%	<1%	<1%	1329
Guinea	21.1	No	<1%	<1%	<1%	1440
Central African Republic	19.3	No	<1%	<1%	<1%	1422
Botswana	17.5	No	<1%	<1%	<1%	1375
Madagascar	16.4	No	<1%	<1%	<1%	1331
Cote d'Ivoire	21.2	No	<1%	<1%	<1%	1608
Togo	19.5	No	<1%	<1%	<1%	1596
Mauritania	17.1	No	<1%	<1%	<1%	1540
Burkina Faso	19.2	No	<1%	<1%	<1%	1649
Benin	21.3	No	<1%	<1%	<1%	1969
Niger	16.4	No	<1%	<1%	<1%	1844
Mali	16.8	No	<1%	<1%	<1%	1922
Senegal	19.2	No	<1%	<1%	<1%	2079
Equatorial Guinea	19.3	No	_	-	-	_
Eritrea	16.1	No	_	_	_	_
Somalia	15.6	No	_	-	-	_

References

- Bruckner, M. (2009). Population size and civil conflict risk: Is there a causal link? Working Papers in Economics 211, Universitat de Barcelona. Espai de Recerca en Economia.
- Ciccone, A. (2010, February). Transitory economic shocks and civil conflict. Working papers.
- Collier, P. and A. Hoeffler (2004, October). Greed and grievance in civil war. *Oxford Economic Papers* 56(4), 563–595.
- Davis, B., P. Winters, G. Carletto, K. Covarrubias, E. Quinones, A. Zezza, K. Stamoulis, G. Bonomi, and S. DiGiuseppe (2007). Rural income generating activities; a cross country comparison. Working papers, Agricultural and Development Economics Division of the Food and Agriculture Organization of the United Nations (FAO ESA).
- Deaton, A. (2005, 04). Measuring poverty in a growing world (or measuring growth in a poor world). *The Review of Economics and Statistics* 87(1), 1–19.
- Fearon, J. D. and D. Laitin (2003). Ethnicity, insurgency, and civil war. *American Political Science Review* 97(14), 75–91.
- Intergouvernemental Panel on Climate Change (2007). *IPCC Special Report: Emission Scenario*.
- Landon-Lane, J., H. Rockoff, and R. H. Steckel (2009, December). Droughts, floods and financial distress in the united states. NBER Working Papers 15596, National Bureau of Economic Research, Inc.
- Miguel, E., S. Satyanath, and E. Sergenti (2004). Economic shocks and civil conflict: An instrumental variables approach. *Journal of Political Economy* 112(4), 725–53.

Palmer, W. (1965). Meteorological drought. Research Paper 45, US Dept. of Commerce.

Papyrakis, E. and R. Gerlagh (2007, May). Resource abundance and economic growth in the united states. *European Economic Review* 51(4), 1011–1039.

Young, A. (2009). The african growth miracle. Lse working paper.

NOTE DI LAVORO DELLA FONDAZIONE ENI ENRICO MATTEI

Fondazione Eni Enrico Mattei Working Paper Series

Our Note di Lavoro are available on the Internet at the following addresses:

http://www.feem.it/getpage.aspx?id=73&sez=Publications&padre=20&tab=1
http://papers.ssrn.com/sol3/JELJOUR_Results.cfm?form_name=journalbrowse&journal_id=266659
http://ideas.repec.org/s/fem/femwpa.html
http://www.econis.eu/LNG=EN/FAM?PPN=505954494
http://ageconsearch.umn.edu/handle/35978
http://www.bepress.com/feem/

NOTE DI LAVORO PUBLISHED IN 2010

		NOTE DI ENVORO I ODEISTIED IN 2010
GC	1.2010	Cristina Cattaneo: Migrants' International Transfers and Educational Expenditure: Empirical Evidence from Albania
SD	2.2010	Fabio Antoniou, Panos Hatzipanayotou and Phoebe Koundouri: <u>Tradable Permits vs Ecological Dumping</u>
SD	3.2010	Fabio Antoniou, Panos Hatzipanayotou and Phoebe Koundouri: Second Best Environmental Policies under
0.5	0.20.0	Uncertainty
SD	4.2010	Carlo Carraro, Enrica De Cian and Lea Nicita: Modeling Biased Technical Change. Implications for Climate
0.5	20.10	Policy
IM	5.2010	Luca Di Corato: Profit Sharing under the threat of Nationalization
SD	6.2010	Masako Ikefuji, Jun-ichi Itaya and Makoto Okamura: Optimal Emission Tax with Endogenous Location
		Choice of Duopolistic Firms
SD	7.2010	Michela Catenacci and Carlo Giupponi: Potentials and Limits of Bayesian Networks to Deal with
		Uncertainty in the Assessment of Climate Change Adaptation Policies
GC	8.2010	Paul Sarfo-Mensah and William Oduro: Changes in Beliefs and Perceptions about the Natural Environment
		in the Forest-Savanna Transitional Zone of Ghana: The Influence of Religion
IM	9.2010	Andrea Boitani, Marcella Nicolini and Carlo Scarpa: Do Competition and Ownership Matter? Evidence
		from Local Public Transport in Europe
SD	10.2010	Helen Ding and Paulo A.L.D. Nunes and Sonja Teelucksingh: European Forests and Carbon Sequestration
		Services : An Economic Assessment of Climate Change Impacts
GC	11.2010	Enrico Bertacchini, Walter Santagata and Giovanni Signorello: Loving Cultural Heritage Private Individual
CD	10 0010	Giving and Prosocial Behavior
SD	12.2010	Antoine Dechezleprêtre, Matthieu Glachant and Yann Ménière: What Drives the International Transfer of
CD	12 2010	Climate Change Mitigation Technologies? Empirical Evidence from Patent Data
SD	13.2010	Andrea Bastianin, Alice Favero and Emanuele Massetti: <u>Investments and Financial Flows Induced by Climate Mitigation Policies</u>
SD	14.2010	Reyer Gerlagh: Too Much Oil
IM	15.2010	Chiara Fumagalli and Massimo Motta: <u>A Simple Theory of Predation</u>
GC	16.2010	Rinaldo Brau, Adriana Di Liberto and Francesco Pigliaru: <u>Tourism and Development: A Recent</u>
GC	10.2010	Phenomenon Built on Old (Institutional) Roots?
SD	17.2010	Lucia Vergano, Georg Umgiesser and Paulo A.L.D. Nunes: An Economic Assessment of the Impacts of the
0.5	.,,_0,,	MOSE Barriers on Venice Port Activities
SD	18.2010	ZhongXiang Zhang: Climate Change Meets Trade in Promoting Green Growth: Potential Conflicts and
		Synergies
SD	19.2010	Elisa Lanzi and Ian Sue Wing: Capital Malleability and the Macroeconomic Costs of Climate Policy
IM	20.2010	Alberto Petrucci: Second-Best Optimal Taxation of Oil and Capital in a Small Open Economy
SD	21.2010	Enrica De Cian and Alice Favero: Fairness, Credibility and Effectiveness in the Copenhagen Accord: An
		Economic Assessment
SD	22.2010	Francesco Bosello: Adaptation, Mitigation and "Green" R&D to Combat Global Climate Change. Insights
		From an Empirical Integrated Assessment Exercise
IM	23.2010	Jean Tirole and Roland Bénabou: Individual and Corporate Social Responsibility
IM	24.2010	Cesare Dosi and Michele Moretto: <u>Licences, "Use or Lose" Provisions and the Time of Investment</u>
GC	25.2010	Andrés Rodríguez-Pose and Vassilis Tselios (lxxxvi): Returns to Migration, Education, and Externalities in
66	26 2010	the European Union
GC	26.2010	Klaus Desmet and Esteban Rossi-Hansberg (Ixxxvi): Spatial Development
SD	27.2010	Massimiliano Mazzanti, Anna Montini and Francesco Nicolli: Waste Generation and Landfill Diversion
SD	28.2010	<u>Dynamics: Decentralised Management and Spatial Effects</u> Lucia Ceccato, Valentina Giannini and Carlo Gipponi: <u>A Participatory Approach to Assess the Effectiveness</u>
30	20.2010	of Responses to Cope with Flood Risk
SD	29.2010	Valentina Bosetti and David G. Victor: Politics and Economics of Second-Best Regulation of Greenhouse
30	27.2010	Gases: The Importance of Regulatory Credibility
IM	30.2010	Francesca Cornelli, Zbigniew Kominek and Alexander Ljungqvist: Monitoring Managers: Does it Matter?
GC	31.2010	Francesco D'Amuri and Juri Marcucci: "Google it!" Forecasting the US Unemployment Rate with a Google
		Job Search index
SD	32.2010	Francesco Bosello, Carlo Carraro and Enrica De Cian: Climate Policy and the Optimal Balance between
		Mitigation, Adaptation and Unavoided Damage

6 5	22 2212	
SD	33.2010	Enrica De Cian and Massimo Tavoni: The Role of International Carbon Offsets in a Second-best Climate
		Policy: A Numerical Evaluation
SD	34.2010	ZhongXiang Zhang: The U.S. Proposed Carbon Tariffs, WTO Scrutiny and China's Responses
IM	35.2010	Vincenzo Denicolò and Piercarlo Zanchettin: <u>Leadership Cycles</u>
SD	36.2010	Stéphanie Monjon and Philippe Quirion: <u>How to Design a Border Adjustment for the European Union</u>
CD	27 2010	Emissions Trading System?
SD	37.2010	Meriem Hamdi-Cherif, Céline Guivarch and Philippe Quirion: Sectoral Targets for Developing Countries:
	20 2010	Combining "Common but Differentiated Responsibilities" with "Meaningful participation"
IM	38.2010	G. Andrew Karolyi and Rose C. Liao: What is Different about Government-Controlled Acquirers in Cross-
66	20 2010	Border Acquisitions?
GC	39.2010	Kjetil Bjorvatn and Alireza Naghavi: Rent Seekers in Rentier States: When Greed Brings Peace
GC	40.2010	Andrea Mantovani and Alireza Naghavi: Parallel Imports and Innovation in an Emerging Economy
SD	41.2010	Luke Brander, Andrea Ghermandi, Onno Kuik, Anil Markandya, Paulo A.L.D. Nunes, Marije Schaafsma
		and Alfred Wagtendonk: <u>Scaling up Ecosystem Services Values: Methodology, Applicability and a Case</u>
CD	42 2010	Study Nolonius Beasti, Carlo Carrera Barreia Divid and Massima Tayani, What Should We French from
SD	42.2010	Valentina Bosetti, Carlo Carraro, Romain Duval and Massimo Tavoni: What Should We Expect from
		Innovation? A Model-Based Assessment of the Environmental and Mitigation Cost Implications of Climate- Related R&D
CD	43.2010	Frank Vöhringer, Alain Haurie, Dabo Guan, Maryse Labriet, Richard Loulou, Valentina Bosetti, Pryadarshi
SD	43.2010	R. Shukla and Philippe Thalmann: Reinforcing the EU Dialogue with Developing Countries on Climate
GC	44.2010	<u>Change Mitigation</u> Angelo Antoci, Pier Luigi Sacco and Mauro Sodini: <u>Public Security vs. Private Self-Protection: Optimal</u>
uc	44.2010	Taxation and the Social Dynamics of Fear
IM	45.2010	Luca Enriques: European Takeover Law: The Case for a Neutral Approach
SD	46.2010	Maureen L. Cropper, Yi Jiang, Anna Alberini and Patrick Baur: Getting Cars Off the Road: The Cost-
30	40.2010	Effectiveness of an Episodic Pollution Control Program
IM	47.2010	Thomas Hellman and Enrico Perotti: The Circulation of Ideas in Firms and Markets
IM	48.2010	James Dow and Enrico Perotti: Resistance to Change
SD	49.2010	Jaromir Kovarik, Friederike Mengel and José Gabriel Romero: (Anti-) Coordination in Networks
SD	50.2010	Helen Ding, Silvia Silvestri, Aline Chiabai and Paulo A.L.D. Nunes: A Hybrid Approach to the Valuation of
	00.20.0	Climate Change Effects on Ecosystem Services: Evidence from the European Forests
GC	51.2010	Pauline Grosjean (lxxxvii): A History of Violence: Testing the 'Culture of Honor' in the US South
GC	52.2010	Paolo Buonanno and Matteo M. Galizzi (lxxxvii): Advocatus, et non latro? Testing the Supplier-Induced-
		Demand Hypothesis for Italian Courts of Justice
GC	53.2010	Gilat Levy and Ronny Razin (lxxxvii): Religious Organizations
GC	54.2010	Matteo Cervellati and Paolo Vanin (lxxxvii): "Thou shalt not covet": Prohibitions, Temptation and Moral
		<u>Values</u>
GC	55.2010	Sebastian Galiani, Martín A. Rossi and Ernesto Schargrodsky (Ixxxvii): Conscription and Crime: Evidence
		from the Argentine Draft Lottery
GC	56.2010	Alberto Alesina, Yann Algan, Pierre Cahuc and Paola Giuliano (Ixxxvii): Family Values and the Regulation of
		<u>Labor</u>
GC	57.2010	Raquel Fernández (lxxxvii): Women's Rights and Development
GC	58.2010	Tommaso Nannicini, Andrea Stella, Guido Tabellini, Ugo Troiano (lxxxvii): Social Capital and Political
66	50 0040	Accountability Accountability
GC	59.2010	Eleonora Patacchini and Yves Zenou (lxxxvii): <u>Juvenile Delinquency and Conformism</u>
GC	60.2010	Gani Aldashev, Imane Chaara, Jean-Philippe Platteau and Zaki Wahhaj (lxxxvii): <u>Using the Law to Change</u>
CC	61 2010	the Custom In Consequence Product Circling and Alaisi Coring (loss ii). The Right Amount of Trust
GC SD	61.2010 62.2010	Jeffrey Butler, Paola Giuliano and Luigi Guiso (lxxxvii): <u>The Right Amount of Trust</u> Valentina Bosetti, Carlo Carraio and Massimo Tavoni: <u>Alternative Paths toward a Low Carbon World</u>
SD	63.2010	Kelly C. de Bruin, Rob B. Dellink and Richard S.J. Tol: <u>International Cooperation on Climate Change</u>
30	03.2010	Adaptation from an Economic Perspective
IM	64.2010	Andrea Bigano, Ramon Arigoni Ortiz, Anil Markandya, Emanuela Menichetti and Roberta Pierfederici: The
IIVI	04.2010	Linkages between Energy Efficiency and Security of Energy Supply in Europe
SD	65.2010	Anil Markandya and Wan-Jung Chou: Eastern Europe and the former Soviet Union since the fall of the
30	03.2010	Berlin Wall: Review of the Changes in the Environment and Natural Resources
SD	66.2010	Anna Alberini and Milan Ščasný: Context and the VSL: Evidence from a Stated Preference Study in Italy and
30	00.2010	the Czech Republic
SD	67.2010	Francesco Bosello, Ramiro Parrado and Renato Rosa: The Economic and Environmental Effects of an EU
35	07.2010	Ban on Illegal Logging Imports. Insights from a CGE Assessment
IM	68.2010	Alessandro Fedele, Paolo M. Panteghini and Sergio Vergalli: Optimal Investment and Financial Strategies
		under Tax Rate Uncertainty
IM	69.2010	Carlo Cambini, Laura Rondi: Regulatory Independence and Political Interference: Evidence from EU Mixed-
	55.2010	Ownership Utilities' Investment and Debt
SD	70.2010	Xavier Pautrel: Environmental Policy, Education and Growth with Finite Lifetime: the Role of Abatement
		Technology
SD	71.2010	Antoine Leblois and Philippe Quirion: Agricultural Insurances Based on Meteorological Indices:
		Realizations, Methods and Research Agenda
IM	72.2010	Bin Dong and Benno Torgler: The Causes of Corruption: Evidence from China
IM	73.2010	Bin Dong and Benno Torgler: The Consequences of Corruption: Evidence from China

IM	74.2010	Fereydoun Verdinejad and Yasaman Gorji: <u>The Oil-Based Economies International Research Project. The</u>
GC	75.2010	Case of Iran. Stelios Michalopoulos, Alireza Naghavi and Giovanni Prarolo (Ixxxvii): <u>Trade and Geography in the</u>
SD	76.2010	Economic Origins of Islam: Theory and Evidence ZhongXiang Zhang: China in the Transition to a Low-Carbon Economy
SD	77.2010	Valentina Iafolla, Massimiliano Mazzanti and Francesco Nicolli: <u>Are You SURE You Want to Waste Policy Chances? Waste Generation, Landfill Diversion and Environmental Policy Effectiveness in the EU15</u>
IM	78.2010	Jean Tirole: Illiquidity and all its Friends
SD	79.2010	Michael Finus and Pedro Pintassilgo: <u>International Environmental Agreements under Uncertainty: Does</u>
SD	80.2010	the Veil of Uncertainty Help? Robert W. Hahn and Robert N. Stavins: The Effect of Allowance Allocations on Cap-and-Trade System Performance
SD	81.2010	Francisco Alpizar, Fredrik Carlsson and Maria Naranjo (Ixxxviii): The Effect of Risk, Ambiguity and Coordination on Farmers' Adaptation to Climate Change: A Framed Field Experiment
SD	82.2010	Shardul Agrawala and Maëlis Carraro (Ixxxviii): Assessing the Role of Microfinance in Fostering Adaptation
SD	83.2010	to Climate Change Wolfgang Lutz (lxxxviii): Improving Education as Key to Enhancing Adaptive Capacity in Developing
SD	84.2010	Countries Rasmus Heltberg, Habiba Gitay and Radhika Prabhu (Ixxxviii): Community-based Adaptation: Lessons
SD	85.2010	from the Development Marketplace 2009 on Adaptation to Climate Change Anna Alberini, Christoph M. Rheinberger, Andrea Leiter, Charles A. McCormick and Andrew Mizrahi:
SD	86.2010	What is the Value of Hazardous Weather Forecasts? Evidence from a Survey of Backcountry Skiers Anna Alberini, Milan Ščasný, Dennis Guignet and Stefania Tonin: The Benefits of Contaminated Site
30	80.2010	Cleanup Revisited: The Case of Naples and Caserta, Italy
GC	87.2010	Paul Sarfo-Mensah, William Oduro, Fredrick Antoh Fredua and Stephen Amisah: <u>Traditional</u>
IM	88.2010	Representations of the Natural Environment and Biodiversity Conservation: Sacred Groves in Ghana Gian Luca Clementi, Thomas Cooley and Sonia Di Giannatale: A Theory of Firm Decline
IM	89.2010	Gian Luca Clementi and Thomas Cooley: Executive Compensation: Facts
GC	90.2010	Fabio Sabatini: Job Instability and Family Planning: Insights from the Italian Puzzle
SD	91.2010	ZhongXiang Zhang: Copenhagen and Beyond: Reflections on China's Stance and Responses
SD	92.2010	ZhongXiang Zhang: <u>Assessing China's Energy Conservation and Carbon Intensity: How Will the Future Differ from the Past?</u>
SD	93.2010	Daron Acemoglu, Philippe Aghion, Leonardo Bursztyn and David Hemous: <u>The Environment and Directed Technical Change</u>
SD	94.2010	Valeria Costantini and Massimiliano Mazzanti: On the Green Side of Trade Competitiveness? Environmental Policies and Innovation in the EU
IM	95.2010	Vittoria Cerasi, Barbara Chizzolini and Marc Ivaldi: The Impact of Mergers on the Degree of Competition in the Banking Industry
SD	96.2010	Emanuele Massetti and Lea Nicita: The Optimal Climate Policy Portfolio when Knowledge Spills Across Sectors
SD	97.2010	Sheila M. Olmstead and Robert N. Stavins: Three Key Elements of Post-2012 International Climate Policy Architecture
SD	98.2010	Lawrence H. Goulder and Robert N. Stavins: <u>Interactions between State and Federal Climate Change</u> Policies
IM	99.2010	
GC	100.2010	Angelo Antoci, Fabio Sabatini and Mauro Sodini: <u>The Solaria Syndrome: Social Capital in a Growing Hyper-technological Economy</u>
SD	101.2010	Georgios Kossioris, Michael Plexousakis, Anastasios Xepapadeas and Aart de Zeeuw: On the Optimal Taxation of Common-Pool Resources
SD	102.2010	ZhongXiang Zhang: <u>Liberalizing Climate-Friendly Goods and Technologies in the WTO: Product Coverage, Modalities, Challenges and the Way Forward</u>
SD	103.2010	Gérard Mondello: Risky Activities and Strict Liability Rules: Delegating Safety
GC		João Ramos and Benno Torgler: Are Academics Messy? Testing the Broken Windows Theory with a Field
IM		Experiment in the Work Environment Maurizio Ciaschini, Francesca Severini, Claudio Socci and Rosita Pretaroli: The Economic Impact of the
SD	106 2010	Green Certificate Market through the Macro Multiplier Approach Joëlle Noailly: Improving the Energy-Efficiency of Buildings: The Impact of Environmental Policy on
		Technological Innovation
SD	107.2010	Francesca Sanna-Randaccio and Roberta Sestini: <u>The Impact of Unilateral Climate Policy with Endogenous Plant Location and Market Size Asymmetry</u>
SD	108.2010	Valeria Costantini, Massimiliano Mozzanti and Anna Montini: <u>Environmental Performance and Regional</u> <u>Innovation Spillovers</u>
IM	109.2010	Elena Costantino, Maria Paola Marchello and Cecilia Mezzano: Social Responsibility as a Driver for Local Sustainable Development
GC	110.2010	Marco Percoco: Path Dependence, Institutions and the Density of Economic Activities: Evidence from Italian Cities
SD	111.2010	Sonja S. Teelucksingh and Paulo A.L.D. Nunes: <u>Biodiversity Valuation in Developing Countries: A Focus</u>
SD	112.2010	on Small Island Developing States (SIDS) ZhongXiang Zhang: In What Format and under What Timeframe Would China Take on Climate
		Commitments? A Roadmap to 2050

- SD 113.2010 Emanuele Massetti and Fabio Sferra: <u>A Numerical Analysis of Optimal Extraction and Trade of Oil under Climate Policy</u>
- IM 114.2010 Nicola Gennaioli, Andrei Shleifer and Robert Vishny: <u>A Numerical Analysis of Optimal Extraction and Trade of Oil under Climate Policy</u>
- GC 115.2010 Romano Piras: <u>Internal Migration Across Italian regions: Macroeconomic Determinants and Accommodating Potential for a Dualistic Economy</u>
- SD 116.2010 Messan Agbaglah and Lars Ehlers (lxxxix): Overlapping Coalitions, Bargaining and Networks
- SD 117.2010 Pascal Billand, Christophe Bravard, Subhadip Chakrabarti and Sudipta Sarangi (lxxxix): Spying in Multimarket Oligopolies
- SD 118.2010 Roman Chuhay (lxxxix): Marketing via Friends: Strategic Diffusion of Information in Social Networks with Homophily
- SD 119.2010 Françoise Forges and Ram Orzach (lxxxix): <u>Core-stable Rings in Second Price Auctions with Common Values</u>
- SD 120.2010 Markus Kinateder (lxxxix): The Repeated Prisoner's Dilemma in a Network
- SD 121.2010 Alexey Kushnir (lxxxix): <u>Harmful Signaling in Matching Markets</u>
- SD 122.2010 Emiliya Lazarova and Dinko Dimitrov (lxxxix): <u>Status-Seeking in Hedonic Games with Heterogeneous Players</u>
- SD 123.2010 Maria Montero (lxxxix): The Paradox of New Members in the EU Council of Ministers: A Non-cooperative Bargaining Analysis
- SD 124.2010 Leonardo Boncinelli and Paolo Pin (lxxxix): Stochastic Stability in the Best Shot Game
- SD 125.2010 Nicolas Quérou (lxxxix): Group Bargaining and Conflict
- SD 126.2010 Emily Tanimura (lxxxix): <u>Diffusion of Innovations on Community Based Small Worlds: the Role of Correlation between Social Spheres</u>
- SD 127.2010 Alessandro Tavoni, Maja Schlüter and Simon Levin (lxxxix): <u>The Survival of the Conformist: Social Pressure and Renewable Resource Management</u>
- SD 128.2010 Norma Olaizola and Federico Valenciano (lxxxix): <u>Information, Stability and Dynamics in Networks under Institutional Constraints</u>
- GC 129.2010 Darwin Cortés, Guido Friebel and Darío Maldonado (lxxxvii): <u>Crime and Education in a Model of Information Transmission</u>
- IM 130.2010 Rosella Levaggi, Michele Moretto and Paolo Pertile: <u>Static and Dynamic Efficiency of Irreversible Health</u>
 <u>Care Investments under Alternative Payment Rules</u>
- SD 131.2010 Robert N. Stavins: The Problem of the Commons: Still Unsettled after 100 Years
- SD 132.2010 Louis-Gaëtan Giraudet and Dominique Finon: On the Road to a Unified Market for Energy Efficiency: The Contribution of White Certificates Schemes
- SD 133.2010 Melina Barrio and Maria Loureiro: The Impact of Protest Responses in Choice Experiments
- IM 134.2010 Vincenzo Denicolò and Christine Halmenschlager: Optimal Patentability Requirements with Fragmented
 Property Rights
- GC 135.2010 Angelo Antoci, Paolo Russu and Elisa Ticci: <u>Local Communities in front of Big External Investors: An Opportunity or a Risk?</u>
- SD 136.2010 Carlo Carraro and Emanuele Massetti: <u>Beyond Copenhagen: A Realistic Climate Policy in a Fragmented</u>
 World
- SD 137.2010 Valentin Przyluski and Stéphane Hallegatte: <u>Climate Change Adaptation, Development, and International Financial Support: Lessons from EU Pre-Accession and Solidarity Funds</u>
- SD 138.2010 Ruslana Rachel Palatnik and Paulo A.L.D. Nunes: <u>Valuation of Linkages between Climate Change</u>, <u>Biodiversity and Productivity of European Agro-Ecosystems</u>
- SD 139.2010 Anna Alberini and Milan Ščasný: <u>Does the Cause of Death Matter? The Effect of Dread, Controllability, Exposure and Latency on the Vsl</u>
- IM 140.2010 Gordon L. Clark and Ashby H. B. Monk: Sovereign Wealth Funds: Form and Function in the 21st Century
- SD 141,2010 Simone Borghesi: <u>The European Emission Trading Scheme and Renewable Energy Policies: Credible Targets for Incredible Results?</u>
- SD 142.2010 Francesco Bosello and Fabio Eboli: REDD in the Carbon Market: A General Equilibrium Analysis
- SD 143.2010 Irene Valsecchi: <u>Repeated Cheap-Talk Games of Common Interest between a Decision-Maker and an Expert of Unknown Statistical Bias</u>
- IM 144.2010 Yolande Hiriart, David Martimort and Jerome Pouyet: <u>The Public Management of Risk: Separating Ex Ante and Ex Post Monitors</u>
- GC 145.2010 Gianmarco I.P. Ottaviano, Giovanni Peri and Greg C. Wright: <u>Immigration, Offshoring and American Jobs</u>
- SD 146.2010 Alain-Désiré Nimubona and Bernard Sinclair-Desgagné: Polluters and Abaters
- SD 147.2010 Lionel Richefort and Patrick Point: Governing a Common-Pool Resource in a Directed Network
- SD 148.2010 Friederike Mengel and Emanuela Sciubba: Extrapolation in Games of Coordination and Dominance Solvable Games
- SD 149.2010 Massimiliano Mazzanti and Antonio Musolesi: <u>Carbon Abatement Leaders and Laggards Non Parametric Analyses of Policy Oriented Kuznets Curves</u>
- SD 150.2010 Mathieu Couttenier and Raphael Soubeyran: <u>Drought and Civil War in Sub-Saharan Africa</u>

(lxxxvi) This paper was presented at the Conference on "Urban and Regional Economics" organised by the Centre for Economic Policy Research (CEPR) and FEEM, held in Milan on 12-13 October 2009.

(lxxxvii) This paper was presented at the Conference on "Economics of Culture, Institutions and Crime" organised by SUS.DIV, FEEM, University of Padua and CEPR, held in Milan on 20-22 January 2010.

(Ixxxviii) This paper was presented at the International Workshop on "The Social Dimension of Adaptation to Climate Change", jointly organized by the International Center for Climate Governance, Centro Euro-Mediterraneo per i Cambiamenti Climatici and Fondazione Eni Enrico Mattei, held in Venice, 18-19 February 2010.

(lxxxix) This paper was presented at the 15th Coalition Theory Network Workshop organised by the Groupement de Recherche en Economie Quantitative d'Aix-Marseille, (GREQAM), held in Marseille, France, on June 17-18, 2010.