

NOTA DI LAVORO

105.2010

The Economic Impact of the Green Certificate Market through the Macro Multiplier Approach

By Maurizio Ciaschini, Francesca Severini, Claudio Socci and Rosita Pretaroli, University of Macerata

INSTITUTIONS AND MARKETS Series

Editor: Fausto Panunzi

The Economic Impact of the Green Certificate Market through the Macro Multiplier Approach

By Maurizio Ciaschini, Francesca Severini, Claudio Socci and Rosita Pretaroli, University of Macerata

Summary

In the last decade, as many other European countries, the Italian Government adopted several reforms in order to increase the use of Renewable Energy Sources (RES). The liberalization of the electricity market that represents one of these reforms aims to reach environmental benefits from the substitution of fossil fuel with renewable sources. The Italian Green Certificate market was introduced in 2002 in order to accomplish this objective and represents a mechanism where a quota of renewable electricity is imposed to suppliers in proportion to their sales. The electricity industries are obliged to meet this condition by producing the quantity of renewable electricity by means of a change in their production process, otherwise they must buy a number of certificates corresponding to the quota. This mechanism changes the importance of the electricity industry first in promoting climate protection, then in terms of the impact on the economy as a whole. A policy aimed to develop the market of green certificates may lead to environmental improvement by switching the energy production process to renewable resources. But above all an increase in demand for green certificates, resulting from a reform on the quota of renewable electricity, can generate positive change in all components of the industrial production. For this purpose, the paper aims to quantify the economic impact of a reform on Green Certificate market for the Italian system by means of the Macro Multiplier (MM) approach. The analysis is performed through the Hybrid Input-Output (I-O) model that allows expressing the energy ows in physical terms (GWh) while all other ows are expressed in monetary terms (€). Moreover, through the singular value decomposition of the inverse matrix of the model, which reveals the set of key structures of the exogenous change of final demand, we identify the appropriate key structure able to obtain both the expected positive total output change and the increase of electricity production from RES.

Keywords: Environmental Policy, Hybrid I-O model, Macro Multiplier

JEL Classification: C67, E23, Q43, Q48

Address for correspondence:

Claudio Socci
Department of Communication Science
Via Armaroli 9
62100 Macerata
Italy
Phone +39 0733 258 2560

Fax +39 0733 258 2553 E-mail: socci claudio@unimc.it

The opinions expressed in this paper do not necessarily reflect the position of Fondazione Eni Enrico Mattei

Corso Magenta, 63, 20123 Milano (I), web site: www.feem.it, e-mail: working.papers@feem.it

The economic impact of the Green Certificate market through the Macro Multiplier approach

Maurizio Ciaschini, Francesca Severini, Claudio Socci* and Rosita Pretaroli

University of Macerata

In the last decade, as many other European countries, the Italian Government adopted several reforms in order to increase the use of Renewable Energy Sources (RES). The liberalization of the electricity market that represent one of these reforms aims to reach environmental benefits from the substitution of fossil fuel with renewable sources. The Italian Green Certificate market was introduced in 2002 in order to accomplish this objective and represents a mechanism where a quota of renewable electricity is imposed to suppliers in proportion to their sales. The electricity industries are obliged to meet this condition by producing the quantity of renewable electricity by means of a change in their production process, otherwise they must buy a number of certificates corresponding to the quota. This mechanism changes the importance of the electricity industry first in promoting climate protection, than in terms of the impact in the economy as a whole. A policy aimed to develop the market of green certificates may lead to environmental improvement by switching the energy production process to renewable resources. But above all an increase in demand for green certificates, resultant from a reform on the quota of renewable electricity, can generate positive change in all components of the industrial production. For this purpose, the paper aims to quantify the economic impact of a reform on Green Certificate market for the Italian system by means of the Macro Multiplier (MM) approach. The analysis is performed through the Hybrid Input-Output (I-O) model that allows expressing the energy flows in physical terms (GWh) while all other flows are expressed in monetary terms (\in) . Moreover, through the singular value decomposition of the inverse matrix of the model, which reveals the set of key structures of the exogenous change of final demand, we identify the appropriate key structure able to obtain both the expected positive total output change and the increase of electricity production from RES.

Keywords: Environmental Policy, Hybrid I-O model, Macro Multiplier

JEL classification: C67, E23, Q43, Q48.

*Corresponding author. e-mail: socci_claudio@unimc.it, Department of Communication Science, Via Armaroli 9, 62100 Macerata-Italy; Phone +39~0733~258~2560, Fax +39~0733~258~2553

1 Introduction

The Italian Green Certificates scheme (GC) represents one of the four Italian basic mechanisms that took place in 2002 after the liberalization of electricity market, which was introduced by the energy market reform (legislative decree 79/99)¹. According to the Italian GC system, all suppliers or distributors of electricity - that that lay on the network more than 100 GWh year - are compelled to produce a quota of renewable electricity in proportion to their extra sales: the quota is represented by the 2% of the excess in total production of electricity². In better words, producers are obliged to produce or purchase a quota of renewable electricity in proportion to their extra sales when they exceed the annual quota³. The production of green electricity is certificated by the Italian Authority for the Energy Services (ESM) that emits the certificates, which represent the green quality of each unit of renewable electricity generation ⁴.

A green certificates market can be organized following two different schemes depending on the identity of the agent that purchases the certificate property right. It might correspond to the energy producer and/or distributor rather than the final consumer⁵. In both cases, since every unit of renewable electricity generation is represented by the physical part and its associated green value, alongside the traditional physical electricity market, a new market is established. A market where green certificates can be accumulated and then sold, for example, when the value is increased as a result of market demand⁶.

The GC scheme aims to create a market where electricity from renewable sources can be sold with high margins of profit so that traditional electricity producing industries are stimulated to change their processes towards ways of production characterized by less costs of production and lower emissions of CO_2 ⁷. As an incentive for renewable energy sources usage in electricity production processes, the GC scheme refers to the general issue concerning policy instruments for markets that are affected by externalities. As known, in presence of negative externalities, such as costs of pollution, the Government can restore economic efficiency using command-

¹The other mechanisms introduced after the liberalization of the market are respectively: energy account both for solar photovoltaic and thermodynamic; grants form EU, National and Regional Governs; voluntary certification of quality.

 $^{^2}$ The quota has been incremented: +0.35% from 2004 to 2006 and +0.75% from 2007 to 2012.

 $^{^3}$ Many other reforms modified the Italian GC system during the last decade: financial law 2008, D.M. 18/12/2008 and law 99/09.

⁴At present, the market of GC and its development represents a crucial tool in the recent European energy policy, which fixed an an ambitious goal: the increase of 20% in the energy production by renewable sources for the year 2020.

⁵This mechanism supposes that energy consumers (households and firms) are responsible for environmental damage and gives the possibility to consider the generation of electricity from renewable sources. This setting is adopted in Denmark but it is also characterised by lofty transaction costs that make it unpopular within consumers judgment. According to the first scheme energy producers and/or distributers receive green certificates equivalent to the amount of renewable electricity produced. The policy maker imposes a quota of renewable electricity to suppliers in proportion to their sales. The operators that are subjected to the quotas have two possibilities to respect their quota: producing themselves the quantity of renewable electricity buying new technologies or, in alternative, buying each year the certificates corresponding to the quotas. The choice between this two arrangements depends on the opportunities to get a revenue from the certificate trading.

⁶In this respect the GC mechanism facilitates trade of green electricity since the obligation may be fulfilled by buying GC either together with physical electricity or separately.

⁷It is commonly known that the potential of renewable to supply energy is very high. No resource constraints exist for solar, wind, geothermal and wave, but the expansion of the hydro energy production is limited and there is no consensus as regards the limits for sustainable bio energy (Stoutenborough and Beverlin 2008, Haug 2007)

and-control regulations, or in alternative, market-based polices (Parry 2002). These approaches include taxes on Greenhouse Gas emissions by firms and subsidy programs that are known as policy instruments for dealing with externalities (Baumol and Oates 1988). In alternative to taxes and subsidies, which usually are discouraged because of their potential consequences on different income distribution between Household groups, there exist many other market-based instruments such as GC system that avoid the direct Government involvement (Goulder et al. 1999). Most European countries adopted a set of economic instruments based on price regulation mechanisms (feed-in tariffs)⁸ or quantity regulation mechanisms (tradable energy quotas or "green certificate")⁹ to encourage the production of RES electricity. Nevertheless neither the economic theory nor the practical experience in the appliance of green certificates or feed-in tariffs can suggest a clear advantage of one instrument over the other even though both two are distinct in terms of cost-efficacy¹⁰.

Under this aspect, the element that becomes more prominent is represented by the very closely interaction between policy on RES with climate change policy. It has to be stressed that the mechanisms of GC do not directly determine an environmental benefit in terms of reducing CO_2 emissions. However, the promotion of RES can be justified by the environmental improvement obtained each time the production process of energy will replace fossil fuels with renewable sources. Moreover the exigency to promote renewable energy sources in electricity generation allows considering the development of the market for GC as an opportunity to achieve economic objectives like as the positive change in total output. From that point of view, the policies designed to encourage RES usage through the green certificates system, might have major economic relevance in terms of positive impact on industrial production because of the existence of multisectoral interdependency between all components of total output. Since the level of demand for green certificates is imposed by Government through the obligation target, a policy establishing a higher target may lead both to a positive change in industrial output and a better balance between renewable and non-renewable energy.

In this respect, the paper aims to quantify the economic impact of the GC market and the change in the renewable and non-renewable energy balance. The object is to verify the effects of policies designed to promote energy from RES by means of the Hybrid multisectoral approach, which evaluates both the interdependence between all production processes and the relevance of each commodity in the whole system. The Hybrid Input-Output (I-O) model is the suitable toll in order to analyze the energy commodity that is characterized by non unitary pricings, which are ruled by regulation in primary and finally markets. This feature is inconsistent with traditional Input-Output approach which assumes unitary pricing across all commodities (Dietzenbacher

⁸Used in Germany, Spain, France and Portugal.

⁹United Kingdom, Italy, Belgium, Sweden, Netherlands and Denmark.

¹⁰Exchangeable quotas of green certificates were introduced in Netherlands, United Kingdom, Belgium, Italy, Denmark and Sweden only in 2001 for the electricity market. For an extended analysis focused on institutional setting for green certificate in these countries see Schaeffer et al. (2000), Van Dijk (2003), Jensen and Skytte (2002). Recently the European Commission has strongly encouraged the adoption of these instruments in an harmonised way with the aim of limiting the cost of European policy by allowing the development of the renewable energy sources (EC 2004).

and Stage 2006)¹¹. In this case, since the flows of energy commodity would be assessed in monetary terms the presence of administered pricings would lead to ambiguous results (Lahr 1993). Furthermore, the hybrid I-O is particularly useful in order to evaluate effects of policies designed for the GC market where the governmental quota is expressed in physical terms (GWhyear).

This approach allows expressing the flows in physical and monetary terms where the rows include flows measured in energy units (GWh) corresponding to energy deliveries. Thus by means of the hybrid I-O model it is possible to find the Leontief inverse, which can be used to compare the results between the innovative approach of the Macro Multipliers (MM) and the traditional analysis of multipliers (Ciaschini and Socci 2007). Through the MM approach that is based on the decomposition of the inverse matrix of the model, the key structure of the exogenous variable (final demand change) can be identified in order to obtain the expected total output change or the expected renewable and non-renewable energy balance (Ciaschini and Socci 2006). In fact, since the results of the traditional multipliers analysis are affected by the unrealistic structure of the exogenous shock (Ciaschini et al. 2009), the Macro Multipliers analysis overcomes this limit by the singular value decomposition (SVD) of the Leontief inverse. In fact, the MM approach allows for the identification and quantitative determination of the aggregated Macro Multipliers (MM), which lead the economic interactions, and the key structures of macroeconomic variables that either hide or activate these forces.

For this purpose, the second section illustrates the hybrid I-O model based on the Input-Output table for Italian economy for the 2005 (EUROSTAT 2008, 2009) which is integrated with the data on the RES demand in physical terms (GW_h) (ISTAT 2007). The third section describes the innovative MM approach based on the Singular Value Decomposition of the inverse matrix of the Hybrid I-O model. In the fourth section the results of the policies are showed. In particular we will implement the empirical simulation focusing on three different scenarios. The first is based on an exogenous shock on final demand that has the same structure of the observed demand vector in the I-O table. The second scenario reproduces an exogenous shock on final demand according to the dominating key structure suggested by the MM approach. This type of policy, that is oriented to achieve the maximum output change, might allow reaching a better result in terms of a better balance between energy production through fossil fuel and renewable electricity. The third one aims to quantify the impact on both the balance between renewable and non-renewable energy and output change when the exogenous shock is modelled according to a policy control structure oriented to reach the maximum change of RES production.

2 Hybrid Input-Output model

As well as the traditional I-O approach, the Hybrid I-O model allows to evaluate the effects of a final demand change on the economy as a whole given the structural interrelations among industries (Polenske 1976). But the hybrid approach also allows evaluating the effects of a policy

¹¹The hybrid Input-Output model is commonly applied to analyse the impact of environmental and energy policies because it usually avoids the limits of a monetary approach (Miller and Blair 2009).

of reform modelled in physical and monetary terms (Miller and Blair 2009).

The Hybrid I-O model represents n commodities: the index m identifies commodities whose flows are expressed in monetary term, and k identifies the energy commodity, whose flows are expressed in physical terms. Thus, the total requirement of the energy good by each commodity, which can be called "energy intensity", is expressed in physical terms (GWh) and can be easily determined by solving the Hybrid I-O model.

The fundamental equation of the model is given by:

$$\mathbf{x}^* = \mathbf{A}^* \cdot \mathbf{x}^* + \mathbf{f}^* \tag{1}$$

The vector \mathbf{x}^* is the output vector and its elements are all expressed in monetary terms (\in) with the exception of energy commodity, which is expressed in physical terms (GWh). The same detail is adopted for the elements of the the vector \mathbf{f}^* that is the vector of the hybrid final demand. Moreover, \mathbf{A}^* is the matrix of the hybrid technical coefficients that can be defined as:

$$\mathbf{A}^* = \mathbf{B}^* \cdot (\widehat{\mathbf{x}}^*)^{-1} \tag{2}$$

where matrix \mathbf{B}^* is the hybrid matrix of I-O intermediate flows.

Matrix **B** is of dimension $n \times n$ and can be defined as the following:

$$\mathbf{B}^* = \begin{cases} \mathbf{b_{ij}} & \text{where } i \text{ is commodity which is expressed in monetary terms} \\ \mathbf{b_{kj}} & \text{where } k \text{ is energy commodity which is expressed in physical terms} \end{cases}$$

Vector \mathbf{f}^* is of dimension $n\mathbf{x}1$:

$$\mathbf{f}^* = \begin{cases} \mathbf{f_i} \text{ where } i \text{ is expressed in monetary terms} \\ \mathbf{f_k} \text{ where } k \text{ is expressed in physical terms} \end{cases}$$

Vector \mathbf{f}^* is of dimension $n\mathbf{x}1$:

$$\mathbf{x}^* = \begin{cases} \mathbf{x_i} \text{ where } i \text{ is expressed in monetary terms} \\ \mathbf{x_k} \text{ where } k \text{ is expressed in physical terms} \end{cases}$$

The matrices blocks whose elements are expressed according the same measurement unit can be represented as follow:

$$\mathbf{B}^* = \begin{bmatrix} \in & \in \\ GWh \ GWh \end{bmatrix}, \ \mathbf{f}^* = \begin{bmatrix} \in \\ GWh \end{bmatrix}, \ \mathbf{x}^* = \begin{bmatrix} \in \\ GWh \end{bmatrix}$$

In this respect, according equation 2, matrix A^* is represented as:

$$\mathbf{A}^* = \begin{bmatrix} \mathbf{E}/\mathbf{E} & \mathbf{E}/GWh \\ GWh/\mathbf{E} & GWh/GWh \end{bmatrix}$$
 (3)

Therefore, the solution of the hybrid model is expressed by the equation:

$$\Delta \mathbf{x}^* = [\mathbf{I} - \mathbf{A}^*]^{-1} \cdot \Delta \mathbf{f}^* \tag{4}$$

that describes the relation between the change on policy control (final demand change, $\Delta \mathbf{f}^*$) and the resulting change in the objective variable (total output change, $\Delta \mathbf{x}^*$).

The inverse matrix can be defined as:

$$\mathbf{R}^* = [\mathbf{I} - \mathbf{A}^*]^{-1} \tag{5}$$

and represents the Leontief inverse of the hybrid model, which quantifies the direct and indirect effects of final demand on total output.

3 Macro Multiplier approach

The traditional analysis that is based on matrix \mathbf{R}^* allows to reach knowledge about the economic connection between the variables represented in the model (Round 2003). However, the predetermined structure of the exogenous shock, which must be adopted when the traditional multipliers analysis is performed, represents an important shortcoming that has led a major part of the literature to advise against this approach (Skolka 1986).

Avoiding the main criticisms associated to traditional analysis in this paper we use the Macro Multiplier (MM) in order to identifying the most convenient structure of the policy control (final demand for renewable energy) by which the shock on the economy is modelled. The innovative MM approach that is based on the Singular Value Decomposition of the Leontief inverse, can identify the most efficient structure (or a desired structure) of the control variable that generates the highest effect (or the desired one) in the policy variable (Ciaschini et al. 2009). All the measures built starting from matrix R are not independent from the structure of neither the exogenous shock vector nor of the vector on which we observe the effects. In this respect, the possibility to consider the scale effect in conjunction with the composition effect became crucial when we design the policy variable (Ciaschini 1989).

Matrix \mathbf{R}^* can be decomposed through the Singular Value Decomposition (Lancaster and Tiesmenetsky 1985) and rewritten as the product of three different matrices:

$$\mathbf{R}^* = \mathbf{Z} \cdot \mathbf{M} \cdot \mathbf{P}^T \tag{6}$$

The matrix $\mathbf{Z} = [\mathbf{z}_1 \dots \mathbf{z}_m]$ is a unitary matrix of dimension $m \times m$ whose columns represent the structures of the objective variables (the total output) through which all the results are observed and evaluated. These structures are called the key-structures of the policy-objectives. The matrix $\mathbf{P} = [\mathbf{p}_1 \dots \mathbf{p}_n]$ is a unitary matrix of dimension $n \times n$ whose rows represent the structures of the policies control. Such structures measure and establish the composition of all the possible policies control: they are called the key-structures of the policy-control. Finally, the matrix \mathbf{M} is a diagonal matrix of dimension $m \times n$ with all elements equal to zero outside the

diagonal. The elements along the diagonal represent aggregate multipliers, which are all real, positive and ordered according their magnitude as: $m_1 \ge m_2 \ge ... \ge m_p \ge 0$.

The structures identified play a fundamental role in determining the potential behaviour of the economic system: we can evaluate which will be the effect on total output of all possible final demand structures. In this respect, we note that matrix **R** hides the fundamental combinations of the policy variables (total output). Each of them is obtained multiplying the corresponding combination of final demand by a predetermined scalar, which has in fact the role of aggregated multiplier (Ciaschini et al. 2009, 2010).

The decomposition of the inverse matrix of the Hybrid I-O model can be compacted as:

$$\mathbf{R} = \begin{bmatrix} \mathbf{Z}_1 \mathbf{Z}_2 \end{bmatrix} \begin{bmatrix} M_1 & 0 \\ 0 & 0 \end{bmatrix} \begin{bmatrix} \mathbf{P}_1^T \\ \mathbf{P}_2^T \end{bmatrix}$$
 (7)

that is

$$\mathbf{R} = \mathbf{Z}_1 \cdot \mathbf{M}_1 \cdot \mathbf{P}_1^T \tag{8}$$

where \mathbf{M}_1 is a $r \times r$ diagonal matrix where m are the non-zero Macro Multipliers. \mathbf{Z}_1 $m \times r$ represents the first r columns of matrix \mathbf{Z} and is the orthonormal base in the objective space \mathbf{Z} (\mathbf{R}). In the same way \mathbf{P}_1 ($n \times r$) represents the first r columns of matrix \mathbf{P} and corresponds to the orthonormal base in the policy control space $\vartheta(\mathbf{R})$.

From this considerations it is possible to emphasize some interesting features of the decomposition proposed. If $\mathbf{R}^T \cdot \mathbf{R} = (\mathbf{Z} \cdot \mathbf{M} \cdot \mathbf{P}^T)^T \cdot (\mathbf{Z} \cdot \mathbf{M} \cdot \mathbf{P}^T) = \mathbf{P} \cdot \mathbf{M}^2 \cdot \mathbf{P}^T$ Macro Multipliers are the square root of $\mathbf{R}^T \cdot \mathbf{R}$ eigenvalues, that is $m_i = \sqrt{\lambda_i(\mathbf{R}^T \cdot \mathbf{R})}$. Moreover the policy controls key-structures \mathbf{p}_i are obtained as eigenvectors of $\mathbf{R}^T \cdot \mathbf{R}$.

Similarly, if we consider $\mathbf{R} \cdot \mathbf{R}^T = (\mathbf{Z} \cdot \mathbf{M} \cdot \mathbf{P}^T) \cdot (\mathbf{Z} \cdot \mathbf{M} \cdot \mathbf{P}^T)^T = \mathbf{Z} \cdot \mathbf{M}^2 \cdot \mathbf{Z}^T$ Macro Multipliers can also be calculated as square root of $\mathbf{R} \cdot \mathbf{R}^T$ eigenvalues, that is $m_i = \sqrt{\lambda_i(\mathbf{R} \cdot \mathbf{R}^T)}$. Moreover the vectors that represent the key structures of policy objective \mathbf{z}_i correspond to the eigenvectors of $\mathbf{R} \cdot \mathbf{R}^T$.

It is worthwhile to mention that the key structures of policy objective are different from the key structures of policy control since the matrix \mathbf{R} is not symmetrical.

$$\mathbf{R} \cdot \mathbf{p}_1 = m_1 \cdot \mathbf{z}_1 \tag{9}$$

 \mathbf{p}_1 corresponds to the dominating key structure of policy control and \mathbf{z}_1 is the corresponding key structure of the policy objective¹².

Once implemented the set of key structures both for the policy variable and the policy objective, it is necessary to focus on some methodological aspects concerning the definition of a suitable measure that allows to evaluate changes on multidimensional variables as the final

 $^{^{12}\}mathrm{All}$ methodological details about MM approach are defined in appendix B.

demand or the total output.

Given a vector that shows the value of the sectoral components of a macro variable, defining the structure of such macro variable, the delicate question of how to define its scale emerges. In other words it is fundamental to define which scalar should be associated to the disaggregate components of the macro variable in order to obtain consistent results in different levels of aggregation.

Our interest focus on multidimensional macro variables in order to operate on the multidimensional policy objectives using the multidimensional policy control. For this reason we need to consider the rotation effect with respect to the axis that all the policy vectors with constant absolute variation manifest. The matrixes through which we operate have the ability to compress and expand the vectors. The axis rotation alters vectors coordinates but the transformation is not uniform. It would be worth to take into account an aggregation criteria able to generate a set of vectors whose characteristics are neutral with the respect to an axes rotation. In this case the alteration of all vectors can be attributed only to the structural matrix transformation.

An aggregation criterion that overcomes these drawbacks is that of assigning to the vectors scale the value of its modulus. All the policy vectors that have the same modulus, by describing a circle whose radius corresponds to the modulus, are invariant with respect to rotations of the axis.

The most immediate aggregation criteria is represented by the sum of sectoral elements. If we consider that every single component can assume both positive or negative value - because they can represent the activities balance of some variables (foreign debt) or the modification of a pre-existing situation - we define this procedure synthetically as $sum = \sum p_i$. Vectors that show the same sum will be allocated along the same line. In the policy application, this aggregation procedure can be very interesting when simulating the zero-balance policies where the aggregate level of the macro variable is unchanged and all the variation are compensated within the same controlled macro variable. It is however apparent that the balance criteria is unable to define the scale of a macro variable since the balance may hide variation of very different relevance.

Another criteria adopted to quantifies the real amount of resources that have been activated is represented by the sum of the absolute values of the vector components: $abs\ change(p) = \sum |p_i|$. The absolute change of vector \mathbf{p} quantifies the amount of the policy manoeuvre in terms both of expansion realized and the restraints imposed to sectors. In the income redistribution process for example, this measure indicates the total effort of higher revenues to maintain a certain level and the expansion of lower revenues. If the balance between these trends is positive, the policy maker can respond employing new resources.

In our application we decided to use the *absolute change* as the suitable and convenient aggregation criteria to synthesize the characteristics of the macro variable. In particular, the *absolute change* allows to observe all key structures focusing on the the amount of the policy manoeuvre both in monetary and physical terms.

4 Policies for electricity production from renewable energy sources: Italian case

The application that we propose aims to evaluate the impact of a policy that stimulates the production of energy by means the Italian production of energy from renewable sources. The analysis is based on the Italian I-O table for the year 2005 (ISTAT 2007) that has a disaggregation of 59x59 commodities. We emended the I-O flows with data in physical terms regarding the requirement of renewable energy per each commodity. Our manipulation on the Italian I-O table allows to construct a new data scheme which represents the Hybrid I-O table with a structure of 60x60 where 59 commodities and and only the 60^{th} commodity represents the renewable energy source good.

The first block of the data base represents the flows of intersectoral relationship among commodities and they are expressed in monetary terms apart from the flows of "renewable energy sources" that can be expressed in euro and GWh¹³. The second block refers to final demand and the last row is still headed to renewable energy sources flows. The I-O table is closed by the block of value added and the row of imports that guarantees the correspondence between row and column totals. This new Hybrid I-O table represents the proper data set to implement the Hybrid I-O model.

The original problem of the I-O model consists in the search of the output vector consistent with the final demand vector for I-O sectors, given the structural interrelation among commodities. Such a vector faces both the predetermined final demand vector (\mathbf{f}^*) by commodities and the induced commodity demand. From the I-O matrix it is possible to identify the constant technical coefficients matrix (\mathbf{A}^*) and the inverse of the model, obtained according to the equation 4, shows the total requirements of commodity output per unit of final demand (exogenous variable).

The simulations proposed concern three different scenarios: i) the first analyses the impact on the balance between renewable and non-renewable electricity and total output of a shock in final demand of 0.10%. The shock is distributed according the predetermined structure of final demand observed in the I-O table; ii) the second scenario aims to achieve an increase on the balance between renewable and non-renewable energy with a policy oriented to maximise the total output change. In this second simulation the shock in final demand is of the same amount of the first simulation but the structure of the exogenous shock has the structure of the domination key policy revealed by the MM approach; iii) the third scenario considers the impact on total output of a policy oriented to maximize the balance between renewable and non-renewable energy. This balance is valuated with the ratio between renewable energy output and total energy output (RNR ratio). In this last instance the scenario assumes a change on final demand of the same amount of the first and second scenarios but here we adopt the key structure oriented to renewable energy source production.

¹³The official statistics distinguish the total demand of renewable energy sources expressed in GWh (ISTAT 2007), in intermediate requirement per each commodity and final consumption. The total renewable energy sources production is 59,600 GWh.

i) The change in final demand for the first simulation is of 1,683 million of Euro¹⁴ and has, in disaggregate terms, the same structure observed in the I-O table. Even though this assumption might be considered realistic, it does not represent the better policy structure in terms of economic performances. Looking at figure 1, a positive impact on aggregate and disaggregate output is verified and the most relevant result is observed for commodities pertaining to tertiary sector ¹⁵.

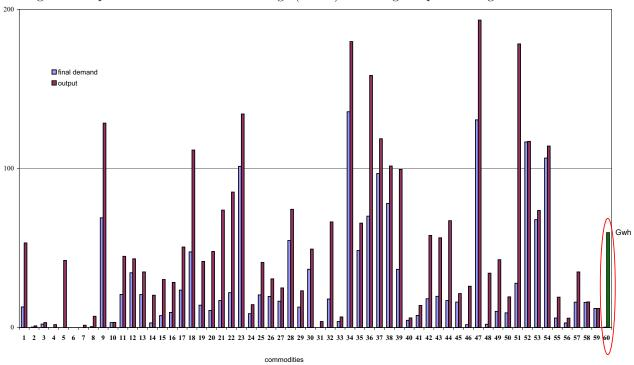


Figure 1. Impacts of the final demand change (0.10%) according the pre existing I-O structure

In aggregate terms the principal economic and energetic indicators are showed in second column (Δf^*) of the table 1. The shock in final demand of 0.10% generates an increase in total production and thus in value added. The production of energy from renewable sources raises in absolute terms for 12 GWh ¹⁶, but the balance between renewable and non-renewable energy does not change in percentage terms (16.89% before the shock).

The structure used in this first simulation generates an increase in green certificates supply for 1.35%, and this can be interpreted as a positive result even though the policy on the whole is "neutral" in terms balance between renewable and non-renewable energy. The limit of this simulation derives from the fact that intersectoral linkages are completely ignored in favour of the composition of the policy variable. It is crucial at this point to identify alternative scenarios in which policy variable structures are oriented to a complex objective, as for example, the

¹⁴The variation is determined according to the absolute value of vector elements that can be considered as the amount of the policy.

 $^{^{15}\}mathrm{The}$ classification of commodities is shown in appendix B, table A1.

 $^{^{16}}$ In figure 1 the change in energy production is green coloured.

Table 1. Aggregate results: comparison among the three different scenarios (0.10 of GDP

		Final demand	
	I-O Structure (\mathbf{f})	Structure 1 (\mathbf{p}_1)	Structure 51 (\mathbf{p}_{51})
	$\Delta \mathbf{f}^* = 0.10\%$	$\Delta \mathbf{f}_1^* = 0.10\%$	$\Delta \mathbf{f}_{51}^* = 0.10\%$
${\rm Multiplier\ change}^{(a)}$	1.874	2.005	1.514
RNR $\mathrm{ratio}^{(b)}$	16.89%	16.92%	17.05%
Green certificates variation	1.35%	3.32%	11.72%
Value added variation	0.10%	0.63%	-0.03%

⁽a)Indicator calculated ratio between tor absolute values and the sum of final demand vector absolute value

increase in total output or/and a better balance between renewable and non-renewable energy.

ii) For this purpose in the second application we used the Macro Multiplier approach that allows to define the best composition of the policy control according to the objective of the policy maker. The singular value decomposition of the inverse matrix of the model permits to obtain the key structures $(m_i \cdot \mathbf{z}_i)$ favourable for the selected good. In order to reach this result it is necessary to adopt a specific structure of the final demand (\mathbf{p}_i) according to the policy objective. Figure A1, in appendix A, illustrates the 60 key structure. Only the first one allows to achieve the policy objective that is interpreted as the maximum change on total output. This is the reason why the simulation considers this structure and assumes the same amount of the shock on final demand (0.10% corresponding to 1.683 million of euro). Figure 2 puts into evidence the differences between the final demand structure adopted in simulation (i) (I-O structure) and the structure chosen in this case (key structure 1 of policy control).

The distribution of total change of output is different from the previous one, even though the shock is of the same amount 17 .

The figure 3 summarises the results in disaggregate terms whereas the aggregate results are described by the third column of table 1. According to key structure 1 of policy control, the increase of final demand of 0.10% generates a multiple effect in economic terms higher than the previous scenario. Value added in fact rises of 0.63%. At the same time the balance between renewable and non-renewable energy registers a slight improvement and the percentage reaches the 16.92%. This result depends on the increase in energy production from renewable sources that is equal to 147 GWh and generates an increase in green certificates emission (+3.32%).

As it can be seen from table 1 the policy on final demand structured as key structure 1 is the most favourable policy for the total output and the value added variables. Moreover the policy is consistent with a better balance between renewable and non-renewable energy.

⁽b) Ratio between renewable energy output and total energy output

 $^{^{17}}$ The structure used for the second scenario is more balanced than the structure of final demand observed in the I-O table.

Figure 2. The differences between the composition of the final demand according to the I-O structure and the key structure 1 of policy control

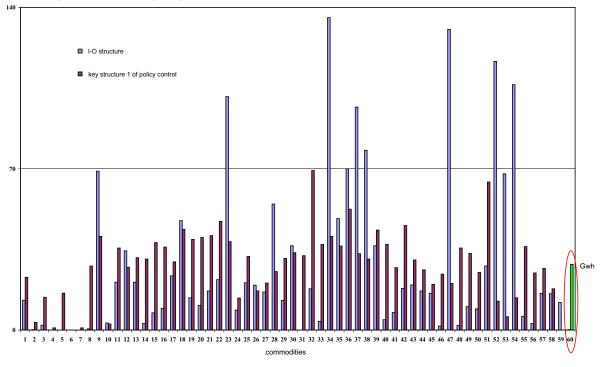
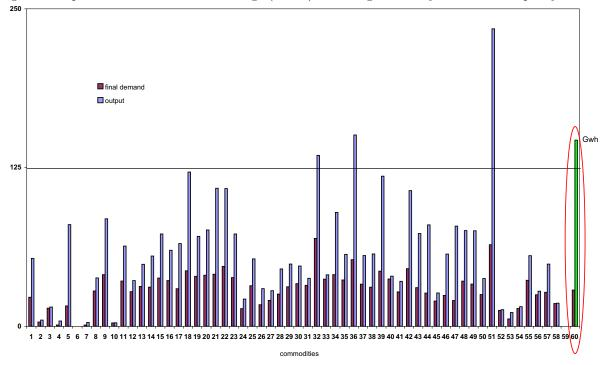


Figure 3. Impacts of the final demand change (0.10%) according to the key structure 1 of policy control



iii) Finally, the third scenario aims to identify the final demand composition suitable for the best result in terms of balance between renewable and non-renewable energy: in this case the policy maker aims to reach the maximum level of the environmental indicator. For this purpose the proper key structure of the policy control variable (final demand) among the 60 key structures described in figure A1, is the one that activates the key structure of the policy variable that presents the highest effect on the production of renewable energy sources. The structure consistent with this objective is the structure number 51^{18} . Once the key structure has been identified (p_{51}) the final demand shock of 0.10% (1,683 million of euro) is distributed according to its structure and the results are showed in figure 4. The environmental objective can be achieved only implementing a policy based on a quite complex distribution of resources.

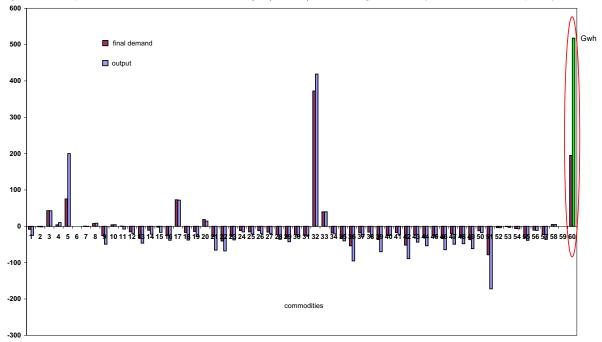


Figure 4. Impacts of the final demand change (0.10%) according to the key structure 51 of policy control

The aggregate results of this application are summarised in the fourth column of table 1. Even if the total value added decreases of 0.03%, the balance between renewable and non-renewable energy reaches the highest level assessing at 17.05%. The production of renewable energy sources increases of 518 GWh and the supply of green certificates raise of 11.72%. This policy can be interpreted as an environmental oriented policy that requests a new composition of the final demand change that favours the production of renewable energy intensive commodities. This policy, in fact, allows to generates the best results in terms of balance between renewable and non-renewable energy with a slight negative effect on the change of value added.

5 Conclusion

The promotion of renewable energy sources in electricity production have increased in the last 20 years in the wake of the recent consideration for environmental question. The concern for climate changes in fact led many countries to concentrate in designing optimal instruments to reduce Greenhouse Gas Emissions and face the environmental damage and depleting. Among

 $^{^{18}}$ In figure A1, appendix B, the structure 51 is different coloured with respect to the others.

all environmental policy instruments the promotion of renewable energy sources has received increasing favour from the public authorities and a special suggestion from the European Union.

A set of measures focused on encouraging energy efficiency and promoting renewable energy sources in electricity generation has been activated by Governments from the ending of Nineties. The liberalisation of electricity market and the introduction of economic incentives when renewable energy technology are employed, are some examples of these measures. Germany, France, Spain and Portugal adopted policies based on feed-in tariffs while Italy, Belgium, Sweden, Netherlands, Denmark and United Kingdom implemented a system based on exchangeable quotas and tradable green certificates.

Economic theory and practical experience do not confirm the advantage of one instrument on the other, nevertheless the European Union has strongly promoted the adoption of exchangeable quotas in order to harmonise all national support scheme. In Italy the green certificate market have been introduced in recent time and there is no agreement on his effectiveness in terms of environmental and economic benefits. The renewable energy technologies in fact are still immature or have not reached an adequate level of economic performance even though the production of energy from wind, solar and geothermal sources has been growing according to the emission of green certificates.

In this paper an effort was made both to analyse the relevance of renewable energy sources in electricity production and to find the convenient policy structure able to achieve different objectives of the policy maker: environmental and economic objectives.

For this purpose we integrate the I-O data for the Italian economy with the statistics on renewable energy sources requirements by goods in physical terms and we implemented a Hybrid I-O model which was used to simulate three scenarios comparing the effects of a final demand change of the same amount using three different structures of the exogenous shock.

When supposing a change in final demand according the observed I-O structure (first scenario) the increase in final demand generates an increase in energy production from renewable sources and a consequent raise in green certificate emission. From environmental point of view this policy can be considered neutral but on the economic side, there is a small increase in value added.

A better economic and environmental performance is verified in the second scenario where the macro multiplier approach is used. Focusing on the identification of the policy structure able to reach the best results in terms of total output, the shock in final demand can be distributed according the first key structure showing a positive impact on aggregate value added and on balance between renewable and non-renewable energy. This is confirmed by an increase in green certificate exchange.

When the policy maker focuses on the environmental target, the key structure 51 is the most suitable policy for the production of renewable energy commodities. In this case (third scenario) the final demand shock creates an improvement in environmental performance and an increase in the supply of green certificates. This result is extremely significant if the aim of the policymaker is to encourage the production of renewable energy through the green certificate market. Nevertheless it is worth to put in evidence the small negative impact on value added that

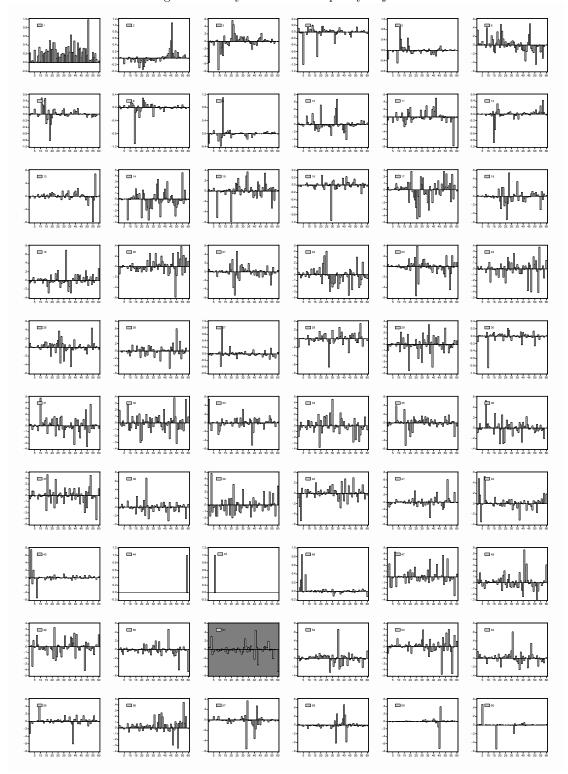
is of short size compared with the increase in the balance between renewable and non-renewable energy.

Appendix A: Tables and figures

Table A1. Commodity classification

- 1 Products of agriculture, hunting and related services
- 2 Products of forestry, logging and related services
- 3 Fish and other fishing products; services incidental of fishing
- 4 Coal and lignite; peat
- 5 Crude petroleum and natural gas; services incidental to oil and gas extraction excluding surveying
- 6 Uranium and thorium ores
- 7 Metal ores
- 8 Other mining and quarrying products
- 9 Food products and beverages
- 10 Tobacco products 11 Textiles
- 12 Wearing apparel; furs
- 13 Leather and leather products
- 14 Wood and products of wood and cork (except furniture); articles of straw and plaiting materials
- 15 Pulp, paper and paper products
- 16 Printed matter and recorded media
- 17 Coke, refined petroleum products and nuclear fuels
- 18 Chemicals, chemical products and man-made fibres
- 19 Rubber and plastic products20 Other non-metallic mineral products
- 21 Basic metals
- 22 Fabricated metal products, except machinery and equipment
- 23 Machinery and equipment n.e.c.
- 24 Office machinery and computers
- 25 Electrical machinery and apparatus n.e.c.
- 26 Radio, television and communication equipment and apparatus
- 27 Medical, precision and optical instruments, watches and clocks
- 28 Motor vehicles, trailers and semi-trailers
- 29 Other transport equipment
- 30 Furniture: other manufactured goods n.e.c. 31 Secondary raw materials
- 32 Electrical energy, gas, steam and hot water
- 33 Collected and purified water, distribution services of water
- 34 Construction work
- 35 Trade, maintenance and repair services of motor vehicles and motorcycles; retail sale of automotive fuel
- 36 Wholesale trade and commission trade services, except of motor vehicles and motorcycles
- 37 Retail trade services, except of motor vehicles and motorcycles; repair services of personal and household goods
- 38 Hotel and restaurant services
- 39 Land transport: transport via pipeline services
- 40 Water transport services
- 41 Air transport services
- 42 Supporting and auxiliary transport services; travel agency services
- 43 Post and telecommunication services
- 44 Financial intermediation services, except insurance and pension funding services
- 45 Insurance and pension funding services, except compulsory social security services
- 46 Services auxiliary to financial intermediation
- 47 Real estate services
- 48 Renting services of machinery and equipment without operator and of personal and household goods
- 49 Computer and related services
- 50 Research and development services
- 51 Other business services
- 52 Public administration and defence services; compulsory social security services
- 53 Education services
- 54 Health and social work services
- 55 Sewage and refuse disposal services, sanitation and similar services
- 56 Membership organisation services n.e.c.
- 57 Recreational, cultural and sporting services
- 58 Other services
- 59 Private households with employed persons
- 60 Renewable energy

Figure A1. Key structures for policy objective



Appendix B: Methodological aspects on the MM approach

The decomposition proposed in section 3 can be applied both to square and non-square matrices. Here the general case of square matrix \mathbf{R} will be shown¹⁹. For example, given 2x2 model we will show a Singular Values Decomposition. Let us consider matrix \mathbf{W} [2, 2], for example, the square of matrix \mathbf{R} :

$$\mathbf{W} = \mathbf{R}^T \cdot \mathbf{R}$$

Matrix **W** has a positive definite or semi definite square root. Given that $\mathbf{W} \geq 0$ by construction, its eigenvalues λ_i for i=1,2 shall be all real non negative (Lancaster and Tiesmenetsky 1985). The nonzero eigenvalues of matrices **W** and \mathbf{W}^T coincide. The system of eigenvectors $[\mathbf{z}_i \ i=1,2]$ for **W** and $[\mathbf{p}_i \ i=1,2]$ for \mathbf{W}^T are orthonormal basis. We get then

$$\mathbf{R}^T \cdot \mathbf{z}_i = \sqrt{\lambda_i} \cdot \mathbf{p}_i \qquad i = 1, 2$$

We can construct the two matrices

$$\mathbf{Z} = [\mathbf{z}_1, \mathbf{z}_2] \ \mathbf{P} = [\mathbf{p}_1, \mathbf{p}_2]$$

As defined above, the eigenvalues of **W** coincide with singular values of **R** hence $m_i = \sqrt{\lambda_i}$ and we get

$$\mathbf{R}^T \cdot \mathbf{Z} = [m_1 \cdot \mathbf{p}_1, m_2 \cdot \mathbf{p}_2] = \mathbf{P} \cdot \mathbf{M}$$

Structural matrix \mathbf{R} in equation 5 can be then decomposed as

$$\mathbf{x} = \mathbf{Z} \cdot \mathbf{M} \cdot \mathbf{P}^T \cdot \mathbf{f} \tag{B1}$$

where \mathbf{P} is an [2,2] unitary matrix whose columns define the 2 reference structures for final demand:

$$\mathbf{p}_1 = \left[p_{11} \ p_{12} \right]$$

$$\mathbf{p}_2 = \left[p_{21} \ p_{22} \right]$$

Z is an [2, 2] unitary matrix whose columns define 2 reference structures for output:

$$\mathbf{z}_1 = \begin{bmatrix} z_{11} \\ z_{21} \end{bmatrix}, \mathbf{z}_2 = \begin{bmatrix} z_{12} \\ z_{22} \end{bmatrix}$$

 $^{^{19}}$ The non-square matrix case is easily developed along the same lines.

and M is an [2,2] diagonal matrix of the type:

$$\mathbf{M} = \begin{bmatrix} m_1 & 0 \\ 0 & m_2 \end{bmatrix}$$

Scalars m_i are all real and positive and can be ordered as $m_1 > m_2$. Now we have all the elements to show how this decomposition correctly represents the MM that quantify the aggregate scale effects and the associated structures of the impact of a shock in final demand on total output. In fact, if we express the actual vector \mathbf{f} in terms of the structures identified by matrix \mathbf{P} , we obtain a new final demand vector, \mathbf{f}^0 , expressed in terms of the structures suggested by the \mathbf{R} :

$$\mathbf{f}^0 = \mathbf{P} \cdot \mathbf{f} \tag{B2}$$

On the other hand we can also express total output according the output structures implied by matrix \mathbf{R} :

$$\mathbf{x}^0 = \mathbf{Z}^T \cdot \mathbf{x} \tag{B3}$$

Equation B1 then becomes through equations B2 and B3:

$$\mathbf{x}^0 = \mathbf{M} \cdot \mathbf{f}^0 \tag{B4}$$

which implies:

$$x_i^0 = m_i \cdot f_i^0 \tag{B5}$$

where i = 1, 2.

We note that matrix \mathbf{R} hides 2 fundamental combination of the outputs (figure B1). Each of them is obtained multiplying the corresponding combination of final demand by a predetermined scalar which has in fact the role of aggregated Macro Multiplier. The complex effect on the output vector of final demand shocks can be reduced to a multiplication by a constant m_i . The structures we have identified play a fundamental role in determining the potential behavior of the economic system, i.e. the behavior of the system under all possible shocks. We can in fact evaluate which will be the effect on output of all final demand possible structures. As we can see in figure B1, when final demand vector crosses a structure in \mathbf{P} , the vector of total output crosses the corresponding structure in \mathbf{Z} . Singular values m_i , then, determine the aggregated effect of a final demand shock on output. For this reason we will call them Macro Multipliers (Ciaschini and Socci 2007). These MM are aggregated, in the sense that each of them applies on all components of each macroeconomic variables taken into consideration, and are consistent with the multi-industry specification of the model. Given the problems connected with aggregation in multisectoral models, this feature of singular values m_i is not of minor relevance. They are

 $b_1 = s_1 a_1$ $a_1 = \mathbf{p}_1 \Delta \mathbf{f}$ z_1b_1 $\Delta \mathbf{f}$ \mathbf{m}_1 p_1 Z z_1b_1 $\Delta \mathbf{x} = \mathbf{z}_1 \, \mathbf{m}_1 \, \mathbf{a}_1 + \mathbf{z}_2 \, \mathbf{m}_2 \, \mathbf{a}_2$ $\Delta \mathbf{f}$ + $\mathbf{z}_2\mathbf{b}_2$ m_2 p_2 \mathbf{Z}_2 Δf $\mathbf{z}_2\mathbf{b}_2$ $b_2 = s_2 a_2$ $a_2 = \mathbf{p}_2 \Delta \mathbf{f}$

Figure B1. The Macro Multipliers in the Leontief inverse

aggregated multipliers consistently extracted from a multisectoral framework and their meaning holds both if we speak in aggregated or disaggregated terms. In our original [m,m] model, we can say that, given our matrix \mathbf{R}^* , we are able to isolate impacts of different (aggregate) magnitude, since that MM present in matrix \mathbf{R}^* , m_i can be activated through a shock along the demand structure \mathbf{p}_i and its impact can be observed along the output structure \mathbf{z}_i .

REFERENCES 21

References

- Baumol, W., and Oates, W., The Theory of Environmental Policy (1988).
- Ciaschini, M., and Socci, C. (2006), "Income distribution and output change: Macro Multiplier approach," in *Economic Growth and Distribution: On the Nature and Cause of the Wealth of Nations* ed. N. Salvadori, Edward Elgar, chap. 10, pp. 247–270.
- Ciaschini, M., and Socci, C. (2007), "Final demand impact on output: a Macro Multiplier approach.," *Journal of Policy Modeling*, 29(1), 115–132.
- Ciaschini, M. (1989), "Scale and structure in economic modelling," *Economic Modelling*, 6, 355–373.
- Ciaschini, M., Pretaroli, R., and Socci, C. (2009), "A conveniet multi sectoral policy control for the ICT in the USA economy," *Metroeconomica*, 60(4), 660–685.
- Ciaschini, M., Pretaroli, R., and Socci, C. (2010), "Multisectoral structures and policy design," *International Journal of Control*, 83, 281–296.
- Dietzenbacher, E., and Stage, J. (2006), "Mixing Oil and Water? Using Hybrid Input-Output Tables in a Structural Decomposition Analysis," *Economic Systems Research*, 18(1), 85–95.
- EC, (2004), "The share of renweable energy in the EU Country profiles. Overview of RES in the enlarged European Union," Commission staff working document SEC (2004), 547, 26.5.2004.
- EUROSTAT, (2008), "Energy Yearly statistics 2006,".
- EUROSTAT, (2009), "Panorama of Energy Energy statistics to support EU policies and solutions," .
- Goulder, L., Parry, I., Williams III, R., and Burtraw, D. (1999), "The Cost-Effectiveness of Alternative Instruments for Environmental Protection in a Second Best Setting," *Journal of Public Economics*, 72, 523–554.
- Haug, M. (2007), "Renewable Energy in Future Energy Supply: A Renaissance in Waiting," Quarterly Journal of International Agriculture, 46(4), 304–324.
- ISTAT,, I bilanci energetici, Roma: ISTAT (2007).
- Jensen, S., and Skytte, K. (2002), "Interactions between the power and green certificate markets," *Energy Policy*, 30, 425–435.
- Lahr, M.L. (1993), "A Review of the Literature Supporting the Hybrid Approach to Constructing REgional Input-Output Models," *Econom. Systems Research*, 5(3), 277–293.
- Lancaster, P., and Tiesmenetsky, M. (1985) *The Theory of Matricies*, second ed., New York: Academic Press.
- Miller, R.E., and Blair, P.D., *Input-Output Analysis: Foundations and Extensions*, Prentice-Hall, Inc., Englewood Cliffs, New Jersey (2009).
- Parry, I. (2002), "Are Tradable Emissions Permits a Good Idea?," Resources for the future, 02, Washington, D.C.
- Polenske, K.R. (1976), "Multiregional interactions between energy and transportation," in Advances in Input-Output Analysis eds. K.R. Polenske and J.V. Skolka, Cambridge, Mass: Ballinger.

22 REFERENCES

- Round, J. (2003), "Social Accounting Matrices and SAM-based Multiplier Analysis," in *Techniques for Evaluating the Poverty Impact of Economic Policies* eds. L.A.P. da Silva and F. Bourguinon, World Bank and Oxford University Press, chap. 14.
- Schaeffer, G., Boots, M., Mitchell, C., Anedersono, T., Timpe, C., and Cames, M. (2000), "Option for design of tradable green certificate systems," *Report ECN-C-00-032*, Petten.
- Skolka, J., "Input Output Multipliers and Linkages." paper presented at the 8th International Conference on Input-Output Techniques Sapporo (1986).
- Stoutenborough, J.W., and Beverlin, M. (2008), "Encouraging Pollution-Free Energy: The Diffusion of State Net Metering Policies," *Social Science Quarterly*, 89, 1230–1251.
- Van Dijk, M.e.a. (2003), "Renewable Energy Policies and Market Developments," Report ECN-C-99-072, Petten.

NOTE DI LAVORO DELLA FONDAZIONE ENI ENRICO MATTEI

Fondazione Eni Enrico Mattei Working Paper Series

Our Note di Lavoro are available on the Internet at the following addresses:

http://www.feem.it/getpage.aspx?id=73&sez=Publications&padre=20&tab=1
http://papers.ssrn.com/sol3/JELJOUR_Results.cfm?form_name=journalbrowse&journal_id=266659
http://ideas.repec.org/s/fem/femwpa.html
http://www.econis.eu/LNG=EN/FAM?PPN=505954494
http://ageconsearch.umn.edu/handle/35978
http://www.bepress.com/feem/

NOTE DI LAVORO PUBLISHED IN 2010

		NOTE DI LAVORO PUBLISHED IN 2010
GC	1.2010	Cristina Cattaneo: Migrants' International Transfers and Educational Expenditure: Empirical Evidence
		from Albania
SD	2.2010	Fabio Antoniou, Panos Hatzipanayotou and Phoebe Koundouri: <u>Tradable Permits vs Ecological Dumping</u>
SD	3.2010	Fabio Antoniou, Panos Hatzipanayotou and Phoebe Koundouri: Second Best Environmental Policies
		under Uncertainty
SD	4.2010	Carlo Carraro, Enrica De Cian and Lea Nicita: Modeling Biased Technical Change. Implications for
30	4.2010	
15.4	5.2010	Climate Policy
IM		Luca Di Corato: Profit Sharing under the threat of Nationalization
SD	6.2010	Masako Ikefuji, Jun-ichi Itaya and Makoto Okamura: Optimal Emission Tax with Endogenous Location
a B		Choice of Duopolistic Firms
SD	7.2010	Michela Catenacci and Carlo Giupponi: Potentials and Limits of Bayesian Networks to Deal with
		Uncertainty in the Assessment of Climate Change Adaptation Policies
GC	8.2010	Paul Sarfo-Mensah and William Oduro: Changes in Beliefs and Perceptions about the Natural
		Environment in the Forest-Savanna Transitional Zone of Ghana: The Influence of Religion
IM	9.2010	Andrea Boitani, Marcella Nicolini and Carlo Scarpa: Do Competition and Ownership Matter? Evidence
		from Local Public Transport in Europe
SD	10.2010	Helen Ding and Paulo A.L.D. Nunes and Sonja Teelucksingh: European Forests and Carbon Sequestration
		Services: An Economic Assessment of Climate Change Impacts
GC	11.2010	Enrico Bertacchini, Walter Santagata and Giovanni Signorello: Loving Cultural Heritage Private Individual
		Giving and Prosocial Behavior
SD	12.2010	Antoine Dechezleprêtre, Matthieu Glachant and Yann Ménière: What Drives the International Transfer of
		Climate Change Mitigation Technologies? Empirical Evidence from Patent Data
SD	13.2010	Andrea Bastianin, Alice Favero and Emanuele Massetti: Investments and Financial Flows Induced by
		Climate Mitigation Policies
SD	14.2010	Reyer Gerlagh: Too Much Oil
IM	15.2010	Chiara Fumagalli and Massimo Motta: A Simple Theory of Predation
GC	16.2010	Rinaldo Brau, Adriana Di Liberto and Francesco Pigliaru: <u>Tourism and Development: A Recent</u>
00	10.2010	Phenomenon Built on Old (Institutional) Roots?
SD	17.2010	Lucia Vergano, Georg Umgiesser and Paulo A.L.D. Nunes: An Economic Assessment of the Impacts of the
32	17.2010	MOSE Barriers on Venice Port Activities
SD	18.2010	ZhongXiang Zhang: Climate Change Meets Trade in Promoting Green Growth: Potential Conflicts and
30	10.2010	Synergies Synergies
SD	19.2010	Elisa Lanzi and Ian Sue Wing: Capital Malleability and the Macroeconomic Costs of Climate Policy
IM	20.2010	Alberto Petrucci: Second-Best Optimal Taxation of Oil and Capital in a Small Open Economy
SD	21.2010	Enrica De Cian and Alice Favero: Fairness, Credibility and Effectiveness in the Copenhagen Accord: An
JD	21.2010	Economic Assessment
SD	22.2010	Francesco Bosello: Adaptation, Mitigation and "Green" R&D to Combat Global Climate Change. Insights
JD	22.2010	From an Empirical Integrated Assessment Exercise
IM	23.2010	Jean Tirole and Roland Bénabou: <u>Individual and Corporate Social Responsibility</u>
IM	24.2010	Cesare Dosi and Michele Moretto: Licences, "Use or Lose" Provisions and the Time of Investment
GC	25.2010	Andrés Rodríguez-Pose and Vassilis Tselios (Ixxxvi): Returns to Migration, Education, and Externalities in
de	23.2010	the European Union
GC	26.2010	
	27.2010	Klaus Desmet and Esteban Rossi-Hansberg (lxxxvi): <u>Spatial Development</u> Massimiliano Mazzanti, Anna Montini and Francesco Nicolli: <u>Waste Generation and Landfill Diversion</u>
SD	27.2010	
CD	20 2010	Dynamics: Decentralised Management and Spatial Effects Legis Consequence Consequence Association Asso
SD	28.2010	Lucia Ceccato, Valentina Giannini and Carlo Gipponi: A Participatory Approach to Assess the
CD	20.2010	Effectiveness of Responses to Cope with Flood Risk
SD	29.2010	Valentina Bosetti and David G. Victor: Politics and Economics of Second-Best Regulation of Greenhouse
		Gases: The Importance of Regulatory Credibility
IM	30.2010	Francesca Cornelli, Zbigniew Kominek and Alexander Ljungqvist: Monitoring Managers: Does it Matter?
GC	31.2010	Francesco D'Amuri and Juri Marcucci: "Google it!" Forecasting the US Unemployment Rate with a Google
		Job Search index
SD	32.2010	Francesco Bosello, Carlo Carraro and Enrica De Cian: Climate Policy and the Optimal Balance between
		Mitigation, Adaptation and Unavoided Damage

SD	33.2010	Enrica De Cian and Massimo Tavoni: The Role of International Carbon Offsets in a Second-best Climate
		Policy: A Numerical Evaluation
SD	34.2010	ZhongXiang Zhang: The U.S. Proposed Carbon Tariffs, WTO Scrutiny and China's Responses
IM	35.2010	Vincenzo Denicolò and Piercarlo Zanchettin: <u>Leadership Cycles</u>
SD	36.2010	Stéphanie Monjon and Philippe Quirion: <u>How to Design a Border Adjustment for the European Union</u> Emissions Trading System?
SD	37.2010	Meriem Hamdi-Cherif, Céline Guivarch and Philippe Quirion: Sectoral Targets for Developing Countries: Combining "Common but Differentiated Responsibilities" with "Meaningful participation"
IM	38.2010	G. Andrew Karolyi and Rose C. Liao: What is Different about Government-Controlled Acquirers in Cross-
GC	39.2010	Border Acquisitions? Kjetil Bjorvatn and Alireza Naghavi: <u>Rent Seekers in Rentier States: When Greed Brings Peace</u>
GC	40.2010	Andrea Mantovani and Alireza Naghavi: Parallel Imports and Innovation in an Emerging Economy
SD	41.2010	Luke Brander, Andrea Ghermandi, Onno Kuik, Anil Markandya, Paulo A.L.D. Nunes, Marije Schaafsma
		and Alfred Wagtendonk: <u>Scaling up Ecosystem Services Values: Methodology, Applicability and a Case Study</u>
SD	42.2010	Valentina Bosetti, Carlo Carraro, Romain Duval and Massimo Tavoni: What Should We Expect from
		Innovation? A Model-Based Assessment of the Environmental and Mitigation Cost Implications of
		Climate-Related R&D
SD	43.2010	Frank Vöhringer, Alain Haurie, Dabo Guan, Maryse Labriet, Richard Loulou, Valentina Bosetti, Pryadarshi
		R. Shukla and Philippe Thalmann: Reinforcing the EU Dialogue with Developing Countries on Climate
GC	44.2010	<u>Change Mitigation</u> Angelo Antoci, Pier Luigi Sacco and Mauro Sodini: <u>Public Security vs. Private Self-Protection: Optimal</u>
uc	44.2010	Taxation and the Social Dynamics of Fear
IM	45.2010	Luca Enriques: European Takeover Law: The Case for a Neutral Approach
SD	46.2010	Maureen L. Cropper, Yi Jiang, Anna Alberini and Patrick Baur: Getting Cars Off the Road: The Cost-
		Effectiveness of an Episodic Pollution Control Program
IM	47.2010	Thomas Hellman and Enrico Perotti: The Circulation of Ideas in Firms and Markets
IM	48.2010	James Dow and Enrico Perotti: Resistance to Change
SD	49.2010	Jaromir Kovarik, Friederike Mengel and José Gabriel Romero: (Anti-) Coordination in Networks
SD	50.2010	Helen Ding, Silvia Silvestri, Aline Chiabai and Paulo A.L.D. Nunes: <u>A Hybrid Approach to the Valuation of</u>
GC	51.2010	Climate Change Effects on Ecosystem Services: Evidence from the European Forests Pauline Grosjean (Ixxxvii): A History of Violence: Testing the 'Culture of Honor' in the US South
GC	52.2010	Paolo Buonanno and Matteo M. Galizzi (Ixxxvii): <u>Advocatus, et non latro? Testing the Supplier-Induced-</u>
de	32.2010	Demand Hypothesis for Italian Courts of Justice
GC	53.2010	Gilat Levy and Ronny Razin (Ixxxvii): Religious Organizations
GC	54.2010	Matteo Cervellati and Paolo Vanin (lxxxvii): "Thou shalt not covet": Prohibitions, Temptation and
		Moral Values
GC	55.2010	Sebastian Galiani, Martín A. Rossi and Ernesto Schargrodsky (lxxxvii): Conscription and Crime: Evidence
CC	56 2010	from the Argentine Draft Lottery Allow to Alaine Warn Alaine Pierre Calaman A Bank Cirliana (Longii). Familia Value and the Bank time
GC	56.2010	Alberto Alesina, Yann Algan, Pierre Cahuc and Paola Giuliano (lxxxvii): <u>Family Values and the Regulation</u> of Labor
GC	57.2010	Raquel Fernández (lxxxvii): Women's Rights and Development
GC	58.2010	Tommaso Nannicini, Andrea Stella, Guido Tabellini, Ugo Troiano (Ixxxvii): Social Capital and Political
		Accountability
GC	59.2010	Eleonora Patacchini and Yves Zenou (Ixxxvii): <u>Juvenile Delinquency and Conformism</u>
GC	60.2010	Gani Aldashev, Imane Chaara, Jean-Philippe Platteau and Zaki Wahhaj (Ixxxvii): <u>Using the Law to Change</u>
		the Custom
GC	61.2010	Jeffrey Butler, Paola Giuliano and Luigi Guiso (Ixxxvii): The Right Amount of Trust
SD SD	62.2010 63.2010	Valentina Bosetti, Carlo Carraio and Massimo Tavoni: <u>Alternative Paths toward a Low Carbon World</u> Kelly C. de Bruin, Rob B. Dellink and Richard S.J. Tol: <u>International Cooperation on Climate Change</u>
30	03.2010	Adaptation from an Economic Perspective
IM	64.2010	Andrea Bigano, Ramon Arigoni Ortiz, Anil Markandya, Emanuela Menichetti and Roberta Pierfederici:
		The Linkages between Energy Efficiency and Security of Energy Supply in Europe
SD	65.2010	Anil Markandya and Wan-Jung Chou: Eastern Europe and the former Soviet Union since the fall of the
		Berlin Wall: Review of the Changes in the Environment and Natural Resources
SD	66.2010	Anna Alberini and Milan Ščasný: Context and the VSL: Evidence from a Stated Preference Study in Italy
CD	67.2010	and the Czech Republic
SD	67.2010	Francesco Bosello, Ramiro Parrado and Renato Rosa: The Economic and Environmental Effects of an EU
IM	68.2010	Ban on Illegal Logging Imports. Insights from a CGE Assessment Alessandro Fedele, Paolo M. Panteghini and Sergio Vergalli: Optimal Investment and Financial Strategies
1141	00.2010	under Tax Rate Uncertainty
IM	69.2010	Carlo Cambini, Laura Rondi: Regulatory Independence and Political Interference: Evidence from EU
		Mixed-Ownership Utilities' Investment and Debt
SD	70.2010	Xavier Pautrel: Environmental Policy, Education and Growth with Finite Lifetime: the Role of Abatement
-		<u>Technology</u>
SD	71.2010	Antoine Leblois and Philippe Quirion: Agricultural Insurances Based on Meteorological Indices:
IM	72.2010	Realizations, Methods and Research Agenda Bin Dong and Benno Torgler: <u>The Causes of Corruption: Evidence from China</u>
IM IM	72.2010	Bin Dong and Benno Torgler: <u>The Causes of Corruption: Evidence from China</u> Bin Dong and Benno Torgler: <u>The Consequences of Corruption: Evidence from China</u>
	75.2010	2 20 and beam Torgion the Consequences of Consequent Endence from Clima

IM	74.2010	Fereydoun Verdinejad and Yasaman Gorji: <u>The Oil-Based Economies International Research Project. The</u>
		Case of Iran.
GC	75.2010	Stelios Michalopoulos, Alireza Naghavi and Giovanni Prarolo (lxxxvii): <u>Trade and Geography in the</u>
CD	76 2010	Economic Origins of Islam: Theory and Evidence
SD	76.2010	ZhongXiang Zhang: China in the Transition to a Low-Carbon Economy
SD	77.2010	Valentina Iafolla, Massimiliano Mazzanti and Francesco Nicolli: Are You SURE You Want to Waste Policy
		Chances? Waste Generation, Landfill Diversion and Environmental Policy Effectiveness in the EU15
IM	78.2010	Jean Tirole: <u>Illiquidity and all its Friends</u>
SD	79.2010	Michael Finus and Pedro Pintassilgo: International Environmental Agreements under Uncertainty: Does
		the Veil of Uncertainty Help?
SD	80.2010	Robert W. Hahn and Robert N. Stavins: The Effect of Allowance Allocations on Cap-and-Trade System
		<u>Performance</u>
SD	81.2010	Francisco Alpizar, Fredrik Carlsson and Maria Naranjo (lxxxviii): The Effect of Risk, Ambiguity and
		Coordination on Farmers' Adaptation to Climate Change: A Framed Field Experiment
SD	82.2010	Shardul Agrawala and Maëlis Carraro (Ixxxviii): Assessing the Role of Microfinance in Fostering
		Adaptation to Climate Change
SD	83.2010	Wolfgang Lutz (Ixxviii): Improving Education as Key to Enhancing Adaptive Capacity in Developing
		Countries
SD	84.2010	Rasmus Heltberg, Habiba Gitay and Radhika Prabhu (Ixxxviii): Community-based Adaptation: Lessons
		from the Development Marketplace 2009 on Adaptation to Climate Change
SD	85.2010	Anna Alberini, Christoph M. Rheinberger, Andrea Leiter, Charles A. McCormick and Andrew Mizrahi:
		What is the Value of Hazardous Weather Forecasts? Evidence from a Survey of Backcountry Skiers
SD	86.2010	Anna Alberini, Milan Ščasný, Dennis Guignet and Stefania Tonin: The Benefits of Contaminated Site
32	00.2010	Cleanup Revisited: The Case of Naples and Caserta, Italy
GC	87.2010	Paul Sarfo-Mensah, William Oduro, Fredrick Antoh Fredua and Stephen Amisah: <u>Traditional</u>
de	67.2010	Representations of the Natural Environment and Biodiversity Conservation: Sacred Groves in Ghana
18.4	00 2010	
IM	88.2010	Gian Luca Clementi, Thomas Cooley and Sonia Di Giannatale: <u>A Theory of Firm Decline</u>
	00 2010	Cian Luas Clamanti and Thamas Caalam Furantina Campanatian. Fasta
IM	89.2010	Gian Luca Clementi and Thomas Cooley: Executive Compensation: Facts
GC	90.2010	Fabio Sabatini: A Theory of Firm Decline
GC SD	90.2010 91.2010	Fabio Sabatini: <u>A Theory of Firm Decline</u> ZhongXiang Zhang: <u>Copenhagen and Beyond: Reflections on China's Stance and Responses</u>
GC	90.2010	Fabio Sabatini: <u>A Theory of Firm Decline</u> ZhongXiang Zhang: <u>Copenhagen and Beyond: Reflections on China's Stance and Responses</u> ZhongXiang Zhang: <u>Assessing China's Energy Conservation and Carbon Intensity: How Will the Future</u>
GC SD SD	90.2010 91.2010 92.2010	Fabio Sabatini: A Theory of Firm Decline ZhongXiang Zhang: Copenhagen and Beyond: Reflections on China's Stance and Responses ZhongXiang Zhang: Assessing China's Energy Conservation and Carbon Intensity: How Will the Future Differ from the Past?
GC SD	90.2010 91.2010	Fabio Sabatini: A Theory of Firm Decline ZhongXiang Zhang: Copenhagen and Beyond: Reflections on China's Stance and Responses ZhongXiang Zhang: Assessing China's Energy Conservation and Carbon Intensity: How Will the Future Differ from the Past? Daron Acemoglu, Philippe Aghion, Leonardo Bursztyn and David Hemous: The Environment and Directed
GC SD SD	90.2010 91.2010 92.2010 93.2010	Fabio Sabatini: A Theory of Firm Decline ZhongXiang Zhang: Copenhagen and Beyond: Reflections on China's Stance and Responses ZhongXiang Zhang: Assessing China's Energy Conservation and Carbon Intensity: How Will the Future Differ from the Past? Daron Acemoglu, Philippe Aghion, Leonardo Bursztyn and David Hemous: The Environment and Directed Technical Change
GC SD SD	90.2010 91.2010 92.2010	Fabio Sabatini: A Theory of Firm Decline ZhongXiang Zhang: Copenhagen and Beyond: Reflections on China's Stance and Responses ZhongXiang Zhang: Assessing China's Energy Conservation and Carbon Intensity: How Will the Future Differ from the Past? Daron Acemoglu, Philippe Aghion, Leonardo Bursztyn and David Hemous: The Environment and Directed Technical Change Valeria Costantini and Massimiliano Mazzanti: On the Green Side of Trade Competitiveness?
GC SD SD SD	90.2010 91.2010 92.2010 93.2010 94.2010	Fabio Sabatini: A Theory of Firm Decline ZhongXiang Zhang: Copenhagen and Beyond: Reflections on China's Stance and Responses ZhongXiang Zhang: Assessing China's Energy Conservation and Carbon Intensity: How Will the Future Differ from the Past? Daron Acemoglu, Philippe Aghion, Leonardo Bursztyn and David Hemous: The Environment and Directed Technical Change Valeria Costantini and Massimiliano Mazzanti: On the Green Side of Trade Competitiveness? Environmental Policies and Innovation in the EU
GC SD SD	90.2010 91.2010 92.2010 93.2010	Fabio Sabatini: A Theory of Firm Decline ZhongXiang Zhang: Copenhagen and Beyond: Reflections on China's Stance and Responses ZhongXiang Zhang: Assessing China's Energy Conservation and Carbon Intensity: How Will the Future Differ from the Past? Daron Acemoglu, Philippe Aghion, Leonardo Bursztyn and David Hemous: The Environment and Directed Technical Change Valeria Costantini and Massimiliano Mazzanti: On the Green Side of Trade Competitiveness? Environmental Policies and Innovation in the EU Vittoria Cerasi, Barbara Chizzolini and Marc Ivaldi: The Impact of Mergers on the Degree of Competition
GC SD SD SD SD	90.2010 91.2010 92.2010 93.2010 94.2010 95.2010	Fabio Sabatini: A Theory of Firm Decline ZhongXiang Zhang: Copenhagen and Beyond: Reflections on China's Stance and Responses ZhongXiang Zhang: Assessing China's Energy Conservation and Carbon Intensity: How Will the Future Differ from the Past? Daron Acemoglu, Philippe Aghion, Leonardo Bursztyn and David Hemous: The Environment and Directed Technical Change Valeria Costantini and Massimiliano Mazzanti: On the Green Side of Trade Competitiveness? Environmental Policies and Innovation in the EU Vittoria Cerasi, Barbara Chizzolini and Marc Ivaldi: The Impact of Mergers on the Degree of Competition in the Banking Industry
GC SD SD SD	90.2010 91.2010 92.2010 93.2010 94.2010	Fabio Sabatini: A Theory of Firm Decline ZhongXiang Zhang: Copenhagen and Beyond: Reflections on China's Stance and Responses ZhongXiang Zhang: Assessing China's Energy Conservation and Carbon Intensity: How Will the Future Differ from the Past? Daron Acemoglu, Philippe Aghion, Leonardo Bursztyn and David Hemous: The Environment and Directed Technical Change Valeria Costantini and Massimiliano Mazzanti: On the Green Side of Trade Competitiveness? Environmental Policies and Innovation in the EU Vittoria Cerasi, Barbara Chizzolini and Marc Ivaldi: The Impact of Mergers on the Degree of Competition in the Banking Industry Emanuele Massetti and Lea Nicita: The Optimal Climate Policy Portfolio when Knowledge Spills Across
GC SD SD SD SD IM SD	90.2010 91.2010 92.2010 93.2010 94.2010 95.2010 96.2010	Fabio Sabatini: A Theory of Firm Decline ZhongXiang Zhang: Copenhagen and Beyond: Reflections on China's Stance and Responses ZhongXiang Zhang: Assessing China's Energy Conservation and Carbon Intensity: How Will the Future Differ from the Past? Daron Acemoglu, Philippe Aghion, Leonardo Bursztyn and David Hemous: The Environment and Directed Technical Change Valeria Costantini and Massimiliano Mazzanti: On the Green Side of Trade Competitiveness? Environmental Policies and Innovation in the EU Vittoria Cerasi, Barbara Chizzolini and Marc Ivaldi: The Impact of Mergers on the Degree of Competition in the Banking Industry Emanuele Massetti and Lea Nicita: The Optimal Climate Policy Portfolio when Knowledge Spills Across Sectors
GC SD SD SD SD	90.2010 91.2010 92.2010 93.2010 94.2010 95.2010	Fabio Sabatini: A Theory of Firm Decline ZhongXiang Zhang: Copenhagen and Beyond: Reflections on China's Stance and Responses ZhongXiang Zhang: Assessing China's Energy Conservation and Carbon Intensity: How Will the Future Differ from the Past? Daron Acemoglu, Philippe Aghion, Leonardo Bursztyn and David Hemous: The Environment and Directed Technical Change Valeria Costantini and Massimiliano Mazzanti: On the Green Side of Trade Competitiveness? Environmental Policies and Innovation in the EU Vittoria Cerasi, Barbara Chizzolini and Marc Ivaldi: The Impact of Mergers on the Degree of Competition in the Banking Industry Emanuele Massetti and Lea Nicita: The Optimal Climate Policy Portfolio when Knowledge Spills Across Sectors Sheila M. Olmstead and Robert N. Stavins: Three Key Elements of Post-2012 International Climate Policy
SD SD IM SD SD	90.2010 91.2010 92.2010 93.2010 94.2010 95.2010 96.2010 97.2010	Fabio Sabatini: A Theory of Firm Decline ZhongXiang Zhang: Copenhagen and Beyond: Reflections on China's Stance and Responses ZhongXiang Zhang: Assessing China's Energy Conservation and Carbon Intensity: How Will the Future Differ from the Past? Daron Acemoglu, Philippe Aghion, Leonardo Bursztyn and David Hemous: The Environment and Directed Technical Change Valeria Costantini and Massimiliano Mazzanti: On the Green Side of Trade Competitiveness? Environmental Policies and Innovation in the EU Vittoria Cerasi, Barbara Chizzolini and Marc Ivaldi: The Impact of Mergers on the Degree of Competition in the Banking Industry Emanuele Massetti and Lea Nicita: The Optimal Climate Policy Portfolio when Knowledge Spills Across Sectors Sheila M. Olmstead and Robert N. Stavins: Three Key Elements of Post-2012 International Climate Policy Architecture
GC SD SD SD SD IM SD	90.2010 91.2010 92.2010 93.2010 94.2010 95.2010 96.2010	Fabio Sabatini: A Theory of Firm Decline ZhongXiang Zhang: Copenhagen and Beyond: Reflections on China's Stance and Responses ZhongXiang Zhang: Assessing China's Energy Conservation and Carbon Intensity: How Will the Future Differ from the Past? Daron Acemoglu, Philippe Aghion, Leonardo Bursztyn and David Hemous: The Environment and Directed Technical Change Valeria Costantini and Massimiliano Mazzanti: On the Green Side of Trade Competitiveness? Environmental Policies and Innovation in the EU Vittoria Cerasi, Barbara Chizzolini and Marc Ivaldi: The Impact of Mergers on the Degree of Competition in the Banking Industry Emanuele Massetti and Lea Nicita: The Optimal Climate Policy Portfolio when Knowledge Spills Across Sectors Sheila M. Olmstead and Robert N. Stavins: Three Key Elements of Post-2012 International Climate Policy
SD SD IM SD SD	90.2010 91.2010 92.2010 93.2010 94.2010 95.2010 96.2010 97.2010 98.2010	Fabio Sabatini: A Theory of Firm Decline ZhongXiang Zhang: Copenhagen and Beyond: Reflections on China's Stance and Responses ZhongXiang Zhang: Assessing China's Energy Conservation and Carbon Intensity: How Will the Future Differ from the Past? Daron Acemoglu, Philippe Aghion, Leonardo Bursztyn and David Hemous: The Environment and Directed Technical Change Valeria Costantini and Massimiliano Mazzanti: On the Green Side of Trade Competitiveness? Environmental Policies and Innovation in the EU Vittoria Cerasi, Barbara Chizzolini and Marc Ivaldi: The Impact of Mergers on the Degree of Competition in the Banking Industry Emanuele Massetti and Lea Nicita: The Optimal Climate Policy Portfolio when Knowledge Spills Across Sectors Sheila M. Olmstead and Robert N. Stavins: Three Key Elements of Post-2012 International Climate Policy Architecture Lawrence H. Goulder and Robert N. Stavins: Interactions between State and Federal Climate Change Policies
GC SD SD SD SD IM SD SD SD	90.2010 91.2010 92.2010 93.2010 94.2010 95.2010 96.2010 97.2010 98.2010 99.2010	Fabio Sabatini: A Theory of Firm Decline ZhongXiang Zhang: Copenhagen and Beyond: Reflections on China's Stance and Responses ZhongXiang Zhang: Assessing China's Energy Conservation and Carbon Intensity: How Will the Future Differ from the Past? Daron Acemoglu, Philippe Aghion, Leonardo Bursztyn and David Hemous: The Environment and Directed Technical Change Valeria Costantini and Massimiliano Mazzanti: On the Green Side of Trade Competitiveness? Environmental Policies and Innovation in the EU Vittoria Cerasi, Barbara Chizzolini and Marc Ivaldi: The Impact of Mergers on the Degree of Competition in the Banking Industry Emanuele Massetti and Lea Nicita: The Optimal Climate Policy Portfolio when Knowledge Spills Across Sectors Sheila M. Olmstead and Robert N. Stavins: Three Key Elements of Post-2012 International Climate Policy Architecture Lawrence H. Goulder and Robert N. Stavins: Interactions between State and Federal Climate Change Policies Philippe Aghion, John Van Reenen and Luigi Zingales: Innovation and Institutional Ownership
SD SD IM SD SD SD SD	90.2010 91.2010 92.2010 93.2010 94.2010 95.2010 96.2010 97.2010 98.2010 99.2010	Fabio Sabatini: A Theory of Firm Decline ZhongXiang Zhang: Copenhagen and Beyond: Reflections on China's Stance and Responses ZhongXiang Zhang: Assessing China's Energy Conservation and Carbon Intensity: How Will the Future Differ from the Past? Daron Acemoglu, Philippe Aghion, Leonardo Bursztyn and David Hemous: The Environment and Directed Technical Change Valeria Costantini and Massimiliano Mazzanti: On the Green Side of Trade Competitiveness? Environmental Policies and Innovation in the EU Vittoria Cerasi, Barbara Chizzolini and Marc Ivaldi: The Impact of Mergers on the Degree of Competition in the Banking Industry Emanuele Massetti and Lea Nicita: The Optimal Climate Policy Portfolio when Knowledge Spills Across Sectors Sheila M. Olmstead and Robert N. Stavins: Three Key Elements of Post-2012 International Climate Policy Architecture Lawrence H. Goulder and Robert N. Stavins: Interactions between State and Federal Climate Change Policies
GC SD SD SD SD IM SD SD SD	90.2010 91.2010 92.2010 93.2010 94.2010 95.2010 96.2010 97.2010 98.2010 99.2010	Fabio Sabatini: A Theory of Firm Decline ZhongXiang Zhang: Copenhagen and Beyond: Reflections on China's Stance and Responses ZhongXiang Zhang: Assessing China's Energy Conservation and Carbon Intensity: How Will the Future Differ from the Past? Daron Acemoglu, Philippe Aghion, Leonardo Bursztyn and David Hemous: The Environment and Directed Technical Change Valeria Costantini and Massimiliano Mazzanti: On the Green Side of Trade Competitiveness? Environmental Policies and Innovation in the EU Vittoria Cerasi, Barbara Chizzolini and Marc Ivaldi: The Impact of Mergers on the Degree of Competition in the Banking Industry Emanuele Massetti and Lea Nicita: The Optimal Climate Policy Portfolio when Knowledge Spills Across Sectors Sheila M. Olmstead and Robert N. Stavins: Three Key Elements of Post-2012 International Climate Policy Architecture Lawrence H. Goulder and Robert N. Stavins: Interactions between State and Federal Climate Change Policies Philippe Aghion, John Van Reenen and Luigi Zingales: Innovation and Institutional Ownership
GC SD SD SD SD IM SD SD SD	90.2010 91.2010 92.2010 93.2010 94.2010 95.2010 96.2010 97.2010 98.2010 99.2010 100.2010	Fabio Sabatini: A Theory of Firm Decline ZhongXiang Zhang: Copenhagen and Beyond: Reflections on China's Stance and Responses ZhongXiang Zhang: Assessing China's Energy Conservation and Carbon Intensity: How Will the Future Differ from the Past? Daron Acemoglu, Philippe Aghion, Leonardo Bursztyn and David Hemous: The Environment and Directed Technical Change Valeria Costantini and Massimiliano Mazzanti: On the Green Side of Trade Competitiveness? Environmental Policies and Innovation in the EU Vittoria Cerasi, Barbara Chizzolini and Marc Ivaldi: The Impact of Mergers on the Degree of Competition in the Banking Industry Emanuele Massetti and Lea Nicita: The Optimal Climate Policy Portfolio when Knowledge Spills Across Sectors Sheila M. Olmstead and Robert N. Stavins: Three Key Elements of Post-2012 International Climate Policy Architecture Lawrence H. Goulder and Robert N. Stavins: Interactions between State and Federal Climate Change Policies Philippe Aghion, John Van Reenen and Luigi Zingales: Innovation and Institutional Ownership Angelo Antoci, Fabio Sabatini and Mauro Sodini: The Solaria Syndrome: Social Capital in a Growing
SD SD IM SD SD IM GC	90.2010 91.2010 92.2010 93.2010 94.2010 95.2010 96.2010 97.2010 98.2010 99.2010 100.2010	Fabio Sabatini: A Theory of Firm Decline ZhongXiang Zhang: Copenhagen and Beyond: Reflections on China's Stance and Responses ZhongXiang Zhang: Assessing China's Energy Conservation and Carbon Intensity: How Will the Future Differ from the Past? Daron Acemoglu, Philippe Aghion, Leonardo Bursztyn and David Hemous: The Environment and Directed Technical Change Valeria Costantini and Massimiliano Mazzanti: On the Green Side of Trade Competitiveness? Environmental Policies and Innovation in the EU Vittoria Cerasi, Barbara Chizzolini and Marc Ivaldi: The Impact of Mergers on the Degree of Competition in the Banking Industry Emanuele Massetti and Lea Nicita: The Optimal Climate Policy Portfolio when Knowledge Spills Across Sectors Sheila M. Olmstead and Robert N. Stavins: Three Key Elements of Post-2012 International Climate Policy Architecture Lawrence H. Goulder and Robert N. Stavins: Interactions between State and Federal Climate Change Policies Philippe Aghion, John Van Reenen and Luigi Zingales: Innovation and Institutional Ownership Angelo Antoci, Fabio Sabatini and Mauro Sodini: The Solaria Syndrome: Social Capital in a Growing Hyper-technological Economy
SD SD IM SD SD IM GC	90.2010 91.2010 92.2010 93.2010 94.2010 95.2010 96.2010 97.2010 98.2010 99.2010 100.2010	Fabio Sabatini: A Theory of Firm Decline ZhongXiang Zhang: Copenhagen and Beyond: Reflections on China's Stance and Responses ZhongXiang Zhang: Assessing China's Energy Conservation and Carbon Intensity: How Will the Future Differ from the Past? Daron Acemoglu, Philippe Aghion, Leonardo Bursztyn and David Hemous: The Environment and Directed Technical Change Valeria Costantini and Massimiliano Mazzanti: On the Green Side of Trade Competitiveness? Environmental Policies and Innovation in the EU Vittoria Cerasi, Barbara Chizzolini and Marc Ivaldi: The Impact of Mergers on the Degree of Competition in the Banking Industry Emanuele Massetti and Lea Nicita: The Optimal Climate Policy Portfolio when Knowledge Spills Across Sectors Sheila M. Olmstead and Robert N. Stavins: Three Key Elements of Post-2012 International Climate Policy Architecture Lawrence H. Goulder and Robert N. Stavins: Interactions between State and Federal Climate Change Policies Philippe Aghion, John Van Reenen and Luigi Zingales: Innovation and Institutional Ownership Angelo Antoci, Fabio Sabatini and Mauro Sodini: The Solaria Syndrome: Social Capital in a Growing Hyper-technological Economy Georgios Kossioris, Michael Plexousakis, Anastasios Xepapadeas and Aart de Zeeuw: On the Optimal
SD SD IM SD SD IM GC SD	90.2010 91.2010 92.2010 93.2010 94.2010 95.2010 96.2010 97.2010 98.2010 99.2010 100.2010	Fabio Sabatini: A Theory of Firm Decline ZhongXiang Zhang: Copenhagen and Beyond: Reflections on China's Stance and Responses ZhongXiang Zhang: Assessing China's Energy Conservation and Carbon Intensity: How Will the Future Differ from the Past? Daron Acemoglu, Philippe Aghion, Leonardo Bursztyn and David Hemous: The Environment and Directed Technical Change Valeria Costantini and Massimiliano Mazzanti: On the Green Side of Trade Competitiveness? Environmental Policies and Innovation in the EU Vittoria Cerasi, Barbara Chizzolini and Marc Ivaldi: The Impact of Mergers on the Degree of Competition in the Banking Industry Emanuele Massetti and Lea Nicita: The Optimal Climate Policy Portfolio when Knowledge Spills Across Sectors Sheila M. Olmstead and Robert N. Stavins: Three Key Elements of Post-2012 International Climate Policy Architecture Lawrence H. Goulder and Robert N. Stavins: Interactions between State and Federal Climate Change Policies Philippe Aghion, John Van Reenen and Luigi Zingales: Innovation and Institutional Ownership Angelo Antoci, Fabio Sabatini and Mauro Sodini: The Solaria Syndrome: Social Capital in a Growing Hyper-technological Economy Georgios Kossioris, Michael Plexousakis, Anastasios Xepapadeas and Aart de Zeeuw: On the Optimal Taxation of Common-Pool Resources
SD SD IM SD SD IM GC SD	90.2010 91.2010 92.2010 93.2010 94.2010 95.2010 96.2010 97.2010 98.2010 100.2010 101.2010	Fabio Sabatini: A Theory of Firm Decline ZhongXiang Zhang: Copenhagen and Beyond: Reflections on China's Stance and Responses ZhongXiang Zhang: Assessing China's Energy Conservation and Carbon Intensity: How Will the Future Differ from the Past? Daron Acemoglu, Philippe Aghion, Leonardo Bursztyn and David Hemous: The Environment and Directed Technical Change Valeria Costantini and Massimiliano Mazzanti: On the Green Side of Trade Competitiveness? Environmental Policies and Innovation in the EU Vittoria Cerasi, Barbara Chizzolini and Marc Ivaldi: The Impact of Mergers on the Degree of Competition in the Banking Industry Emanuele Massetti and Lea Nicita: The Optimal Climate Policy Portfolio when Knowledge Spills Across Sectors Sheila M. Olmstead and Robert N. Stavins: Three Key Elements of Post-2012 International Climate Policy Architecture Lawrence H. Goulder and Robert N. Stavins: Interactions between State and Federal Climate Change Policies Philippe Aghion, John Van Reenen and Luigi Zingales: Innovation and Institutional Ownership Angelo Antoci, Fabio Sabatini and Mauro Sodini: The Solaria Syndrome: Social Capital in a Growing Hyper-technological Economy Georgios Kossioris, Michael Plexousakis, Anastasios Xepapadeas and Aart de Zeeuw: On the Optimal Taxation of Common-Pool Resources ZhongXiang Zhang: Liberalizing Climate-Friendly Goods and Technologies in the WTO: Product Coverage, Modalities, Challenges and the Way Forward
SD SD IM GC SD	90.2010 91.2010 92.2010 93.2010 94.2010 95.2010 96.2010 97.2010 98.2010 100.2010 101.2010 102.2010 103.2010	Fabio Sabatini: A Theory of Firm Decline ZhongXiang Zhang: Copenhagen and Beyond: Reflections on China's Stance and Responses ZhongXiang Zhang: Assessing China's Energy Conservation and Carbon Intensity: How Will the Future Differ from the Past? Daron Acemoglu, Philippe Aghion, Leonardo Bursztyn and David Hemous: The Environment and Directed Technical Change Valeria Costantini and Massimiliano Mazzanti: On the Green Side of Trade Competitiveness? Environmental Policies and Innovation in the EU Vittoria Cerasi, Barbara Chizzolini and Marc Ivaldi: The Impact of Mergers on the Degree of Competition in the Banking Industry Emanuele Massetti and Lea Nicita: The Optimal Climate Policy Portfolio when Knowledge Spills Across Sectors Sheila M. Olmstead and Robert N. Stavins: Three Key Elements of Post-2012 International Climate Policy Architecture Lawrence H. Goulder and Robert N. Stavins: Interactions between State and Federal Climate Change Policies Philippe Aghion, John Van Reenen and Luigi Zingales: Innovation and Institutional Ownership Angelo Antoci, Fabio Sabatini and Mauro Sodini: The Solaria Syndrome: Social Capital in a Growing Hyper-technological Economy Georgios Kossioris, Michael Plexousakis, Anastasios Xepapadeas and Aart de Zeeuw: On the Optimal Taxation of Common-Pool Resources ZhongXiang Zhang: Liberalizing Climate-Friendly Goods and Technologies in the WTO: Product Coverage, Modalities, Challenges and the Way Forward Gérard Mondello: Risky Activities and Strict Liability Rules: Delegating Safety
GC SD SD SD IM GC SD	90.2010 91.2010 92.2010 93.2010 94.2010 95.2010 96.2010 97.2010 98.2010 100.2010 101.2010 102.2010 103.2010	Fabio Sabatini: A Theory of Firm Decline ZhongXiang Zhang: Copenhagen and Beyond: Reflections on China's Stance and Responses ZhongXiang Zhang: Assessing China's Energy Conservation and Carbon Intensity: How Will the Future Differ from the Past? Daron Acemoglu, Philippe Aghion, Leonardo Bursztyn and David Hemous: The Environment and Directed Technical Change Valeria Costantini and Massimiliano Mazzanti: On the Green Side of Trade Competitiveness? Environmental Policies and Innovation in the EU Vittoria Cerasi, Barbara Chizzolini and Marc Ivaldi: The Impact of Mergers on the Degree of Competition in the Banking Industry Emanuele Massetti and Lea Nicita: The Optimal Climate Policy Portfolio when Knowledge Spills Across Sectors Sheila M. Olmstead and Robert N. Stavins: Three Key Elements of Post-2012 International Climate Policy Architecture Lawrence H. Goulder and Robert N. Stavins: Interactions between State and Federal Climate Change Policies Philippe Aghion, John Van Reenen and Luigi Zingales: Innovation and Institutional Ownership Angelo Antoci, Fabio Sabatini and Mauro Sodini: The Solaria Syndrome: Social Capital in a Growing Hyper-technological Economy Georgios Kossioris, Michael Plexousakis, Anastasios Xepapadeas and Aart de Zeeuw: On the Optimal Taxation of Common-Pool Resources ZhongXiang Zhang: Liberalizing Climate-Friendly Goods and Technologies in the WTO: Product Coverage, Modalities, Challenges and the Way Forward Gérard Mondello: Risky Activities and Strict Liability Rules: Delegating Safety João Ramos and Benno Torgler: Are Academics Messy? Testing the Broken Windows Theory with a Field
GC SD SD SD IM GC SD	90.2010 91.2010 92.2010 93.2010 94.2010 95.2010 96.2010 97.2010 98.2010 100.2010 101.2010 102.2010 103.2010 104.2010	Fabio Sabatini: A Theory of Firm Decline ZhongXiang Zhang: Copenhagen and Beyond: Reflections on China's Stance and Responses ZhongXiang Zhang: Assessing China's Energy Conservation and Carbon Intensity: How Will the Future Differ from the Past? Daron Acemoglu, Philippe Aghion, Leonardo Bursztyn and David Hemous: The Environment and Directed Technical Change Valeria Costantini and Massimiliano Mazzanti: On the Green Side of Trade Competitiveness? Environmental Policies and Innovation in the EU Vittoria Cerasi, Barbara Chizzolini and Marc Ivaldi: The Impact of Mergers on the Degree of Competition in the Banking Industry Emanuele Massetti and Lea Nicita: The Optimal Climate Policy Portfolio when Knowledge Spills Across Sectors Sheila M. Olmstead and Robert N. Stavins: Three Key Elements of Post-2012 International Climate Policy Architecture Lawrence H. Goulder and Robert N. Stavins: Interactions between State and Federal Climate Change Policies Philippe Aghion, John Van Reenen and Luigi Zingales: Innovation and Institutional Ownership Angelo Antoci, Fabio Sabatini and Mauro Sodini: The Solaria Syndrome: Social Capital in a Growing Hyper-technological Economy Georgios Kossioris, Michael Plexousakis, Anastasios Xepapadeas and Aart de Zeeuw: On the Optimal Taxation of Common-Pool Resources ZhongXiang Zhang: Liberalizing Climate-Friendly Goods and Technologies in the WTO: Product Coverage, Modalities, Challenges and the Way Forward Gérard Mondello: Risky Activities and Strict Liability Rules: Delegating Safety

(lxxxvi) This paper was presented at the Conference on "Urban and Regional Economics" organised by the Centre for Economic Policy Research (CEPR) and FEEM, held in Milan on 12-13 October 2009.

Green Certificate Market through the Macro Multiplier Approach

(lxxxvii) This paper was presented at the Conference on "Economics of Culture, Institutions and Crime" organised by SUS.DIV, FEEM, University of Padua and CEPR, held in Milan on 20-22 January 2010.

(Ixxxviii) This paper was presented at the International Workshop on "The Social Dimension of Adaptation to Climate Change", jointly organized by the International Center for Climate Governance, Centro Euro-Mediterraneo per i Cambiamenti Climatici and Fondazione Eni Enrico Mattei, held in Venice, 18-19 February 2010.