ECONSTOR Make Your Publications Visible.

A Service of

ZBW

Leibniz-Informationszentrum Wirtschaft Leibniz Information Centre for Economics

Heger, Diana; Zaby, Alexandra K.

Working Paper The propensity to patent with horizontally differentiated products: An empirical investigation

Tübinger Diskussionsbeiträge, No. 324

Provided in Cooperation with:

University of Tuebingen, Faculty of Economics and Social Sciences, School of Business and Economics

Suggested Citation: Heger, Diana; Zaby, Alexandra K. (2009) : The propensity to patent with horizontally differentiated products: An empirical investigation, Tübinger Diskussionsbeiträge, No. 324, Eberhard Karls Universität Tübingen, Wirtschaftswissenschaftliche Fakultät, Tübingen, https://nbn-resolving.de/urn:nbn:de:bsz:21-opus-43590

This Version is available at: https://hdl.handle.net/10419/40302

Standard-Nutzungsbedingungen:

Die Dokumente auf EconStor dürfen zu eigenen wissenschaftlichen Zwecken und zum Privatgebrauch gespeichert und kopiert werden.

Sie dürfen die Dokumente nicht für öffentliche oder kommerzielle Zwecke vervielfältigen, öffentlich ausstellen, öffentlich zugänglich machen, vertreiben oder anderweitig nutzen.

Sofern die Verfasser die Dokumente unter Open-Content-Lizenzen (insbesondere CC-Lizenzen) zur Verfügung gestellt haben sollten, gelten abweichend von diesen Nutzungsbedingungen die in der dort genannten Lizenz gewährten Nutzungsrechte.

Terms of use:

Documents in EconStor may be saved and copied for your personal and scholarly purposes.

You are not to copy documents for public or commercial purposes, to exhibit the documents publicly, to make them publicly available on the internet, or to distribute or otherwise use the documents in public.

If the documents have been made available under an Open Content Licence (especially Creative Commons Licences), you may exercise further usage rights as specified in the indicated licence.



WWW.ECONSTOR.EU

Wirtschaftswissenschaftliche Fakultät der Eberhard-Karls-Universität Tübingen

The Propensity to Patent with Horizontally Differentiated Products – An Empirical Investigation

Diana Heger Alexandra K. Zaby

Tübinger Diskussionsbeitrag Nr. 324 November 2009

Wirtschaftswissenschaftliches Seminar Mohlstraße 36, D-72074 Tübingen

The Propensity to Patent with Horizontally Differentiated Products - An Empirical Investigation

Diana Heger^{*} and Alexandra K. Zaby[†]

Abstract

In this paper we empirically investigate the theoretical results obtained in Zaby (2009). From the theoretical model, which introduces the decision to patent into a setting with horizontally differentiated products we deduce several hypotheses and test these empirically. We find that the propensity to patent increases when market entry costs decrease. Furthermore, if the disclosure requirement linked to a patent has an impact, the propensity to patent decreases with the strength of the disclosure effect.

Keywords: patenting decision, secrecy, disclosure requirement, market entry, horizontal product differentiation JEL Classifications: L13, O14, O33, O34

^{*}Centre for European Economic Research, L7, 1, D-68165 Mannheim. E-mail: heger@zew.de

[†]Universität Tübingen, Wirtschaftswissenschaftliche Fakultät, Mohlstraße 36, D-72074 Tübingen. E-mail: alexandra.zaby@uni-tuebingen.de

1 Introduction

In their seminal empirical study Cohen et al. (2000) find that firms do not patent every invention. Cohen et al. (2000) isolate the two key reasons for firms not to patent as (i) the amount of information disclosed in a patent application and (ii) the ease of legally inventing around a patent. Empirical findings of Arundel (2001) support these results: Analyzing the relative importance of secrecy versus patents he finds that a higher percentage of firms in all size classes rate secrecy as more valuable than patents.

The aim of this paper is to empirically analyze the influence of the disclosure requirement on the propensity to patent. Naturally the loss of a technological leadership caused by the disclosure of proprietary knowledge will lead the patentee to fear that the transfer of this enabling knowledge may benefit his rivals by facilitating the imitation of the protected invention. In the end this may lead him to refrain from patenting.

The starting point of our empirical investigation is the theoretical model presented in Zaby (2009), where the possibility of patenting is introduced into an oligopolistic model of horizontally differentiated products. The main assumptions of the theoretical model are (i) a drastic product innovation is released on a new market where rivals may enter with non-infringing products as patent protection is not perfect; (ii) the strength of patent protection is measured by the *breadth* of a patent (iii) the information revealed due to the disclosure requirement reduces competitor's market entry costs, this facilitates inventing around so that possibly more firms are able to enter the market due to a patent. Thus the positive effect of patent protection may be opposed by the negative effect of the required disclosure.

Zaby (2009) finds two forces which drive the patenting decision: the strength of patent protection and the impact of the disclosure requirement. If the impact of the disclosure requirement is rather weak, the protective effect of the patent is decisive for the innovator's appropriation decision - the broader a patent, the higher is his propensity to patent. If the impact of the disclosure requirement is high, the positive effect of patent protection may be outweighed by the effect of the mandatory disclosure: due to the increasing threat of market entry the innovator will then possibly refrain from patenting.

To implement this model empirically we use information of the Mannheim Innovation Panel (MIP) from the year 2005. The MIP is intended to regularly reflect several characteristics of the innovation activities of German manufacturing and service firms, e.g. R&D and innovation expenditures, as well as IP protection methods. In the year 2005, firms were asked to assess their competitive situation with respect to the characteristics of competition (price, quality, etc.), as well as with respect to their competitors (number, size, etc.).

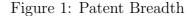
We estimate a probit model in order to test the impact of market entry costs and the balancing of the positive and negative effect of patenting on firms' propensity to patent. As the theoretical model predicts different outcomes for the considered cases the disclosure requirement has no impact vs. the disclosure requirement has an impact we introduce interaction terms of the disclosure requirement indicator with market entry costs as well as with patent breadth, where the latter reflects the positive protective effect of a patent. Our conjectures regarding the signs are in line with the results of the theoretical model.

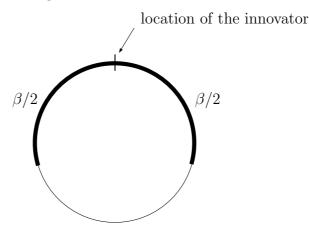
The rest of the paper is organized as follows. The following section gives a brief summary of the theoretical model presented in Zaby (2009). In Section 3 we deduce several hypotheses from the theoretical model and present their empirical implementation. The following Section 4 describes the data set and our proceeding in restricting the data sample and defining the variables. Section 5 presents our empirical results and Section 6 concludes.

2 The theoretical model

In this section we will briefly present the basic setup of the theoretical model, especially pointing to aspects central to our empirical implementation. The starting point of the three stage game presented in Zaby (2009) is that one firm has successfully accomplished a drastic product innovation and decides to release the new product immediately. As this innovative firm owns the proprietary knowledge concerning the innovation, it will be monopolist in the new market as long as no other firm successfully invents. The new product may be varied horizontally in its product characteristics which are assumed to be continuously distributed on a circle of unit-circumference. The innovator (and any other entering firm) can only offer one variant of the good. If a consumer cannot buy a good according to his preference he incurs a disutility that rises quadratically with the distance between his preferred good and the offered good. We will refer to this disutility as mismatch costs. Each consumer purchases one unit of the good as long as his net utility is weakly positive.

The structure of the model is as follows: on the first stage of the three-stage game the innovator, already located in the new market, decides whether to patent his innovation or to keep it secret. A patent protects a given range of product space on the unit circle against the entry of rival firms. The extent of protection is defined by the breadth of the patent, $\beta \in]0, 1[$, which is exogenous. Zaby (2009) defines the protected product space as situated symmetrically around the location of the patentee's product, see Figure 1. From there patent protection covers $\beta/2$ of the neighboring product space on either side of the innovation.

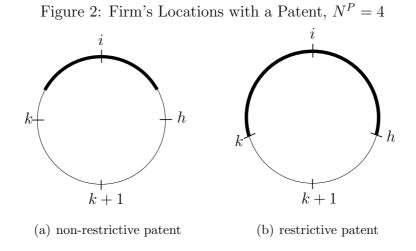




On the second stage n potential rivals, $n \in [0, \infty]$, simultaneously decide whether to enter the new market, given the patenting decision of the innovator. Thus the number of firms operating in the market amounts to $N^u = n+1$, u = P, S. Upon entry all firms face market entry costs. These can be understood as the costs necessary to achieve the capability to produce a variant of the new product. If the innovator decides to patent his discovery, according to patent law he is required to disclose sufficient information so that anyone skilled in the art is able to reproduce the patented product. Although his competitors are not allowed to copy the protected product, they have the possibility to invent around the patent as long as patent breadth does not deter entry completely, $\beta < 1$. Whenever a rival decides to enter the market despite of a patent, he profits from the disclosed information: achieving the capability to enter the new market is now easier and thus less costly. If market entry costs in the case of secrecy amount to f_s , then in the case of a patent they decrease to f_P with $f_P \equiv \alpha f_s$, $0 \leq \alpha \leq 1$, where α is a measure for the impact of the disclosure requirement which may differ subject to specific market conditions. Concerning the location of firms, we will use the well established principle of maximum differentiation meaning that firms will locate as far away from each other as possible to soften price competition.¹ Thus, if secrecy prevails, firms will locate equidistantly on the unit circle. With a patent potential entrants cannot freely locate on the unit circle due to the range of protected product space. Still, they will try to move as close as possible to their profit maximizing, equidistant locations. Consequently, in the case of a patent, when the choice of location is restricted to the product space $1 - \beta$, the direct neighbors of the patentee will locate at the borders of the patent and all other entrants will locate equidistantly between them. Note that as long as the breadth of the patent is rather moderate, $\beta/2 < 1/N^P$, the patent does not influence the location of rival firms and the symmetric result emerges. Nevertheless, due to the assumption that the disclosure requirement lowers market entry costs, $f_P < f_s$, more firms than in the case without a patent might enter the market. If the protectional degree of the patent is high,

$$\frac{\beta}{2} \ge \frac{1}{N^P} \,, \tag{1}$$

equidistant location on the entire circumference of the circle is no longer possible as the patent restricts the locations for entering firms to the product space $1-\beta$. Following Zaby (2009) patents in a setting where patent breadth, β , fulfills condition (1) are denoted as *restrictive* patents. The following figure depicts firm's locations with $N^P = 4$ for the cases (a) that the patent is not restrictive ($\beta < 1/2$), and (b) that the patent is restrictive ($\beta \ge 1/2$).



¹Kats (1995) shows that this principle leads to a subgame perfect Nash equilibrium in a price then location game in a circular market.

On the third stage all firms in the new market compete in prices.

The patenting decision is mainly driven by two factors: On the one hand the fact whether a patent is restrictive or not is crucial for the innovator's appropriation strategy, and on the other hand the impact of the disclosure requirement plays a decisive role. The later depends on the extent to which market entry costs decrease by patenting. Either the influence of the disclosure requirement is such that the number of firms able to enter the market is left unchanged, $N^S = N^p$, or it is such that the number of firms increases, $N^P > N^P$. In the later case a major decrease of market entry costs allows more firms to enter, thus the disclosure requirement has an impact. In the first case - if patenting only leads to a minor (or no) decrease - the number of firms will remain the same independent of the appropriation decision of the innovator, the disclosure requirement has no impact.

The main results of the theoretical model differ subject to the impact of the disclosure requirement: Whenever the disclosure requirement has no impact, the patenting decision is solely driven by the protective effect – the broader a patent is, the higher is the innovator's propensity to patent. Other than this, whenever the disclosure requirement has an impact, Zaby (2009) finds that the propensity to patent decreases with the strength of the disclosure effect.

3 Hypotheses and their empirical implementation

In this section we derive hypotheses from the results of the theoretical analysis concerning the propensity to patent with horizontally differentiated products. Our first hypothesis stems from the basic mechanism of the model: the lower the fixed costs of market entry are, the more firms are able to enter the market. As the mandatory disclosure of information can be used by competitors in their attempts to invent around the patent, patenting reduces market entry costs and thus facilitates market entry. Thus we come to the following hypothesis.

Hypothesis 1 The propensity to patent increases when market entry costs decrease.

When the initial market entry costs are high, they form an effective barrier to entry. The innovator may thus choose not to patent as then he would face the drawback from the disclosure of information without profiting from the protective effect. If market entry costs decrease, i.e. more firms are able to enter, patenting becomes profitable as it protects at least part of the product space from the entry of rivals. Consequently the propensity to patent increases when the fixed costs of market entry decrease.

Recall from the theoretical model that the critical threshold for a restrictive patent is $\beta^{crit} = 2/N^s$. Whenever a patent is not restrictive it has no protective effect and is thus not profitable for the innovator. If the disclosure requirement has no impact, which means that the number of competitors will not increase by patenting, every restrictive patent solely has a positive protective effect and the innovator will choose to patent. As $\partial \beta^{crit}/\partial N^s < 0$, the critical threshold for patent breadth decreases as the number of firms in the market rises. This enlarges the range in which a patent is restrictive and consequently the propensity to patent increases. These results can be condensed to the following hypothesis.

Hypothesis 2 Whenever the disclosure requirement has no impact, the propensity to patent rises with the number of firms operating in the market.

Due to the impact of the disclosure requirement by patenting market entry costs decrease to $f_P \equiv \alpha f_s$. Thus the change of market entry costs by patenting can be defined as $\Delta_f \equiv (1 - \alpha) f_s$. The innovator's profits with a patent are higher, the lower the change of market entry costs, Δ_f , as then less firms are able to enter the market due to the impact of the disclosure requirement. Hence, the decision to patent is crucially influenced by the strength of the disclosure effect.

Market entry costs with a patent (f_P) and with secrecy (f_s) drive this result as follows: On the one hand a rise of f_s results in a higher entry barrier so that patenting becomes obsolete and consequently the propensity to patent decreases. On the other hand the lower the reduction of market entry costs due to patenting, i.e. the higher f_P , the lower is the impact of the disclosure requirement so that patenting becomes more profitable and the propensity to patent rises. Thus, we come to the following hypothesis²

Hypothesis 3 Whenever the disclosure requirement has an impact, the propensity to patent decreases with the strength of the disclosure effect.

As stated in Hypotheses 2 and 3, the decision to patent is mainly driven by patent breadth (protective effect) and the impact of the disclosure requirement (disclosure effect). The patenting propensity substantially varies subject to the intensity of the disclosure effect. The main result of the model by Zaby (2009) is that if the disclosure requirement has no impact, the patenting decision solely depends on the protective effect, i.e. the propensity to

²This Hypothesis corresponds to Corollary 1 of the theoretical model.

patent increases with the intensity of patent protection, β (Proposition 1, p. 22). Further, if the disclosure requirement has an impact, the patenting decision depends on the number of firms operating in the market as well as on the extent of patent protection (Proposition 2, p. 23). We translate these theoretical results into the following empirical equation:

$$P = \beta_0 + \beta_1 N * RE + \beta_2 f_s + \beta_3 f_s * RE + \beta_4 N^s + \beta_5 RE + Controls,$$

where P denotes the patenting decision, N the number of firms operating in the market (initial market structure), RE reflects the easiness of substitutability as a proxy for the impact of the disclosure requirement and f_s are the cost of market entry with secrecy.

As elaborated earlier, due to $\partial \beta^{\text{crit}} / \partial N^s < 0$ a change in N is an adequate measure for variations of the critical threshold of patent breadth. If the disclosure effect is low since substitutability is difficult, the driving force behind the decision to patent is the critical threshold of the intensity of patent protection, β^{crit} . The more firms enter, the lower this threshold will be, and thus the higher is the propensity to patent. Thus, following our theoretical results, we expect a positive effect of N on the propensity to patent.

To capture the distinction between the cases the disclosure requirement has an impact and the disclosure requirement has no impact, we include the interaction terms N * RE and $f_s * RE$. Whenever the dummy variable REindicating the easiness of substitutability takes the value 0, the disclosure requirement has no impact and thus the interaction terms vanish and only the sole effects of N and f_s prevail. Whenever the disclosure requirement has an impact, RE = 1, the interaction terms additionally influence the sole effects and the overall effect is given by the sum of both effects.³

To capture market entry costs (f_s) we use the firms' assessment of the threat of market entry by new competitors. Whenever firms see their market position strongly threatened by market entry, we conjecture that market entry costs are low. According to our theoretical model the single effect of f_s should be negative: as market entry costs with secrecy rise, the barrier to entry increases so that the usefulness of a patent diminishes, resulting in a decrease of the propensity to patent. However, the interaction term with the easiness of substitutability, $f_s * RE$, which reflects the market entry costs of competitors accounting for an impact of the disclosure requirement, should have a positive effect on patenting.

 $^{^{3}}$ Note that this computation of an overall effect is only feasible if the marginal effects of both variables are significantly distinct from each other.

4 Data set

The basis for the empirical analysis is the Mannheim Innovation Panel (MIP) of the year 2005. The MIP is an annual survey which is conducted by the Centre for European Economic Research (ZEW) Mannheim. The aim of the survey is to provide a tool to investigate the innovation behavior of German manufacturing and service firms. Regularly – currently every two years – the MIP is the German contribution of Community Innovation Survey (CIS). Our empirical investigations are based on about 740 firms.

In the year 2005, the survey contained additional questions concerning the firm's perception of the competitive situation. Questions concerning the characteristics and the importance of specific competitive factors like price or quality are asked as well as the perceived competitive situation with respect to the number of competitors and their relative size.

4.1 Sample and Variable Definition

In this section we test the hypotheses derived from the theoretical model reflecting the patenting behavior in a market with horizontally differentiated products. A central assumption to the theoretical analysis is that the successful inventor commercializes his invention immediately, thereby opening a new market. To implement this in empirical terms, we restrict our data to firms which indicate that their innovation activities resulted in the establishment of new markets. As before we only include innovating firms.

In the restricted data set we have 45% of firms indicating that they applied for a patent in the considered time period. As stated earlier a variable reflecting the easiness of substitutability is used as a proxy for the impact of the disclosure requirement, *RE*. Descriptive statistics reveal that nearly 70% of firms find that their competitive environment is characterized by easy to substitute products. The theoretical model finds a critical threshold for patent scope indicating whether a patent has a restricting effect or not. This critical threshold decreases, the more firms operate in the market in the absence of a patent. Naturally it is not straightforward to implement the actual number of firms operating in a market empirically. Nevertheless the MIP provides a categorical variable displaying the ranges of the number of competitors as perceived by a firm.⁴ We thus use a dummy variable *large number of firms* which indicates that a respondent firm has more than 15 competitors. In our data set this is the case for 16% of all firms.

 $^{^{4}}$ The ranges are defined as follows: no competitors, 1 to 5 competitors, 6 to 15 competitors and more than 15 competitors.

	Mean	Std. Dev.	Min	Max
patent	0.442	0.497	0	1
market entry costs	0.105	0.306	0	1
large number of firms	0.158	0.365	0	1
reverse engineering	0.687	0.464	0	1
MEC * rev. eng.	0.084	0.278	0	1
firms * rev. eng.	0.120	0.326	0	1
log(employees)	4.305	1.673	0	9.077
human capital	0.243	0.255	0.000	1.000
$R & D \ intensity$	0.065	0.273	0.000	6.427
capital intensity	0.109	0.272	0.000	4.554
EU	0.584	0.493	0	1
non_EU	0.409	0.492	0	1
customer power	0.300	0.458	0	1
cooperation	0.368	0.483	0	1
east	0.321	0.467	0	1

Table 1: Descriptive Statistics for the Patenting De-cision Estimation with Horizontally DifferentiatedProducts

In default of a corresponding measure in MIP 2005, we refer to a firm's perception on whether its market position is threatened by the entry of new rivals as a proxy for initial market entry costs, f_s . We argument that whenever a firm perceives its market position as strongly threatened by market entry, initial market entry costs, the initial barrier to entry, are low, this is found relevant by 10% of firms.

As described above we include the interaction terms firms * rev. eng. and MEC * rev. eng. Descriptive statistics show that the first, which captures the change in the number of firms due to the impact of the disclosure requirement, is relevant for 12% of all firms while the latter, which reflects the perceived market entry costs if substitutability plays an important role, is relevant for 8% of firms.

We include firm size, human capital, customer power, the geographical markets EU and non-EU, cooperation and east as control variables. For definitions refer to Section ??, for descriptive statistics see Table 1.

Furthermore, we control for several factors that may influence our dependent variables. Firm size is represented by the number of *employees* in the year 2002, *human capital* by the share of employees holding a university degree. Finally we describe the competitive situation with respect to the geographical dimension of the product market. We control for two world regions, the EU and *non-EU*. Germany is considered separately as it serves as reference category in the regression. Thus it is not contained in the variable EU.

In order to capture the fact that the market may be characterized by additional market entry barriers other than the one considered as explanatory variable for initial market entry costs, f_s , we control for *capital intensity* defined as tangible assets per employee and for $R \mathscr{C}D$ intensity defined as expenditures for in-house R&D activities per sales.

Further we control for regional and sectoral differences by including an indicator whether the firm is located in eastern Germany (*east*) and define 11 *industry dummies*. For the definition of the industry dummies see Table 3 in the Appendix.

5 Empirical results

To test the influence of the protective effect as well as the impact of the disclosure requirement on the patenting decision we estimate a probit model and calculate marginal effects evaluated at the sample means. The marginal effects of the interaction terms are calculated according to *Cornelißen*, *Sonderhof* (2009). Results are presented in Table 2.

According to our first Hypothesis 1, a decrease of market entry costs should result in a higher probability to patent, i.e. if a high threat of entry is perceived, the propensity to patent should increase. Recall that the interaction term of market entry costs with the easiness of substitutability, MEC * REreflects the market entry costs of competitors if the innovator patented and thus accounts for the impact of the disclosure requirement. To capture the entire effect of market entry costs – with and without patenting – we evaluate the sole effect and the effect combined with the easiness of substitutability. We find a negative marginal effect concerning the sole effect of market entry costs and a positive effect of the interaction term. As the latter effect is significantly higher than the sole effect, the overall effect of market entry costs is positive and is thus in line with Hypothesis 1.

	Marginal Effect	Standard Error	
reverse engineering	0.002	0.044	
market entry costs	-0.142**	0.062	
large number of firms	-0.056	0.058	
MEC * rev. eng.	0.305***	0.106	
firms * rev. eng.	-0.329**	0.143	
log(employees)	0.112***	0.017	
human capital	0.246**	0.109	
$R \ensuremath{\mathfrak{C}} D$ intensity	1.405^{***}	0.303	
capital intensity	-0.185	0.147	
EU	0.070	0.049	
non_EU	0.082^{*}	0.048	
customer power	-0.059	0.044	
cooperation	0.234***	0.044	
east	-0.105**	0.043	
industry dummies	included		
Log likelihood	-372.83		
$McFadden$'s adjusted R^2	0.346		
$\chi^2(all)$	395.00***		
$\chi^2(ind)$	62.59***		
Number of observations	83	1	

Table 2: Results of the Patenting Decision Estimation withHorizontally Differentiated Products

*** (**, *) indicate significance of 1 % (5 %, 10 %) respectively.

This table depicts marginal effects of a probit estimation regarding the determinants of the patenting decision. Marginal effects are calculated at the sample means and those of the interaction terms are obtained according to *Cornelißen*, *Sonderhof* (2009). Standard errors are calculated with the delta method.

 $\chi^2(all)$ displays a test on the joint significance of all variables.

 $\chi^2(ind)$ displays a test on the joint significance of the industry dummies. For a definition of the industry dummies refer to Table 3.

Hypothesis 2 derived from the theoretical model states that whenever the disclosure requirement has *no* impact, the propensity to patent rises with the number of firms operating in the market. As we find a non-significant effect of the number of firms, we are not able to confirm the hypothesis. Obviously, in the absence of easy substitutability an increase of the number of firms, i.e. a decrease of the critical threshold of patent intensity, has no impact on the patenting decision. This can be due to the fact that the lack of substitutability serves as a natural entry barrier perceived as sufficiently high protection thus making patenting obsolete. Hypothesis 3 regards the case in which the disclosure requirement has an impact which following our empirical implementation translates into the fact that substitutability is easy (RE = 1). According to the theoretical model, the disclosure effect affects the propensity to patent in two interdependent ways: (i) by affecting market entry costs and *(ii)* by thereby affecting the number of entering firms. At the same time the sole effect of disclosure has no impact on the patenting behavior (*iii*). We test this hypothesis looking at these three effects: (*i*) the interaction of easy substitutability with market entry costs to document the impact of the disclosure requirement on market entry costs, *(ii)* the interaction of easy substitutability with the number of firms in a market which reflects the effect of the disclosure requirement on the number of entering firms and finally *(iii)* the single effect of the disclosure requirement.⁵ As conjectured we find a positive effect of the interaction term MEC * rev. enq. showing that in the case of easy substitutability decreasing market entry costs increase the probability of patenting. The second interaction term firms * rev. eng. revealing the effect of the number of entering firms in the presence of easy substitutability turns out to be negative, which is in line with the proposed effect. Further, as we proposed, the sole effect of easy substitutability is insignificant.

We find significant effects for firm size, R & D intensity, geographical markets EU and non-EU and east. Additionally, we confirm a significant positive impact of human capital, i.e. a higher share of highly qualified employees increases firms probability to apply for patents.

6 Conclusion

From our theoretical analysis of the propensity to patent in a market with horizontally differentiated products we deduced three hypothesis. The first,

⁵Note that the single effect of easy substitutability has to be interpreted as the disclosure effect when neither the dummy variable MEC nor the dummy variable large number of firms takes unit value.

Hypothesis 1, concerns a basic mechanism of the circular city model: if market entry costs decrease, more firms enter the market. To mitigate this effect, the innovator can patent as this forms an alternative barrier to entry. Thus the hypothesis states that the propensity to patent increases when market entry costs decrease. However, patenting has the drawback of mandatory disclosure which could in turn outweigh the positive protective effect. Our empirical estimation looks at the interdependency of both aspects as we consider the sole effect of market entry costs as well as the interaction of the impact of the disclosure requirement with market entry costs. We find an overall positive effect and can thus confirm the Hypothesis.

The following hypotheses distinguish the case that the disclosure requirement has an impact, i.e. more firms are able to enter due to a patent, and the case that the disclosure requirement has no impact, i.e. patenting does not change the number of entering firms. If it has no impact, Hypothesis 2 suggests that the propensity to patent decreases with the number of firms operating in the market. This finding cannot be confirmed: possibly the lack of substitutability forms a barrier to entry sufficiently high to make patenting obsolete. If the disclosure requirement has an impact, Hypothesis 3 proposes that the probability to patent decreases with the strength of the disclosure effect. From the theoretical model we know that this effect is twofold as the disclosure effect influences market entry costs and thereby also affects the number of entering firms. The empirical estimation finds both effects significantly influencing the propensity to patent in the proposed manner: the interaction term of market entry costs and reverse engineering has a positive effect while the interaction term of the number of firms and reverse engineering has a negative effect.

Overall, concerning the propensity to patent in markets with horizontally differentiated products, we find that patents can serve the innovator as an additional barrier to entry when the initial fixed costs of market entry decrease. Furthermore the empirical findings propose that the strength of the disclosure effect is in fact decisive for the innovator's patenting decision.

Appendix

ind_	NACE code	description
1	1, 15, 17, 18, 19	agriculture, food, textile, leather
2	10, 14, 23, 40, 41	mining, coke, fuel, electricity
3	20, 21, 36, 37, 90	wood, paper, publishing, printing, furniture, recycling, sewage
4	24, 25, 26	chemicals and pharmaceuticals, plastics, non-metallic mineral products, glass
5	27, 28	metals
6	29, 34, 350, 351, 352, 354, 355	machinery, motor vehicles without aerospace
7	30, 31, 32	office machinery, electrical machinery, radio television communication
8	33, 353	medical, precision and optical instruments, aerospace
9	64, 72	telecommunication, post and communication, computer services
10	73	research & development
11	74	business activities

Table 3: Definition of Industry Dummies

Industry category 11 is the reference category and is not included in regressions.

References

- Arundel, A. (2001): The Relative Effectiveness of Patents and Secrecy for Appropriation. *Research Policy* 30, 611–624.
- Cohen, W., Nelson, R., Walsh, J. (2000): Protecting Their Intellectual Assets: Appropriability Conditions and Why U. S. Manufacturing Firms Patent (or Not). NBER working paper 7552.
- Cornelißen, T., Sonderhof, K. (2009): Partial Effects in Probit and Logit Models with a Triple Dummy Variable Interaction Term. Leibniz Universität Hannover Discussion Paper No. 386, available at http://www.wiwi.uni-hannover.de/Forschung/Diskussionspapiere/dp-386.pdf.
- Kats, A. (1995): More on Hotelling's Stability in Competition. International Journal of Industrial Organization 13, 89–93.
- Zaby, A. K. (2009): The Propensity to Patent in Oligopolistic Markets. Tübinger Diskussionsbeitrag Nr. 323.

Die Liste der hier aufgeführten Diskussionsbeiträge beginnt mit der Nummer 252 im Jahr 2003. Die Texte können direkt aus dem Internet bezogen werden. Sollte ein Interesse an früher erschienenen Diskussionsbeiträgen bestehen, kann die vollständige Liste im Internet eingesehen werden. Die Volltexte der dort bis Nummer 144 aufgeführten Diskussionsbeiträge können nur direkt über die Autoren angefordert werden.

- 252. **McKinnon, Ronald und Gunther Schnabl:** The East Asian Dollar Standard, Fear of Floating, and Original Sin, Januar 2003.
- 253. Schulze, Niels und Dirk Baur: Coexceedances in Financial Markets A Quantile Regression Analysis of Contagion, Februar 2003.
- 254. **Bayer, Stefan:** Possibilities and Limitations of Economically Valuating Ecological Damages, Februar 2003.
- 255. **Stadler, Manfred:** Innovation and Growth: The Role of Labor-Force Qualification, März 2003.
- 256. **Licht, Georg und Manfred Stadler:** Auswirkungen öffentlicher Forschungsförderung auf die private F&E-Tätigkeit: Eine mikroökonometrische Evaluation, März 2003.
- 257. **Neubecker, Leslie und Manfred Stadler:** Endogenous Merger Formation in Asymmetric Markets: A Reformulation, März 2003.
- 258. **Neubecker, Leslie und Manfred Stadler:** In Hunt for Size: Merger Formation in the Oil Industry, März 2003.
- 259. **Niemann, Rainer:** Wie schädlich ist die Mindestbesteuerung? Steuerparadoxa in der Verlustverrechung, April 2003.
- 260. nicht erschienen
- 261. Neubecker, Leslie: Does Cooperation in Manufacturing Foster Tacit Collusion?, Juni 2003.
- 262. **Buchmüller, Patrik und Christian Macht:** Wahlrechte von Banken und Aufsicht bei der Umsetzung von Basel II, Juni 2003.
- 263. **McKinnon, Ronald und Gunther Schnabl:** China: A Stabilizing or Deflationary Influence in East Asia? The Problem of Conflicted Virtue, Juni 2003.
- 264. **Thaut, Michael:** Die individuelle Vorteilhaftigkeit der privaten Rentenversicherung Steuervorteile, Lebenserwartung und Stornorisiken, Juli 2003.
- 265. **Köpke, Nikola und Jörg Baten:** The Biological Standard of Living in Europe During the Last Two Millennia, September 2003.
- 266. **Baur, Dirk, Saisana, Michaela und Niels Schulze:** Modelling the Effects of Meteorological Variables on Ozone Concentration A Quantile Regression Approach, September 2003.
- 267. **Buchmüller, Patrik und Andreas Marte:** Paradigmenwechsel der EU-Finanzpolitik? Der Stabilitätspakt auf dem Prüfstand, September 2003.
- 268. **Baten, Jörg und Jacek Wallusch:** Market Integration and Disintegration of Poland and Germany in the 18th Century, September 2003.
- 269. **Schnabl, Gunther:** De jure versus de facto Exchange Rate Stabilization in Central and Eastern Europe, Oktober 2003.
- 270. Bayer, Stefan: Ökosteuern: Versöhnung von Ökonomie und Ökologie?, Oktober 2003.
- 271. Köhler, Horst: Orientierungen für eine bessere Globalisierung, November 2003.
- 272. Lengsfeld, Stephan und Ulf Schiller: Transfer Pricing Based on Actual versus Standard Costs, November 2003.
- 273. Lengsfeld, Stephan und Thomas Vogt: Anreizwirkungen kostenbasierter Verrechnunspreise bei externen Effekten –Istkosten– versus standardkostenbasierte Verrechnungspreise bei Kreuzinvestitionen -, November 2003.

- 274. **Eisele, Florian und Andreas Walter**: Kurswertreaktionen auf die Ankündigung von Going Private-Transaktionen am deutschen Kapitalmarkt, Dezember 2003.
- 275. Rall, Wilhelm: Unternehmensstrategie für den globalen Wettbewerb, Februar 2004.
- 276. **Niemann, Rainer:** Entscheidungswirkungen von Verlustverrechnungsbeschränkungen bei der Steuerplanung grenzüberschreitender Investitionen, Februar 2004.
- 277. **Kirchner, Armin**: Verringerung von Arbeitslosigkeit durch Lockerung des Kündigungsschutzes – Die entscheidende Einflussgröße, März 2004.
- 278. **Kiesewetter, Dirk und Andreas Lachmund:** Wirkungen einer Abgeltungssteuer auf Investitionsentscheidungen und Kapitalstruktur von Unternehmen, April 2004
- 279. **Schanz, Sebastian:** Die Auswirkungen alternativer Gewinnverwendung von Kapitalgesellschaften im Rahmen des Halbeinkünfteverfahrens auf die Vermögenspositionen Residualanspruchsberechtigter, Mai 2004.
- 280. Stadler, Manfred: Bildung, Innovationsdynamik und Produktivitätswachstum, Mai 2004.
- 281. **Grupp, Hariolf und Manfred Stadler:** Technological Progress and Market Growth. An Empirical Assessment Based on the Quality Ladder Approach, Mai 2004.
- 282. **Güth, Werner und Manfred Stadler:** Path Dependence without Denying Deliberation. An Exercise Model Connecting Rationality and Evolution, Mai 2004.
- 283. **Duijm, Bernhard:** Offener Regionalisums als pareto-verbessernde Integrationsform, Juni 2004.
- 284. **Pitterle, Ingo und Dirk Steffen:** Welfare Effects of Fiscal Policy under Alternative Exchange Rate Regimes: The Role of the Scale Variable of Money Demand, Juni 2004.
- 285. Molzahn, Alexander: Optimale Fiskalpolitik und endogenes Wachstum, Juli 2004.
- 286. **Jung, Robert, Kukuk, Martin und Roman Liesenfeld:** Time Series of Count Data: Modelling and Estimation, August 2004.
- 287. **De Grauwe, Paul und Gunther Schnabl:** Nominal versus Real Convergence with Respect to EMU Accession. EMU Entry Scenarios for the New Member States, August 2004.
- 288. **Kleinert, Jörn und Farid Toubal:** A Structural Model of Exports versus Production Abroad, Dezember 2004.
- 289. **Godart, Olivier und Farid Toubal:** Cross the Border and Close the Gap? How do Migrants Enhance Trade, Januar 2005.
- 290. Schnabl, Gunther und Christian Danne: The Changing Role of the Yen/Dollar Exchange Rate for Japanese Monetary Policy, Februar 2005.
- 291. **Schnabl, Gunther:** Der Festkurs als merkantilistische Handelspolitik Chinas Währungsund Geldpolitik im Umfeld globaler Ungleichgewichte, Februar 2005.
- 292. **Starbatty, Joachim:** Anmerkungen zum Woher und Wohin der Europäischen Union, Februar 2005.
- 293. **Wagner, Franz W.:** Steuervereinfachung und Entscheidungsneutralität konkurrierende oder komplementäre Leitbilder für Steuerreformen?, April 2005.
- 294. **Yu, Peiyi und Werner Neus:** Market Structure, Scale Efficiency, and Risk as Determinants of German Banking Profitability, Juni 2005.
- 295. Schüle, Tobias und Manfred Stadler: Signalling Effects of a Large Player in a Global Game of Creditor Coordination, Juni 2005.
- 296. Zaby, Alexandra: Losing the Lead: Patents and the Disclosure Requirement, August 2005.
- 297. Hager, Svenja und Rainer Schöbel: A Note on the Correlation Smile, Dezember 2005.
- 298. **Starbatty, Joachim:** Zum Zusammenhang von Politik, Ethik und Ökonomik bei Aristoteles, Dezember 2005.
- 299. **Rostek, Stefan und Rainer Schöbel:** Risk Preference Based Option Pricing in a Fractional Brownian Market, Januar 2006.
- 300. **Hager, Svenja und Rainer Schöbel:** Deriving the Dependence Structure of Portfolio Credit Derivatives Using Evolutionary Algorithms, Februar 2006.

- 301. **Töpfer, Klaus:** Offene Fragen und wissenschaftliche Herausforderungen der Entwicklungsund Umweltpolitik, Februar 2006.
- 302. Stadler, Manfred: Education and Innovation as Twin-Engines of Growth, März 2006.
- 303. Schüle, Tobias: Forbearance Lending and Soft Budget Constraints in a Model of Multiple Heterogeneous Bank Financing, März 2006.
- 304. **Buch, Claudia und Jörn Kleinert:** Exchange Rates and FDI: Goods versus Capital Market Frictions, February 2006.
- 305. Felbermayr, Gabriel und Toubal Farid: Cultural Proximity and Trade, März 2006.
- 306. Schöbel, Rainer und Jochen Veith: An Overreaction Implementation of the Coherent Market Hypothesis and Option Pricing, April 2006.
- 307. **Schüle, Tobias:** Creditor Coordination with Social Learning and Endogenous Timing of Credit Decisions, November 2006.
- 308. **Starbatty, Joachim:** Sieben Jahre Währungsunion: Erwartungen und Realität, November 2006.
- 309. **Dymke, Björn M. und Andreas Walter:** Insider Trading in Germany Do Corporate Insiders Exploit Inside Information?, Dezember 2006.
- 310. **Brandes, Julia und Tobias Schüle:** IMF's Assistance: Devil's Kiss or Guardian Angel?, Februar 2007.
- 311. **Goerke, Laszlo und Markus Pannenberg:** Trade Union Membership and Works Councils in West Germany, März 2007.
- 312. **Yalcin, Erdal:** The Proximity-Concentration Trade-Off in a Dynamic Framework, August 2007.
- 313. Kleinert, Jörn und Farid Toubal: Gravity for FDI, Oktober 2007.
- 314. **Kleinert, Jörn und Farid Toubal:** The Impact of Locating Production Abroad on Activities at Home: Evidence from German Firm-Level Data, November 2007.
- 315. **Felbermayr, Gabriel J. und Benjamin Jung:** Sorting it Out: Technical Barriers to Trade and Industry Productivity, Februar 2008.
- 316. **Fischer, Michaela:** Können Studiengebühren eine Signalling- und Screeningfunktion ausüben?, März 2008
- 317. **Felbermayr, Gabriel J. und Benjamin Jung:** Trade Intermediaries, Incomplete Contracts, and the Choice of Export Modes, Mai 2008
- 318. **Maier, Ramona und Michael Merz:** Credibility Theory and Filter Theory in Discrete and Continuous Time, Oktober 2008
- 319. Frontczak, Robert und Rainer Schöbel: Pricing American Options with Mellin Transforms, Dezember 2008
- 320. **Frontczak, Robert und Rainer Schöbel:** On Modified Mellin Transforms, Gauss-Laguerre Quadrature, and the Valuation of American Call Options, Mai 2009, revidiert Juni 2009
- 321. **Roos, Melanie und Carolin Hümmer:** Die Akzeptanz von Corporate Social Responsibility in Deutschland, September 2009
- 322. Klein, Nicole: Die Balanced Scorecard als Basis einer Customer Care Scorecard zur Konzeption einer systematischen Kundenpflege, September 2009
- 323. Zaby, Alexandra K.: The Propensity to Patent in Oligopolistic Markets, September 2009
- 324. **Heger, Diana und Alexandra K. Zaby:** The Propensity to Patent with Horizontally Differentiated Products – an Empirical Investigation, November 2009