

A Service of



Leibniz-Informationszentrum Wirtschaft Leibniz Information Centre

An, Yonghong; Hu, Yingyao

Working Paper

Well-posedness of measurement error models for selfreported data

cemmap working paper, No. CWP35/09

Provided in Cooperation with:

The Institute for Fiscal Studies (IFS), London

Suggested Citation: An, Yonghong; Hu, Yingyao (2009): Well-posedness of measurement error models for self-reported data, cemmap working paper, No. CWP35/09, Centre for Microdata Methods and Practice (cemmap), London, https://doi.org/10.1920/wp.cem.2009.3509

This Version is available at: https://hdl.handle.net/10419/64676

Standard-Nutzungsbedingungen:

Die Dokumente auf EconStor dürfen zu eigenen wissenschaftlichen Zwecken und zum Privatgebrauch gespeichert und kopiert werden.

Sie dürfen die Dokumente nicht für öffentliche oder kommerzielle Zwecke vervielfältigen, öffentlich ausstellen, öffentlich zugänglich machen, vertreiben oder anderweitig nutzen.

Sofern die Verfasser die Dokumente unter Open-Content-Lizenzen (insbesondere CC-Lizenzen) zur Verfügung gestellt haben sollten, gelten abweichend von diesen Nutzungsbedingungen die in der dort genannten Lizenz gewährten Nutzungsrechte.

Terms of use:

Documents in EconStor may be saved and copied for your personal and scholarly purposes.

You are not to copy documents for public or commercial purposes, to exhibit the documents publicly, to make them publicly available on the internet, or to distribute or otherwise use the documents in public.

If the documents have been made available under an Open Content Licence (especially Creative Commons Licences), you may exercise further usage rights as specified in the indicated licence.





Well-posedness of measurement error models for self-reported data

Yonghong An Yingyao Hu

The Institute for Fiscal Studies Department of Economics, UCL

cemmap working paper CWP35/09



An ESRC Research Centre

Well-Posedness of Measurement Error Models for Self-Reported Data *

Yonghong An and Yingyao Hu

Johns Hopkins University

Abstract

It is widely admitted that the inverse problem of estimating the distribution of a latent variable X^* from an observed sample of X, a contaminated measurement of X^* , is ill-posed. This paper shows that measurement error models for self-reporting data are well-posed, assuming the probability of reporting truthfully is nonzero, which is an observed property in validation studies. This optimistic result suggests that one should not ignore the point mass at zero in the error distribution when modeling measurement errors in self-reported data. We also illustrate that the classical measurement error models may in fact be conditionally well-posed given prior information on the distribution of the latent variable X^* . By both a Monte Carlo study and an empirical application, we show that failing to account for the property can lead to significant bias on estimation of distribution of X^* .

^{*}The authors can be reached at yan40jhu.edu and yhu0jhu.edu. We are grateful to Chris Bollinger, Susanne Schennach, Stephen Shore, Richard Spady, and Tiemen Woutersen for helpful comments or discussions. We also thank Han Hong for sharing the dataset and Wendy Chi for proofreading the draft. All errors remain our own.

Keywords: well-posed, conditionally well-posed, ill-posed, inverse problem,
Fredholm integral equation, deconvolution, measurement error model, self-reported
data, survey data.

1 Introduction

Empirical studies in microeconomics usually involve survey samples, where personal information is reported by the interviewees themselves, and therefore, the corresponding variables in the sample are subject to measurement errors. The measurement error problem can be summarized as estimating the distribution of a latent variable X^* , f_{X^*} (·), from an observed sample of X, a contaminated measurement of X^* , as follows:

$$f_X(x) = \int f_{X|X^*}(x|x^*) f_{X^*}(x^*) dx^*.$$
 (1)

The conditional density $f_{X|X^*}$ describes the behavior of the measurement errors defined as $X - X^*$. We focus on the estimation of the true model f_{X^*} given the measurement error structure $f_{X|X^*}$ and a sample of X. A straightforward estimator is to solve for f_{X^*} from Eq.(1) with f_X replaced by its sample counterpart. In fact, Eq.(1) is a Fredholm integral equation of the first kind, which is notoriously ill-posed. However, by assuming the probability of reporting truthfully is nonzero, which is an observed property in validation studies, we show that Eq.(1) is a Fredholm equation of the second kind, and therefore, is well-posed.

¹According to Hadamard (1923), a well-posed problem should have the following three properties: (i). A solution exists. (ii). The solution is unique. (iii). The solution depends continuously on the data. If any of the three conditions above is violated, then the problem is ill-posed.

The ill-posed inverse problems have been widely studied in statistics literature, and the main efforts in solving the problems were put into various regularization methods pioneered by Tikhonov (1963). In the econometrics literature, economists also focus on constructing estimators and deriving optimal convergence rates of the estimators based on various regularization methods in a general setting, such as Eq.(1). (Blundell, Chen, and Kristensen (2007), Chen and Reiss (2007), and Hall and Horowitz (2005))

In this paper, however, we show that the widely admitted ill-posed problem above is actually well-posed for self-reporting data, assuming interviewees report truthfully with a nonzero probability. The property can be seen in validation studies by Chen, Hong, and Tarozzi (2008) and Bollinger (1998). This property also distinguishes survey samples used in economics from samples usually used in statistical literature, where data are generated from certain measurement equipment. Based on this property, we prove that Eq.(1) described earlier is in fact a Fredholm integral equation of the second kind, which is generally well-posed. Hence we advocate that it is best for economists to exploit the property of self-reporting data while solving the inverse problems in measurement errors models in a generally ill-posed setup, such as Eq.(1). We also discuss the well-known classical measurement error case, where the error structure $f_{X|X^*}(x|x^*)$ may be reduced to $f_{\epsilon}(x-x^*)$. We refer to the concept of conditional (Tikhonov) well-posedness² to discuss the relationship between the error distribution f_{ϵ} and the property of ill-posedness. Basically, an inverse problem is conditionally well-posed if it is ill-posed on a function space \mathcal{S} , but still well-posed

on some subsets of \mathcal{S} . Notice that such subsets always exist. Based on this concept,

²The rigorous definition of conditional well-posedness is introduced in the next section.

another point we make in this paper is that it is important to find such subsets of S that is large enough to contain the usual density estimator \hat{f}_X of f_X . If we find such a subset containing \hat{f}_X , the inverse problem in the measurement error models can be treated as well-posed. We illustrate this implication by associating well-posedness of an inverse problem with the convergence rates of the density estimators.

To our knowledge, we are the first to recognize the implication of the property of self-reporting errors for the well-posedness of the inverse problems in measurement error models. Our findings are important in economic applications in that our results imply the estimation of the latent model f_{X*} from the observed f_X may not be as technically challenging as previously thought.

The paper is organized as follows. In section 2, we present a general setup of the inverse problem in measurement error models. In Section 3, we show the well-posedness of measurement error models for self-reporting data. In section 4, we illustrate the conditional well-posedness for models of classical measurement error. In section 5, we provide Monte Carlo evidence of the improvement the property can make in estimating f_{X^*} . In section 6, we present an empirical illustration, using the data-set that matches self-reported earning from the CPS to employer-reported social security earnings (SSR) from 1978. Section 7 concludes. Proofs are in the Appendix.

2 A general setup

We are interested in the estimation of the distribution of a latent variable X^* , f_{X^*} (·), given the known measurement error structure $f_{X|X^*}$ and a sample of X. The random sample $\{X_i\}_{i=1,\dots,n}$ contains the contaminated measurements of the true values X_i^* in

each observation i. The estimation of $f_{X^*}(\cdot)$ is based on solving Eq.(1). We assume that the supports of X and X^* are the real line \mathbb{R} and the inverse problem is defined on the L^p space over the real line, i.e., $L^p(\mathbb{R})$, $1 \le p \le +\infty$ with $f_X, f_{X^*} \in L^p$ unless we specify the spaces otherwise.

For simplicity, we alternatively express the inverse problem as an operator equation:

$$f_X = L_{X|X^*} f_{X^*}, \tag{2}$$

where the operator $L_{X|X^*}: L^p(\mathbb{R}) \to L^p(\mathbb{R})$ is defined as $(L_{X|X^*}h)(x) = \int f_{X|X^*}(x|x^*) h(x^*) dx^*$ for any $h \in L^p(\mathbb{R})$. The well-posedness of the inverse problem (2) is then defined as follows:

Definition 1. (Carrasco and Florens (2007), p.5670) The equation $L_{X|X^*}f_{X^*} = f_X$ $(f_{X^*}, f_X \in L^p)$ is well-posed if $L_{X|X^*}$ is bijective and the inverse operator $L_{X|X^*}^{-1}$: $L^p(\mathbb{R}) \to L^p(\mathbb{R})$ is continuous. Otherwise, the equation is ill-posed.

In this paper, we intend to focus on the estimation, instead of identification, of the latent model $f_{X^*}(\cdot)$ so that we make the following assumptions.

Condition 1. $f_{X|X^*}$ is known and $L_{X|X^*}$ is injective.

This assumption guarantees that the left inverse of $L_{X|X^*}$ exists and f_{X^*} is uniquely identified from Eq. (1).³ Therefore, we can identify and estimate f_{X^*} as follows:

$$f_{X^*} = L_{X|X^*}^{-1} f_X.$$

³Given an operator $F: \Upsilon \to \Psi$, if there exists an operator $G: \Psi \to \Upsilon$ such that GF is the identity operator I on Υ , then G is said to be a left inverse of F. G exists if and only if F is injective. See Naylor and Sell (2000), pp.32-33 for details.

As in many empirical applications, however, we only observe a random sample of X instead of the density f_X itself. We have to replace f_X by its estimator based the random sample $\{X_i\}$. Let \widehat{f} denote an estimator of f, then the latent model f_{X^*} can be estimated as

$$\widehat{f}_{X^*} = L_{X|X^*}^{-1} \widehat{f}_X$$

$$= f_{X^*} + L_{X|X^*}^{-1} (\widehat{f}_X - f_X).$$

Since the injectivity of $L_{X|X^*}$ is assumed above, we still need its surjectivity and the continuity of $L_{X|X^*}^{-1}$ to assure the well-posedness of the problem (2).

In economic applications, the main concern for well-posedness of this inverse problem is the continuous dependence of \hat{f}_{X^*} on the data of X, i.e., the bias in \hat{f}_{X^*} , $L_{X|X^*}^{-1}\left(\hat{f}_X-f_X\right)$, is dependent on the estimation error in \hat{f}_X continuously. Notice that whether the problem is well-posed or not is completely determined by the operator $L_{X|X^*}$: if the inverse $L_{X|X^*}^{-1}$ is not continuous, then the problem becomes ill-posed and a small estimation error in \hat{f}_X might cause a huge bias in \hat{f}_{X^*} . As we mentioned before, when the problem is ill-posed on the space L^p , it may still be well-posed on some subsets of L^p , i.e., the problem is conditionally well-posed. We introduce the rigorous definition of conditionally well-posed as follows:

Definition 2. (Petrov and Sizikov (2005), p.157) A operator equation

$$L_{X|X^*}f_{X^*} = f_X$$

with $f_{X^*}, f_X \in L^p(\mathbb{R})$ is conditionally well-posed if

(i) It is known a priori that a solution of the problem above exists and belongs to a

specific set $\Upsilon \subset L^p(\mathbb{R})$;

- (ii) The operator $L_{X|X^*}$ is a one-to-one mapping of Υ onto $L_{X|X^*}\Upsilon \equiv \Psi$;
- (iii) The operator $L^{-1}_{X|X^*}$ is continuous on $\Psi \subset L^p(\mathbb{R})$.

As we discussed before, it is not difficult to find such subsets Υ and Ψ . But it is crucial to find a set Ψ such that a density estimator \widehat{f}_X is in the set Ψ . We may then just focus on solving the equation on the set Ψ , which is well-posed.

3 Measurement error models for self-reporting data

In this section, we show the well-posedness of measurement error models for self-reporting data, which is based on a property observed in validation studies that individuals report the true values with a nonzero probability. As a consequence, the problem (2) becomes a Fredholm equation of the second kind and is well-posed.

3.1 A property of self-reporting errors

This subsection discusses the properties of the operator $L_{X|X^*}$ in measurement error models for self-reporting data. We show why and how self-reporting errors are essentially distinct from the traditional measurement errors.

The traditional measurement error models describe the errors generated from measuring a true value, such as, height or temperature, using certain measurement equipment, e.g., a ruler or a thermometer. Such errors are generally assumed to be independent of the true values, which makes perfect sense because the errors are mainly caused by the equipment or measuring methods. However, most measurement errors

in economic variables are not caused by measurement but by misreporting. This is due to the fact that most economic studies are based on self-reported survey data, such as Current Population Survey (CPS) and Panel Study of Income Dynamics (PSID). Therefore, it is essential for economists to take into account the properties of the self-reporting errors before using the traditional measurement error models.

A key property of self-reporting errors is that it has a nonzero probability of being equal to zero. This can be seen from a validation study by Chen, Hong, and Tarozzi (2008), which provides an important empirical evidence on the exact distribution of self-reporting errors for earnings. The authors use the data set that matches self-reported earning from the CPS to employer-reported social security earnings (SSR) from 1978 (the CPS/SSR Exact Match File). By quartile of Social Security Earnings, the four sub-figures in Figure 1 show histograms of percentage of the ratio between self-reported and social security earnings. An observation from the figure is that there are mass points where self-reported earnings equal social security earnings, i.e., the probability of reporting truthfully is strictly positive.

In fact, Bollinger (1998) provides estimates of the probability of reporting truthfully in CPS. He utilizes the same CPS/SSR exact match file above to show that 11.7% of the men and 12.7% of the women report their earnings correctly. In addition, he finds that the probability of reporting truthfully does not vary much with the true income. Similar observations also apply to the discrete variables. Bound, Brown, and Mathiowetz (2001) provides the discrete version of $f_{X|X^*}$ in different economic data, where the misclassification probability matrices corresponding to $f_{X|X^*}$ are all strictly diagonally dominant, i.e., the probability of telling the truth is much larger than that of reporting any other values.

Employing the same data set we cited above, we plot histogram of social security earnings X^* for those X^* are equal to X, the self-reported earnings in figure 2. The histogram shows that people report truthfully almost at every earning level, which implies they report truthfully not just because their earning levels are easy to remember.

These validation studies suggest that there is a nonzero probability that people report the truth even for a continuous variable, i.e., the distribution of self-reporting errors has a mass point at zero. This observation may be explained by the following reporting process shown in Figure 3: If he remembers the true value, an interviewee first decides whether to intentionally misreport the truth or not. Empirical evidences above suggest that he would report the truth with a nonzero probability; if he does not remember the true value, he provides an estimate of the true value, which may be considered as unintentionally misreporting. Admittedly, we can't distinguish intentionally misreporting from unintentionally misreporting without further information.

Based on these observations from the validation studies, it is natural to make the following assumption in measurement error models for self-reporting data.

Condition 2. The probability of telling the truth conditional on the true values is nonzero, i.e.

$$\lambda(x^*) \equiv \Pr(X = X^* | X^* = x^*) > 0 \text{ for any } x^*.$$

And therefore, the self-reporting error distribution may be written as:

$$f_{X|X^*}(x|x^*) = \lambda(x^*) \times \delta(x - x^*) + (1 - \lambda(x^*)) \times g(x|x^*),$$
 (3)

where $\delta(\cdot)$ is a Dirac delta function and $g(x|x^*)$ is the conditional density correspond-

ing to misreporting errors.

3.2 Well-posedness with self-reporting errors

Given the property of the self-reporting error in economic data, the corresponding models of measurement error in Eq.(3) becomes

$$f_X(x) = \int f_{X|X^*}(x|x^*) f_{X^*}(x^*) dx^*$$
$$= \lambda(x) f_{X^*}(x) + \int g(x|x^*) (1 - \lambda(x^*)) f_{X^*}(x^*) dx^*,$$

which is a Fredholm equation of the second kind. We may also describe it as an operator equation,

$$f_X = L_{X|X^*} f_{X^*}$$

= $[D_{\lambda} + L_q (I - D_{\lambda})] f_{X^*},$ (4)

where I is an identity operator defined on L^p , $D_{\lambda}:L^p\left(\mathbb{R}\right)\to L^p\left(\mathbb{R}\right)$ is the multiplication operator defined as

$$(D_{\lambda}h)(z) = \lambda(z)h(z), 0 < \lambda(z) \le 1, \tag{5}$$

and the operator $L_{g}:L^{p}\left(\mathbb{R}\right)\to L^{p}\left(\mathbb{R}\right),\ 1\leq p\leq\infty$ is defined as

$$(L_g h)(x) = \int g(x|x^*)h(x^*)dx^*.$$
 (6)

Since $0 < \lambda(z)$, this operator equation can be written as

$$D_{\lambda}^{-1} f_X = \left[I + D_{\lambda}^{-1} L_g \left(I - D_{\lambda} \right) \right] f_{X^*}, \tag{7}$$

where the only unknown is still f_{X^*} . Moreover, Eq. (7) belongs to Fredholm equations of the second kind. Since it is known that Fredholm equations of the second kind are well-posed under certain conditions, our goal here is to apply the existing results to show the well-posedness of problem (2) under condition 2. For this purpose, we need to assume the compactness of the operator L_g :

Condition 3. Operator L_g in Eq. (6) is compact.

The sufficient condition for compactness is different in different L^p space. In the commonly used L^2 space, an integral operator is a Hilbert-Schmidt operator and consequently is compact if the kernel of the operator is square integrable (see e.g. Pedersen (1999), pp.92-94.).⁴ Hence if we assume

$$\left\| g\left(\cdot|\cdot\right) \right\|_{2} < \infty,$$

then the operator L_g is compact on $L^2(\mathbb{R})$.

We summarize the well-posedness of problem (4) in the following theorem.

Theorem 1. Under Conditions 1, 2, and 3, the problem (2) is well-posed.

Proof See Appendix.

⁴Let k be a function of two variables $(s,t) \in I \times I = I^2$, where I is a finite or infinite real interval. Then a linear integral operator K on $L^2(I)$ is called a Hilbert-Schmidt operator if the kernel k is in $L^2(I \times I)$, i.e., $||k||_2 = \int_I \int_I |k(s,t)|^2 ds dt < \infty$.

This theorem suggests that the observed property of misreporting errors has a strong implication for modeling measurement error problems with survey data. Without condition 2, the problem (2) is ill-posed, which implies that the estimation of the latent model f_{X^*} is quite technically challenging. However, condition 2, which is directly supported by empirical evidences, dramatically reverse the pessimistic perspective on this inverse problem. Theorem 1 implies that the estimator of f_{X^*} based on equation (2) with self-reported data should perform well in general because the misreporting errors have a nonzero probability of being equal to zero. The virtue of honesty literally makes the inverse problem (2) well-posed.

Furthermore, the optimistic result in Theorem 1 may also have implications on certain instrumental variable models (Newey and Powell (2003)). We may consider the latent variable X^* as the endogenous variable and X as its exogenous instruments. Our results imply that an instrumental variable model may also be well-posed when $\Pr(X^* = X | X^*) > 0$, i.e. the variable X^* is exogenous with a nonzero probability.⁵

4 A further discussion on the classical error case

By further analyzing the relationship between the well-posedness of Eq.(2) and the convergence rate of \hat{f}_{X^*} , we illustrate in this section that if some prior information of f_{X^*} is available, we usually can narrow the set on which the problem is defined such that the problem is well-posed on the narrowed subset. In other words, the original problem is conditionally well-posed. Moreover, we argue that conditional well-posedness rather than well-posedness is sufficient in many economic applications.

 $^{^5\}mathrm{We}$ thank Richard Spady for pointing this out.

In order to conduct our analysis, we assume in this section that the error is classical, i.e., $X = X^* + \epsilon$, where the true value X^* is independent of the measurement error ϵ . Therefore, we have

$$f_{X|X^*}(x|x^*) = f_{\epsilon}(x - x^*).$$
 (8)

For the simplicity, we restrict the space on which the problem is defined to all the bounded functions with bounded Fourier transform in L^{∞} . A result we will repeatedly use in this section is that a linear operator is continuous if and only if it is bounded.⁶

We first analyze the implication of the simplification in Eq. (8) without condition 2. This convolution case has been studied thoroughly so that we only associate the existing results with the ill-posed problem. We will then combine Eq. (8) and condition 2 to show the well-posedness in the classical error case.

If X^* is independent of ϵ , then it is known that the characteristic functions of f_X , f_{X^*} , and f_{ϵ} (denoted by ϕ_X , ϕ_{X^*} , and ϕ_{ϵ} , respectively) have the following relation:

$$\phi_X(t) = \phi_{X^*}(t)\phi_{\epsilon}(t).$$

Assumption.1 guarantees that $\phi_{\epsilon}(t) \neq 0$ for any real t. Therefore, the density f_{X^*} can be recovered from its characteristic function $\phi_{X^*}(t) = \phi_X(t)/\phi_{\epsilon}(t)$ through $\frac{1}{2\pi} \int e^{-itx} \frac{\phi_X(t)}{\phi_{\epsilon}(t)} dt = \frac{1}{2\pi} \int e^{-itx} \phi_{X^*}(t) dt$. Hence the deconvolution here is well-defined.

In empirical applications, however, the density f_X needs to be estimated by using the

⁶See Theorem 2.5. in Kress (1999).

observed data $\{X_i\}_{i=1,\dots,n}$. A popular estimator for f_X is as follows:

$$\hat{f}_X = \frac{1}{2\pi} \int e^{-itx} \hat{\phi}_X(t) dt$$

$$\hat{\phi}_X(t) = \hat{\phi}_n(t) \phi_K(\frac{t}{T_n}),$$
(9)

where $\hat{\phi}_n(t)$ is the empirical characteristic function defined by

$$\hat{\phi}_n(t) = \frac{1}{n} \sum_{i=1}^n e^{itX_i},$$

and $\phi_K(\frac{t}{T_n})$ is the Fourier transform of the kernel function K with bandwidth $\frac{1}{T_n}$. The smoothing parameter T_n depends on the sample size n. In other words, a different T_n implies a different estimator \hat{f}_X for f_X . We may pick a kernel K such that $\phi_K(t) = 0$ for |t| > 1. In order to let $\hat{\phi}_X(t)$ uniformly converge to $\phi_X(t)$ over $[-T_n, T_n]$ at a geometric rate with respect to the sample size n, Hu and Ridder (2008) suggests that we need

$$T_n = O\left(\frac{n}{\log n}\right)^{\gamma} \text{ for } \gamma \in \left(0, \frac{1}{2}\right).$$
 (10)

Consequently the estimator of f_{X^*} , $\hat{f}_{X^*}(x^*)$ is

$$\hat{f}_{X^*}(x^*) = \frac{1}{2\pi} \int e^{-itx^*} \frac{\hat{\phi}_X(t)}{\phi_{\epsilon}(t)} dt$$

$$= f_{X^*}(x^*) + \frac{1}{2\pi} \int e^{-itx^*} \frac{\hat{\phi}_X(t) - \phi_X(t)}{\phi_{\epsilon}(t)} dt.$$

The equation shows that we need to focus on the second term of the last line when we analyze the well-posedness of the inverse problem. In the remaining part of this section, we explore the well-posedness of the problem for three categories of error distributions.

4.1 Ill-posedness with a supersmooth error distribution

According to Fan (1991), the distribution of the error ϵ is supersmooth of order β if $\phi_{\epsilon}(t)$ satisfies

$$c_0|t|^{-d}\exp(-|t|^{\beta}/\rho) \le |\phi_{\epsilon}(t)| \le c_1|t|^{-d_1}\exp(-|t|^{\beta}/\rho), \text{ as } |t| \to \infty,$$

for some positive constants c_0, c_1, β, ρ and some constants d, d_1 . The distributions of normal and Cauchy are examples of this category of distributions. For simplicity of our analysis, we assume $d = d_1$.

Intuitively, since $\phi_{\epsilon}(t)$ converges to zero as an exponential rate, which is much faster than $\hat{\phi}_X(t) - \phi_X(t)$ does when $t \to \infty$, it must be true that either the integral

$$bias\left(\hat{f}_{X^*}(x)\right) = \frac{1}{2\pi} \int e^{-itx^*} \frac{\hat{\phi}_X(t) - \phi_X(t)}{\phi_e(t)} dt$$

does not exist, or a small bias of $\hat{\phi}_X(t)$ causes a huge bias of \hat{f}_{X^*} . In either cases, the problem is ill-posed on L^{∞} . We show in the following proposition that the problem might be well-posed on some subsets of L^{∞} , i.e., the problem might be conditionally well-posed, given certain information on the latent density f_{X^*} . The prior information we need is as follows:

Condition 4.
$$|\phi_{X^*}(t)| = O(|t|^{-\tau})$$
 as $|t| \to \infty$ for some constants $\tau > 1$.

In order to show the conditional well-posedness, we define the operator

$$L_{X|X^*} : \Upsilon \to \Psi$$

$$(L_{X|X^*}h)(x) = \int f_{\epsilon}(x - x^*) h(x^*) dx^*$$

$$(11)$$

where

$$\Upsilon = \left\{ f \in L^{\infty}\left(\mathbb{R}\right) : \sup_{t \in \mathbb{R}} |\phi_f(t)| < \infty \text{ and } |\phi_f(t)| = O\left(|t|^{-\tau}\right) \text{ as } t \to \infty \text{ for } \tau > 1 \right\},$$

$$\Psi = \left\{ f \in L^{\infty}(\mathbb{R}) : \sup_{t \in \mathbb{R}} |\phi_f(t)| < \infty \text{ and } |\phi_f(t)| = O\left(|t|^{-\tau} \exp(-|t|^{\beta}/\rho)\right) \text{ as } t \to \infty \text{ for } \tau > 1 + d \right\}.$$

and ϕ_f stands for the Fourier transform of function f. Given these specifications, we have the following results

Proposition 1. Suppose conditions 1, 4, and Eq. (8) hold. The operator $L_{X|X^*}$: $\Upsilon \to \Psi$ in (11) is bijective, and its inverse $L_{X|X^*}^{-1}: \Psi \to \Upsilon$ is continuous. Thus, problem (2) is conditionally well-posed. However, the density estimator \hat{f}_X in (9) is not in Ψ in the sense that $\phi_{\hat{f}}(T_n) = O_p(T_n^{-r_1})$ as $T_n = O(n^{r_2})$ for some positive constants r_1 and r_2 .

Proof See Appendix.

The result that the usual deconvolution density estimator \hat{f}_X is not in Ψ implies it is not enough for empirical applications to just find spaces Υ and Ψ because the well-posedness over Ψ does not help back out the latent density f_{X^*} . On the one hand, it is interesting to find the spaces where the operator behaves well. On the other hand, it is also important to realize the empirical density has to be in the space Ψ so that the theoretical results on well-posedness may be useful for empirical research.

4.2 Conditional well-posedness with an ordinary smooth error distribution

Fan (1991) defines that an ordinary smooth distribution of ϵ satisfies

$$c_0|t|^{-d} \le |\phi_{\epsilon}(t)| \le c_1|t|^{-d}$$
, as $|t| \to \infty$,

for some positive constants c_0 , c_1 , d. The ordinary smooth distributions include gamma, double exponential and symmetric gamma, etc.

If the distribution of ϵ is ordinary smooth, then $|\hat{\phi}_X(t) - \phi_X(t)|$ may converge to zero faster than $\phi_{\epsilon}(t)$ does as $t \to \infty$, i.e., $\frac{\hat{\phi}_X(t) - \phi_X(t)}{\phi_{\epsilon}(t)}$ tends to zero as $t \to \infty$, thus the left inverse $L_{X|X^*}^{-1}$ may be continuous over certain subspace of L^{∞} . We formalize this intuition in the following proposition. Define the operator

$$L_{X|X^*} : \Upsilon \to \Psi$$

$$(L_{X|X^*}h)(x) = \int f_{\epsilon}(x - x^*) h(x^*) dx^*$$

$$(12)$$

where

$$\Upsilon = \left\{ f \in L^{\infty}(\mathbb{R}) : \sup_{t \in \mathbb{R}} |\phi_f(t)| < \infty \text{ and } |\phi_f(t)| = O\left(|t|^{-\tau}\right) \text{ as } t \to \infty \text{ for } \tau > 1 \right\},$$

$$\Psi = \left\{ f \in L^{\infty}(\mathbb{R}) : \sup_{t \in \mathbb{R}} |\phi_f(t)| < \infty \text{ and } |\phi_f(t)| = O\left(|t|^{-\tau}\right) \text{ as } t \to \infty \text{ for } \tau > 1 + d \right\}.$$

Proposition 2. Suppose conditions 1, 4, and Eq. (8) hold. The operator $L_{X|X^*}$: $\Upsilon \to \Psi$ in (12) is bijective, and its inverse $L_{X|X^*}^{-1}: \Psi \to \Upsilon$ is continuous. Thus, problem (2) is conditionally well-posed. Moreover, the density estimator \hat{f}_X in (9)

may be in Ψ in the sense that $\phi_{\hat{f}}(T_n) = O_p(T_n^{-r_1})$ as $T_n = O(n^{r_2})$ for some positive constants r_1 and r_2 .

Proof See Appendix.

This theorem implies that the problem (2) may be conditionally well-posed and the deconvolution estimator \hat{f}_{X^*} is well-defined when the error term has an ordinary smooth distribution. In order to obtain a well-behaved estimator for f_{X^*} , what we really need is whether the operator $L_{X|X^*}$ has a continuous left inverse over a space containing the estimator \hat{f}_X for some T_n . In other words, the problem may be treated as an well-posed one given a suitable set Ψ . In this sense, many ill-posed problems in economic literature may be solved as well-posed ones if some prior information about f_{X^*} is available.

4.3 Well-posedness under condition 2

Having shown in Section 3 that measurement error models of self-reporting data are well-posed, we further explore the implications of condition 2 on the estimation of f_{X^*} when the error is classical.

In this section, we assume that $\lambda(x^*) = \lambda$ is a constant for simplicity. Our discussion can be extended to the general case straightforwardly. On the other hand, we start the discussion with the case where the probability of truth-reporting $\lambda = \lambda(n)$ converges to zero as the sample size n goes to infinity. Denote the probability by $\lambda_n \equiv \lambda(n)$. Notice that this is a relaxation of condition 2. The condition is assumed to be true at the population level, hence when sample size n goes to infinity, the

probability of truth-reporting is still strictly positive under this condition. However, we relax this condition in the sense that we allow the probability to converge to zero as sample size increases. This generalization of the probability λ_n indicates that the proportion of people who report truthfully shrinks with the increase of the sample size n. Accordingly, the error distribution is

$$f_{X|X^*}(x|x^*) = f_{\epsilon}(x - x^*)$$

$$= \lambda_n \times \delta(x - x^*) + (1 - \lambda_n) \times g_{\tilde{\epsilon}}(x - x^*).$$
(13)

Let $\phi_{\epsilon}(t)$ and $\phi_{\tilde{\epsilon}}(t)$ denote the characteristic functions of f_{ϵ} and $g_{\tilde{\epsilon}}$, respectively. Eq.(13) then implies that

$$\phi_{\epsilon}(t) = \lambda_n + (1 - \lambda_n) \,\phi_{\tilde{\epsilon}}(t).$$

Next, we show that $\phi_{\epsilon}(t)$ is ordinary smooth under the following condition:

Condition 5. i) $\phi_{\tilde{\epsilon}}(t) = o(|t|^{-\beta})$ with $\beta > 0$, as $|t| \to \infty$.

ii)
$$\lambda_n = O(T_n^{-d})$$
 for any $\beta \ge d > 0$, where $T_n \to \infty$ as $n \to \infty$.

Assumption 5(i) implies that the error ϵ is either ordinary smooth of order lower than β or supersmooth. And assumption 5(ii) implies that the probability λ_n may converge to zero at the rate of $O(T_n^{-d})$ as $T_n \to \infty$. The requirement $\beta \geq d$ implies that $\phi_{\epsilon}(T_n) = O(\lambda_n)$, and therefore, $\phi_{\epsilon}(t)$ is ordinary smooth of order d. Notice that β and d may be any finite constant, i.e., $\beta < \infty$ and $d < \infty$, when $\phi_{\tilde{\epsilon}}$ is supersmooth. We then have

Lemma 1. Suppose condition 5 and Eq. (13) hold. Then $\phi_{\epsilon}(t)$ is ordinary smooth

of order d, and therefore, the results in Proposition 2 hold.

Proof See appendix.

The probability of truth-telling λ_n may be interpreted as the proportion of the error-free sample in the whole sample, i.e., $\lambda_n = n_v/n$, where n is the total sample size while n_v the size of an error-free sample. When combining an error-free sample of a fixed size with a sample containing classical errors, we require $\lambda_n = O\left(\frac{1}{n}\right)$ due to the fixed n_v . This is feasible when $\phi_{\tilde{\epsilon}}$ is supersmooth. Let $\lambda_n = O(T_n^{-d})$ with $T_n = (n)^{\gamma}$ and $\gamma \in (0, 1/2)$, which implies that $\lambda_n = O\left(n^{-d\gamma}\right)$. Notice that d may be any finite constant when $\phi_{\tilde{\epsilon}}$ is supersmooth, which implies that we may have $\lambda_n = O\left(\frac{1}{n}\right)$. This result implies that the model with a supersmooth classical error may be illposed by Proposition 1 but we may transform the problem to a conditionally wellposed one by combining an error-free sample of a fixed size according to Proposition 2. An interesting implication is that an error-free sample may make the problem conditionally well-posed even if its sample size is relatively small compared with the error-ridden sample.

Next, we discuss the well-posedness under condition 2. If the probability of truth-reporting $\lambda > 0$ is fixed and does not change as sample size n increases, it is readily to show that

$$\phi_{\epsilon}(t) = \lambda + (1 - \lambda) \,\phi_{\widetilde{\epsilon}}(t).$$

The ch.f. $\phi_{\epsilon}(t)$ is in fact bounded away from zero by a constant. Define the space of all the bounded functions with a bounded Fourier transform as

$$L_{bc}^{\infty} = \left\{ f \in L^{\infty}(\mathbb{R}) : \sup_{t \in \mathbb{R}} |\phi_f(t)| < \infty \right\}.$$

We have the following results:

Proposition 3. i) Suppose conditions 1, 2, and Eq. (8) hold and the error distribution $g_{\tilde{\epsilon}}$ satisfies

$$\int |\phi_{\widetilde{\epsilon}}(t)| dt < \infty.$$

Then problem (2) is well-posed with $L_{X|X^*}: L_{bc}^{\infty} \to L_{bc}^{\infty}$.

ii) Suppose conditions 1 and 2 hold and the error distribution $g_{\tilde{\epsilon}}$ satisfies

$$\int_{\mathbb{R}} \int_{\mathbb{R}} \left| g_{\tilde{\epsilon}}(x - x^*) \right|^2 dx dx^* < \infty. \tag{14}$$

Then problem (2) is well-posed with $L_{X|X^*}: L^2(\mathbb{R}) \to L^2(\mathbb{R})$.

Proof See appendix.

Proposition 3(i) shows that the compactness in condition 3 may not be necessary for well-posedness. If the problem is defined on L^2 , the the compactness of L_g is satisfied given the error distribution is square integrable. For a general L^p space on which the problem is defined, the compactness of L_g need to be assumed directly as in condition 3.

Notice that we do not need prior information on f_{X^*} when the problem is well-posed. The restrictions imposed on the error distribution is also weak compared to Propositions 1 and 2. The reason is that if λ is fixed, the corollary is just a specific case of Theorem 1. Even though it is not as general as Theorem 1, the corollary might be very useful in applications since it assures us to solve a consistent estimator of f_{X^*} with a desirable convergence rate from the sample $\{X_i\}$ for a very general error distribution.

5 Simulation studies: deconvolution with normal error

In this section, we conduct a simulation study to investigate the performance of various deconvolution estimators when the distribution of errors has a mass point at zero.

We consider

$$X = X^* + \epsilon,$$

where X^* is distributed according to a truncated standard normal on the interval [-1,1]. In this study, we estimate the density of X^* from of a sample of X, and the known density of errors $f_{\epsilon}(\cdot)$. Follow our discussions in previous sections, the density $f_{\epsilon}(\cdot)$ is assumed to be

$$\lambda \delta(x - x^*) + (1 - \lambda)g(x - x^*),$$

where $\lambda \neq 0$, and $g(x - x^*)$ is distributed according to a standard normal. We focus on the deconvolution density estimator

$$\hat{f}_{X^*}(x^*) = \frac{1}{2\pi} \int e^{-itx^*} \frac{\hat{\phi}_X(t)}{\phi_{\epsilon}(t)} dt,$$

where $\hat{\phi}_X(t) = \hat{\phi}_n(t)\phi_K(\frac{t}{T_n})$ and $\hat{\phi}_n(t) = \frac{1}{n}\sum_{i=1}^n e^{itX_i}$. The kernel K is taken as the the normalized sinc function:

$$sinc(x) = \frac{\sin(\pi x)}{\pi x},$$

and its ch.f. $\phi_K(t)$ is the rectangular function

$$\phi_K(t) = \begin{cases} 0 & \text{if } |t| > \frac{1}{2} \\ \frac{1}{2} & \text{if } |t| = \frac{1}{2}. \\ 1 & \text{if } |t| < \frac{1}{2}. \end{cases}$$
 (15)

We present simulation results for sample size n = 1000 in Figure 4, 5 and 6 where $T_n = 2.0$, $T_n = 2.2$ and $T_n = 2.3$, respectively. In each figure, we pick three different values of λ : 2%, 5% and 10%. In all graphs, "estimated density" is the deconvolution estimator \hat{f}_{X^*} given we model the error distribution correctly, while "naïve estimate" is the counterpart given we model the error distribution mistakenly, i.e, $\lambda = 0$. We also include in each plot the 5% and 95% pointwise confidence intervals calculated using bootstrap resampling for both "estimated density" and "naïve estimate".

The graphs show that the "estimated density" tracks the true density f_{X^*} much closer than the "naive estimate" does for all the values of λ . We also observe from the graphs that for given T_n the performance of naïve estimator is getting worse when λ increases, which is natural since the larger λ is, the less accurate of the approximation by $\lambda = 0$ to the true value of λ . For a given λ , the naive estimator is more sensitive to T_n than our consistent estimator because deconvolution with a normal is an ill-posed problem.

6 Empirical Illustration

In this section, we illustrate our method empirically by using the data-set we analyzed in Section 3. Besides in Chen, Hong, and Tarozzi (2008) and Bollinger (1998), the data-set has also been used in Bound and Krueger (1991) to study the extent of

measurement error in earnings, and in Chen, Hong, and Tamer (2005) to study the problem of parameter inference in econometric models when the data are measured with error. A full description of the data-set can be found in Bound and Krueger (1991).

For this data-set, Chen, Hong, and Tarozzi (2008) argued that the error densities are different for different income levels and low income individuals tend to overreport their earnings. In order to reduce bias of estimation, we divide the data into four sub-samples based on SSR: sub-sample 1, 2, 3, 4 contain observations with SSR below the first quartile, between the first and the second quartile, between the second and the third quartile, and above the third quartile, respectively. We also drop those observations with SSR being the topcoded values \$16500 to reduce bias may caused by the topcoding.⁷ Follow the literature we introduced above, we assume that the error ϵ , which is defined as $\epsilon = \log X - \log X^*$ is distributed according to the density⁸

$$f_{\epsilon}(\epsilon) = \lambda \delta(\epsilon) + (1 - \lambda) \frac{1}{\sqrt{2\pi}\sigma} e^{-\frac{(\epsilon - \mu)^2}{2\sigma^2}}.$$
 (16)

To conduct our analysis, we employ a two-step estimation procedure. First, we estimate parameters λ , μ , and σ for each sub-sample: λ is estimated as the relative frequency of $\epsilon = 0$; while μ and σ are estimated by maximum likelihood estimation with those observation $\epsilon = 0$ dropped from the sample. The estimated results are presented in Table 1.9

With the estimated parameters, we employ the method of deconvolution to estimate

⁷See Chen, Hong, and Tarozzi (2008) for detailed description of the topcoding.

⁸Variable X denotes sel-reported earnings, and X^* denotes SSR earnings, which we treat as "true" earnings. We drop those 85 observations with X = 0 (3 of them with $X^* = 16500$, too).

⁹Standard errors of estimated parameters are computed by bootstrap resampling (200 times).

the density of SSR, f_{X^*} in the second step. Our estimated results are presented in Figure 7. In each of the four subplots, we present the "true" density of SSR (kernel estimate of the density), "naïve density", the "estimated density", and the 5%-95% pointwise confidence intervals of the last two, where our estimated density uses the estimates of the parameters in the error distribution presented in the third column of Table 1, while the naive density estimator uses the estimates in the fourth column of the table. The kernel function we used in the estimation is the same as the one in the section of simulation. Because of the sample differences, we utilize different T_n for four sub-samples: $T_n = 1.9, 3.4, 5.1$ and 6.6 for sub-sample 1, 2, 3, and 4, respectively. In accordance with the distinct values of T_n , the bandwidths were taken to be 0.4, 0.36, 0.48, and 0.18 for the estimation in four sub-samples (in order of 1, 2, 3, 4).

The results show that our estimates track the true kernel densities very close and outperform the naïve estimates for all four sub-samples. Although neither the 5%-95% confidence intervals of our estimated densities nor that of the naïve densities are able to contain the entire true densities, our estimates have much smaller bias than the naïve ones. The estimated results imply that failing to account for the property we discussed in section 3.1 can lead to significant bias of f_{X^*} .

7 Conclusions

In this paper, we consider the widely admitted ill-posed inverse problem for measurement error models. We show that measurement error models for self-reporting data are well-posed under the assumption that the probability of reporting truthfully is nonzero, which is supported by empirical evidences. This optimistic result suggests that researchers should not ignore the point mass at zero in the measurement error distribution when they model measurement errors in self-reported data. In fact, this discontinuity in the error distribution implies desirable properties of estimators of the latent model. Moreover, we illustrate that the ill-posedness of models for classical measurement errors may be fixed and the models may actually be conditionally well-posed, which is sufficient enough for many economic applications. An interesting result is that an error-free sample may make the classical error model, especially with a supersmooth error distribution, conditionally well-posed even if its sample size is relatively small compared to the error-ridden sample. Furthermore, the well-posedness of our measurement error models also implies that of certain instrumental variable models. We will explore this possibility in our future research.

References

Blundell, R., X. Chen, and D. Kristensen (2007): "Semi-nonparametric IV estimation of shape-invariant Engel curves," *Econometrica*, 75(6), 1613–1669.

Bollinger, C. (1998): "Measurement error in the current population survey: A nonparametric look," *Journal of Labor Economics*, 16(3), 576–594.

Bound, J., C. Brown, and N. Mathiowetz (2001): "Measurement error in survey data," *Handbook of Econometrics*, Vol. 5, by J.Heckman and E. Leamer. Amsterdam: North-Holland, 3705–3843.

BOUND, J., AND A. KRUEGER (1991): "The extent of measurement error in longi-

- tudinal earnings data: do two wrongs make a right?," Journal of Labor Economics, 9(1), 1–24.
- Carrasco, M., and J.-P. Florens (2007): "Linear Inverse Problems in Structural Econometrics Estimation Based on Spectral Decomposition and Regularization," Handbook of Econometrics, Vol. 6B, ed. by J.Heckman and E. Leamer. Amsterdam: North-Holland.
- CHEN, X., H. HONG, AND E. TAMER (2005): "Measurement error models with auxiliary data," *Review of Economic Studies*, 72(2), 343–366.
- Chen, X., H. Hong, and A. Tarozzi (2008): "Semiparametric efficiency in GMM models of nonclassical measurement errors, missing data and treatment effects," Cowles Foundation Discussion Paper No. 1644, Mar. 2008.
- Chen, X., and M. Reiss (2007): "On rate optimality for ill-posed inverse problems in econometrics," *Econometric Theory, forthcoming*.
- FAN, J. (1991): "On the optimal rates of convergence for nonparametric deconvolution problems," *Annals of Statistics*, 19(3), 1257–1272.
- Hadamard, J. (1923): Lectures on Cauchy's Problem in Linear Partial Differential Equations. Yale University Press, New Heaven.
- Hall, P., and J. Horowitz (2005): "Nonparametric methods for inference in the presence of instrumental variables," *Annals of Statistics*, 33(6), 2904–2929.
- Hu, Y., and G. Ridder (2008): "On Deconvolution as a First Stage Nonparametric Estimator," *Econometric Reviews, forthcoming*.

Kress, R. (1999): Linear Integral Equations (2nd edition). Springer-Verlag.

NAYLOR, A. W., AND G. R. Sell (2000): Linear Operator Theory in Engineering and Sciences. Springer-Verlag.

Newey, W., and J. Powell (2003): "Instrumental variable estimation of nonparametric models," *Econometrica*, 71(5), 1565–1578.

PEDERSEN, M. (1999): Functional Analysis in Applied Mathematics and Engineering. CRC Press.

Petrov, Y. P., and V. Sizikov (2005): Well-posed, ill-posed, and intermediate problems with applications. V.S.P. Intl Science.

TIKHONOV, A. (1963): "On the solution of incorrectly formulated problems and the regularization method," *Soviet Math. Doklady*, 4(4), 1035–1038.

Appendix

Proof of Theorem 1. The result is an application of Theorem 3.4 in Kress (1999). The theorem states that if $C: \Phi \to \Phi$ is a compact operator defined on a normed space Φ , and (I-C) is injective, then the inverse operator $(I-C)^{-1}: \Phi \to \Phi$ exists and is bounded, i.e., the problem $(I-C)\phi = f$, for all $f \in \Phi$ is well-posed.

To prove our theorem using this result, we work on Eq.(7). First we show $f_X \in L^p$ implies $D_{\lambda}^{-1} f_X \in L^p$. According to the definition of D_{λ}^{-1} , we have

$$(D_{\lambda}^{-1}f_X)(x) = \frac{f_X(x)}{\lambda(x)}.$$

Recall that $\lambda(x)$ is bounded below, then $1/\lambda(x)$ has an upper bound, denoted by M_{λ} . Therefore we have

$$||D_{\lambda}^{-1} f_{X}||_{p} = \left(\int_{-\infty}^{+\infty} \left| \frac{f_{X}(x)}{\lambda(x)} \right|^{p} dx \right)^{\frac{1}{p}}$$

$$\leq M_{\lambda} \left(\int_{-\infty}^{+\infty} \left| f_{X}(x) \right|^{p} dx \right)^{\frac{1}{p}}$$

$$= M_{\lambda} ||f_{X}(x)||_{p}$$

$$< \infty,$$

where in the last step we use the fact that $f_X \in L^p$. The inequality implies that $D_{\lambda}^{-1} f_X \in L^p$, and the operator D_{λ}^{-1} is bounded. Similarly, it is readily to prove $||(I - D_{\lambda}) f_{X^*}||_p \leq M_{1-\lambda} ||f_{X^*}||_p$, where $M_{1-\lambda}$ is the upper bound of $1-\lambda(x)$. Consequently, $(I - D_{\lambda}) f_{X^*} \in L^p$.

Next, we prove the operator $D_{\lambda}^{-1}L_g(I-D_{\lambda})$ is compact on L^p under Condition 3. The proof is a direct application of Theorem 2.16 in Kress (1999). This theorem states that if two operators $A:X\to Y$ and $B:Y\to Z$ are both bounded and linear, and one of the operators is compact, then $BA:X\to Z$ is compact. Let $X=Y=Z=L^p, A=I-D_{\lambda}$, and $B=L_g$, then L_g is compact by assumption and hence bounded. Moreover, we conclude that $(I-D_{\lambda})$ is also bounded from the result $||(I-D_{\lambda})f_{X^*}||_p \leq M_{1-\lambda}||f_{X^*}||_p$. Therefore, Theorem 2.16 applies and we know that $L_g(I-D_{\lambda})$ is compact. If we apply the theorem again by letting $A=L_g(I-D_{\lambda})$ and $B=D_{\lambda}^{-1}$, we can show that $D_{\lambda}^{-1}L_g(I-D_{\lambda})$ is compact.

To complete the proof, it remains to show that $I + D_{\lambda}^{-1}L_g(I - D_{\lambda})$ is injective. By condition 1, $L_{X|X^*} = D_{\lambda} \left(I + D_{\lambda}^{-1}L_g(I - D_{\lambda})\right)$ is injective. Therefore, for any two distinct functions $f_1, f_2 \in L^p$, we have $L_{X|X^*}f_1 \neq L_{X|X^*}f_2$. Because of the boundedness of the operator D_{λ}^{-1} , we can drive that $D_{\lambda}^{-1}L_{X|X^*}f_1 \neq D_{\lambda}^{-1}L_{X|X^*}f_2$, or equivalently $(I + D_{\lambda}^{-1}L_g(I - D_{\lambda}))f_1 \neq (I + D_{\lambda}^{-1}L_g(I - D_{\lambda}))f_2$. The result means $I + D_{\lambda}^{-1}L_g(I - D_{\lambda})$ is injective.

Now, let the operator C in Kress's Theorem 3.4 be $-D_{\lambda}^{-1}L_g(I-D_{\lambda})$. Then all our arguments before in this proof hold, hence we demonstrated that C is compact and I-C is injective. This completes our proof.

Proof of Proposition 1. First, we specify the operator $L_{X|X^*}$ and $L_{X|X^*}^{-1}$ in the deconvolution case

$$(L_{X|X^*}f_{X^*})(x) = \int f_{\epsilon}(x - x^*) f_{X^*}(x^*) dx^*,$$

and

$$\left(L_{X|X^*}^{-1} f_X\right)(x^*) = \frac{1}{2\pi} \int e^{-itx^*} \frac{\phi_X(t)}{\phi_{\epsilon}(t)} dt
= \int \left(\frac{1}{2\pi} \int \frac{e^{it(x-x^*)}}{\phi_{\epsilon}(t)} dt\right) f_X(x) dx.$$

By condition 1, the operator $L_{X|X^*}: \Upsilon \to \Psi$ is injective. Thus, in order to prove the bijectivity of the operator, it is sufficient to show $L_{X|X^*}$ is also surjective, i.e., $L_{X|X^*}^{-1}f_X \in \Upsilon$ for any $f_X \in \Psi$. Recall that

$$\left(L_{X|X^*}^{-1}f_X\right)(x^*) = \frac{1}{2\pi} \int e^{-itx^*} \frac{\phi_X(t)}{\phi_{\epsilon}(t)} dt.$$

Then the Fourier transform, i.e., the ch.f. of $L_{X|X^*}^{-1}f_X$ is $\frac{\phi_X(t)}{\phi_\epsilon(t)}$. Notice that condition 1 guarantees that $\phi_\epsilon(t)$ is bounded away from zero, and therefore, $\left|\frac{\phi_X(t)}{\phi_\epsilon(t)}\right|$ is finite. As

 $|t| \to \infty$, we have $\left| \frac{\phi_X(t)}{\phi_{\epsilon}(t)} \right| = O(|t|^{-\tau})$ with $\tau > 1$ for $f_X \in \Psi$.

We now examine $||L_{X|X^*}^{-1}f_X||_{\infty}$.

$$\left| \left| L_{X|X^*}^{-1} f_X \right| \right|_{\infty} = \sup_{x^*} \left| \frac{1}{2\pi} \int e^{-itx^*} \frac{\phi_X(t)}{\phi_{\epsilon}(t)} dt \right|$$

$$\leq \int \left| \frac{1}{2\pi} \frac{\phi_X(t)}{\phi_{\epsilon}(t)} \right| dt$$

$$\leq \int_{-t_0}^{t_0} \left| \frac{1}{2\pi} \frac{\phi_X(t)}{\phi_{\epsilon}(t)} \right| dt + \int_{t_0}^{\infty} \frac{2}{2\pi} M |t|^{-\tau} dt$$

$$< \infty.$$

where t_0 and M are some positive constants and $\tau > 1$. The second inequality holds because $\left|\frac{\phi_X(t)}{\phi_{\epsilon}(t)}\right| = O\left(|t|^{-\tau}\right)$ implies that there exist some positive t_0 and M such that $\left|\frac{\phi_X(t)}{\phi_{\epsilon}(t)}\right| \leq M|t|^{-\tau}$ when $t > t_0$.

Thus, we conclude that $L_{X|X^*}^{-1}f_X \in \Upsilon$. Because for any $f_X \in \Psi$, both $||L_{X|X^*}^{-1}f_X||_{\infty}$ and $||f_X||_{\infty}$ are finite, there must exist a constant N > 0 such that $||L_{X|X^*}^{-1}f_X||_{\infty} < N ||f_X||_{\infty}$, i.e., $L_{X|X^*}^{-1} : \Psi \to \Upsilon$ is bounded and continuous on Ψ . The first part of our proposition is now proved.

We then consider the estimator \hat{f}_X of f_X in Eq. (9) with ch.f.

$$\hat{\phi}_X(t) = \hat{\phi}_n(t)\phi_K(\frac{t}{T_n}).$$

Since $\hat{\phi}_{X}(t)$ is associated with $\phi_{X}(t)$ according to the relationship as follows:

$$|\phi_{\hat{X}}(t)| = |\phi_X(t)| \left[1 + O_p \left(\frac{|\phi_{\hat{X}}(t) - \phi_X(t)|}{|\phi_X(t)|} \right) \right],$$

a sufficient and necessary condition for $\hat{f}_X \in \Psi$ is that

$$|\phi_{\hat{X}}(t)| = O_{p}(|\phi_{X}(t)|),$$

or equivalently,

$$O_p\left(\frac{|\phi_{\hat{X}}(t) - \phi_X(t)|}{|\phi_X(t)|}\right) = O_p(1).$$

Recall that $\hat{\phi}_X(t) = \hat{\phi}_n(t)\phi_K(\frac{t}{T_n})$. It follows that for any $|t| > T_n$, $\hat{\phi}_X(t) = 0$ so that the condition above holds. However, we demonstrate that when $|t| \leq T_n$, the condition above can't hold. For this purpose, we examine

$$O_p\left(\frac{\left|\phi_{\hat{X}}(t) - \phi_{X}(t)\right|}{\left|\phi_{X}(t)\right|}\right), |t| \leq T_n.$$

Let $T_n = O(\frac{n}{\log n})^{\gamma}$, $\gamma \in (0, \frac{1}{2})$. According to Lemma 1 in Hu and Ridder (2008), the rate of convergence for $|\hat{\phi}_X(t) - \phi_X(t)|$ is at most $(\frac{\log n}{n})^{\frac{1}{2}-\gamma}$ for $|t| \leq T_n$. This result suggests a geometric convergence rate of $|\hat{\phi}_X(t) - \phi_X(t)|$ equals to $(\frac{\log n}{n})^{\frac{1}{2}-\gamma-\eta}$ for an arbitrary $\eta > 0$.

Recall that $\phi_X(t) = O_p(|t|^{-\tau} \exp(-|t|^{\beta}/\rho))$. By employing $T_n = O(\frac{n}{\log n})^{\gamma}, \gamma \in (0, \frac{1}{2})$, we have $\phi_X(T_n) = O_p\left((\frac{n}{\log n})^{-\tau\gamma} \exp\left(-(n/\log n)^{\beta}/\rho\right)\right)$ as $n \to \infty$. Consequently,

$$O_{p}\left(\frac{|\phi_{\hat{X}}(T_{n}) - \phi_{X}(T_{n})|}{|\phi_{X}(T_{n})|}\right) = O_{p}\left(\frac{\left(\frac{\log n}{n}\right)^{\frac{1}{2}-\gamma-\eta}}{\left(\frac{n}{\log n}\right)^{-\tau\gamma}\exp\left(-\left(n/\log n\right)^{\beta}/\rho\right)}\right)$$
$$= O_{p}\left(\left(\frac{\log n}{n}\right)^{\frac{1}{2}-(1+\tau)\gamma-\eta}\exp\left(\left(n/\log n\right)^{\beta}/\rho\right)\right).$$

Notice that given $\beta, \rho > 0$ the term $(\frac{\log n}{n})^{\frac{1}{2}-(1+\tau)\gamma-\eta} \exp\left((n/\log n)^{\beta}/\rho\right)$ diverges for any τ, γ , and η . Therefore, the density estimator \hat{f}_X in Eq. (9) is not in Ψ . Notice

that it is possible to make \hat{f}_X in Ψ by taking $T_n = O((\log n)^{\delta})$ for some suitable δ . But such an estimator \hat{f}_X is not useful for most empirical applications because it converges very slowly to f_X .

Proof of Proposition 2. The proof of the bijectivity of $L_{X|X^*}$ is similar to the proof in Proposition 1, we omit it here. It remains to show the existence of an estimator $\hat{f}_X \in \Psi$ for f_X . According to the argument in proof Proposition 1, it is sufficient to show that

$$O_p\left(\frac{|\phi_{\hat{X}}(t) - \phi_X(t)|}{|\phi_X(t)|}\right) = o_p(1)$$

holds for $|t| \leq T_n$.

Follow what we did previously, let $T_n = O(\frac{n}{\log n})^{\gamma}, \gamma \in (0, \frac{1}{2}),$

$$O_{p}\left(\frac{|\phi_{\hat{X}}(T_{n}) - \phi_{X}(T_{n})|}{|\phi_{X}(T_{n})|}\right)$$

$$= o_{p}\left(\frac{\left(\frac{\log n}{n}\right)^{\frac{1}{2}-\gamma}}{\left(\frac{n}{\log n}\right)^{-\tau\gamma}}\right)$$

$$= o_{p}\left(\left(\frac{\log n}{n}\right)^{\frac{1}{2}-(1+\tau)\gamma}\right).$$

In order for $o_p\left(\left(\frac{\log n}{n}\right)^{\frac{1}{2}-(1+\tau)\gamma}\right)$ to be equal to $O_p(1)$, we may take

$$\gamma \le \frac{1}{2(1+\tau)} \in (0, 1/4).$$

Therefore, the density estimator \hat{f}_X in Eq. (9) may be in Ψ .

Proof of Lemma 1. Eq.(13) implies that

$$\phi_{\epsilon}(t) = \int f_{\epsilon}(x)e^{it(x)}dx$$

$$= \lambda_n \int \delta(x)e^{itx}dx + (1-\lambda_n) \int g_{\tilde{\epsilon}}(x)e^{itx}dx$$

$$= \lambda_n + (1-\lambda_n) \phi_{\tilde{\epsilon}}(t).$$

Then, $\phi_{\epsilon}(T_n)$ satisfies the inequality:

$$\left| \lambda_n - (1 - \lambda_n) |\phi_{\tilde{\epsilon}}(T_n)| \right| \leq |\phi_{\epsilon}(T_n)| \leq \lambda_n + (1 - \lambda_n) |\phi_{\tilde{\epsilon}}(T_n)|.$$

Since $(1 - \lambda_n)$ is bounded as $n \to \infty$, we have $(1 - \lambda_n)|\phi_{\tilde{\epsilon}}(T_n)| = o(|T_n|^{-\beta})$. Condition 4 implies that $|\phi_{\tilde{\epsilon}}(T_n)|$ is dominated by λ_n , i.e.,

$$O\left(\left|\lambda_n - (1 - \lambda_n)|\phi_{\tilde{\epsilon}}(T_n)|\right|\right) = O\left(\lambda_n + (1 - \lambda_n)|\phi_{\tilde{\epsilon}}(T_n)|\right) = O(\lambda_n),$$

which leads to the relationship $|\phi_{\epsilon}(T_n)| = O(\lambda_n) = O(|T_n|^{-d})$. Therefore, $\phi_{\epsilon}(t)$ is ordinary smooth of order d. The results then directly follow from Proposition 2.

Proof of Proposition 3. According to the proof of Proposition 1, we know that ch.f. of $L_{X|X^*}f_X$ is $\phi_X(t)/\phi_{\epsilon}(t)$. Notice that the injectivity in condition 1 implies that the ch.f. $\phi_{\epsilon}(t)$ is bounded away from zero. Therefore, $\phi_X(t)/\phi_{\epsilon}(t)$ is bounded if

 $\phi_X(t)$ is bounded for all t. Furthermore, $\phi_{\epsilon}(t) = \lambda + (1 - \lambda) \phi_{\tilde{\epsilon}}(t)$. Therefore we have

$$\begin{aligned} \left\| \left(L_{X|X^*}^{-1} f_X \right) \right\|_{\infty} &= \sup_{x^*} \left| \frac{1}{2\pi} \int e^{-itx^*} \frac{\phi_X(t)}{\phi_{\epsilon}(t)} dt \right| \\ &\leq \sup_{x^*} \frac{1}{\lambda} \left| \frac{1}{2\pi} \int e^{-itx^*} \phi_X(t) dt \right| \\ &+ \sup_{x^*} \left| \frac{1}{2\pi} \int e^{-itx^*} \left(\frac{\phi_X(t)}{\lambda + (1 - \lambda) \phi_{\tilde{\epsilon}}(t)} - \frac{\phi_X(t)}{\lambda} \right) dt \right| \\ &\leq O\left(\| f_X \|_{\infty} \right) + O\left(\int \left| \phi_X(t) \left(\frac{\frac{1 - \lambda}{\lambda} \phi_{\tilde{\epsilon}}(t)}{\lambda + (1 - \lambda) \phi_{\tilde{\epsilon}}(t)} \right) \right| dt \right) \\ &= O\left(\| f_X \|_{\infty} \right) + O\left(\int \left| \phi_X(t) \right| |\phi_{\tilde{\epsilon}}(t)| dt \right) \end{aligned}$$

Since $|\phi_X(t)|$ is always bounded in L_{bc}^{∞} , we have

$$\left\| \left(L_{X|X^*}^{-1} f_X \right) \right\|_{\infty} = O\left(\left\| f_X \right\|_{\infty} \right) + O\left(\int \left| \phi_{\widetilde{\epsilon}}(t) \right| dt \right).$$

The condition $\int |\phi_{\tilde{\epsilon}}(t)| dt < \infty$ implies that $L_{X|X^*}^{-1} f_X \in L_{bc}^{\infty}$ if $f_X \in L^{\infty}$, i.e., $L_{X|X^*}^{-1}$: $L_{bc}^{\infty} \to L_{bc}^{\infty}$ is surjective, hence bijective since the injectivity holds by condition 1. Following the argument in proof of Proposition 1, we can also conclude that $L_{X|X^*}^{-1}$ is continuous. This completes the proof of the first part.

In the second part of the proposition, Eq.(14) implies that the operator L_g with the kernel $g_{\tilde{\epsilon}}(x-x^*)$ is a Hilbert-Schmidt operator, and it is compact. A direct application of Theorem 1 completes the proof of this part.

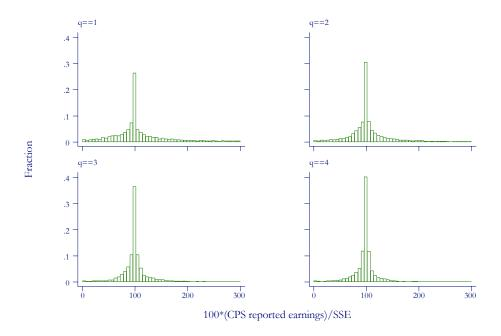


Figure 1: Histograms of measurement error in earnings, by quartile of true (Social Security) earnings. The figure was excerpted from Chen, Hong, and Tarozzi (2008), p.50. The link of the paper is: http://cowles.econ.yale.edu/P/cd/d16a/d1644.pdf.

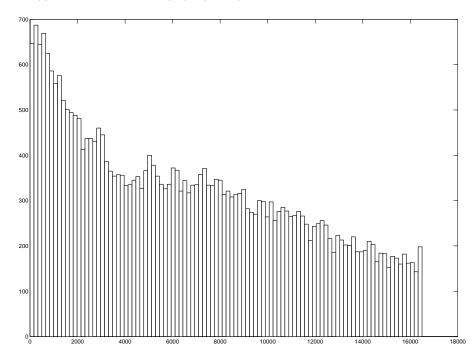


Figure 2: Histogram of X^* given $X^* = X$

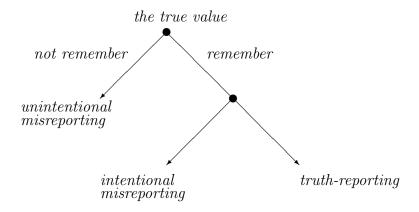


Figure 3: Illustration of Self-reporting

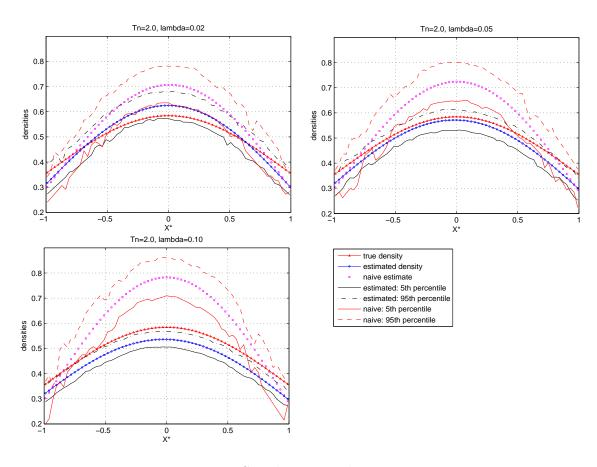


Figure 4: Simulation results: $T_n = 2.0$

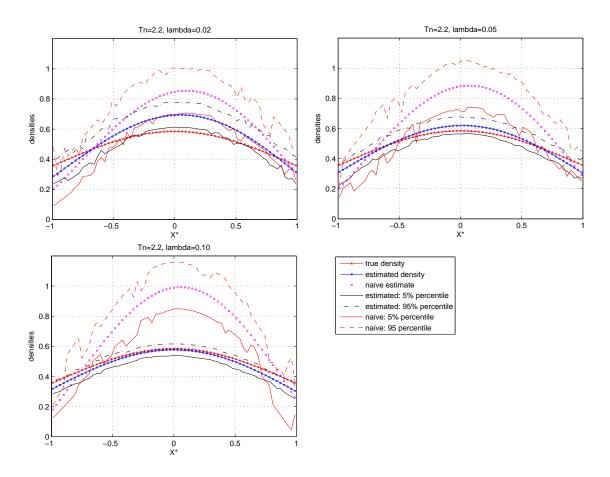


Figure 5: Simulation results: $T_n = 2.2$

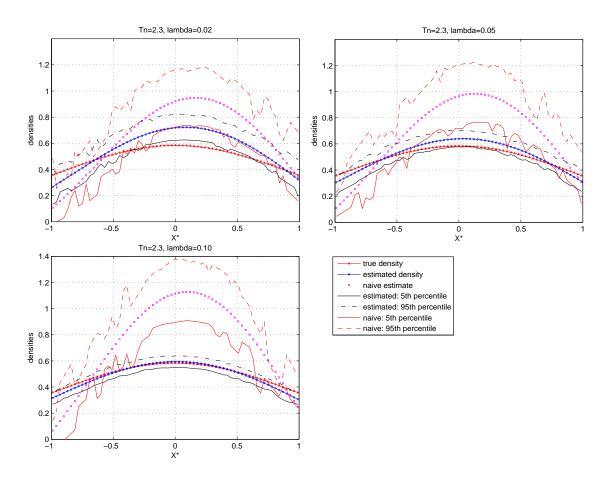


Figure 6: Simulation results: Tn=2.3

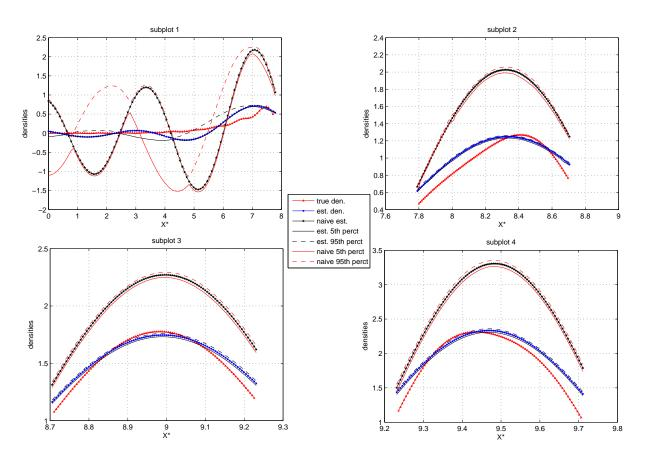


Figure 7: Estimation results: densities

Table 1: Estimation Results of Parameters

| Data | Parameters | Estimates with $\lambda \neq 0$ | Estimates with $\lambda = 0$ |
|--------------|------------|---------------------------------|------------------------------|
| | | for our density estimator | for naïve estimator |
| sub-sample 1 | μ | 0.4733 (0.0148) | 0.4315(0.0131) |
| | σ | $1.2467 \ (0.0186)$ | 1.1979 (0.0160) |
| | λ | $0.0883 \; (0.0033)$ | _ |
| sub-sample 2 | μ | 0.0229 (0.0069) | 0.0248(0.0061) |
| | σ | $0.5734 \ (0.0145)$ | $0.5326 \ (0.0100)$ |
| | λ | $0.0965 \ (0.0033)$ | _ |
| sub-sample 3 | μ | -0.0136 (0.0041) | -0.0113(0.0035) |
| | σ | $0.3334\ (0.0091)$ | 0.3124(0.0074) |
| | λ | $0.0958 \; (0.0031)$ | _ |
| sub-sample 4 | μ | -0.0361 (0.0036) | -0.0313(0.0028) |
| | σ | $0.2758 \; (0.0069)$ | $0.2582 \ (0.0068)$ |
| | λ | $0.0940 \ (0.0033)$ | _ |