Working Paper/Document de travail 2009-16

Real Effects of Price Stability with Endogenous Nominal Indexation

by Césaire Meh, Vincenzo Quadrini, and Yaz Terajima

Bank of Canada Working Paper 2009-16

May 2009

Real Effects of Price Stability with Endogenous Nominal Indexation

by

Césaire Meh,¹ Vincenzo Quadrini,² and Yaz Terajima³

¹Canadian Economic Analysis Department Bank of Canada Ottawa, Ontario, Canada K1A 0G9 cmeh@bankofcanada.ca

²University of Southern California

³Financial Stability Department Bank of Canada Ottawa, Ontario, Canada K1A 0G9 yterajima@bankofcanada.ca

Bank of Canada working papers are theoretical or empirical works-in-progress on subjects in economics and finance. The views expressed in this paper are those of the authors. No responsibility for them should be attributed to the Bank of Canada.

Acknowledgements

We would like to thank Matthias Doepke for helpful comments and seminar participants at Queens University, the university of Maryland, HEC Montreal, and at the Bank of Canada/Minneapolis Fed conference on "Monetary Policy and Financial Frictions" in Minneapolis.

Abstract

We study a model with repeated moral hazard where financial contracts are not fully indexed to inflation because nominal prices are observed with delay as in Jovanovic & Ueda (1997). More constrained firms sign contracts that are less indexed to the nominal price and, as a result, their investment is more sensitive to nominal price shocks. We also find that the overall degree of nominal indexation increases with the uncertainty of the price level. An implication of this is that economies with higher price-level uncertainty are less vulnerable to a price shock of a given magnitude, that is, aggregate investment and output respond to a lesser degree.

JEL classification: E21, E31, E44, E52 Bank classification: Economic models; Monetary policy framework; Financial markets; Transmission of monetary policy

Résumé

Les auteurs étudient un modèle qui se caractérise par un aléa moral répété du fait que le retard avec lequel les prix nominaux sont observés (hypothèse adoptée par Jovanovic et Ueda, 1997) empêche la pleine indexation des contrats financiers. Les entreprises qui subissent davantage de contraintes passent des contrats dont l'indexation est plus faible. Leurs investissements sont donc plus sensibles aux variations inattendues des prix nominaux. Les auteurs constatent également que le degré d'indexation total s'accroît avec l'incertitude du niveau des prix. Il s'ensuit que les économies où cette incertitude est plus forte sont moins vulnérables à un choc de prix d'ampleur donnée; autrement dit, l'investissement et la production (à l'échelle de l'économie) y réagissent moins.

Classification JEL : E21, E31, E44, E52 Classification de la Banque : Modèles économiques; Cadre de la politique monétaire; Marchés financiers; Transmission de la politique monétaire

1 Introduction

This paper studies how nominal price-level uncertainty affects the real sector of the economy in a model in which optimal financial contracts are not fully indexed to inflation because of agency problems. Limited indexation is not imposed by assumption but is determined endogenously as a feature of the optimal and incentive-compatible contract. This allows us to study how the degree of indexation depends on the properties of the monetary regime and how different regimes affect the response of the economy to nominal price shocks.

The model features entrepreneurs who finance investment by entering into contractual relations with financial intermediaries. Because of agency problems induced by information asymmetries, the contracts are constrained optimal. The key mechanism leading to the limited indexation of contracts is the assumption that the aggregate nominal price is observed with delay as in Jovanovic & Ueda (1997). This is motivated by the fact that in reality there is a substantial time lag before the aggregate price level becomes public information.¹ The timing lag creates a time-inconsistency problem in the optimal long-term contract which leads to renegotiation.

We first characterize the optimal long-term contract in which the parties commit not to renegotiate in future periods. The contract is fully indexed, and therefore, inflation is neutral. After showing that the long-term contract is not immune from renegotiation, we characterize the renegotiation-proof contract. In doing so we assume that renegotiation can arise at any time before the observation of the nominal price. Contrary to the environment considered in Martin & Monnet (2006), this assumption eliminates the optimality of mixed strategies.²

¹This is certainly the case for the GDP deflator. According to Bullard (1994) it takes about a year before it is reliably measured. For the consumer price index the time lag is much shorter. However, the CPI is an aggregate measure of a representative consumption basket. Because of heterogeneity, what matters is the individual consumption basket, whose price could deviate substantially from the nominal price of the representative basket.

²Building on the results of Fudenberg & Tirole (1990), Martin and Monnet show that the time-consistent policy may also depend on the realization of real output if we allow for mixed strategies. The optimality of the mixed strategies, however, depends on the assumption that, once the agent has revealed his/her type, the contract cannot be renegotiated again. This point is clearly emphasized in the concluding section of Fudenberg & Tirole (1990). In our model we do not impose this restriction, that is, the contract can be renegotiated at any time before the observation of the price level. Consequently, mixed

A key property of the renegotiation-proof contract is the limited indexation to inflation, that is, *real* payments depend on *nominal* quantities. A consequence of this is that, unexpected movements in the nominal price level have real consequences for an individual firm as well as for the aggregate economy. The central mechanism of transmission is the debt-deflation channel. An unexpected increase in prices reduces the real value of nominal liabilities improving the net worth of entrepreneurs. The higher net worth then facilitates investments and leads to a macroeconomic expansion.

This result can also be obtained in a simpler model in which nominal debt contracts are the only source of funds for entrepreneurs. Therefore, the lack of nominal indexation is imposed by assumption. However, with this framework we would not be able to study how different monetary regimes or policies affect the degree of indexation, and therefore, how the economy responds to nominal price shocks given the prevailing monetary policy regime.

Although the basic theoretical foundation for limited indexation has been developed in Jovanovic & Ueda (1997), the structure of our economy and the questions addressed in the paper are different. First, in our environment all agents are risk neutral but they operate a concave investment technology. Therefore, the role that the concavity of preferences plays in Jovanovic and Ueda it is now played by the concavity of the investment technology. Second, we consider agents that are infinitely lived, and therefore, we solve for a repeated moral hazard problem. This allows us to study how inflation shocks impact investment and aggregate output dynamically over time. It also allows us to distinguish the short-term versus long-term effects of different monetary regimes. Third, in our model entrepreneurs/firms are ex-ante identical but ex-post heterogeneous. At each point in time, some firms face tighter constraints and invest less while other face weaker constraints and invest more. This allows us to study how nominal price shocks impact firms at different stages of growth. The paper is also related to a recent contribution by Jovanovic (2009).

There are several findings we are able to show within this framework. The first finding is that the optimal contract allows for lower nominal indexation in firms that are more financially constrained (and tend to be smaller in size). As a result, these firms are more vulnerable to inflation shocks. This finding is also relevant for cross-country comparisons. More specifically, a country with less developed financial markets is likely to have a larger share of firms

strategies are time-inconsistent in our set up.

with tighter financial constraints. Thus, controlling for the monetary regime, the economies of these countries are more vulnerable to inflation shocks.

The second finding is that the degree of nominal price indexation increases with the degree of nominal price uncertainty. This implies that the impact of a given inflation shock is bigger in economies with lower price volatility (since contracts are less indexed in these economies). On average, however, economies with greater price uncertainly also face larger inflation shocks on average. Therefore, the overall aggregate volatility induced by these shocks is not necessarily smaller in these economies. In fact, we show in the numerical exercise that the relation between inflation uncertainty and aggregate volatility is not monotone: it first increases and then decreases.

To the extent that price-level uncertainty depends on the particular monetary policy regime chosen by a country and one of the goals of the policymaker is to ensure macroeconomic stability, the results of this paper have important policy implications. More specifically, if an inflation targeting regime has different implications for the uncertainty about the nominal price compared to a price-level targeting regime, then our results have relevant implications for the choice of these two regimes.

The plan of the paper is as follows. In the next section we describe the model. Section 3 characterizes the long-term financial contract and shows that such a contract is not time-consistent. Section 4 characterizes the renegotiation-proof contract and Section 5 discusses the relationship between the monetary regime and the degree of indexation. Section 6 presents additional properties of the model numerically and Section 7 concludes.

2 The model

Consider a continuum of risk-neutral entrepreneurs with utility $E_0 \sum_{t=0}^{\infty} \beta^t c_t$, where β is the discount factor and c_t is consumption. Entrepreneurs have the skills to run an investment technology as specified below. They finance investments by signing optimal contracts with 'competitive' risk-neutral intermediaries. We will also refer to intermediaries as investors. Given the interest rate r, the market discount rate is denoted by $\delta = 1/(1+r)$. We assume that $\beta \leq \delta$, that is, the entrepreneur's discount rate is at least as large as the market interest rate.

The investment technology run by an entrepreneur generates cash revenues $s = pzk^{\theta}$, where p is the nominal price level, z is an 'unobservable' idiosyncratic productivity shock and k is a publicly observed input of capital that fully depreciates after production. The full depreciation of capital is not essential for the results. It is only made to simplify the notation. We assume that the idiosyncratic productivity shock is *iid* and log-normally distributed, that is $z \sim LN(\mu_z, \sigma_z^2)$. The price level is also *iid* and log-normally distributed, that is, $p \sim LN(\mu_p, \sigma_p^2)$. For later reference we denote by \tilde{z} and \tilde{p} the logarithm of these two variables. Given the log-normality assumption, the logarithms of z and p are normally distributed, that is, $\tilde{z} \sim N(\mu_z, \sigma_z^2)$ and $\tilde{p} \sim N(\mu_p, \sigma_p^2)$.

It is important to emphasize that z is not observable directly. It can only be inferred from the observation of the cash revenue s and the nominal price p (given that k is public information).

The central feature of the model is the particular information structure where the aggregate prices is observed with delay. There are two stages in each period and the price level is observed only in the second stage. In the first stage the cash revenue $s = pzk^{\theta}$ is realized. The entrepreneur is the first to observe s but this is not sufficient to infer the value of z because the general price p is unknown at this stage.

The fact that the entrepreneur is the first to observe the revenues gives the opportunity to divert the cash revenue for consumption purposes without being detected by the investor (consumption is also not observable). Therefore, there is an information asymmetry between the entrepreneur and the investor which is typical in investment models with moral hazard such as Clementi & Hopenhayn (2006), Gertler (1992) and Quadrini (2004).

In the second stage the general price p becomes known. Although the observation of p allows the entrepreneur to infer the value of z, the investor can infer the true value of z only if the entrepreneur chooses not to divert the revenues in the first stage.

The actual consumption purchased in the second stage with the diverted revenue will depend on the price p, which is only revealed in the second stage. Therefore, when the revenue is diverted, the entrepreneur is uncertain about the real value of the diverted cash. As we will see, this is the key feature of the model creating the conditions for the renegotiation of the optimal long-term contract.

3 The long-term contract

In this section we characterize the optimal long-term contract, that is, the contract that the parties commit not to renegotiate consensually in later periods. We will then show that this contract is not free from renegotiation given the particular information structure where the nominal aggregate price is observed with delay. The renegotiation-proof contract will be characterized in the next section.

The long-term contract is characterized by maximizing the value for the investor subject to a value promised to the entrepreneur. We will write the optimization problem recursively. Assuming that the idiosyncratic productivity is not persistent, the only 'individual' state for the contract at the end of period is the utility q promised to the entrepreneur. This is the end-of-period utility after consumption.

The contract chooses the current investment, k, the next period consumption, c' = g(z, p), and the next period continuation utility, q' = h(z, p), where z and p are the productivity and the aggregate price for the next period. For the contract to be optimal we have to allow the next period consumption and continuation utility to be contingent on all additional information that become available (directly or indirectly) in the next period, that is, z and p.

The maximization problem is subject to two constraints. First, the utility promised to the entrepreneur must be delivered (promise-keeping). The contract can choose different combinations of next period consumption c' = g(z, p) and next period continuation utility q' = h(z, p), but the expected value must be equal to the utility promised from the previous period, that is,

$$q = \beta E \left[g(z, p) + h(z, p) \right].$$

Second, the entrepreneur must not have an incentive to divert, for any possible realization of the revenues s (incentive-compatibility). This requires that the value received when reporting the true s is not smaller than the value of reporting a smaller s and keeping the difference. If the entrepreneur reports \hat{s} , the real value of the diverted revenues is $\phi(s-\hat{s})/p$, where $\phi \leq 1$ is a parameter that captures the *efficiency* in diversion. Smaller values of ϕ imply lower gains from diversion. We interpret ϕ as a proxy for the characteristics of the of financial markets (less developed financial markets have higher ϕ).

At the moment of choosing whether to divert the revenues, the nominal p is unknown. Therefore, what matters is the expected value conditional on the observation of s, that is, $E[\phi(s - \hat{s})/p | s]$. Using the definition of the revenue function, this can also be written as $E[\phi(z - \hat{z})k^{\theta} | s]$. Thus, for

incentive-compatibility we have to impose the following constraint:

$$E\left[g(z,p) + h(z,p) \,\Big|\, s\right] \geq E\left[\phi\left(z-\hat{z}\right)k^{\theta} + g(\hat{z},p) + h(\hat{z},p) \,\Big|\, s\right]$$

for all $\hat{z} < z$, where z is the true value of productivity and \hat{z} is the value that the investor will infer in the second stage if the entrepreneur diverts the revenues $s - \hat{s}$.

Although the constraint is imposed for all possible values of $\hat{z} < z$, we can restrict attention to the lowest value $\hat{z} = 0$. It can be shown that, if the incentive compatibility constrain is satisfied for $\hat{z} = 0$, then it will also be satisfied for all other $\hat{z} < z$. Using this property, the contractual problem can be written as:

$$V(q) = \max_{k, g(z,p), h(z,p)} \left\{ -k + \delta E \left[zk^{\theta} - g(z,p) + V(h(z,p)) \right] \right\}$$
(1)

subject to

$$E\left[g(z,p) + h(z,p) \,\Big|\, s\right] \ge E\left[\phi \, zk^{\theta} + g(0,p) + h(0,p) \,\Big|\, s\right] \tag{2}$$

$$q = \beta E \Big[g(z, p) + h(z, p) \Big]$$
(3)

$$g(z,p), h(z,p) \ge 0. \tag{4}$$

The problem maximizes the value for the investor subject to the value promised to the entrepreneur. In addition to the incentive-compatibility and promise-keeping constraints, we also impose the non-negativity of consumption and continuation utility. These are limited liability constraints.

The following proposition characterizes some properties of the optimal contract.

Proposition 1 The optimal policies for next period consumption and continuation utility depend only on z, not p.

Proof 1 See Appendix A.

Therefore, the contract is fully indexed to nominal price fluctuations. The intuition behind this result is simple. What affects the incentive to divert is the 'real' value of the cash revenues. But the real value of revenues depends on z not p. Although z is not observable when the entrepreneur decides whether to divert, conditioning the payments on the ex-post inference of z is sufficient to discipline the entrepreneur. Therefore, we can rewrite the optimal policies as c' = g(z) and q' = h(z).

3.1 Rewriting the optimization problem

It will be convenient to define u(z) = g(z) + h(z) the next period utility before consumption. Then the optimization problem can be split in two subprograms. The first program optimizes over the input of capital and the total next period reward for the entrepreneur, that is,

$$V(q) = \max_{k, u(z)} \left\{ -k + \delta E \left[zk^{\theta} + W(u(z)) \right] \right\}$$
(5)

subject to

$$E[u(z) | s] \ge E[\phi z k^{\theta} + u(0) | s]$$
$$q = \beta E u(z)$$
$$u(z) \ge 0$$

The second program determines how the total reward for the entrepreneur, u(z), will be delivered with immediate or future payments, that is,

$$W(u') = \max_{c',q'} \left\{ -c' + V(q') \right\}$$
(6)

subject to

$$u' = c' + q'$$
$$c', q' \ge 0$$

This program is solved at the end of the period, after observing p and, indirectly, z.

Proposition 2 There exists \underline{q} and \overline{q} , with $0 < \underline{q} < \overline{q} < \infty$, such that V(q) and W(q) are continuously differentiable, strictly concave for $q < \overline{q}$, linear for $q > \overline{q}$, strictly increasing for $q < \underline{q}$ and strictly decreasing for $q > \underline{q}$. The entrepreneur's consumption takes the form:

$$c' = \begin{cases} 0 & \text{if } u' < \bar{q} \\ \\ u' - \bar{q} & \text{if } u' > \bar{q} \end{cases}$$

Proof 2 See Appendix B.

The key for understanding these properties is to think of q as the entrepreneur's net worth. Because of incentive compatibility, together with the limited liability constraint, the input of capital is constrained by the entrepreneur's net worth. As the net worth increases, the constraints are relaxed and more capital can be invested. This can be seen by integrating the incentive compatibility constraint over s and eliminating Eu(z) using the promise-keeping constraint. This will give the condition:

$$\frac{q}{\beta} \ge \phi E z k^{\theta} + u(0).$$

Because u(0) cannot be negative, k must converge to zero as q converges to zero. Then for very low values of q the input of capital is so low and the marginal revenue is so high that marginally increasing the value promised to the entrepreneur leads to an increase in revenues bigger than the increase in q. Therefore, the investor would also benefit from raising q. This is no longer true once the promised value has reached a certain level $(q \ge \underline{q})$ and the value function becomes downward sloping.

The concavity property derives from the concavity of the revenue function. However, once the entrepreneur's value has become sufficiently large $(q > \bar{q})$, the firm is no longer constrained to use a suboptimal input of capital. Thus, further increases in q will not change k but they only involve a redistribution of wealth from the investor to the entrepreneur. The value function will then become linear. We should point out that the consumption policy characterized in the proposition is unique only if $\beta < \delta$. In the case of $\beta = \delta$, c and q are not uniquely determined when $u' > \bar{q}$. However, it is still the case that c' = 0 and q' = u' when $u' \leq \bar{q}$.

3.2 The long-term contract is not renegotiation-proof

The optimal long-term contract characterized above assumes that the parties commit not to renegotiate in future periods even if changing ex-post the terms of the contract could be beneficial for both of them. Obviously this is a very strong assumption. What we would like to do in this section is to show that both parties could benefit from changing the terms of the contracts in later periods or stages. In other words, the optimal long-term contract is not free from (consensual) renegotiation.

Consider the optimal policies for the long-term contract c' = g(z) and q' = h(z). The utility induced by these policies after the observation of s (and after the choice of diversion) is:

$$\tilde{u} = E[g(z) + h(z) \mid s] \equiv f(s).$$

Now suppose that, after the realization of s, we consider changing the terms of the contract in a way that improves the investor's value but does not harm the entrepreneur. That is, the value received by the entrepreneur is still \tilde{u} . The change is only for one period and then we revert to the long-term contract. In doing so we solve the following problem:

$$\widetilde{V}(k,s,\widetilde{u}) = \max_{u(z)} \left\{ -k + \delta E \Big[zk^{\theta} + W(u(z)) \mid s \Big] \right\}$$
(7)

subject to

$$\tilde{u} = E \Big[u(z) \mid s \Big]$$

where W(.) is the value function with commitment defined in (6).

Notice that everything is now conditional on *s* because the problem is solved after observing the revenues. At this point the agency problem is no longer an issue in the current period, and therefore, we do not need the incentive-compatibility constraint. The optimal choice of next period utility is characterized by the following proposition. **Proposition 3** The optimal policy for the next period utility after the observation of s does not depend on z and it is equal to $u(s) = \tilde{u}$.

Proof 3 Proposition 2 has established that the value function W(.) is strictly concave for $q < \bar{q}$. Therefore, given the promise-keeping constraint $\tilde{u} = E[u(z)|s]$, the expected value of W(u(z)) is maximized by choosing the next period utility to be constant, that is, $u(z) = \tilde{u}$ for all z. Q.E.D.

This property derives from the concavity of W(.). Because at this stage the incentive problem has already been solved (the entrepreneur has already reported the revenues), the expected value of W(u(z)) is maximized by choosing a constant value for the next period utility. Because the optimal u(z)in the long-term contract depends on z, Proposition 3 establishes that this contract is not free from renegotiation.

There is also another reason why the optimal long-term contract is not free from renegotiation, even if there is not a lag in the observation of the price level. After a sequence of negative shocks, the value of q approaches the lower bound of zero. But low values of q also imply that k approaches zero. Given the structure of the production function, the marginal productivity of capital will approach infinity. Under these conditions, increasing the value of q—that is, renegotiating the contract—will also increase the value for the investor. Essentially, for low values of q the value function V(q) is increasing in q, as established in Proposition 2. The proof of this proposition also shows that, if $\beta < \delta$, the increasing segment of the value function will be reached with probability 1 at some future date.³ Therefore, the long-term contract will eventually become vulnerable to renegotiation.

4 The renegotiation-proof contract

The implication of Proposition 3 is that a policy that is free from renegotiation would make the promised utility dependent on s, not on z. In other words, the real payments associated with the renegotiation-proof contract depend on *nominal* quantities. This is in contrast to the long-term contract where real payments depend only on *real* quantities, and therefore, it is immune from price level fluctuations.

³In the case with $\beta = \delta$, the renegotiation interval will be reached with a positive probability only if the current q is smaller than \bar{q} .

We have also seen from Proposition 2 that the long-term contract is not free from renegotiation unless we impose a lower bound on q. Therefore, we will consider the following problem:

$$V(q) = \max_{k,u(s)} \left\{ -k + \delta E \left[zk^{\theta} + W(u(s)) \right] \right\}$$
(8)

subject to

$$\begin{split} u(s) &\geq \phi E\Big[zk^{\theta} \mid s\Big] + u(0), \qquad \forall \ s \\ q &= \beta E u(s) \\ u(s) &\geq \underline{u} \end{split}$$

where W(.) is again defined by (6). In this problem we have imposed that the future utility can be contingent only on s. Furthermore, we have imposed that the future utility cannot take a value smaller than \underline{u} . The value of \underline{u} is endogenous and will be determined so that the contract is free from renegotiation as in Wang (2000) and Quadrini (2004). For the moment, however, we take \underline{u} as exogenous and solve Problem (8) as if the parties commit not to renegotiate.

We establish next a property that will be convenient for the analysis that follows.

Lemma 1 The incentive-compatibility constraint is satisfied with equality.

Proof 1 This follows directly from the concavity of the value function. If the incentive compatibility constraint is not satisfied with equality, we can find an alternative policy for u(s) that provides the same expected utility (promise-keeping) but makes next period utility less volatile and allows for a higher input of capital. The concavity of W(.) implies EW(u(s)) will be higher under the alternative policy. Q.E.D.

Using this result, we can combine the incentive-compatibility constraint with the promised-keeping constraint and rewrite the optimization problem as follows:

$$V(q) = \max_{k} \left\{ -k + \delta E \left[zk^{\theta} + W(u') \right] \right\}$$
(9)

subject to

$$u' = \phi \Big[E(z \mid s) - \bar{z} \Big] k^{\theta} + \frac{q}{\beta}$$
(10)

$$\frac{q}{\beta} - \phi \bar{z} k^{\theta} \ge \underline{u} \tag{11}$$

where $\bar{z} = Ez$ is the mean value of productivity.

The first constraint defines the law of motion for the next period utility while the second insures that this is not smaller than the lower bound \underline{u} . Notice that, in deriving these constraints, we have used the result that $E[E(z \mid s)] = Ez = \overline{z}$. See Appendix C for the derivation of these two equations.

Proposition 4 There exists $\underline{u} > 0$ such that the solution to problem (9) is renegotiation-proof.

Proof 4 See Appendix D.

The lower bound \underline{u} insures that the utility promised to the entrepreneur does not reach the region in which the promised utility would be renegotiated ex-post. This is at the point in which the derivative of the value function is zero, that is, $V_q(q = \underline{u}) = 0$. Therefore, changing the value promised to the entrepreneur does not bring, on the margin, neither gains nor losses to the investor.

4.1 First order conditions

Denote by $\delta \mu$ the Lagrange multiplier for constraint (11). The first order conditions are:

$$\delta\theta k^{\theta-1} \bigg[\bar{z}(1-\phi\mu) + \phi E \Big(E(z|s) - \bar{z} \Big) W_{u'} \bigg] = 1, \qquad (12)$$

$$W_{u'} = \max\{V_{q'}, -1\},\tag{13}$$

and the envelope condition is:

$$V_q = \left(\frac{\delta}{\beta}\right) \left(EW_{u'} + \mu\right) \tag{14}$$

The investment k is determined by equation (12). If the entrepreneur does not gain from diversion, that is, $\phi = 0$, we have the frictionless optimality condition for which the discounted expected marginal productivity of capital must be equal to the marginal cost. When $\phi > 0$ the investment policy is distorted.

Before continuing, it will be instructive to compare the first order conditions for the renegotiation-proof contract with those for the long-term contract, that is, Problem (1). In this case we obtain:

$$\delta\theta k^{\theta-1} \bigg[\bar{z}(1-\phi\mu) + \phi E\bigg(z-\bar{z}\bigg) W_{u'} \bigg] = 1$$
(15)

$$W_{u'} = \max\left\{V_{q'}, -1\right\},$$
(16)

which is the same as for the renegotiation-proof contract except that E(z|s) is replaced with z.

The comparison of conditions (12) and (15) illustrates how the lack of indexation in the renegotiation-proof contract affects the dynamics of the firm. If there is no price uncertainty, then E(z|s) = z, and the renegotiation-proof contract is equivalent to the long-term contract. Because $W_{u'}$ is negative and decreasing (due to the concavity of W(.)), the term $E(z - \bar{z})W_{u'}$ is negative. So in general, the input of capital is reduced by a higher volatility of z. Another way to say this is that capital investment is risky for the investor because a higher k requires a more volatile u' to create the right incentives (see equation (10)). Because the value of the contract for the investor is concave, a higher volatility of u' reduces the contract value.

With price uncertainty, the entrepreneur's (expected) value from diversion is less dependent on the realization of revenues because they provide less information about the true value of z, which ultimately determines the value of diversion.

4.2 Equilibrium with renegotiation-proof contracts

The equilibrium is defined under the assumption that there is a unit mass of entrepreneurs or firms, and investors have unlimited assess to funds (so that the interest rate is constant). The equilibrium is characterized by a distribution of firms over the entrepreneur's value q. The support of the distribution is $[\underline{u}, \overline{q}]$. Because of nominal price fluctuations, the distribution moves over time. Only in the limiting case of $\sigma_p = 0$ (absence of nominal price uncertainty), the distribution of firms converges to an invariant distribution. In this case, in fact, there are only idiosyncratic shocks and the application of the law of large numbers implies convergence to a steady state distribution.

With aggregate price uncertainty, however, the distribution is continuously moving. Within the distribution, firms move up and down depending on the realization of the idiosyncratic productivity z (and the nominal price level). The firm moves up in the distribution when it experiences a high value of z (unless it has already reached $q = \bar{q}$), and moves down when the realization of z is low (unless the firm is at $q = \underline{u}$). The idiosyncratic nature of the productivity insures that at any point in time some of the firms move up and others move down.

5 Monetary policy regimes and indexation

We can use the results established in the previous section to characterize how inflation shocks affect the economy under alternative monetary regimes. In this framework, monetary regimes are fully characterized by the volatility of the price level, σ_p . Therefore, we will use the terms 'monetary regime' and 'price level uncertainty' interchangeably.

We are interested in asking the following question: Suppose that there is a one-time unexpected increase in the price level (inflation shock). How would this shock impact economies with different degrees of aggregate price level uncertainty σ_p ?

The channel through which the monetary regime affects the financial contract is by changing the expected value of z given the observation of s, that is E[z|s]. This can be clearly seen from the law of motion of next period utility, equation (10), and from the first order condition (12). As it is well known from signaling models, the greater the volatility of the signal, the lower is the information that the signal provides. The assumption that $\tilde{p} = \log(p)$ and $\tilde{z} = \log(z)$ are normally distributed allows us to show this point analytically.

Agents start with a prior about the distribution of \tilde{z} , which is the normal distribution $N(\mu_z, \sigma_z^2)$. They also have a prior about \tilde{s} , which is also normal $N(\mu_z + \mu_p, \sigma_z^2 + \sigma_p^2)$ since $\tilde{s} = \tilde{z} + \tilde{p}$. What we want to derive is the posterior

distribution of \tilde{z} after the observation of \tilde{s} . Because the prior distributions for both variables are normal, the posterior distribution of \tilde{z} is also normal with mean:

$$E(\tilde{z}|\tilde{s}) = \frac{\sigma_p^2}{\sigma_z^2 + \sigma_p^2} \mu_z + \frac{\sigma_z^2}{\sigma_z^2 + \sigma_p^2} (\tilde{s} - \mu_p), \qquad (17)$$

and variance:

$$Var(\tilde{z}|\tilde{s}) = \frac{\sigma_z^2 \sigma_p^2}{\sigma_z^2 + \sigma_p^2}.$$
(18)

This derives from the fact that the conditional distribution of normally distributed variables is also normal.⁴ A formal proof can be found in Greene (1990, pp. 78-79).

Expression (17) makes clear how the volatility of nominal prices, σ_p , affects the expectation of z given the realization of revenues. In particular, the contribution of s to the expectation of z decreases as the volatility of prices increases. In the limiting case in which $\sigma_p = \infty$, $E(\tilde{z}|\tilde{s}) = \mu_z$ (and $E(z|s) = \bar{z}$). Therefore, the observation of s does not provide any information about the value of z. Given this, the law of motion for the next period utility, equation (10), converges to $u' = q/\beta$. Hence, in the limit, the next period utility does not depend on s, that is, the contract becomes fully indexed. Of course, if u' does not depend on s, the contract cannot be incentive compatible. But this is just a limiting result. With finite values of σ_p the next period utility does depend on s but the sensitivity declines with σ_p .

Proposition 5 Consider a one-time unexpected increase in price Δp . The impact of the shock on the next period promised utilities strictly decreases in σ_p and converges to zero as $\sigma_p \to \infty$.

Proof 5 See Appendix E.

The intuition behind this property is simple. When $\sigma_p = 0$, agents interpret an increase in nominal revenues induced by the change in the price level as deriving from a productivity increase, not a price level increase. Therefore, the utility promised to the entrepreneur has to increase in order to prevent diversion. But in doing so, the promised utilities will increase on average for the whole population. Essentially, the inflation shock redistributes wealth

⁴It can be also be shown that the covariance between \tilde{z} and \tilde{p} , $Cov(\tilde{z}, \tilde{p}) = \sigma_z^2$.

from investors to entrepreneurs. As the entrepreneurs become wealthier, the incentive-compatibility constraints in the next period are relaxed and this allows for higher aggregate investment. For higher values of σ_p , however, increases in revenues induced by nominal price shocks are interpreted less as change in z. As a result, the next period utilities will increase less on average.

This result suggests that economies with very volatile nominal prices are less vulnerable than economies with more stable monetary regimes to the *same* price level shock. However, this does not mean that economies with more volatile prices display lower volatility overall because they experience larger shocks on average. Ultimately, how the contribution of different monetary policy regimes affect the business cycle is a quantitative question. But a-priori we cannot say whether countries with more volatile inflation experience greater or lower macroeconomic instability. This point will be illustrated numerically in the next section.

6 Numerical analysis

This section further characterizes the properties of the economy numerically with a parameterized version of the model. Although we do not conduct a formal calibration exercise, the quantitative analysis allows us to illustrate additional properties that cannot be established analytically but seem to be robust to alternative parametrization values.

The model period is a year and the discount factor of the entrepreneur is $\beta = 0.95$. The gross real-revenue is given by zAk^{θ} . The scale parameter A is such that the optimal capital input is normalized to $\overline{k} = 1$. The idiosyncratic productivity z is log normally distributed with parameters $\mu_z = 0.125$ and $\sigma_z = 0.5$. The decreasing return to scale parameter θ is set to 0.85.

The market discount rate is set to $\delta = 0.96$, which is higher than the entrepreneur discount factor. The parameter ϕ governs the degree of financial frictions (ie, the return from diversion) and it is set to $\phi = 1$. This means that the entrepreneur is able to keep the whole hidden cash-flow. The general price level is log normally distributed with parameters $\mu_p = 0.01$ and $\sigma_p = 0.02$. We will also report the results for alternative values of σ_p . For the description of the solution technique see Appendix F.

6.1 Some steady state properties

Assuming that the economy experiences a long sequence of prices equal to the mean value $Ep = e^{\mu_p + \sigma_p^2/2} = \bar{p}$, the economy would converge to a stationary equilibrium. With some abuse of terminology, we will refer to this stationary equilibrium as 'steady state'. Notice that, even if the realized prices are always the same, agents do not know this in advance, and therefore, they assume that the price level is stochastic and form expectations accordingly.

Panel (a) of Figure 1 reports the decision rule for investment as a function of the entrepreneur's value q in the steady state. Investment k is an increasing function of q. For very high values of q, the capital input is no longer constrained, and therefore, investment k reaches the optimal scale which is normalized to one.

Panel (b) plots the distribution of firms over their size k in the steady state. As Panel (a) shows, some firms will ultimately reach the highest size. Even if some of them will be pushed back after a negative productivity shock, there is always a significant mass in this class.

6.2 Degree of indexation

The central feature of the model is that the degree of indexation depends on nominal price uncertainty. If financial contracts were fully indexed, then a price shock would not affect the values that the entrepreneur and the investor receive from the contract. On the other hand, if contracts were not indexed, a price shock would generate a redistribution of wealth. For example, if entrepreneurs borrow with standard debt contracts that are nominally denominated (instead of using the optimal contracts characterized here), an unexpected increase in the price level redistributes wealth from the investor (lender) to the entrepreneur. Therefore, a natural way to measure the degree of indexation is the elasticity of next period entrepreneur's value—the promised utility u'—with respect to a nominal price shock.

Essentially, the next period value of the contract for the entrepreneur is the net worth of the firm. With an elasticity of zero, the financial contract would be fully indexed because the net worth is insulated from inflation shocks. If the elasticity is different from zero, the financial contract is imperfectly indexed.

Figure 2 plots the elasticity as a function of the current value of the firm (current promised utility q). The elasticity is computed for a positive 25

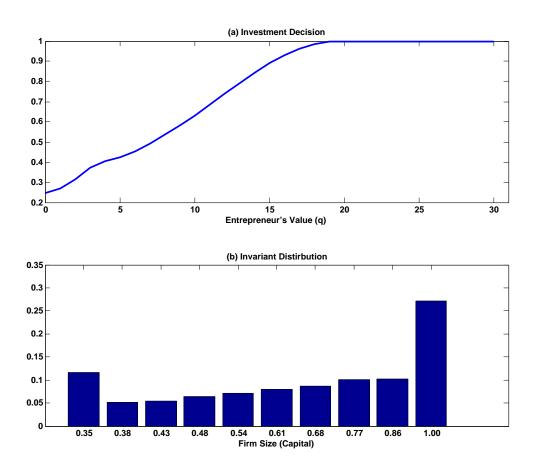


Figure 1: Investment Decision Rule and Firm Invariant Distribution

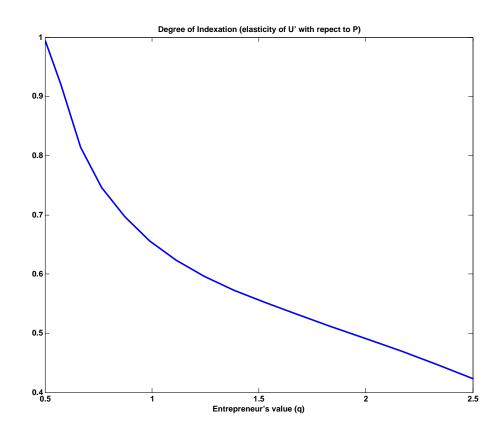


Figure 2: Degree of Indexation as a Function of Entrepreneur's Value (q)

percent shock to the price level.

The first feature shown by the figure is that the optimal contract is not fully indexed: for any size of firms, a positive inflation shock redistributes wealth to the firm while a negative shock redistributes wealth to the investor (lender). The second feature is that the degree of indexation increases with the size of the firm. Therefore, smaller and more constrained firms are more vulnerable to inflation shocks. Because the next period entrepreneur's value affects next period investment, this also means that the investment of smaller firms is more vulnerable to inflation shocks.

Table 1 presents the overall degree of indexation in an economy with low nominal price uncertainty ($\sigma_p = 0.02$) and with high nominal price uncertainty ($\sigma_p = 1.5$). In this experiment, the degree of indexation is given by the elasticity of the aggregate next period value of entrepreneurs, computed by aggregating over the whole distribution of firms. The elasticity is computed

	Positive Price	Negative Price
	Level Shock	Level Shock
Low Price Level Uncertainty	0.667	0.839
High Price Level Uncertainty	0.011	0.045

Table 1: Degree of Indexation for Different Price Level Uncertainty

by considering separately a positive and a negative 25 percent shock to the price level.

As can be seen from the table, the degree of indexation increases with price uncertainty. For example, when $\sigma_p = 0.02$, the elasticity is 0.67 while it is only 0.01 when $\sigma_p = 1.5$. The result that the degree of indexation is higher in economies with high nominal price uncertainty is consistent with the experiences of several countries such as Brazil and Argentina where price uncertainty has been high and indexation widely diffuse.

Table 1 also shows that the degree of indexation is asymmetric. Specifically, the elasticity of firms' value is higher after a negative price level shock than a positive shock. The asymmetry stems from the fact that a negative price level shock not only tightens the financial constraints of smaller firms (with $q < \overline{q}$) but also pushes a larger fraction of unconstrained firms (those with $q = \overline{q}$) to become constrained. Put differently, while a positive inflation shock affects large firms by a smaller margin (since they are operating at the optimal scale), a negative shock decreases also the scale of large firms.

6.3 Aggregate investment, output and price level uncertainty

Table 2 presents aggregate capital and output for low and high price level uncertainty economies. The table highlights that the stock of capital is bigger when price level uncertainty is higher.

This finding derives from the characteristics of the contractual frictions. When the price level is very volatile, the observation of the nominal revenues by the firm in the first stage of the period does not provide enough information about the actual value of the productivity z. The signal becomes noisier and the information content of the signal is smaller. This implies that the incentive to divert is not affected significantly by the observation of revenues. Because of this, the value of the contract for the entrepreneur is less volatile and the distribution of firms over k is more concentrated around the optimal

Table 2: Aggregate Capital and Output for Different Price Level Uncertainty

	Capital	Output
Low Price-Level Uncertainty	0.644	0.835
High Price-Level Uncertainty	0.963	1.187

investment.

This finding may appear to conflict with the fact that countries with monetary policy regimes that feature greater price level uncertainty are also countries with lower output per-capita. However, it is also plausible to assume that in these countries the contractual frictions, captured by the parameter ϕ , are higher than in rich countries. As we will see later, more severe contractual frictions may offset the impact of greater price level uncertainty on capital accumulation.

6.4 Impulse responses of different firms

The impulse responses to a nominal price shock is computed assuming that the economy is in the steady state when the shock hits. As before, we define a steady state as the limiting equilibrium to which the economy converges after the realization of a long sequence of prices equal to the mean value $Ep = e^{\mu_p + \sigma_p^2/2} = \bar{p}.$

Starting from this equilibrium, we assume that the economy is hit by a one-time price level shock. After the shock, future realizations of p revert to the mean value \bar{p} and the economy converges again to the steady state. Notice that, even if the price stays constant before and after the shock, agents assume that prices are stochastic and form expectations accordingly.

We start examining the response of different size classes of firms. In particular, we concentrate on two groups: (i) firms that are currently at $q = \overline{q}$; and (ii) firms that are at $q < \overline{q}$. We label the first group 'large firms' and the second group 'small firms'. Figures 3 and 4 plot the responses for the investment and relative fraction of these two groups of firms.

Panel (a) of Figure 3 shows that a one-time price level increase has no effect on the average investment of large firms, that is, firms that keep $q = \bar{q}$. But, the same shock has a positive effect on the average size of small firms, that is, small firms expand. Large firms are not affected by a positive price level shock because they are already at the optimal scale.

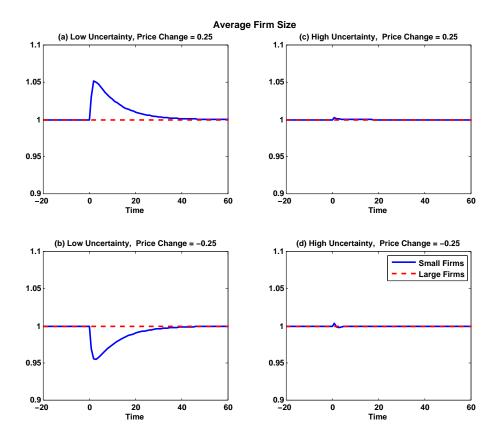


Figure 3: Average Firm Size Over Time After Positive and Negative Price Level Shocks of Equal Magnitude for Different Price Level Uncertainty

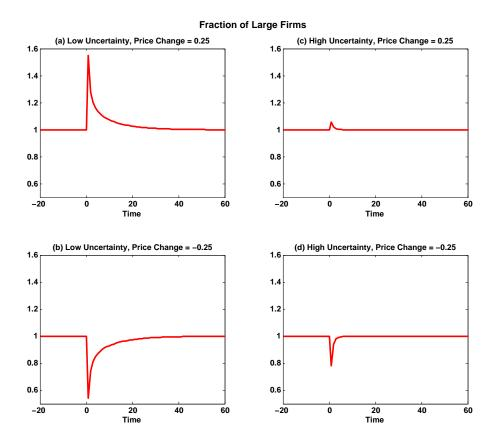


Figure 4: Fraction of Large Firms Over Time After Positive and Negative Price Level Shocks of Equal Magnitude for Different Different Price Level Uncertainty

We now contrast the effects of a positive price level shock when the price level uncertainty is high ($\sigma_p = 1.5$) and low ($\sigma_p = 0.02$). The average firm size of large firms is not affected by the shock independently of the nominal price uncertainty. On the contrary, the response of the average size of small firms does depend on the nominal price uncertainty. In particular, we see that it rises only slightly when the price uncertainty is high. This is because the average size of small firms was initially close to the optimal scale in the economy with high price level uncertainty.

Figure 4 also shows that the fraction of large firms increases after the positive shock when the price uncertainty is low. This is due to the fact that a positive shock relaxes the financial constraints of small firms and, as result, the average size of small firms rises. Contrary to the economy with low price uncertainty, the increase in the number of large firms is small in the economy with high price uncertainty. This stems from the fact that most firms are large and operating close to the optimal scale when the nominal price uncertainty is high.

6.5 Impulse responses for the aggregate economy

Figure 5 presents the dynamics of aggregate capital after a one-time change in the price level when the nominal price uncertainty is low (ie., $\sigma_p = 0.02$) and high ($\sigma_p = 1.5$). It can be seen from Panel (a) that capital increases after a positive price level shock. The maximum increase in capital happens in the same period that the shock occurs and slowly converges to the initial level. Although the shock is temporary, the effect is persistent.

Panel (c) presents the effects of the same increase in the price level on capital accumulation when the price uncertainty is high. Comparing Panels (a) and (c), one can observe that a positive price level shock has a small effect on capital when the price uncertainty is high. This is due to the fact that the degree of indexation is higher in the economy with high price uncertainty and that most firms operate at or close to the optimal input of capital.

Figure 5 suggests that countries with a monetary policy regime that is characterized by a low nominal price uncertainty is more vulnerable than countries with greater price uncertainty to the *same* nominal price shock. However, countries with greater price uncertainty experience on average larger shocks. This leads to the following question: Are economies with low price uncertainty more unstable that economies with high price uncertainty? To answer this question, we conduct a simulation exercise for several

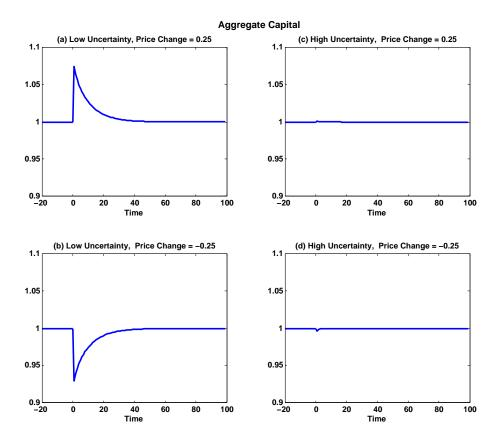


Figure 5: Aggregate Capital Over Time After Positive and Negative Price Level Shocks of Equal Magnitude for Different σ_p

	Standard Deviation	Standard Deviation
	Capital	Output
Price-Level Uncertainty (σ_p)		
$\sigma_p = 0.02$	0.008	0.009
$\sigma_p = 0.20$	0.073	0.082
$\sigma_{p} = 1.50$	0.134	0.147
$\sigma_p = 1.70$	0.120	0.130

Table 3: Volatility of Investment and Output for Different Price Level Uncertainty

economies that differ only in the volatility of the price level, σ_p . Each economy is simulated for 20,000 periods. We report the standard deviation of investment and output in Table 3.

Before discussing the results, it is useful to describe intuitively how the volatility of investment and output changes when σ_p increases. There are two opposing effects of σ_p on the volatility of investment and output. On the one hand, a high σ_p reduces the volatility of investment since the economy is more indexed. On the other, a higher σ_p implies that on average the economy experiences larger price shocks.

Table 3 shows that these two opposing forces lead to a non-monotone relation between the nominal price uncertainty and the volatility of investment and output. For low or moderate values of σ_p , the volatility of investment increases with σ_p . This means that the fact that the economy experiences larger shocks dominates the lower elasticity to each shock (greater indexation). However, for high values of σ_p , the volatility of investment decreases with σ_p , implying that higher indexation more than offsets the increase in the magnitude of the price shocks. Recall from the previous analysis that, in the limit with $\sigma_p = \infty$, the economy is fully indexed and the real economy is muted from nominal price shocks.

6.6 Price-level uncertainty and financial development

In this section we discuss how the interaction between the nominal price uncertainty and the degree of financial development affects the level and the volatility of the real economy. In our model the degree of financial development is captured by the parameter ϕ . A high value of ϕ corresponds to a less developed financial system since firms can gain more from the diversion of resources.

In the previous experiments, ϕ was set to one. In this section we will compare the previous results with an alternative economy where $\phi = 0.5$. We think of the economy with $\phi = 0.5$ as an economy with a 'more developed financial system'. The standard deviations of aggregate capital and output are reported in Table 4.

As expected, investment is lower when financial markets are less developed. This is because when ϕ is high, financial constraints are tighter and, as result, investment is lower on average. We can also see that investment, for a given price level uncertainty (i.e., monetary policy regime), is more volatile in the economy with a less developed financial system.

Table 4: Standard deviation of investment and aggregate investment for different degree of financial development and price-level uncertainty.

More developed	Less developed
	-
•	financial system
$(\phi = 0.50)$	$(\phi = 1.00)$
0.803	0.644
0.006	0.008
0.812	0.658
0.050	0.073
0.984	0.963
0.092	0.134
0.986	0.955
0.085	0.130
	0.006 0.812 0.050 0.984 0.092 0.986

How can we interpret these results? We know that some low income countries experience very high volatility of inflation. As we have seen in Table 2, our model predicts that these countries should have a higher stock of capital (after controlling for the technology level of these countries). At the same time, these countries are also likely to face more severe contractual frictions which, according to our model, induce a lower stock of capital. If the impact of financial development dominates the impact of greater price uncertainty, the model would still predict a lower stock of capital for poorer countries as the data seem to suggest.

7 Conclusion

In this paper we have studied a model with repeated moral hazard where financial contracts are not fully indexed to inflation because, as in Jovanovic & Ueda (1997), the nominal price level is observed with delay.

Nominal indexation is endogenously determined in the model and it is different for different types of firms. In particular, we find that small, more constrained firms are more vulnerable to unexpected inflation, that is, they are constrained to sign contracts with a lower degree of nominal indexation. As a result, the impact of inflation shocks on aggregate investment and output derives predominantly from the response of constrained firms.

Another finding is that the overall degree of nominal indexation increases with price uncertainty. An implication of this is that economies with higher price uncertainty are less vulnerable to a given inflation shock, that is, investment and output respond less. However, this does not imply that these economies display lower overall volatility: even if the response to a given shock is smaller, the economy experiences larger shocks on average.

This paper has important policy implications if price-level uncertainty depends, to some extent, on the monetary policy regime chosen by a country. This is because the economic outcomes under different monetary policy regimes can change when the extent of nominal indexation is endogenous. This may be an important consideration when assessing the relative merits of alternative monetary policy regimes that have different implications for the unpredicted component of price uncertainty.

Appendix

A Proof of Proposition 1

To simplify the proof we make a change of variables in Problem (1). Define $y = k^{\theta}$. After substituting $k = y^{\frac{1}{\theta}}$, the optimization problem becomes:

$$V(q) = \max_{y,g(z,p),h(z,p)} \left\{ -y^{\frac{1}{\theta}} + \delta E \left[zy - g(z,p) + V(h(z,p)) \right] \right\}$$
(19)

subject to

$$E\left[g(z,p) + h(z,p) \mid s\right] \ge E\left[\phi \, zy + g(0,p) + h(0,p) \mid s\right]$$
(20)

$$q = \beta E \Big[g(z, p) + h(z, p) \Big]$$
(21)

$$g(z,p), h(z,p) \ge 0.$$
 (22)

The change of variables is useful because it makes the incentive-compatibility constraint linear in all the decision variables. In this way it is easier to show that this is a well defined concave problem.

We can verify that Problem (19) satisfies the Blackwell conditions for a contraction mapping. Therefore, there is a unique fix point V^* . The mapping preserves concavity. This implies that the fixed point for V^* is concave, although not necessarily strictly concave.

Consider a particular solution $S_1 \equiv \{y_1, g_1(z, p), h_1(z, p)\}$, where the next period consumption and continuation utility are dependent on both z and p. Now consider the alternative solution $S_2 \equiv \{y_2, g_2(z), h_1(z)\}$, where $y_2 = y_1$, $g_2(z) = \int_p g_1(z, p) dF(p), h_2(z) = \int_p h_1(z, p) dF(p)$. In the alternative solution, the next period consumption and continuation utility are contingent only on z, not p.

We can verify that, if S_1 satisfies all the constraints to problem (19), then the constraints are also satisfied by S_2 . Therefore, S_2 is a feasible solution. The next step is to show that S_2 provides higher value than S_1 . This follows directly from the concavity of the value function. Essentially, by choosing S_2 we make the next period utility less volatility and increase EV(h(z, p)). Q.E.D.

B Proof of Proposition 2

In the proof of Proposition 1, we established that the value function is concave (although not strictly). By verifying the condition of Theorem 9.10 in Stokey, Lucas, & Prescott (1989), we can also established that the value function is differentiable.

Consider the incentive-compatibility constraint $E[u(z)|s] \ge \phi E(z|s)y + u(0)$ and the promise-keeping constraint $q = \beta Eu(z)$. The IC constraint can be integrated over p to get $Eu(z) \ge \phi \bar{z}y + u(0)$. Remember that we have made the change of variable $y = k^{\theta}$. Using this condition with the promise-keeping constraint we can write:

$$q = \beta E u(z) \ge \beta \phi \bar{z} y \tag{23}$$

This says that, as q converges to zero, y (and therefore $k = y^{\frac{1}{\theta}}$) also converges to zero. This also implies that the marginal cost of y converges to zero (or equivalently, the marginal productivity of capital converges to infinity). Therefore, starting from a value of q close to zero, by marginally increasing q we can increase the marginal revenue by a large margin, which makes the value of the contract for the investor higher. Therefore the function V(q) is increasing for very low values of q.

Define k as the input of capital for which the expected marginal revenue is equal to the interest rate, that is, $\theta k^{\theta-1} = 1/\delta$. Obviously, the input of capital chosen by the contract will never exceed \bar{k} .

Now consider a very large q, above the level that makes \bar{k} feasible, that is, condition (23) is satisfied. Because the contract will never choose a value of $k > \bar{k}$, further increases in q will not change the input of capital. This implies that V(q) (the value for the investor) decreases proportionally to the increase in q. Therefore, for q above a certain threshold \bar{q} , the value function is linear. The value function being linear for $q > \bar{q}$, it is easy to see from Problem (6) that $c' = u' - \bar{q}$ if $\beta < \delta$. However, if $\beta = \delta$, then there are multiple solutions for c'.

Below the threshold \bar{q} , however, q does constrain k. The strict concavity of the value function derives from the fact that the revenue function is strictly concave. The optimal policy for c' then becomes obvious. Q.E.D.

C Derivation of equations (10) and (11)

Consider the incentive-compatibility constraint

$$u(s) = \phi E(z|s)k^{\theta} + u(0).$$
 (24)

Integrating over s we get $Eu(s) = \phi E\{E(z|s)\}k^{\theta} + u(0)$. Because $E\{E(z|s)\} = \bar{z}$, this can also be written as:

$$Eu(s) = \phi \bar{z}k^{\theta} + u(0).$$
⁽²⁵⁾

Consider now the promise-keeping constraint $q = \beta E u(s)$. Using equation (25), this can be written as:

$$\frac{q}{\beta} = \phi \bar{z} k^{\theta} + u(0).$$
(26)

Using this to eliminate u(0) in (24) we get:

$$u(s) = \phi \Big[E(z \mid s) - \bar{z} \Big] k^{\theta} + \frac{q}{\beta}, \qquad (27)$$

which is equation (10).

The lower bound on total utility $u(s) \ge \underline{u}$ requires $u(0) \ge \underline{u}$. This is because u(s) is increasing in s. From equation (26) we have that $u(0) = q/\beta - \phi \overline{z}k^{\theta}$. Therefore, the condition $u(0) \ge \underline{u}$ can be written as:

$$\frac{q}{\beta} - \phi \bar{z} k^{\theta} \ge \underline{u},\tag{28}$$

which is equation (11).

D Proof of Proposition 4

See Quadrini (2004).

E Proof of Proposition 5

Consider the law of motion for the next period utility (10) which for convenience we rewrite here:

$$u' = \phi \Big[E(z \mid s) - \bar{z} \Big] k^{\theta} + \frac{q}{\beta}$$
⁽²⁹⁾

The effect of the shock is to increase $E(z \mid s)$ for each realization of z. Given the distributional assumptions about z and p, the conditional expectation takes the form:

$$E(z|\tilde{s}) = e^{\frac{\sigma_p^2}{\sigma_z^2 + \sigma_p^2}\mu_z + \frac{\sigma_z^2}{\sigma_z^2 + \sigma_p^2}(\tilde{s} - \mu_p) + \frac{\sigma_z^2 \sigma_p^2}{2(\sigma_z^2 + \sigma_p^2)}}$$

Given a realization of the aggregate log-price \tilde{p} and the idiosyncratic logproductivity \tilde{z} , the firm observes $\tilde{s} = \tilde{z} + \tilde{p}$. We want to compute how a deviation of the log-price from its mean value μ_p affects the conditional expectation of firms. More specifically, we want to compare the case in which the observed revenue is $\tilde{s}_1 = \tilde{z} + \mu_p$ with the case in which the revenue is $\tilde{s}_2 =$ $\tilde{z} + \mu_p + \Delta$. This is done by computing the ratio of conditional expectations $E(z|\tilde{s}_2)/E(z|\tilde{s}_1)$. Using the formula for the conditional expectation written above we get:

$$\frac{E(z|\tilde{s}_2)}{E(z|\tilde{s}_1)} = e^{\frac{\sigma_z^2}{\sigma_z^2 + \sigma_p^2}\Delta}$$

Therefore, the change in the conditional expectation decreases with σ_p . From the law of motion (29) we can then observe that, for each z, the change in next period utility decreases with σ_p . Q.E.D.

F Solution method

The solution is based on the iteration of the unknown function $V_q = \psi(q)$. We create a grid of points for q and guess the value of the function $\psi(q)$ at each grid point. The values outside the grid are joined with step-wide linear functions. The detailed steps are as follows:

- 1. Create a grid for $q \in \{q_1, ..., q_N\}$.
- 2. Guess $V_q^i = \psi(q_i)$, for i = 1, ..., N.
- 3. Solve for k and μ at each grid point of q:
 - (a) Check first for the binding solution:
 - Solve for k using (11).
 - Solve for μ using (12).
 - (b) If the μ from the binding solution is smaller than zero, the solution must be interior. Then solve for the interior solution:

- Set $\mu = 0$.
- Solve for k using (12).
- 4. Given the solutions for k and μ , find $W_{u'}$ using (13). Then update the guess for the function $\psi(q)$ at each grid point using the envelope condition (14).
- 5. Restart from step 3 until convergence in the function $\psi(q)$.

References

- Bullard, J. (1994). How reliable are inflation reports?. Monetary Trends, Federal Reserve Bank of St. Louis, February, 1.
- Clementi, G. & Hopenhayn, H. A. (2006). A theory of financing constraints and firm dynamics. *Quarterly Journal of Economics*, 121(1), 229–65.
- Fudenberg, D. & Tirole, J. (1990). Moral hazard and renegotiation in agency contracts. *Econometrica*, 58(6), 1279–1319.
- Gertler, M. (1992). Financial capacity and output fluctuations in an economy with multiperiod financial relationships. *Review of Economic Studies*, 59(2), 455–72.
- Greene, W. H. (1990). *Econometric Analysis*. MacMillan, New York.
- Jovanovic, B. & Ueda, M. (1997). Contracts and money. *Journal of Political Economy*, 105(4), 700–708.
- Jovanovic, B. (2009). Nominal shocks and long-term contracts. Unpublished Manuscript, Department of Economics, New York University.
- Martin, A. & Monnet, C. (2006). Contracts and money revisited. Berkeley Electronic Press, Topics in Macroeconomics, 6(1).
- Quadrini, V. (2004). Investment and liquidation in renegotiation-proof contracts with moral hazard. Journal of Monetary Economics, 51(4), 713– 751.
- Stokey, N. L., Lucas, R. E., & Prescott, E. C. (1989). Recursive Methods in Economic Dynamics. Harvard University Press, Cambridge, Massachusetts.
- Wang, C. (2000). Renegotiation-proof dynamic contracts with private information. Review of Economic Dynamics, 3(3), 396–422.