

NOTA DI LAVORO

61.2011

Safe vs. Fair: A Formidable Trade-off in Tackling Climate Change

By Massimo Tavoni, Princeton Environmental Institute, Princeton University and Fondazione Eni Enrico Mattei

Shoibal Chakravarty, Princeton Environmental Institute, Princeton University

Robert Socolow, Princeton Environmental Institute, Princeton University

Climate Change and Sustainable Development Series Editor: Carlo Carraro

Safe vs. Fair: A Formidable Trade-off in Tackling Climate Change

By Massimo Tavoni, Princeton Environmental Institute, Princeton University and Fondazione Eni Enrico Mattei Shoibal Chakravarty, Princeton Environmental Institute, Princeton University

Robert Socolow, Princeton Environmental Institute, Princeton University

Summary

Global warming requires a response characterized by forward-looking management of atmospheric carbon and respect for ethical principles. Both safety and fairness must be pursued, and there are severe trade-offs as these are intertwined by the limited headroom for additional atmospheric CO2 emissions. This paper provides a simple numerical mapping at the aggregated level of developed vs. developing countries in which safety and fairness are formulated in terms of cumulative emissions and cumulative per capita emissions respectively. It becomes evident that safety and fairness cannot be achieved simultaneously for strict definitions of both. The paper further posits potential global trading in future cumulative emissions budgets in a world where financial transactions compensate for physical emissions: the safe vs. fair trade-off is less severe but remains formidable. Finally, we explore very large deployments of engineered carbon sinks and show that roughly 1000 GtCO2 of cumulative negative emissions over the century are required to have a significant effect, a remarkable scale of deployment. We also identify the unexplored issue of how such sinks might be treated in sub-global carbon accounting.

Keywords: Climate Policy, Burden Sharing, Negative Emissions

JEL Classification: Q01, Q56

Address for correspondence:

Massimo Tavoni Fondazione Eni Enrico Mattei Corso Magenta 63 20123 Milano Italy E-mail: mtavoni@princeton.edu

The opinions expressed in this paper do not necessarily reflect the position of Fondazione Eni Enrico Mattei

Corso Magenta, 63, 20123 Milano (I), web site: www.feem.it, e-mail: working.papers@feem.it

Safe vs. fair: a formidable trade-off in tackling climate change

Massimo Tavoni, Shoibal Chakravarty, and Robert Socolow¹

Princeton Environmental Institute, Princeton University *July, 2011*

Global warming requires a response characterized by forward-looking management of atmospheric carbon and respect for ethical principles. Both safety and fairness must be pursued, and there are severe trade-offs as these are intertwined by the limited headroom for additional atmospheric CO₂ emissions. This paper provides a simple numerical mapping at the aggregated level of developed vs. developing countries in which safety and fairness are formulated in terms of cumulative emissions and cumulative per capita emissions respectively. It becomes evident that safety and fairness cannot be achieved simultaneously for strict definitions of both. The paper further posits potential global trading in future cumulative emissions budgets in a world where financial transactions compensate for physical emissions: the safe vs. fair tradeoff is less severe but remains formidable. Finally, we explore very large deployment of engineered carbon sinks and show that roughly 1000 GtCO₂ of cumulative negative emissions over the century are required to have a significant effect, a remarkable scale of deployment. We also identify the unexplored issue of how such sinks might be treated in sub-global carbon accounting.

Introduction

Climate change is recognized as one of the most challenging problems that the world faces today. At the same time, only limited progress has been achieved at the national and international level to address it. Nations have found it difficult to manage the atmosphere as a common property resource. They have been unable to distribute responsibilities among themselves for mitigation actions, and they have been reluctant to adopt unilateral policies, which they view as ineffective or even counterproductive. As a result, the stock of greenhouse gases in the atmosphere continues to rise. Since the Kyoto protocol of 1997, the atmospheric concentration of CO_2 alone has increased by about 25 parts per million, to more than 390 ppm. The coming decades will test the world's ability to decide how much needs to be done and who has to do what.

We assume that avoiding dangerous climate change and addressing the issue of responsibility and equity in CO₂ emissions are the two fundamental pillars on which comprehensive climate change legislation will be based (Stern 2009). Henceforth, we refer to these two as "safety" and "fairness". The extent to which

¹ Contacts: mtavoni@princeton.edu, socolow@princeton.edu, shoibalc@princeton.edu

safety and fairness are mutually realizable and can be attained simultaneously will depend on future policies, institutions and technology, as well as the extent to which fossil fuels remain attractive. At the moment, this challenge appears immense (Pacala and Socolow 2004).

Equity and responsibility are repeatedly invoked to convey the obligations of the developed world in terms of mitigation action. Yet, researchers and policy makers discuss these objectives largely without reference to their interactions with the stringency of climate policy. This paper seeks to remedy this omission by demonstrating how fairness in its various guises is intertwined with safety. The strategy adopted is use the same physical concept, "cumulative emissions," to express both fairness and safety. Fairness is explored at the aggregated level of developed vs. developing countries. We focus on CO₂ emissions and ignore emissions of other greenhouse gases and aerosols.² We consider both energy (CAIT 2010) and land-use change emissions (Houghton 2008) .

Cumulative emissions of CO_2 connect to safety through the concept of CO_2 "headroom." Headroom is defined as the difference between the maximum amount of CO_2 in the atmosphere judged to be safe (the "safety cap") and the amount already in the atmosphere. The safety cap can be linked to equilibrium temperature rise, and, consequently, expected damage. Headroom becomes smaller when climate stabilization targets become more stringent. The lower stabilization targets that have been emphasized in the past few years produce less headroom and thereby tighten the entanglement of safety and fairness.

Cumulative emissions connect to fairness when the atmosphere is viewed as a common property resource shared by all humans: In one version of fairness, all individuals have an equal right to CO_2 emissions in the atmosphere. This definition derives from 1) the right to economic growth and a better standard of living, and 2) the strong observed correlation between economic growth and CO_2 emissions. This fairness principle amounts to equating economic well being with cumulative CO_2 emissions. To be sure, this version needs to be supplemented with a decision about which people, past and future, should be included. In this paper we show the consequences quantitatively of specific inclusion rules. We do not explore quantitatively modifications that take into account how efficiency improvements and dematerialization of the economy weaken the connection between CO_2 emissions and standard of living.

Quantifying safety using global cumulative emissions

Our definition of climate safety is parameterized by a target expressed as a maximum rise in the earth's average global surface temperature. Recent work suggests that a relatively well-defined probabilistic linear relationship connects cumulative emissions and the rise in this temperature. Each $1000~\rm GtCO_2$ of cumulative emissions since pre-industrial times (here, year 1850) and extending indefinitely into the future produces, as the central value of the temperature distribution, roughly a half degree Celsius rise

² This assumption allows us to ignore the big uncertainties regarding the measurement of non CO₂ gases and aerosols, and their compensating effects on forcing.

(more precisely, 0.48° C). Moreover, the temperature rise associated with 1000 GtCO_2 of emissions has a 90% probability of being in the interval between 0.27° C and 0.68° C (Solomon et al., 2010).³ In IPCC parlance, values falling in this 90% confidence interval are called "very likely." This linear relationship allows us to use cumulative emissions as a quantitative metric for safety. Because the "very likely" range is quite wide, the desired level of risk aversion for a given temperature target (like "2°C") strongly affects the cumulative emission target⁴.

We consider four global cumulative emissions budgets: 1000, 2000, 3000 and 4000 $GtCO_2$ of "future" cumulative emissions, where the year 2005 divides past from future. Table 1 reports the central value of the temperature distribution and the "very likely" range for these four emission budgets, obtained from the rules above and accounting for the 1800 $GtCO_2$ that was emitted in the atmosphere prior to 2005^5 . Values of temperature increase in Table 1 range from $0.8^{\circ}C$ to $4.0^{\circ}C$. The 1000 $GtCO_2$ is the only budget that achieves the $2^{\circ}C$ signpost with 'very likely' probability.

³ Solomon et al. recommends a multiplicative coefficient 1000 GtC of cumulative emissions per 1.75°C of maximum temperature rise. It also provides a "very likely' range (centered range containing 90% of the distribution), where 1000 GtC of cumulative emissions produce a temperature rise between 1.0°C and to 2.5°C. One GtC contains the same amount of carbon as 11/3 GtCO₂.

⁴ The approach adopted here, moving directly between cumulative emissions and temperatures and thereby finessing concentrations, recognizes that temperature, rather than concentration, ultimately determines the impacts of climate change. Climate models enable the tracking of concentration and temperature trajectories associated with any emissions trajectory and the inclusion of other greenhouse gases. When we use MAGICC, with an emissions trajectory restricted to the 21st century, we find that cumulative CO₂ emissions produce a temperature response in 2100 near the top-5% boundary.

The carbon budgets in Table 1 appear to be more permissive than budgets analyzed with integrated assessment models. Budgets meeting a 450ppm-equivalent concentration target have traditionally been associated with the 2°C objective. The IPCC Representative Concentration Pathway RCP 3-PD(2.6) generated by the IMAGE model (Van Vuuren et. al. 2007), for example, foresees a future cumulative CO2 budget of about 1500GtCO2. (The data are publicly available at http://www.iiasa.ac.at/webapps/tnt/RcpDb/dsd?Action=htmlpage&page=compare.)
The models involved in the EMF22 international scenarios have, on average, only 1100GtCO2 of future cumulative emissions (Clarke et. al 2009). To compare integrated assessment models directly with the models whose outputs produced the simplified assumptions leading to Table 2, however, one must run the integrated assessment models beyond 2100, after which time cumulative emissions will continue to increase and surface temperature will continue to rise, As a result, a direct comparison is not possible. Moreover, all these models feature simplified carbon cycle modules, and each is simplified in its own way.

Future cumulative emissions	Temperature Increase (bottom 5%)	Temperature Increase (central value)	Temperature Increase (top 5%)	Probability of not exceeding 2 ℃
GtCO ₂	$\mathcal C$	\mathcal{C}	\mathcal{C}	%
1000	0.8	1.3	1.9	more than 95%
2000	1.0	1.8	2.5	just above 50%
3000	1.3	2.3	3.3	just below 50%
4000	1.6	2.8	4.0	somewhat above 5%

Table 1: Cumulative CO_2 emissions after 2005 and corresponding maximum-temperature increase above pre-industrial. The central value and top and bottom of the "very likely" range are shown, where "very likely" is the centered 90% interval of the distribution.

The relation between cumulative carbon emission and climate change measured by temperature increase is shown graphically in Figure 1. The twelve entries in Table 1 are shown as dots superimposed on a color-coded scale for global mean temperature change.

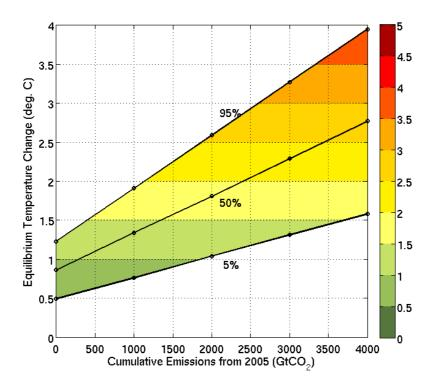


Figure 1: The relationship between cumulative CO_2 emissions and equilibrium temperature rise (color coded, values in Centigrade). The middle line (labeled 50%) is the central value

corresponding to the mean of the probability distribution of temperature rise and the two outer lines correspond to the very likely range (5%--95%).

Quantifying fairness using per capita cumulative emissions

To include "fairness" in this formalism, we now move to a regional analysis at the highly aggregated level of developed versus developing countries, or, in this instance, the two UNFCCC categories of Annex I and Non-Annex I countries in the United Nations Framework Convention on Climate Change⁶. A global future cumulative emissions budget is the fixed sum of Annex I and Non-Annex 1 future cumulative emissions (*A I* and *N-A 1*, respectively). The sum is a simple straight line – the "safety line" in a chart like Figure 2, which plots the Annex I carbon budget on the horizontal axis and the Non Annex I budget on the vertical axis.

Global Future Cumulative Emission Budget = A I + N-A I

The (0,0) point on the plot corresponds to 2005. When one moves along one of the four safety lines up and to the left of the diagram, global emissions remain equal to one of the four selected carbon budgets (1000, 2000, 3000 or 4000 GtCO₂), but emissions from Annex I are replaced by emissions from Non-Annex I. The safety lines intersect the vertical and the horizontal axes at the values reported in the first column of Table 1. With this mapping the reader can consider safety and fairness simultaneously. Once the reader has expressed a preference for a given safety line, the remaining choice is how to distribute the global carbon budget between Annex I and Non-Annex I.

Consider the simple case where the budget of future emissions is distributed according to population. We approximate the regional populations with values close to the United National population projections for 2050: 7.5 billion people in Non-Annex I and 1.5 Billion people for Annex I (UN World Population Prospects: The 2008 Revision). Thus, five-sixths of future emissions are assigned to Non-Annex I; currently Annex I and Non-Annex I emissions are roughly equal. In Figure 2, emissions allocations for this case and our four specific targets appear as four black diamonds that fall on the line with a slope of 5, the population ratio. Note that by constraining *cumulative* emissions, this case gives more priority to equity than "Contraction and Convergence" schemes (Meyer 2000), which require the same per capita emissions for various parts of the world at some particular future date (typically 2050 or 2100). ⁷

The principle of equal per capita emissions is widely invoked, which is why it is at the core of this paper. Applications of per capita rules to climate have been criticized on the grounds that they are not linked to

⁶ The reader is cautioned that the fairness assessment presented here is workable only for a limited set of ways of dividing the world into political units.

⁷ Because the end dates for cumulative emissions are not specified, neither are the end dates for cumulative per capita emissions.

the damages of global warming, for which a better focus would be compensation, not emissions. Moreover, per capita rules embody naïve assumptions about the capacity and willingness of governments to allocate on a per capita basis, rather than to sustain privilege (Posner and Sunstein 2008)⁸. Yet, the equity of rights applied at the national level remains a politically powerful ethical principle.

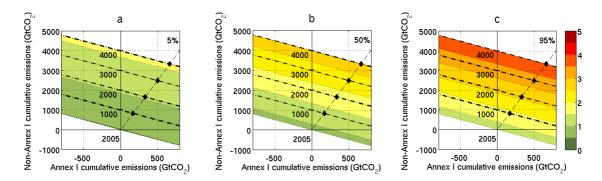


Figure 2: Safety lines for four global cumulative CO_2 emissions targets after 2005 (Gt CO_2). The lines are labeled by the targets – 1000 Gt CO_2 , etc. The temperature rise corresponding to the 5%, 50% and 95% points of the probability distribution are shown in panel a, b and c respectively. The line labeled "2005," beginning at the point (0,0), show Annex I and Non-Annex I shares proportional to population. Note that the scales are distorted such that a line at 45 degrees corresponds to a slope of 5.

Accounting for Historical Emissions

A generalization of the simple example above takes into account historical emissions for the same two regions. We equalize cumulative per capita emissions inclusive of historical emissions beginning at some date. We consider three different start dates: 1850, 1950, and 1990. These choices account, respectively,

⁸ The distinction between fairness to individuals and to nations figures prominently in a previous paper written by the three of us and three co-authors (Chakravarty et al 2009). It provides a framework for calculating the distribution of global emissions across all the world's individuals and identifying low and high emitters in both rich and poor states.

⁹ Many commentators have supported the inclusion of historical emission rights in international climate agreements (Aslam 2002, Agarwal and Narain 1991, Baer et Al. 2000, Sagar 2000, Neumayer 2001, Grasso 2007). Similarly, Several versions of burden-sharing have been recently proposed that involve scoring both past and future national CO₂ emissions and that require equalized per capita emissions (Bode 2004, Pan 2008, Ding et al. 2009, He et al. 2009, Kanitkar et al. 2009, Kanitkar et al. 2010, WBGU 2009, Oberheitmann 2010).

for all historical emissions, for emissions only after the Second World War, and for emissions only after the reference year defined in the Rio Convention of 1992. We use the notation ECPC1850 to refer to an allocation of future emissions based on Equal Cumulative Per Capita emissions beginning in 1850, and similarly for other start times. The simple example shown in Figure 2 becomes an application of ECPC2005, which ignores historical emissions.

The required emissions data are shown in Table 2. Between 1850 and 2005, Annex I countries emitted almost 1000 GtCO_2 to the atmosphere, roughly one-third more than Non-Annex I countries¹⁰. In the final 15 years of that interval, between 1990 and 2005, one fourth of all the global emissions between 1850 and 2005 occurred, and aggregate emissions in the two parts of the world were roughly equal.

.

	World	Annex I	Non-Annex I
1850-2005	1780	990	690
1950-2005	1190	660	530
1990-2005	450	220	230

Table 2: Historical cumulative emissions of CO_2 (through 2005) from the world, Annex I and Non-Annex I (Gt CO_2).

Figure 3 shows the fairness lines consistent with the ECPC principle. Figure 3 has the same coordinates as Figure 2, with future cumulative emissions from Non-Annex 1 vs. Annex-1 as its axes. To understand the lines plotted on Figure 3 algebraically, define *N-A 1H* and *A 1H* as the historical emissions between some start date (say, 1950) and 2005, for Non-Annex 1 and Annex-1, respectively. The ECPC principle becomes:

$$N-A I + N-A IH = 5 (A I + A 1H)$$

We saw in Figure 2 that the line we are now calling ECPC2005, on which the four diamonds fall, is a line through the point (0,0) with a slope of 5 (reflecting the population ratio). The corresponding line associated with one of the earlier start dates is obtained by shifting the starting point of the fairness line from (0,0) to the point in the lower-left quadrant whose coordinates are the negative values that, in

¹⁰ Since 1850, 75% of Annex I emissions have come from energy use and 25% from land-use change. The corresponding figures for Non-Annex I countries are 40% and 60%. One third of the emissions from deforestation in Non-Annex I occurred before 1950; the fact that many Non-Annex I countries were colonies adds an ethical dimension that could be addressed. The ECPC1850 principle, which incorporates the most historical emissions, is often used as a marker by developing countries (e.g., Ding et al. 2009).

magnitude, equal the pair of past emissions shown for the corresponding row in Table 2. For example, for 1950, the starting point is (-660 GtCO_2) . ¹¹

There are 16 intersections in Figure 3, each shown as a black diamond at an intersection of one of the four ECPC fairness lines with one of the four safety lines discussed in the previous section. (The rightmost four points are the same as those highlighted in Figure 2.) Figure 3 also shows the uncertainty range in temperature rise – the color coded background under these points shows the average (labeled 50%) increase in temperature, while the color change in the two bars at the left show the temperatures that span the very likely (5%--95%) range.

The 16 intersections span a large carbon space for trade-off between safety and fairness. Climate safety increases as one moves down-left, fairness increases as one moves up-left, and depth of reach of history increases as one moves up-left. The deeper into history one reaches in one's definition of "historical" fairness, the more difficult it becomes to resolve the fairness-safety conundrum. For example, the left-most point (ECPC1850, 1000GtCO2) is the point where the strongest versions of both safety and fairness are achieved at once: it results in cumulative emissions allocations of -540 GtCO₂ for Annex I (and 1540 GtCO₂ for Non-Annex I); imagining ways to address such large negative emissions is one of the objectives of this paper.

It is instructive to add to Figure 3 a baseline trajectory for future emissions. The three points in red are the Energy Information Agency 'International Energy Outlook 2010' Business as Usual projections for cumulative emissions from Annex I and Non-Annex I regions for 2010, 2020 and 2030. If unabated until 2030, cumulative global emissions nearly cross the first safety line (1000 GtCO₂). Moreover, the trajectory moves rapidly to the right, making it difficult to comply with fairness: for example, by 2020 Annex I countries exhaust their carbon budget in the case of a 2000 GtCO₂ target and an ECPC1990 fairness principle.

The negative values reflect the choice of 2005 as the starting point (0,0) for future cumulative emissions, since past emissions have a negative sign with respect to this point. All values are positive if cumulative emissions are defined to start in 1850.

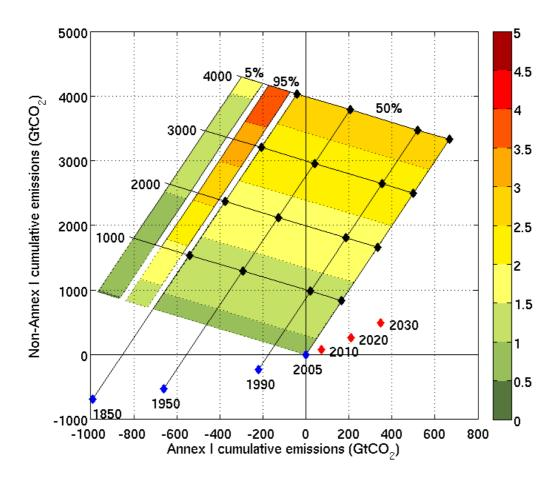


Figure 3: Fairness lines for cumulative CO₂ emissions after 2005 (GtCO₂), for Annex I versus Non-Annex I, under four ECPC schemes. Blue diamonds identify the points corresponding to different starting dates (which label these lines). The 16 black diamonds correspond to intersections of four values of future CO₂ emission budgets with the four fairness lines discussed in the text. For example, the black diamond corresponding to the intersection of the 1990 ECPC line and the 2000 safety line states that the ECPC scheme beginning 1990 for a cumulative emissions target of 2000 GtCO₂ allots future cumulative emissions of 187 GtCO₂ to Annex I and 1813 GtCO₂ to Non-Annex I. The three red diamonds show the EIA's Business as usual projections for cumulative emissions from Annex I and Non-Annex I. The colored coded contour labeled 50% shows the mean temperature rise, the contours labeled 5% and 95% show the very likely temperature range for different cumulative emission targets.

The historical dimension of the ECPC principle addresses responsibility for future damage to some people by the past actions of others — in particular, future damage to people in developing nations caused by the past emissions of people in industrialized countries, mediated by global warming. However, for the redress of such damage to take the form of exactly equating future and past emissions is simplistic. To be sure, as developing countries pass through the early energy-intensive stages of

industrialization in the pursuit of economic growth and a modern lifestyle (Grubb 1995, Shukla 1999), they will need to emit substantial quantities of carbon dioxide. But these countries will confront options that were not available to industrialized countries as they went through the same transitions at an earlier time. Notably, increased energy efficiency has been a steady feature of the past and shows every sign of continuing for the foreseeable future, enabling modern lifestyles to be achieved with less energy expenditure. Moreover, the energy system for most of the past century has become steadily less carbon-intensive, and, to the extent that this trend continues (i.e., that fossil fuel technologies become less economically attractive than low-carbon technologies), fewer carbon emissions will accompany the same economic growth. A more formal analysis would take these trends into account.

In Figure 3, several of the points of intersection to which we are calling attention involve negative emissions from Annex I. Negative emissions have two possible meanings. A later section of this paper explores a world where technologies that actually remove CO_2 from the atmosphere, thereby tackling both safety and fairness, are widely deployed and "count" as negative emissions. But negative emissions can also be understood to be the result of trade in cumulative emissions, where, for example, money is paid by Annex I to Non-Annex I so that Annex I can emit more in the future and Non-Annex I can emit less. These trades produce movement down and to the right along a safety line. For example, the point at the intersection of ECPC1850 and 3000GtCO2, with roughly 200 GtCO2 of negative cumulative emissions from Annex I, could represent actual emissions at the intersection of the same safety curve with ECPC1990, but the purchase of about 550 GtCO2 by Annex I from Non-Annex I.

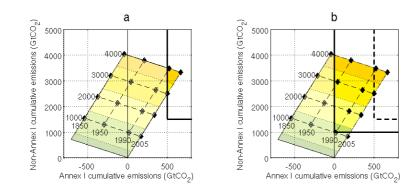
A market in cumulative emissions could increase economic efficiency, to the extent that it takes advantage of low-cost abatement opportunities wherever they occur. In particular, it could also hasten the arrival of low-cost green technology options in the developing world, if it results in an augmentation of the capital investments already expected to occur mostly there.

However, it is not at all obvious that a market in cumulative emissions can become a vehicle for justice (Eckersely 2009, Ott and Sachs, 2002). With today's large disparities in wealth and quality of governance, such a market could lead to early transactions that were regretted later. Clearly, new, very strong institutions would be required. The experience of CDM has already revealed major problems concerning credit verification and quality certification of the projects involved (Wara and Victor 2008). Moreover, there is the issue of scale. CDM, the largest existing offset market and likely to continue in some version for years to come, is far smaller in scale than the trading that is envisioned here. It is hard to conceive of an exchange of many hundreds of GtCO₂, which – as seen in Figure 3 – is needed to move from ECPC2005 to ECPC1850.

Minimum Cumulative Emissions after 2005

In Figures 2 and 3 the origin (where the two axes cross) represents zero further emissions after 2005 for both Annex I and Non-Annex I. But emissions have already occurred since 2005, and further emissions are inevitable even if both Annex I and Non-Annex I climb down from their current emissions rapidly. It is useful to identify lines in the space of these Figures that correspond *to Minimal Cumulative Emissions*

(MCE) after 2005 for Annex I and Non-Annex I. The MCEs of Annex I and Non-Annex I are shown pictorially in Figure 4, Panel a, as a vertical and a horizontal line, respectively, drawn at locations that will be discussed below. The bands between the axes and these lines are forbidden outcomes, unless there is trading in cumulative emissions or (the subject of the next section and Panels b and c of Figure 4) negative-emission technology arrives.



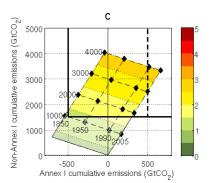


Figure 4: In Panel a, minimum cumulative emissions after 2005 (MCE), shown as a pair of dashed lines, are added to Figure 3; their positions are explained in the text. In Panels b and c, a total of $1000~\rm GtCO_2$ of negative emissions (see next section) are added to Panel a – in two different ways: in Panel b, half are allocated to Annex 1 and half to Non-Annex 1, while all are allocated to Non-Annex 1 in Panel c. The color coded background shows "average" equilibrium temperature rise (the 50% case). See Figure 3 for the corresponding color coded bands for the two bounds of "very likely" range.

Many considerations should be accounted for in determining the positions of the MCE lines of Figure 4, Panel a. First, consider minimum *global* cumulative emissions. One must include the 150 GtCO₂ of global emissions from fossil fuels and deforestation over the past five years (for Annex I and Non-Annex I, approximately 75 GtCO₂ each). Also, one must allow for societal inertia, which will constrain emissions reduction over the next few decades. Even with great effort, the world cannot reduce its future emissions to zero instantly. Mitigation over the next few decades will be dominated by available technology options (Pacala and Socolow 2004) and will be achieved in sectors of the economy that are known to resist change. The fossil fuel system now providing 85% of the world's primary energy will not be replaced suddenly. For example, it has been estimated that roughly 500 GtCO₂ will be emitted globally by the currently existing energy infrastructure over its lifetime (Davis et. al 2010).

A rough estimate of minimal future global cumulative emissions from 2005 through 2100 is provided by considering twelve energy-economy-climate models that have been evaluated in an international model-comparison exercise, EMF22 (Clarke et. al 2009). For each model, a lower bound was produced for global cumulative emissions, consistent with achieving various climate stabilization targets under alternative policy architectures and assumptions about mitigation technologies and socio-economics pathways¹². Averaging over the twelve models, minimum global cumulative emissions are 1700 GtCO₂ (2500 GtCO₂-eq when counting also non-CO2 gases¹³). For simplicity we set minimum cumulative global emissions after 2005 at 2000 GtCO₂.

As for the separate lower bounds for Annex 1 and Non-Annex 1, in Figure 4, Panel a, we assign 500 to Annex I¹⁴ and 1500 to Non-Annex 1¹⁵. This allocation is intended to take into account the difficulty Non-Annex I can expect to face in the short term, given the high value of fossil fuels for development at this time.

Figure 4, Panel a, reveals that only two of the 16 safe-fair points are beyond the forbidden zone, and one more is on the boundary. Trading in cumulative emissions can move all the points on the safety lines for

¹² The publicly available EMF22 data set provides information on emissions for all Kyoto gases, land-use emissions, and CO₂ removal from the atmosphere as a result of bioenergy with CCS (BECS) and of afforestation – two of the so-called "negative emission" technologies (see next section). In order to compute emissions *gross* of CO₂ removal, we estimate the effect of BECS using an average coefficient of 2.5GtC/100EJ (Azar et. al. 2010) and also correct for afforestation.

¹³ For each model, we compute the minimum cumulative global emissions (2005-2100) across the various scenarios. This procedure could somewhat overestimate the lowest carbon budget attainable by each model since only a subset of climate stabilization targets was explored (450eq, 550eq, 650eq). Yet, the most stringent one (450e) is very demanding, thus producing a quite low bound.

¹⁴ This estimate of the MCE for Annex I can be understood as follows: 1) One starts with the 75 GtCO2 emitted over the past five years. 2) One takes seriously the goals enunciated recently by many Annex I governments that require approximately a linear descent to an 80% emission reduction relative to 2010 values by 2050, thereby averaging 9 GtCO₂/yr over 40 years and adding another 360 GtCO₂ to cumulative emissions. The emissions rate for Annex I in 2050, 3 GtCO₂/yr, is 2 tCO₂/capita. 3) One further assumes that emissions fall (linearly) by another factor of two in the second half century to 1.5 GtCO₂/yr (1 tCO₂/capita), contributing another 112.5 GtCO₂. Rounding off, the sum of these three contributions results in an MCE for Annex I of about 500 GtCO₂.

¹⁵ This estimate of the MCE for Non-Annex I can be understood as follows: 1) One starts with the 75 GtCO2 emitted over the past five years. 2) One assumes an emissions trajectory from 2010 to 2050 that allows for growth in fossil fuel emissions before a decline sets in. Non-Annex I emissions rise linearly from 15 GtCO2 in 2010 to 20 GtCO2 in 2030 and then decline linearly to return in 2050 of 15 GtCO2, or 2 tCO2 per capita, the same value per capita in that year as for Annex I. 3) One assumes a subsequent linear decline from 2050 to 2100 along a path with the same per capita values as for Annex I, thereby falling to 7.5 GtCO2 in 2100, adding another 562.5 GtCO2. Rounding off the sum, upward, results in an MCE for Non-Annex I of roughly 1500 GtCO2.

4000 and 3000 GtCO₂ into the allowed region and it can move all the points on the safety line at 2000 GtCO₂ approximately to the corner where the two MCE lines intersect. But even with unlimited trading the points on the 1000 GtCO₂ safety line cannot be brought into the feasibility space, meaning that the most stringent of our four stabilization targets remains out of reach. In short, resolving the safety-fairness conundrum is more difficult for more ambitious targets than for less ambitious ones. It is hardly surprising that the trend towards stricter targets has lead to more alarm about the potential to achieve fairness.

Negative Emissions via Technology

The pursuit of the twin goals of safety and fairness would benefit from new technologies that enable moving down and left in Figures 2, 3 and 4 in this paper. Such technologies include not only those that provide very low emissions but also those that remove CO_2 from the atmosphere. Other words for CO_2 removal technologies are negative-emission technologies and engineered CO_2 sinks. They require manipulation of the global carbon cycle – for example, the deliberate transfer of CO_2 from the atmosphere to plants, soil, ocean, or deep underground in porous rock formations.

Among the proposed technological approaches are 1) biological sequestration of carbon in forests and soils, 2) CO₂ capture while processing biomass for power and fuels, followed by CO₂ sequestration below ground, 3) biological CO₂ removal from the atmosphere at the ocean surface (e.g., using plankton), and 4) direct air capture of CO₂ using chemical absorbers. There is no assurance that technologies of this kind can be deployed in this century at the scale required, nor that the concomitant, nearly complete decarbonization of the economy can be achieved. Costs are key and hard to predict, since none of these technologies has been commercialized. There are also major uncertainties regarding the effectiveness, costs, and environmental impacts of CO₂ removal technologies (The Royal Society 2009; American Physical Society 2011).

The figures in this paper suggest that a useful scale for "globally significant" removal of CO₂ from the atmosphere is the removal of 1000 GtCO₂. In Figure 4, Panels b and c, we consider two arbitrary assignments of 1000 GtCO₂ of negative emissions. In Panel b the shares are equal: 500 GtCO₂ to Annex I and 500 GtCO₂ to Non-Annex I. By contrast, in Panel c all negative emissions are assigned to Annex 1. The 500:500 allowance exactly compensates Annex I for its minimum cumulative emissions, bringing the vertical MCE line back to the vertical axis and resulting in eight safe-fair pairs becoming "allowed"-- all those with positive net cumulative emission allowances for Annex I. (Two 1000 GtCO₂ points are excluded -- just barely.) The alternative allowance, which assigns industrialized countries the whole carbon dioxide removal program, produces twelve safe-fair pairs (there are four more allowed points in Panel c than in Panel b), largely because that allocation scheme assigns the effort to a smaller share of population.

How to assign any specific negative emissions undertaking to any specific country, or even to Annex I vs. Non-Annex I, is not at all clear. Should the allocation depend on who pays or where the program is

hosted, for example? At present, deforestation and afforestation are credited in carbon accounting to the country whose land is affected. However, another accounting scheme is under development, as financial transfers from industrialized countries to developing countries are considered that would fund carbon-motivated forest management in developing countries while crediting emissions reductions to industrialized countries. As for CO₂ removal efforts that occur within the global commons rather than within national boundaries, such as CO₂ transfer from the atmosphere to the ocean, it would seem that only an allocation based on who pays could make sense.

The sequestration of $1000 \, \text{GtCO}_2$ from the atmosphere would require huge investments and innovation. In many versions, associated land or ocean impacts would be central concerns. The $1000 \, \text{GtCO}_2$ absorption task, if assigned to the second half of this century, translates into a removal rate of $20 \, \text{GtCO}_2$ per year, which is two-thirds of the emissions rate today¹⁶.

Conclusions

In this paper we have provided a framework for thinking quantitatively about the trade-off between climate safety and fairness. Both matter, since goal setting and equity are intertwined in international climate change negotiations (Heyward 2007, den Elzen and Hohne, 2008, Ding et al. 2010). We associate levels of safety with cumulative global emissions. The starting point of our fairness principle is a view of the atmosphere as a common-property resource belonging equally to everyone in the world. The result is that an extra five tons of CO₂ of emissions are allowed in Non-Annex I for each extra ton of CO₂ emissions allowed in Annex I. This definition can also be extended back into the past, thereby combining the concepts of a right to emit and historical responsibility. This is in line with some recent analyses and policy proposals, but it is hardly unique. Many alternative definitions of fairness can be devised, expressing many alternative formulations of global justice and its application to climate change (Bodanski 2004).

We have introduced a few simple concepts, along with rough estimates of their magnitudes, to promote quantitative discussion. Minimum Cumulative Emissions (MCE) capture the reality of long-lived energy infrastructure, current emissions-reduction commitments, and the lead long times required to develop alternatives to replace the current fossil-energy infrastructure. We estimate global Minimum Cumulative Emissions (MCE) at 2000 GtCO₂ and find that these emissions (in the absence of the deployment of negative emissions technology) already limit the chance of avoiding a 2°C temperature rise to just above 50% (see Table 1). When we further assign these 2000 GtCO₂ of global emissions so that 500 GtCO₂ go to Annex I and 1500 GtCO₂ go to Non-Annex I, and restrict our attention to the 2000 GtCO₂ safety line, none of our four fairness conditions is satisfied (see Figure 4). For this case even ECPC2005 (which ignores all emissions prior to 2005 and is the most limited of the four visions of fairness) is inconsistent with an

16 Note that, in general, removal of 1 tCO₂ from the atmosphere does not result in exactly one ton of reduction in atmospheric CO₂, because it will be accompanied by adjustments in the oceans and vegetation to a changed atmospheric concentration. At the ocean surface, dissolved CO₂ will be transferred to the atmosphere, undoing some of the removal; other effects (deep ocean currents, forest responses) are more difficult to predict.

MCE for Annex 1 of 500 $GtCO_2$, since it allows Annex 1 only one-sixth of future emissions, or 330 $GtCO_2$ in this case. To realize even ECPC2005, 170 $GtCO_2$ of Non-Annex I cumulative emissions would need to be purchased by Annex I.

Invoking the possibility of realizing 1000 GtCO₂ of negative emissions and changing no other assumptions, the chance of avoiding a 2°C temperature rise exceeds 95%. A larger fraction of the targets are accessible and stricter ECPC rules are allowed under this technology scenario, though the exact consequences for fairness depend on how negative emissions are assigned. However, achieving 1000 GtCO₂ of negative emissions via engineered sinks will require a combination of monumental investment and extraordinary innovation. At present there is no reason to expect cheap, environmentally attractive, and scalable versions of these technologies to make a timely entrance into the space of options. As a consequence, counting on these technologies to provide the path to the simultaneous realization of safety and fairness is unwise.

Our mapping also considers future cumulative global emissions that exceed 2000 $GtCO_2$, specifically 3000 and 4000 $GtCO_2$. Higher emissions, of course, push the world into less safe territory. Figure 4, Panel a, confirms that, when no historical emissions are counted (ECPC2005), the 500-2500 split of 3000 $GtCO_2$ of global emissions allocates to Annex 1 exactly its estimated minimal cumulative emissions. Stronger fairness conditions are only realizable with trading – as much as 700 $GtCO_2$ of exchange for "full" historical responsibility (ECPC1850).

The recent trend towards stricter targets (more "safety"), associated with further developments in climate science and the rapid rise in global emissions in the recent past, has yet not taken cognizance of its impacts on various criteria of fairness. Our paper shows quantitatively, however, just how difficult meeting both objectives actually is, when a narrow definition of fairness in terms of equal per capita shares of global emissions is reconciled with stringent climate stabilization targets. Adding historical responsibility to the definition of fairness makes the reconciliation even more difficult – substantially more difficult. And all targets become harder to meet if emissions continue unabated for another 10 or 20 years. The challenges for both developed and developing countries, in this calculus, are immense.

We wish again to alert the reader to the shortcomings of a definition of fairness in terms of per capita access to the atmosphere for individual emissions. Associating equity with the right to emit CO₂ inadequately captures the more critical right of everyone to seek and achieve a higher standard of living. Once climate change is seriously addressed, priority will be given to reducing the CO₂ emissions associated with any given level of human welfare. Throughout the future global economy, less energy will be required to achieve the same amenity (mobility or comfort, for example) and lower carbon emissions will accompany the same energy expenditures. Such trends will not eliminate the difficult trade-offs between safety and equity, but they will weaken them.

The formalism presented here for dealing with historical emissions equates CO_2 emissions entitlements at all times – a convenient first step whose principal virtue is simplicity. Especially important for the further development of our approach would be a more sophisticated accounting for the steady lowering through time of the CO_2 emissions required for the satisfaction of human needs. We strongly encourage

an exploration of alternative conceptualizations of the historical dimensions of equity that take the evolution of relevant features the global economy into account.

To summarize, our investigation shows the interplay of safety and fairness under different assumptions about historical emissions, trading in cumulative emissions, residual emissions, and negative emissions. It is meant to provide an instructive tool to treat safety and fairness simultaneously when exploring the problem of international burden-sharing. The Figures in our paper provide a reality check on the reader's preferences regarding safety and fairness. Our intention is to encourage iteration over such preferences.

References

Agarwal. Anil, and S. Narain (1991), "Global Warming in an Unequal World: A Case of Environmental Colonialism," Centre for Science and Environment (New Delhi, India).

American Physical Society (2011) *Direct Air Capture of CO₂ with Chemicals*. Available at http://www.aps.org/policy/reports/popa-reports/loader.cfm?csModule=security/getfile&PageID=244407

Aslam AM (2002) "Equal per capita entitlements: a key to global participation on climate change?" In: Baumert KA, Blanchard O, Llosa S, and Perkaus J (eds) *Building on the Kyoto Protocol: Options for Protecting the Climate*, World Resources Institute, Washington

Azar, Christian, Kristian Lindgren, Michael Obersteiner, Keywan Riahi, Detlef P. van Vuuren, K. Michel G. J. den Elzen, Kenneth Möllersten, and Eric D. Larson (2010) "The feasibility of low CO2 concentration targets and the role of bio-energy with carbon capture and storage (BECCS)" *Climatic Change*, 100:195-202

Baer, P., John Harte, Barbara Haya, Antonia V. Herzog, John Holdren, Nathan E. Hultman, Daniel M. Kammen, Richard B. Norgaard, and Leigh Raymond (2000) "Equity and Greenhouse Gas Responsibility" *Science* 289 (5488), 2287

Bodansky, Daniel (2004) "International Climate Efforts Beyond 2012: A Survey of Approaches," prepared for the Pew Center on Global Climate Change

Bode, Sven (2004) "Equal Emissions per Capita over Time – A Proposal to Combine Responsibility and Equity of Rights," *European Environment*, Volume 14 Issue 5, Pages 300 – 316

CAIT (2010), Climate Analysis Indicators Tool (CAIT) (Washington, DC: World Resources Institute, 2010). Available at http://cait.wri.org.

Chakravarty, S., A. Chikkatur, H. deConinck, S. Pacala, R. Socolow, and M. Tavoni (2009) "Sharing Global CO₂ Emission Reductions Among One Billion High Emitters", *Proceedings of National Academy of Science*, vol. 106 no. 29 11884-11888.

Clarke, L.E., J.A.Edmonds, V.Krey, R.G.Richels, S.Rose, and M.Tavoni (2009), "International Climate Policy Architectures: Overview of the EMF22 International Scenarios," *Energy Economics*, 31 S64–S81

Davis, S., K. Caldeira, and H. Matthews (2010) "Future CO2 Emissions and Climate Change from Existing Energy Infrastructure," *Science* 329 (5997), 1330. [DOI: 10.1126/science.1188566]

Ding Z.L., Duan X.N., Ge Q.S., et al. (2009) "Control of atmospheric CO₂ concentrations by 2050: A calculation on the emission rights of different countries". *Sci China Ser D-Earth Sci*, 2009, 52(10): 1447-1469

Ding Z.L., Duan X.N., Ge Q.S, and Zhang Z.Q. (2010) "On the major proposals for carbon emission reduction and some related issues", *Sci China Ser D-Earth Sci*, 2010, 53(2): 159-172

Eckersley, Robyn (2009) "Just Carbon Trading?", in *Climate Change and Social Justice*, edited by Jeremy Moss, Melbourne University Press

den Elzen, M. and N. Hohne (2008) "Reductions of greenhouse gas emissions in Annex I and non-Annex I countries for meeting concentration stabilisation targets," *Climatic Change* (2008) 91:249–274

Grasso, Marco (2007) "A normative ethical framework in climate change" Climatic Change 81:223-246

Grubb M (1995) "Seeking fair weather: ethics and the international debate on climate change". *Int Aff* 71 (3):463–496

He J., Chen W., Teng F., and Liu B. (2009) "Long-term climate change mitigation target and carbon permit allocation," Adv. Clim. Change Res., 2009, 5 (Suppl.): 78-85

Heyward, Madeleine (2007) "Equity and international climate change negotiations: a matter of perspective" *Climate Policy* 7: 518–534

Houghton, R.A. (2008), "Carbon Flux to the Atmosphere from Land-Use Changes: 1850-2005". In *TRENDS: A Compendium of Data on Global Change*. Carbon Dioxide Information Analysis Center, Oak Ridge National Laboratory, U.S. Department of Energy, Oak Ridge, Tenn., U.S.A. http://cdiac.ornl.gov/trends/landuse/houghton/houghton.html

Intergovernmental Panel on Climate Change (2005) *Carbon Dioxide Capture and Storage*, Cambridge University Press, UK. pp 431.

Kanitkar, T., T. Jayaraman, M. DSouza, P. Purkayastha, D. Raghunandan, and R. Talwar (2009) "How Much 'Carbon Space' Do We Have? Physical Constraints on India's Climate Policy and Its Implications," *Economic and Political Weekly*, Vol. 44, No. 41 and 42, October 10 - October 23, 2009.

Kanitkar, T., T. Jayaraman, M. D'Souza, M. Sanwal, P. Purkayastha, R. Talwar, and D. Raghunandan (2010) Discussion paper in conference on "Global Carbon Budgets and Burden Sharing in Mitigation Actions," Tata Institute of Social Sciences, Mumbai, 28-29 June 2010. http://moef.nic.in/downloads/public-information/tiss-conference-cc-2010.pdf.

Meyer, Aubrey (2000) Contraction & Convergence. Green Book Ltd, Dartington.

Muller, Benito (2001b) "Varieties of distributive justice in climate change". Clim Change 48:273–288.

Neumayer, E. (2000). "In defence of historical accountability for greenhouse gas emissions." *Ecological Economics*, 33, 185–192.

Ott, Hermann E. and Wolfgang Sachs (2002) "The Ethics of International Emissions Trading", in *Ethics, Equity, and International Negotiations on Climate Change* 159-68 (Luiz Pinguelli-Rosa and Mohan Munasinghe eds. 2002)

Oberheitmann, A. (2010) "A new post-Kyoto climate regime based on per-capita cumulative CO₂-emission rights—rationale, architecture and quantitative assessment of the implication for the CO2," *Mitigation and Adaptation Strategies for Global Change*, Springer, vol. 15(2), pages 137-168, February.

Pacala, S. and R. Socolow (2004). "Stabilization Wedges: Solving the Climate Problem for the Next 50 Years with Current Technologies," *Science* 305, 968-972 (2004)

Pan Jiahua (2008) "Carbon Budget for Basic Needs Satisfaction: implications for international equity and Sustainability." World Economics and Politics, 2008 (1): 35-42

Posner, Eric A. and Cass R. Sunstein (2008) "Justice and Climate Change." Discussion Paper 08-04, Harvard Project on International Climate Agreements, Belfer Center for Science and International Affairs, Harvard Kennedy School, September 2008.

Royal Society (2009) *Geoengineering the Climate: Science, Governance and Uncertainty*, http://royalsociety.org/geoengineeringclimate/

Sagar, A. D. (2000) "Wealth, Responsibility, and Equity: Exploring an Allocation Framework for Global GHG Emissions", 45 *Climatic Change* 511 (2000)

Stern N. (2009) "Key Elements of a Global Deal on Climate Change", London School of Economics and Political Science, London, UK.

Shukla PR (1999) "Justice, equity and efficiency in climate change: a developing country perspective". In: Toth F. (ed) Fair Weather? Equity Concerns in Climate Change. Earthscan, London

Solomon, S. et al. (2010) Stabilization Targets for Atmospheric Greenhouse Gas Concentrations, National Academies Press.

Tavoni, M., and R. Tol (2010) "Counting only the hits? The risk of underestimating the costs of stringent climate policy", *Climatic Change* 2010, **100**:769–778

van Vuuren, D., M. den Elzen, P. Lucas, B. Eickhout, B. Strengers, B. van Ruijven, S. Wonink, and R. van Houdt (2007) "Stabilizing greenhouse gas concentrations at low levels: an assessment of reduction strategies and costs," *Climatic Change*, doi:10.1007/s/10584-006-9172-9.

van Vuuren, D., J. van Vliet, and E. Stehfest (2009) "Future bio-energy potential under various natural constraints," *Energy Policy* 37 (2009), 4220–4230

WBGU (German Advisory Council on Global Change) (2009) "Solving the climate dilemma: The budget approach," http://www.wbgu.de/wbgu_sn2009_en.pdf

Wara, M.W. and D.G. Victor (2008) "A realistic policy on international carbon offsets," Program on Energy and Sustainable Development, Stanford University, Working paper no. 74.

Wise, Marshall, Katherine Calvin, Allison Thomson, Leon Clarke, Benjamin Bond-Lamberty, Ronald Sands, Steven J. Smith, Anthony Janetos, and James Edmonds (2009) "Implications of limiting CO_2 concentrations for land use and energy," *Science* 29 May 2009: Vol. 324. no. 5931, pp. 1183 – 1186.

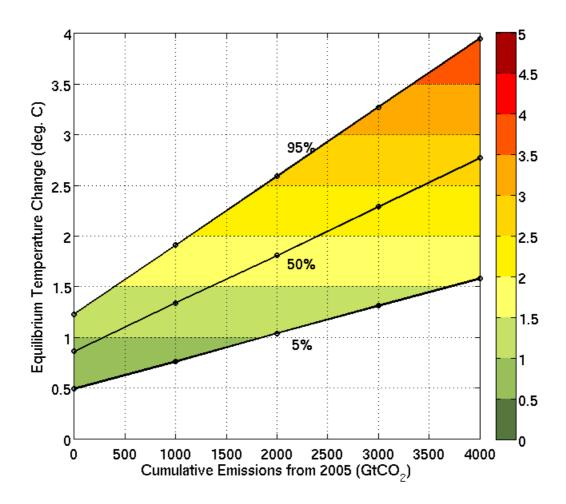
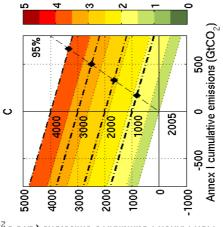
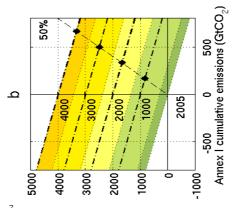


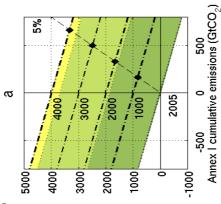
Figure 1



Non-Annex I cumulative emissions (GtCO $_{\mathbb{Z}}$)



Non-Annex I cumulative emissions (GtCO $_{\mathbb{S}}$)



Non-Annex I cumulative emissions (GtCO₂)

Figure 2

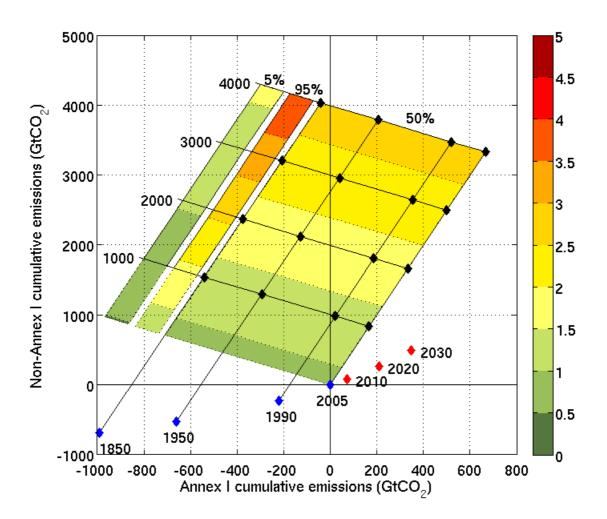
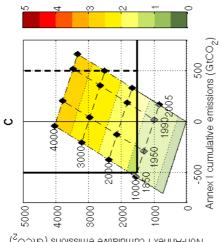
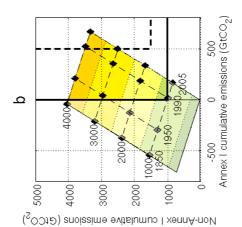


Figure 3



Mon-Annex I cumulative emissions (GtCO $_{\rm Z})$



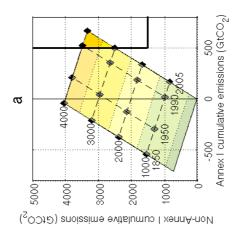


Figure 4

NOTE DI LAVORO DELLA FONDAZIONE ENI ENRICO MATTEI

Fondazione Eni Enrico Mattei Working Paper Series

Our Note di Lavoro are available on the Internet at the following addresses:

http://www.feem.it/getpage.aspx?id=73&sez=Publications&padre=20&tab=1
http://papers.ssrn.com/sol3/JELJOUR_Results.cfm?form_name=journalbrowse&journal_id=266659
http://ideas.repec.org/s/fem/femwpa.html
http://www.econis.eu/LNG=EN/FAM?PPN=505954494
http://ageconsearch.umn.edu/handle/35978
http://www.bepress.com/feem/

NOTE DI LAVORO PUBLISHED IN 2011

Sp. 2.2011 Alexander Golub, Daiju Narita and Matthias G.W. Schmidt: Uncertainty in Integrated Assessment Models of Climate Change, Etherative Analytical Approaches	SD	1.2011	Anna Alberini, Will Gans and Daniel Velez-Lopez: Residential Consumption of Gas and Electricity in the U.S.: The Role of Prices and Income
SD 3.2010 Reyer Gerlagh and Nicole A. Mathys: Energy Abundance, Trade and Industry Location SD 4.2010 Melania Michett and Renato Nunes Rosa: Afforestation and Timber Management Compliance Strategies Climate Policy. A Computable General Equilibrium Analysis	SD	2.2011	Alexander Golub, Daiju Narita and Matthias G.W. Schmidt: <u>Uncertainty in Integrated Assessment Models of</u>
Melania Michetti and Renato Nunes Rosa: Afforestation and Timber Management Compliance Strategies Climate Policy. A Computable General Equilibrium Analysis SD 5.2011	SD	3 2010	
Climate Policy. A Computable General Equilibrium Analysis			
Clean Technologies	30	4.2010	
Sergio Mariotti, Marco Mutinelli, Marcella Nicolini and Lucia Piscitello: Productivity Spillovers from Foreign MNEs on Domestic Manufacturing Eirms: Is Co-location Always a Plus?	SD	5.2011	Hassan Benchekroun and Amrita Ray Chaudhuri: "The Voracity Effect" and Climate Change: The Impact of
GC 9.2011 Bin Dong and Benno Torgler: Democracy, Property Rights, Income Equality, and Corruption SD 9.2011 Bin Dong and Benno Torgler: Corruption and Social Interaction: Evidence from China SD 11.2011 Elisa Lanzi, Elena Verdolini and Ivan Hašôlic: Efficiency, Improving Fossil Fuel Technologies for Electrici Generation: Data Selection and Trends SED 11.2011 Stergios Athanassoglou: Efficient Random Assignment under a Combination of Ordinal and Cardin Information on Preferences SD 12.2011 Robin Cross, Andrew J. Plantinga and Robert N. Stavins: The Value of Terroir: Hedonic Estimation. Vineyard Sale Prices SD 13.2011 Charles F. Mason and Andrew J. Plantinga: Contracting for Impure Public Goods: Carbon Offsets and Additionality. SD 14.2011 Alain Ayong Le Kama, Aude Pommeret and Fabien Prieur: Optimal Emission Policy under the Risk. Inverseible Pollution SD 15.2011 Philippe Quirion, Julie Rozenberg, Olivier Sassi and Adrien Vogt-Schilb: How CO2 Capture and Storage Carlo Carraro and Emanuele Massetti: Energy and Climate Change in China SD 17.2011 Zhong/kiang Zhang: Effective Environmental Protection in the Context of Government Decentralization SD 18.2011 Stergios Athanassoglou and Anastasios Sepapadesa: Pollution Control: When, and How, to be Precautious SD 19.2011 Jürate Jaraite and Corrado Di Maria: Efficiency, Productivity and Environmental Policy. A Case Study. Power Generation in the Elisa China Carlo Carraro and Internationalization SD 21.2011 Giulio Cainelli, Massimiliano Mozzanti and Sandro Montresor: Environmental Innovations, Local Networi and Internationalization SD 21.2011 Giora Mondello: Hazardous Activities and Civil Strict Liability: The Regulator's Dilemma Haiyan Xu and ZhongXiang Zhang: ATrend Deduction Model of Fluctuating Oil Prices An Alternative Perspective Emanuele Massetti: A Tale of Two Countries: Emissions Scenarios for China and India Xavier Pautrel: Abatement Technology and the Environment-Growth Neaus with Education Dionysis Latinopoulos and Effichios Sarzetakis: Optimal Exploitation of G	IM	6.2011	Sergio Mariotti, Marco Mutinelli, Marcella Nicolini and Lucia Piscitello: <u>Productivity Spillovers from Foreign</u>
SD 10.2011 Bin Dong and Benno Torgler: Corruption and Social Interaction: Evidence from China	GC	7.2011	Marco Percoco: The Fight Against Geography: Malaria and Economic Development in Italian Regions
SD 10.2011 Elisa Lanzi, Elena Verdolini and Ivan Haščič: Efficiency Improving Fossil Fuel Technologies for Electrici Generation: Data Selection and Trends	GC	8.2011	Bin Dong and Benno Torgler: <u>Democracy, Property Rights, Income Equality, and Corruption</u>
SD 11.2011 Stergios Athanassoglou: Efficient Random Assignment under a Combination of Ordinal and Cardin Information on Preferences	GC	9.2011	Bin Dong and Benno Torgler: Corruption and Social Interaction: Evidence from China
SD 11.2011 Stergios Athanassoglou: Efficient Random Assignment under a Combination of Ordinal and Cardin Information on Preferences Robin Cross, Andrew J. Plantinga and Robert N. Stavins: The Value of Terroir: Hedonic Estimation Vineyard Sale Prices SD 13.2011 Charles F. Mason and Andrew J. Plantinga: Contracting for Impure Public Goods: Carbon Offsets are Additionality Alain Ayong Le Kama, Aude Pommeret and Fabien Prieur: Optimal Emission Policy under the Risk Interversible Pollution Philippe Quirion, Julie Rozenberg, Olivier Sassi and Adrien Vogt-Schilb: How CO2 Capture and Storage Cambridge Carlo Carraro and Emanuele Massetti: Energy and Climate Change in China SD 17.2011 Stergios Athanassoglou and Anastasios Xepapadeas: Pollution Control: When, and How, to be Precautious SD 19.2011 Stergios Athanassoglou and Anastasios Xepapadeas: Pollution Control: When, and How, to be Precautious SD 20.2011 Grard Mondello: Hazardous Activities and Civil Strict Liability: The Regulator's Dilemma Haiyan Xu and ZhongXiang Zhang: ATrend Deduction Model of Fluctuating Oil Prices Athanasios Lapatinas, Anastasia Litina and Efficiency Productivity and Environmental Policy Acase Study Power Generation in the EU SD 23.2011 Athanasios Lapatinas, Anastasia Litina and Efficiency So Sartzetakis: Corruption and Invironmental Polic An Alternative Perspective SD 24.2011 Emanuele Massetti: ATale of Two Countries: Emissions Scenarios for China and India An Alternative Perspective SD 25.2011 Xavier Pautrel: Abatement Technology and the Environment-Growth Nexus with Education Dionysis Latinopoulos and Efficibios Sartzetakis: Optimal Exploitation of Groundwater and the Potential fa Tradable Permit System in Irrigated Agriculture SD 29.2011 Stergios Athanassoglou, Glenn Sheriff, Tobias Siegfried and Woonghee Tim Huh: Optimal Mechanisms fi Heterogeneous Multi-cell Aquifers Stergios Athanassoglou, Glenn Sheriff, Tobias Siegfried and Woonghee Tim Huh: Optimal Mechani	SD	10.2011	Elisa Lanzi, Elena Verdolini and Ivan HašČiČ: Efficiency Improving Fossil Fuel Technologies for Electricity
Robin Cross, Andrew J. Plantinga and Robert N. Stavins: The Value of Terroir: Hedonic Estimation Vineyard Sale Prices	SD	11.2011	Stergios Athanassoglou: Efficient Random Assignment under a Combination of Ordinal and Cardinal
SD 13.2011 Charles F. Mason and Andrew J. Plantinga: Contracting for Impure Public Goods: Carbon Offsets ar Additionality SD 14.2011 Alain Ayong Le Kama, Aude Pommeret and Fabien Prieur: Optimal Emission Policy under the Risk Irreversible Pollution SD 15.2011 Philippe Quirion, Julie Rozenberg, Olivier Sassi and Adrien Vogt-Schilb: How CO2 Capture and Storage Ca Mitigate Carbon Leakage SD 16.2011 Carlo Carraro and Emanuele Massetti: Energy and Climate Change in China SD 17.2011 Storagica Athanassoglou and Anastasios Xepapadeas: Pollution Control: When, and How, to be Precautious SD 19.2011 Stergios Athanassoglou and Anastasios Xepapadeas: Pollution Control: When, and How, to be Precautious SD 19.2011 Jürate Jaraite and Corrado Di Maria: Efficiency, Productivity and Environmental Policy: A Case Study- Power Generation in the EU SD 20.2011 Giulio Cainelli, Massimiliano Mozzanti and Sandro Montresor: Environmental Innovations, Local Networi and Internationalization SD 21.2011 Giulio Cainelli, Massimiliano Mozzanti and Sandro Montresor: Environmental Innovations, Local Networi and Internationalization SD 21.2011 Haiyan Xu and ZhongXiang Zhang: A Trend Deduction Model of Fluctuating Oil Prices An Alternative Perspective SD 24.2011 Haiyan Xu and ZhongXiang Zhang: A Trend Deduction Model of Fluctuating Oil Prices An Alternative Perspective SD 24.2011 Xavier Pautrel: Abatement Technology and the Environment-Growth Nexus with Education SD 25.2011 Xavier Pautrel: Abatement Technology and the Environment-Growth Nexus with Education SD 27.2011 Benno Torgler and Marco Piatti. A Century of American Economic Review SD 27.2011 Benno Torgler and Marco Piatti. A Century of American Economic Review SD 28.2011 Stergios Athanassoglou, Glenn Sheriff, Tobias Siegfried and Woonghee Tim Huh: Optimal Mechanisms for Heterogeneous Multi-cell Aquifers SD 30.2011 Junko Mochizuki and ZhongXiang Zhang: Inflationary Effect of Oil-Price Shocks in an Imperfect Market: Partial Transmission Input-output Analysis SD 30.2011 Junko Mochizuki and Zhong	SD	12.2011	Robin Cross, Andrew J. Plantinga and Robert N. Stavins: The Value of Terroir: Hedonic Estimation of
SD 14.2011 Alain Ayong Le Kama, Aude Pommeret and Fabien Prieur: Optimal Emission Policy under the Risk Irreversible Pollution	SD	13.2011	Charles F. Mason and Andrew J. Plantinga: Contracting for Impure Public Goods: Carbon Offsets and
SD 15.2011 Philippe Quirion, Julie Rozenberg, Olivier Sassi and Adrien Vogt-Schills: How CO2 Capture and Storage Cambridge Carbon Leakage Carlo Carraro and Emanuele Massetti: Energy and Climate Change in China	SD	14.2011	Alain Ayong Le Kama, Aude Pommeret and Fabien Prieur: Optimal Emission Policy under the Risk of
SD16.2011Carlo Carraro and Emanuele Massetti: Energy and Climate Change in ChinaSD17.2011ZhongXiang Zhang: Effective Environmental Protection in the Context of Government DecentralizationSD18.2011Stergios Athanassoglou and Anastasios Xepapadeas: Pollution Control: When, and How, to be PrecautiousSD19.2011Jürate Jaraite and Corrado Di Maria: Efficiency, Productivity and Environmental Policy: A Case Study - Power Generation in the EUSD20.2011Giulio Cainelli, Massimiliano Mozzanti and Sandro Montresor: Environmental Innovations, Local NetworkSD21.2011Gérard Mondello: Hazardous Activities and Civil Strict Liability: The Regulator's DilemmaSD22.2011Haiyan Xu and ZhongXiang Zhang: A Trend Deduction Model of Fluctuating Oil PricesSD23.2011Athanasios Lapatinas, Anastasia Litina and Eftichios S. Sartzetakis: Corruption and Environmental Polic An Alternative PerspectiveSD24.2011Emanuele Massetti: A Tale of Two Countries: Emissions Scenarios for China and IndiaSD25.2011Xavier Pautrel: Abatement Technology and the Environment-Growth Nexus with EducationSD26.2011Dionysis Latinopoulos and Eftichios Sartzetakis: Optimal Exploitation of Groundwater and the Potential fra Tradable Permit System in Irrigated AgricultureSD27.2011Benno Torgler and Marco Piatti. A Century of American Economic ReviewSD28.2011Stergios Athanassoglou, Glenn Sheriff, Tobias Siegfried and Woonghee Tim Huh: Optimal Mechanisms fractionersSD30.2011Junko Mochizuki and ZhongXiang Zhang: Inflationary Effect of Oil-Price Shocks in an Imperfect Market: Partial Transm	SD	15.2011	Philippe Quirion, Julie Rozenberg, Olivier Sassi and Adrien Vogt-Schilb: How CO2 Capture and Storage Can
SD	SD	16 2011	
Stergios Athanassoglou and Anastasios Xepapadeas: Pollution Control: When, and How, to be Precautious Jorate Jaraite and Corrado Di Maria: Efficiency, Productivity and Environmental Policy: A Case Study - Power Generation in the EU Giulio Cainelli, Massimiliano Mozzanti and Sandro Montresor: Environmental Innovations, Local Network and Internationalization Gérard Mondello: Hazardous Activities and Civil Strict Liability: The Regulator's Dilemma Gérard Mondello: Hazardous Activities and Civil Strict Liability: The Regulator's Dilemma Haiyan Xu and ZhongXiang Zhang: A Trend Deduction Model of Fluctuating Oil Prices An Alternative Perspective Emanuele Massetti: A Tale of Two Countries: Emissions Scenarios for China and India SD 25.2011 Xavier Pautrel: Abatement Technology and the Environment-Growth Nexus with Education Dionysis Latinopoulos and Efficibios Sartzetakis: Optimal Exploitation of Groundwater and the Potential fra Tradable Permit System in Irrigated Agriculture SD 27.2011 Sengios Athanassoglou, Glenn Sheriff, Tobias Siegfried and Woonghee Tim Huh: Optimal Mechanisms for Heterogeneous Multi-cell Aquifers SD 29.2011 Libo Wu, Jing Li and ZhongXiang Zhang: Inflationary Effect of Oil-Price Shocks in an Imperfect Market: Partial Transmission Input-output Analysis SD 30.2011 Junko Mochizuki and ZhongXiang Zhang: Environmental Security and its Implications for China's Foreig Relations SD 31.2011 Teng Fei, He Jiankun, Pan Xunzhang and Zhang Chi: How to Measure Carbon Equity: Carbon Gini Ind. Based on Historical Cumulative Emission Per Capita SD 32.2011 Dirk Rübbelke and Pia Weiss: Environmental Regulations, Market Structure and Technological Progress Renewable Energy Technology — A Panel Data Study on Wind Turbines SD 33.2011 Nicola Doni and Giorgio Ricchiuti: Market Equilibrium in the Presence of Green Consumers and Responsib			
SD			
SD 20.2011 Giulio Cainelli, Massimiliano Mozzanti and Sandro Montresor: Environmental Innovations, Local Network and Internationalization			
and Internationalization Gérard Mondello: Hazardous Activities and Civil Strict Liability: The Regulator's Dilemma SD 22.2011 Haiyan Xu and ZhongXiang Zhang: A Trend Deduction Model of Fluctuating Oil Prices SD 23.2011 Athanasios Lapatinas, Anastasia Litina and Eftichios S. Sartzetakis: Corruption and Environmental Police An Alternative Perspective SD 24.2011 Emanuele Massetti: A Tale of Two Countries: Emissions Scenarios for China and India SD 25.2011 Xavier Pautrel: Abatement Technology and the Environment-Growth Nexus with Education SD 26.2011 Dionysis Latinopoulos and Eftichios Sartzetakis: Optimal Exploitation of Groundwater and the Potential for a Tradable Permit System in Irrigated Agriculture SD 27.2011 Benno Torgler and Marco Piatti. A Century of American Economic Review SD 28.2011 Stergios Athanassoglou, Glenn Sheriff, Tobias Siegfried and Woonghee Tim Huh: Optimal Mechanisms for Heterogeneous Multi-cell Aquifers SD 29.2011 Libo Wu, Jing Li and ZhongXiang Zhang: Inflationary Effect of Oil-Price Shocks in an Imperfect Market: Partial Transmission Input-output Analysis SD 30.2011 Junko Mochizuki and ZhongXiang Zhang: Environmental Security and its Implications for China's Foreig Relations SD 31.2011 Teng Fei, He Jiankun, Pan Xunzhang and Zhang Chi: How to Measure Carbon Equity: Carbon Gini Ind. Based on Historical Cumulative Emission Per Capita SD 32.2011 Dirk Rübbelke and Pia Weiss: Environmental Regulations, Market Structure and Technological Progress Renewable Energy Technology — A Panel Data Study on Wind Turbines SD 33.2011 Nicola Doni and Giorgio Ricchiuti: Market Equilibirium in the Presence of Green Consumers and Responsib	30	17.2011	
SD 21.2011 Gérard Mondello: Hazardous Activities and Civil Strict Liability: The Regulator's Dilemma SD 22.2011 Haiyan Xu and ZhongXiang Zhang: A Trend Deduction Model of Fluctuating Oil Prices SD 23.2011 Athanasios Lapatinas, Anastasia Litina and Eftichios S. Sartzetakis: Corruption and Environmental Polic An Alternative Perspective SD 24.2011 Emanuele Massetti: A Tale of Two Countries: Emissions Scenarios for China and India SD 25.2011 Xavier Pautrel: Abatement Technology and the Environment-Growth Nexus with Education SD 26.2011 Dionysis Latinopoulos and Eftichios Sartzetakis: Optimal Exploitation of Groundwater and the Potential for a Tradable Permit System in Irrigated Agriculture SD 27.2011 Benno Torgler and Marco Piatti. A Century of American Economic Review SD 28.2011 Stergios Athanassoglou, Glenn Sheriff, Tobias Siegfried and Woonghee Tim Huh: Optimal Mechanisms for Heterogeneous Multi-cell Aquifers SD 29.2011 Libo Wu, Jing Li and ZhongXiang Zhang: Inflationary Effect of Oil-Price Shocks in an Imperfect Market: Partial Transmission Input-output Analysis SD 30.2011 Junko Mochizuki and ZhongXiang Zhang: Environmental Security and its Implications for China's Foreig Relations SD 31.2011 Teng Fei, He Jiankun, Pan Xunzhang and Zhang Chi: How to Measure Carbon Equity: Carbon Gini Ind. Based on Historical Cumulative Emission Per Capita SD 32.2011 Dirk Rübbelke and Pia Weiss: Environmental Regulations, Market Structure and Technological Progress Renewable Energy Technology — A Panel Data Study on Wind Turbines SD Nicola Doni and Giorgio Ricchiuti: Market Equilibrium in the Presence of Green Consumers and Responsib	SD	20.2011	
SD 22.2011 Haiyan Xu and ZhongXiang Zhang: A Trend Deduction Model of Fluctuating Oil Prices SD 23.2011 Athanasios Lapatinas, Anastasia Litina and Eftichios S. Sartzetakis: Corruption and Environmental Polic An Alternative Perspective SD 24.2011 Emanuele Massetti: A Tale of Two Countries: Emissions Scenarios for China and India SD 25.2011 Xavier Pautrel: Abatement Technology and the Environment-Growth Nexus with Education SD 26.2011 Dionysis Latinopoulos and Eftichios Sartzetakis: Optimal Exploitation of Groundwater and the Potential for a Tradable Permit System in Irrigated Agriculture SD 27.2011 Benno Torgler and Marco Piatti. A Century of American Economic Review SD 28.2011 Stergios Athanassoglou, Glenn Sheriff, Tobias Siegfried and Woonghee Tim Huh: Optimal Mechanisms for Heterogeneous Multi-cell Aquifers SD 29.2011 Libo Wu, Jing Li and ZhongXiang Zhang: Inflationary Effect of Oil-Price Shocks in an Imperfect Market: Partial Transmission Input-output Analysis SD 30.2011 Junko Mochizuki and ZhongXiang Zhang: Environmental Security and its Implications for China's Foreign Relations SD 31.2011 Teng Fei, He Jiankun, Pan Xunzhang and Zhang Chi: How to Measure Carbon Equity: Carbon Gini Individual Dirk Rübbelke and Pia Weiss: Environmental Regulations, Market Structure and Technological Progress Renewable Energy Technology — A Panel Data Study on Wind Turbines SD 33.2011 Nicola Doni and Giorgio Ricchiuti: Market Equilibrium in the Presence of Green Consumers and Responsib	SD	21.2011	
SD 23.2011 Athanasios Lapatinas, Anastasia Litina and Eftichios S. Sartzetakis: Corruption and Environmental Polic An Alternative Perspective SD 24.2011 Emanuele Massetti: A Tale of Two Countries:Emissions Scenarios for China and India SD 25.2011 Xavier Pautrel: Abatement Technology and the Environment-Growth Nexus with Education SD 26.2011 Dionysis Latinopoulos and Eftichios Sartzetakis: Optimal Exploitation of Groundwater and the Potential for a Tradable Permit System in Irrigated Agriculture SD 27.2011 Benno Torgler and Marco Piatti. A Century of American Economic Review SD 28.2011 Stergios Athanassoglou, Glenn Sheriff, Tobias Siegfried and Woonghee Tim Huh: Optimal Mechanisms for Heterogeneous Multi-cell Aquifers SD 29.2011 Libo Wu, Jing Li and ZhongXiang Zhang: Inflationary Effect of Oil-Price Shocks in an Imperfect Market: Partial Transmission Input-output Analysis SD 30.2011 Junko Mochizuki and ZhongXiang Zhang: Environmental Security and its Implications for China's Foreign Relations SD 31.2011 Teng Fei, He Jiankun, Pan Xunzhang and Zhang Chi: How to Measure Carbon Equity: Carbon Gini Indon Based on Historical Cumulative Emission Per Capita SD 32.2011 Dirk Rübbelke and Pia Weiss: Environmental Regulations, Market Structure and Technological Progress Renewable Energy Technology — A Panel Data Study on Wind Turbines SD 33.2011 Nicola Doni and Giorgio Ricchiuti: Market Equilibrium in the Presence of Green Consumers and Responsib	SD		
 SD 24.2011 Emanuele Massetti: A Tale of Two Countries: Emissions Scenarios for China and India SD 25.2011 Xavier Pautrel: Abatement Technology and the Environment-Growth Nexus with Education SD 26.2011 Dionysis Latinopoulos and Eftichios Sartzetakis: Optimal Exploitation of Groundwater and the Potential for a Tradable Permit System in Irrigated Agriculture SD 27.2011 Benno Torgler and Marco Piatti. A Century of American Economic Review SD 28.2011 Stergios Athanassoglou, Glenn Sheriff, Tobias Siegfried and Woonghee Tim Huh: Optimal Mechanisms for Heterogeneous Multi-cell Aquifers SD 29.2011 Libo Wu, Jing Li and ZhongXiang Zhang: Inflationary Effect of Oil-Price Shocks in an Imperfect Market: Partial Transmission Input-output Analysis SD 30.2011 Junko Mochizuki and ZhongXiang Zhang: Environmental Security and its Implications for China's Foreign Relations SD 31.2011 Teng Fei, He Jiankun, Pan Xunzhang and Zhang Chi: How to Measure Carbon Equity: Carbon Gini India Based on Historical Cumulative Emission Per Capita SD 32.2011 Dirk Rübbelke and Pia Weiss: Environmental Regulations, Market Structure and Technological Progress Renewable Energy Technology — A Panel Data Study on Wind Turbines SD 33.2011 Nicola Doni and Giorgio Ricchiuti: Market Equilibrium in the Presence of Green Consumers and Responsib 			Athanasios Lapatinas, Anastasia Litina and Eftichios S. Sartzetakis: Corruption and Environmental Policy:
SD 25.2011 Xavier Pautrel: Abatement Technology and the Environment-Growth Nexus with Education SD 26.2011 Dionysis Latinopoulos and Eftichios Sartzetakis: Optimal Exploitation of Groundwater and the Potential for a Tradable Permit System in Irrigated Agriculture SD 27.2011 Benno Torgler and Marco Piatti. A Century of American Economic Review SD 28.2011 Stergios Athanassoglou, Glenn Sheriff, Tobias Siegfried and Woonghee Tim Huh: Optimal Mechanisms for Heterogeneous Multi-cell Aquifers SD 29.2011 Libo Wu, Jing Li and ZhongXiang Zhang: Inflationary Effect of Oil-Price Shocks in an Imperfect Market: Partial Transmission Input-output Analysis SD 30.2011 Junko Mochizuki and ZhongXiang Zhang: Environmental Security and its Implications for China's Foreign Relations SD 31.2011 Teng Fei, He Jiankun, Pan Xunzhang and Zhang Chi: How to Measure Carbon Equity: Carbon Gini Individual Based on Historical Cumulative Emission Per Capita SD 32.2011 Dirk Rübbelke and Pia Weiss: Environmental Regulations, Market Structure and Technological Progress Renewable Energy Technology — A Panel Data Study on Wind Turbines SD 33.2011 Nicola Doni and Giorgio Ricchiuti: Market Equilibrium in the Presence of Green Consumers and Responsib	SD	24 2011	
SD 26.2011 Dionysis Latinopoulos and Eftichios Sartzetakis: Optimal Exploitation of Groundwater and the Potential for a Tradable Permit System in Irrigated Agriculture SD 27.2011 Benno Torgler and Marco Piatti. A Century of American Economic Review SD 28.2011 Stergios Athanassoglou, Glenn Sheriff, Tobias Siegfried and Woonghee Tim Huh: Optimal Mechanisms for Heterogeneous Multi-cell Aquifers SD 29.2011 Libo Wu, Jing Li and ZhongXiang Zhang: Inflationary Effect of Oil-Price Shocks in an Imperfect Market: Partial Transmission Input-output Analysis SD 30.2011 Junko Mochizuki and ZhongXiang Zhang: Environmental Security and its Implications for China's Foreign Relations SD 31.2011 Teng Fei, He Jiankun, Pan Xunzhang and Zhang Chi: How to Measure Carbon Equity: Carbon Gini Industated on Historical Cumulative Emission Per Capita SD 32.2011 Dirk Rübbelke and Pia Weiss: Environmental Regulations, Market Structure and Technological Progress Renewable Energy Technology — A Panel Data Study on Wind Turbines SD 33.2011 Nicola Doni and Giorgio Ricchiuti: Market Equilibrium in the Presence of Green Consumers and Responsib			
a Tradable Permit System in Irrigated Agriculture SD 27.2011 Benno Torgler and Marco Piatti. A Century of American Economic Review SD 28.2011 Stergios Athanassoglou, Glenn Sheriff, Tobias Siegfried and Woonghee Tim Huh: Optimal Mechanisms for Heterogeneous Multi-cell Aquifers SD 29.2011 Libo Wu, Jing Li and ZhongXiang Zhang: Inflationary Effect of Oil-Price Shocks in an Imperfect Market: Partial Transmission Input-output Analysis SD 30.2011 Junko Mochizuki and ZhongXiang Zhang: Environmental Security and its Implications for China's Foreign Relations SD 31.2011 Teng Fei, He Jiankun, Pan Xunzhang and Zhang Chi: How to Measure Carbon Equity: Carbon Gini Indusased on Historical Cumulative Emission Per Capita SD 32.2011 Dirk Rübbelke and Pia Weiss: Environmental Regulations, Market Structure and Technological Progress Renewable Energy Technology — A Panel Data Study on Wind Turbines SD 33.2011 Nicola Doni and Giorgio Ricchiuti: Market Equilibrium in the Presence of Green Consumers and Responsib			
SD 28.2011 Stergios Athanassoglou, Glenn Sheriff, Tobias Siegfried and Woonghee Tim Huh: Optimal Mechanisms for Heterogeneous Multi-cell Aquifers SD 29.2011 Libo Wu, Jing Li and ZhongXiang Zhang: Inflationary Effect of Oil-Price Shocks in an Imperfect Market: Partial Transmission Input-output Analysis SD 30.2011 Junko Mochizuki and ZhongXiang Zhang: Environmental Security and its Implications for China's Foreign Relations SD 31.2011 Teng Fei, He Jiankun, Pan Xunzhang and Zhang Chi: How to Measure Carbon Equity: Carbon Gini Individual Based on Historical Cumulative Emission Per Capita SD 32.2011 Dirk Rübbelke and Pia Weiss: Environmental Regulations, Market Structure and Technological Progress Renewable Energy Technology — A Panel Data Study on Wind Turbines SD 33.2011 Nicola Doni and Giorgio Ricchiuti: Market Equilibrium in the Presence of Green Consumers and Responsib	30	20.2011	a Tradable Permit System in Irrigated Agriculture
Heterogeneous Multi-cell Aquifers SD 29.2011 Libo Wu, Jing Li and ZhongXiang Zhang: Inflationary Effect of Oil-Price Shocks in an Imperfect Market: Partial Transmission Input-output Analysis SD 30.2011 Junko Mochizuki and ZhongXiang Zhang: Environmental Security and its Implications for China's Foreig Relations SD 31.2011 Teng Fei, He Jiankun, Pan Xunzhang and Zhang Chi: How to Measure Carbon Equity: Carbon Gini Individual Based on Historical Cumulative Emission Per Capita SD 32.2011 Dirk Rübbelke and Pia Weiss: Environmental Regulations, Market Structure and Technological Progress Renewable Energy Technology — A Panel Data Study on Wind Turbines SD 33.2011 Nicola Doni and Giorgio Ricchiuti: Market Equilibrium in the Presence of Green Consumers and Responsib	SD	27.2011	Benno Torgler and Marco Piatti. <u>A Century of American Economic Review</u>
SD 29.2011 Libo Wu, Jing Li and ZhongXiang Zhang: Inflationary Effect of Oil-Price Shocks in an Imperfect Market: Partial Transmission Input-output Analysis SD 30.2011 Junko Mochizuki and ZhongXiang Zhang: Environmental Security and its Implications for China's Foreig Relations SD 31.2011 Teng Fei, He Jiankun, Pan Xunzhang and Zhang Chi: How to Measure Carbon Equity: Carbon Gini Industry Based on Historical Cumulative Emission Per Capita SD 32.2011 Dirk Rübbelke and Pia Weiss: Environmental Regulations, Market Structure and Technological Progress Renewable Energy Technology — A Panel Data Study on Wind Turbines SD 33.2011 Nicola Doni and Giorgio Ricchiuti: Market Equilibrium in the Presence of Green Consumers and Responsib	SD	28.2011	Stergios Athanassoglou, Glenn Sheriff, Tobias Siegfried and Woonghee Tim Huh: Optimal Mechanisms for
SD 30.2011 Junko Mochizuki and ZhongXiang Zhang: Environmental Security and its Implications for China's Foreign Relations SD 31.2011 Teng Fei, He Jiankun, Pan Xunzhang and Zhang Chi: How to Measure Carbon Equity: Carbon Gini Independent Based on Historical Cumulative Emission Per Capita SD 32.2011 Dirk Rübbelke and Pia Weiss: Environmental Regulations, Market Structure and Technological Progress Renewable Energy Technology — A Panel Data Study on Wind Turbines SD 33.2011 Nicola Doni and Giorgio Ricchiuti: Market Equilibrium in the Presence of Green Consumers and Responsib	SD	29.2011	Libo Wu, Jing Li and ZhongXiang Zhang: Inflationary Effect of Oil-Price Shocks in an Imperfect Market: A
SD 31.2011 Teng Fei, He Jiankun, Pan Xunzhang and Zhang Chi: How to Measure Carbon Equity: Carbon Gini Ind. Based on Historical Cumulative Emission Per Capita SD 32.2011 Dirk Rübbelke and Pia Weiss: Environmental Regulations, Market Structure and Technological Progress Renewable Energy Technology — A Panel Data Study on Wind Turbines SD 33.2011 Nicola Doni and Giorgio Ricchiuti: Market Equilibrium in the Presence of Green Consumers and Responsib	SD	30.2011	Junko Mochizuki and ZhongXiang Zhang: Environmental Security and its Implications for China's Foreign
SD 32.2011 Dirk Rübbelke and Pia Weiss: Environmental Regulations, Market Structure and Technological Progress Renewable Energy Technology — A Panel Data Study on Wind Turbines SD 33.2011 Nicola Doni and Giorgio Ricchiuti: Market Equilibrium in the Presence of Green Consumers and Responsib	SD	31.2011	Teng Fei, He Jiankun, Pan Xunzhang and Zhang Chi: How to Measure Carbon Equity: Carbon Gini Index
SD 33.2011 Nicola Doni and Giorgio Ricchiuti: Market Equilibrium in the Presence of Green Consumers and Responsib	SD	32.2011	Dirk Rübbelke and Pia Weiss: Environmental Regulations, Market Structure and Technological Progress in
	SD	33.2011	Nicola Doni and Giorgio Ricchiuti: Market Equilibrium in the Presence of Green Consumers and Responsible

SD	34.2011	Gérard Mondello: Civil Liability, Safety and Nuclear Parks: Is Concentrated Management Better?
SD	35.2011	Walid Marrouch and Amrita Ray Chaudhuri: International Environmental Agreements in the Presence of
		Adaptation
ERM	36.2011	Will Gans, Anna Alberini and Alberto Longo: Smart Meter Devices and The Effect of Feedback on Residential
		Electricity Consumption: Evidence from a Natural Experiment in Northern Ireland
ERM	37.2011	William K. Jaeger and Thorsten M. Egelkraut: Biofuel Economics in a Setting of Multiple Objectives &
		<u>Unintended Consequences</u>
CCSD	38.2011	Kyriaki Remoundou, Fikret Adaman, Phoebe Koundouri and Paulo A.L.D. Nunes: Are Preferences for
		Environmental Quality Sensitive to Financial Funding Schemes? Evidence from a Marine Restoration
CCCD	39.2011	Programme in the Black Sea
CCSD	39.2011	Andrea Ghermanti and Paulo A.L.D. Nunes: <u>A Global Map of Costal Recreation Values: Results From a Spatially Explicit Based Meta-Analysis</u>
CCSD	40.2011	Andries Richter, Anne Maria Eikeset, Daan van Soest, and Nils Chr. Stenseth: Towards the Optimal
CCSD	40.2011	Management of the Northeast Arctic Cod Fishery
CCSD	41.2011	Florian M. Biermann: A Measure to Compare Matchings in Marriage Markets
CCSD	42.2011	Timo Hiller: Alliance Formation and Coercion in Networks
CCSD	43.2011	Sunghoon Hong: Strategic Network Interdiction
CCSD	44.2011	Arnold Polanski and Emiliya A. Lazarova: <u>Dynamic Multilateral Markets</u>
CCSD	45.2011	Marco Mantovani, Georg Kirchsteiger, Ana Mauleon and Vincent Vannetelbosch: Myopic or Farsighted? An
		Experiment on Network Formation
CCSD	46.2011	Rémy Oddou: The Effect of Spillovers and Congestion on the Segregative Properties of Endogenous
2225	.=	Jurisdiction Structure Formation
CCSD	47.2011	Emanuele Massetti and Elena Claire Ricci: Super-Grids and Concentrated Solar Power: A Scenario Analysis
ERM	48.2011	with the WITCH Model Matthias Kalkuhl, Ottmar Edenhofer and Kai Lessmann: Renewable Energy Subsidies: Second-Best Policy or
ERIVI	46.2011	Fatal Aberration for Mitigation?
CCSD	49.2011	ZhongXiang Zhang: Breaking the Impasse in International Climate Negotiations: A New Direction for
CCSD	15.2011	Currently Flawed Negotiations and a Roadmap for China to 2050
CCSD	50.2011	Emanuele Massetti and Robert Mendelsohn: Estimating Ricardian Models With Panel Data
CCSD	51.2011	Y. Hossein Farzin and Kelly A. Grogan: Socioeconomic Factors and Water Quality in California
CCSD	52.2011	Dinko Dimitrov and Shao Chin Sung: Size Monotonicity and Stability of the Core in Hedonic Games
ES	53.2011	Giovanni Mastrobuoni and Paolo Pinotti: Migration Restrictions and Criminal Behavior: Evidence from a
		Natural Experiment
ERM	54.2011	Alessandro Cologni and Matteo Manera: On the Economic Determinants of Oil Production. Theoretical
ED14	55.0044	Analysis and Empirical Evidence for Small Exporting Countries
ERM	55.2011	Alessandro Cologni and Matteo Manera: Exogenous Oil Shocks, Fiscal Policy and Sector Reallocations in Oil
ERM	56.2011	<u>Producing Countries</u> Morgan Bazilian, Patrick Nussbaumer, Giorgio Gualberti, Erik Haites, Michael Levi, Judy Siegel, Daniel M.
LIXIVI	30.2011	Kammen and Joergen Fenhann: Informing the Financing of Universal Energy Access: An Assessment of
		Current Flows
CCSD	57.2011	Carlo Orecchia and Maria Elisabetta Tessitore: Economic Growth and the Environment with Clean and Dirty
		Consumption
ERM	58.2011	Wan-Jung Chou, Andrea Bigano, Alistair Hunt, Stephane La Branche, Anil Markandya and Roberta
		Pierfederici: Households' WTP for the Reliability of Gas Supply
ES	59.2011	Maria Comune, Alireza Naghavi and Giovanni Prarolo: Intellectual Property Rights and South-North
		Formation of Global Innovation Networks
ES	60.2011	Alireza Naghavi and Chiara Strozzi: Intellectual Property Rights, Migration, and Diaspora
CCSD	61.2011	Massimo Tavoni, Shoibal Chakravarty and Robert Socolow: <u>Safe vs. Fair: A Formidable Trade-off in Tackling</u>
		Climate Change

Safe vs. fair: a formidable trade-off in tackling climate change

Massimo Tavoni, Shoibal Chakravarty, and Robert Socolow¹

Princeton Environmental Institute, Princeton University *July, 2011*

Global warming requires a response characterized by forward-looking management of atmospheric carbon and respect for ethical principles. Both safety and fairness must be pursued, and there are severe trade-offs as these are intertwined by the limited headroom for additional atmospheric CO₂ emissions. This paper provides a simple numerical mapping at the aggregated level of developed vs. developing countries in which safety and fairness are formulated in terms of cumulative emissions and cumulative per capita emissions respectively. It becomes evident that safety and fairness cannot be achieved simultaneously for strict definitions of both. The paper further posits potential global trading in future cumulative emissions budgets in a world where financial transactions compensate for physical emissions: the safe vs. fair tradeoff is less severe but remains formidable. Finally, we explore very large deployment of engineered carbon sinks and show that roughly 1000 GtCO₂ of cumulative negative emissions over the century are required to have a significant effect, a remarkable scale of deployment. We also identify the unexplored issue of how such sinks might be treated in sub-global carbon accounting.

Introduction

Climate change is recognized as one of the most challenging problems that the world faces today. At the same time, only limited progress has been achieved at the national and international level to address it. Nations have found it difficult to manage the atmosphere as a common property resource. They have been unable to distribute responsibilities among themselves for mitigation actions, and they have been reluctant to adopt unilateral policies, which they view as ineffective or even counterproductive. As a result, the stock of greenhouse gases in the atmosphere continues to rise. Since the Kyoto protocol of 1997, the atmospheric concentration of CO_2 alone has increased by about 25 parts per million, to more than 390 ppm. The coming decades will test the world's ability to decide how much needs to be done and who has to do what.

We assume that avoiding dangerous climate change and addressing the issue of responsibility and equity in CO₂ emissions are the two fundamental pillars on which comprehensive climate change legislation will be based (Stern 2009). Henceforth, we refer to these two as "safety" and "fairness". The extent to which

¹ Contacts: mtavoni@princeton.edu, socolow@princeton.edu, shoibalc@princeton.edu

safety and fairness are mutually realizable and can be attained simultaneously will depend on future policies, institutions and technology, as well as the extent to which fossil fuels remain attractive. At the moment, this challenge appears immense (Pacala and Socolow 2004).

Equity and responsibility are repeatedly invoked to convey the obligations of the developed world in terms of mitigation action. Yet, researchers and policy makers discuss these objectives largely without reference to their interactions with the stringency of climate policy. This paper seeks to remedy this omission by demonstrating how fairness in its various guises is intertwined with safety. The strategy adopted is use the same physical concept, "cumulative emissions," to express both fairness and safety. Fairness is explored at the aggregated level of developed vs. developing countries. We focus on CO₂ emissions and ignore emissions of other greenhouse gases and aerosols.² We consider both energy (CAIT 2010) and land-use change emissions (Houghton 2008) .

Cumulative emissions of CO_2 connect to safety through the concept of CO_2 "headroom." Headroom is defined as the difference between the maximum amount of CO_2 in the atmosphere judged to be safe (the "safety cap") and the amount already in the atmosphere. The safety cap can be linked to equilibrium temperature rise, and, consequently, expected damage. Headroom becomes smaller when climate stabilization targets become more stringent. The lower stabilization targets that have been emphasized in the past few years produce less headroom and thereby tighten the entanglement of safety and fairness.

Cumulative emissions connect to fairness when the atmosphere is viewed as a common property resource shared by all humans: In one version of fairness, all individuals have an equal right to CO_2 emissions in the atmosphere. This definition derives from 1) the right to economic growth and a better standard of living, and 2) the strong observed correlation between economic growth and CO_2 emissions. This fairness principle amounts to equating economic well being with cumulative CO_2 emissions. To be sure, this version needs to be supplemented with a decision about which people, past and future, should be included. In this paper we show the consequences quantitatively of specific inclusion rules. We do not explore quantitatively modifications that take into account how efficiency improvements and dematerialization of the economy weaken the connection between CO_2 emissions and standard of living.

Quantifying safety using global cumulative emissions

Our definition of climate safety is parameterized by a target expressed as a maximum rise in the earth's average global surface temperature. Recent work suggests that a relatively well-defined probabilistic linear relationship connects cumulative emissions and the rise in this temperature. Each $1000~\rm GtCO_2$ of cumulative emissions since pre-industrial times (here, year 1850) and extending indefinitely into the future produces, as the central value of the temperature distribution, roughly a half degree Celsius rise

² This assumption allows us to ignore the big uncertainties regarding the measurement of non CO₂ gases and aerosols, and their compensating effects on forcing.

(more precisely, 0.48° C). Moreover, the temperature rise associated with 1000 GtCO_2 of emissions has a 90% probability of being in the interval between 0.27° C and 0.68° C (Solomon et al., 2010).³ In IPCC parlance, values falling in this 90% confidence interval are called "very likely." This linear relationship allows us to use cumulative emissions as a quantitative metric for safety. Because the "very likely" range is quite wide, the desired level of risk aversion for a given temperature target (like "2°C") strongly affects the cumulative emission target⁴.

We consider four global cumulative emissions budgets: 1000, 2000, 3000 and 4000 $GtCO_2$ of "future" cumulative emissions, where the year 2005 divides past from future. Table 1 reports the central value of the temperature distribution and the "very likely" range for these four emission budgets, obtained from the rules above and accounting for the 1800 $GtCO_2$ that was emitted in the atmosphere prior to 2005^5 . Values of temperature increase in Table 1 range from $0.8^{\circ}C$ to $4.0^{\circ}C$. The 1000 $GtCO_2$ is the only budget that achieves the $2^{\circ}C$ signpost with 'very likely' probability.

³ Solomon et al. recommends a multiplicative coefficient 1000 GtC of cumulative emissions per 1.75°C of maximum temperature rise. It also provides a "very likely' range (centered range containing 90% of the distribution), where 1000 GtC of cumulative emissions produce a temperature rise between 1.0°C and to 2.5°C. One GtC contains the same amount of carbon as 11/3 GtCO₂.

⁴ The approach adopted here, moving directly between cumulative emissions and temperatures and thereby finessing concentrations, recognizes that temperature, rather than concentration, ultimately determines the impacts of climate change. Climate models enable the tracking of concentration and temperature trajectories associated with any emissions trajectory and the inclusion of other greenhouse gases. When we use MAGICC, with an emissions trajectory restricted to the 21st century, we find that cumulative CO₂ emissions produce a temperature response in 2100 near the top-5% boundary.

The carbon budgets in Table 1 appear to be more permissive than budgets analyzed with integrated assessment models. Budgets meeting a 450ppm-equivalent concentration target have traditionally been associated with the 2°C objective. The IPCC Representative Concentration Pathway RCP 3-PD(2.6) generated by the IMAGE model (Van Vuuren et. al. 2007), for example, foresees a future cumulative CO2 budget of about 1500GtCO2. (The data are publicly available at http://www.iiasa.ac.at/webapps/tnt/RcpDb/dsd?Action=htmlpage&page=compare.)
The models involved in the EMF22 international scenarios have, on average, only 1100GtCO2 of future cumulative emissions (Clarke et. al 2009). To compare integrated assessment models directly with the models whose outputs produced the simplified assumptions leading to Table 2, however, one must run the integrated assessment models beyond 2100, after which time cumulative emissions will continue to increase and surface temperature will continue to rise, As a result, a direct comparison is not possible. Moreover, all these models feature simplified carbon cycle modules, and each is simplified in its own way.

Future cumulative emissions	Temperature Increase (bottom 5%)	Temperature Increase (central value)	Temperature Increase (top 5%)	Probability of not exceeding 2 ℃
GtCO ₂	$\mathcal C$	\mathcal{C}	\mathcal{C}	%
1000	0.8	1.3	1.9	more than 95%
2000	1.0	1.8	2.5	just above 50%
3000	1.3	2.3	3.3	just below 50%
4000	1.6	2.8	4.0	somewhat above 5%

Table 1: Cumulative CO_2 emissions after 2005 and corresponding maximum-temperature increase above pre-industrial. The central value and top and bottom of the "very likely" range are shown, where "very likely" is the centered 90% interval of the distribution.

The relation between cumulative carbon emission and climate change measured by temperature increase is shown graphically in Figure 1. The twelve entries in Table 1 are shown as dots superimposed on a color-coded scale for global mean temperature change.




Figure 1: The relationship between cumulative CO_2 emissions and equilibrium temperature rise (color coded, values in Centigrade). The middle line (labeled 50%) is the central value

corresponding to the mean of the probability distribution of temperature rise and the two outer lines correspond to the very likely range (5%--95%).

Quantifying fairness using per capita cumulative emissions

To include "fairness" in this formalism, we now move to a regional analysis at the highly aggregated level of developed versus developing countries, or, in this instance, the two UNFCCC categories of Annex I and Non-Annex I countries in the United Nations Framework Convention on Climate Change⁶. A global future cumulative emissions budget is the fixed sum of Annex I and Non-Annex 1 future cumulative emissions (*A I* and *N-A 1*, respectively). The sum is a simple straight line – the "safety line" in a chart like Figure 2, which plots the Annex I carbon budget on the horizontal axis and the Non Annex I budget on the vertical axis.

Global Future Cumulative Emission Budget = A I + N-A I

The (0,0) point on the plot corresponds to 2005. When one moves along one of the four safety lines up and to the left of the diagram, global emissions remain equal to one of the four selected carbon budgets (1000, 2000, 3000 or 4000 GtCO₂), but emissions from Annex I are replaced by emissions from Non-Annex I. The safety lines intersect the vertical and the horizontal axes at the values reported in the first column of Table 1. With this mapping the reader can consider safety and fairness simultaneously. Once the reader has expressed a preference for a given safety line, the remaining choice is how to distribute the global carbon budget between Annex I and Non-Annex I.

Consider the simple case where the budget of future emissions is distributed according to population. We approximate the regional populations with values close to the United National population projections for 2050: 7.5 billion people in Non-Annex I and 1.5 Billion people for Annex I (UN World Population Prospects: The 2008 Revision). Thus, five-sixths of future emissions are assigned to Non-Annex I; currently Annex I and Non-Annex I emissions are roughly equal. In Figure 2, emissions allocations for this case and our four specific targets appear as four black diamonds that fall on the line with a slope of 5, the population ratio. Note that by constraining *cumulative* emissions, this case gives more priority to equity than "Contraction and Convergence" schemes (Meyer 2000), which require the same per capita emissions for various parts of the world at some particular future date (typically 2050 or 2100). ⁷

The principle of equal per capita emissions is widely invoked, which is why it is at the core of this paper. Applications of per capita rules to climate have been criticized on the grounds that they are not linked to

⁶ The reader is cautioned that the fairness assessment presented here is workable only for a limited set of ways of dividing the world into political units.

⁷ Because the end dates for cumulative emissions are not specified, neither are the end dates for cumulative per capita emissions.

the damages of global warming, for which a better focus would be compensation, not emissions. Moreover, per capita rules embody naïve assumptions about the capacity and willingness of governments to allocate on a per capita basis, rather than to sustain privilege (Posner and Sunstein 2008)⁸. Yet, the equity of rights applied at the national level remains a politically powerful ethical principle.




Figure 2: Safety lines for four global cumulative CO_2 emissions targets after 2005 (Gt CO_2). The lines are labeled by the targets – 1000 Gt CO_2 , etc. The temperature rise corresponding to the 5%, 50% and 95% points of the probability distribution are shown in panel a, b and c respectively. The line labeled "2005," beginning at the point (0,0), show Annex I and Non-Annex I shares proportional to population. Note that the scales are distorted such that a line at 45 degrees corresponds to a slope of 5.

Accounting for Historical Emissions

A generalization of the simple example above takes into account historical emissions for the same two regions. We equalize cumulative per capita emissions inclusive of historical emissions beginning at some date. We consider three different start dates: 1850, 1950, and 1990. These choices account, respectively,

⁸ The distinction between fairness to individuals and to nations figures prominently in a previous paper written by the three of us and three co-authors (Chakravarty et al 2009). It provides a framework for calculating the distribution of global emissions across all the world's individuals and identifying low and high emitters in both rich and poor states.

⁹ Many commentators have supported the inclusion of historical emission rights in international climate agreements (Aslam 2002, Agarwal and Narain 1991, Baer et Al. 2000, Sagar 2000, Neumayer 2001, Grasso 2007). Similarly, Several versions of burden-sharing have been recently proposed that involve scoring both past and future national CO₂ emissions and that require equalized per capita emissions (Bode 2004, Pan 2008, Ding et al. 2009, He et al. 2009, Kanitkar et al. 2009, Kanitkar et al. 2010, WBGU 2009, Oberheitmann 2010).

for all historical emissions, for emissions only after the Second World War, and for emissions only after the reference year defined in the Rio Convention of 1992. We use the notation ECPC1850 to refer to an allocation of future emissions based on Equal Cumulative Per Capita emissions beginning in 1850, and similarly for other start times. The simple example shown in Figure 2 becomes an application of ECPC2005, which ignores historical emissions.

The required emissions data are shown in Table 2. Between 1850 and 2005, Annex I countries emitted almost 1000 GtCO_2 to the atmosphere, roughly one-third more than Non-Annex I countries¹⁰. In the final 15 years of that interval, between 1990 and 2005, one fourth of all the global emissions between 1850 and 2005 occurred, and aggregate emissions in the two parts of the world were roughly equal.

.

	World	Annex I	Non-Annex I
1850-2005	1780	990	690
1950-2005	1190	660	530
1990-2005	450	220	230

Table 2: Historical cumulative emissions of CO_2 (through 2005) from the world, Annex I and Non-Annex I (Gt CO_2).

Figure 3 shows the fairness lines consistent with the ECPC principle. Figure 3 has the same coordinates as Figure 2, with future cumulative emissions from Non-Annex 1 vs. Annex-1 as its axes. To understand the lines plotted on Figure 3 algebraically, define *N-A 1H* and *A 1H* as the historical emissions between some start date (say, 1950) and 2005, for Non-Annex 1 and Annex-1, respectively. The ECPC principle becomes:

$$N-A I + N-A IH = 5 (A I + A 1H)$$

We saw in Figure 2 that the line we are now calling ECPC2005, on which the four diamonds fall, is a line through the point (0,0) with a slope of 5 (reflecting the population ratio). The corresponding line associated with one of the earlier start dates is obtained by shifting the starting point of the fairness line from (0,0) to the point in the lower-left quadrant whose coordinates are the negative values that, in

¹⁰ Since 1850, 75% of Annex I emissions have come from energy use and 25% from land-use change. The corresponding figures for Non-Annex I countries are 40% and 60%. One third of the emissions from deforestation in Non-Annex I occurred before 1950; the fact that many Non-Annex I countries were colonies adds an ethical dimension that could be addressed. The ECPC1850 principle, which incorporates the most historical emissions, is often used as a marker by developing countries (e.g., Ding et al. 2009).

magnitude, equal the pair of past emissions shown for the corresponding row in Table 2. For example, for 1950, the starting point is $(-660 \text{ GtCO}_2, -530 \text{ GtCO}_2)$. 11

There are 16 intersections in Figure 3, each shown as a black diamond at an intersection of one of the four ECPC fairness lines with one of the four safety lines discussed in the previous section. (The rightmost four points are the same as those highlighted in Figure 2.) Figure 3 also shows the uncertainty range in temperature rise – the color coded background under these points shows the average (labeled 50%) increase in temperature, while the color change in the two bars at the left show the temperatures that span the very likely (5%--95%) range.

The 16 intersections span a large carbon space for trade-off between safety and fairness. Climate safety increases as one moves down-left, fairness increases as one moves up-left, and depth of reach of history increases as one moves up-left. The deeper into history one reaches in one's definition of "historical" fairness, the more difficult it becomes to resolve the fairness-safety conundrum. For example, the left-most point (ECPC1850, 1000GtCO2) is the point where the strongest versions of both safety and fairness are achieved at once: it results in cumulative emissions allocations of -540 GtCO₂ for Annex I (and 1540 GtCO₂ for Non-Annex I); imagining ways to address such large negative emissions is one of the objectives of this paper.

It is instructive to add to Figure 3 a baseline trajectory for future emissions. The three points in red are the Energy Information Agency 'International Energy Outlook 2010' Business as Usual projections for cumulative emissions from Annex I and Non-Annex I regions for 2010, 2020 and 2030. If unabated until 2030, cumulative global emissions nearly cross the first safety line (1000 GtCO₂). Moreover, the trajectory moves rapidly to the right, making it difficult to comply with fairness: for example, by 2020 Annex I countries exhaust their carbon budget in the case of a 2000 GtCO₂ target and an ECPC1990 fairness principle.

The negative values reflect the choice of 2005 as the starting point (0,0) for future cumulative emissions, since past emissions have a negative sign with respect to this point. All values are positive if cumulative emissions are defined to start in 1850.




Figure 3: Fairness lines for cumulative CO₂ emissions after 2005 (GtCO₂), for Annex I versus Non-Annex I, under four ECPC schemes. Blue diamonds identify the points corresponding to different starting dates (which label these lines). The 16 black diamonds correspond to intersections of four values of future CO₂ emission budgets with the four fairness lines discussed in the text. For example, the black diamond corresponding to the intersection of the 1990 ECPC line and the 2000 safety line states that the ECPC scheme beginning 1990 for a cumulative emissions target of 2000 GtCO₂ allots future cumulative emissions of 187 GtCO₂ to Annex I and 1813 GtCO₂ to Non-Annex I. The three red diamonds show the EIA's Business as usual projections for cumulative emissions from Annex I and Non-Annex I. The colored coded contour labeled 50% shows the mean temperature rise, the contours labeled 5% and 95% show the very likely temperature range for different cumulative emission targets.

The historical dimension of the ECPC principle addresses responsibility for future damage to some people by the past actions of others — in particular, future damage to people in developing nations caused by the past emissions of people in industrialized countries, mediated by global warming. However, for the redress of such damage to take the form of exactly equating future and past emissions is simplistic. To be sure, as developing countries pass through the early energy-intensive stages of

industrialization in the pursuit of economic growth and a modern lifestyle (Grubb 1995, Shukla 1999), they will need to emit substantial quantities of carbon dioxide. But these countries will confront options that were not available to industrialized countries as they went through the same transitions at an earlier time. Notably, increased energy efficiency has been a steady feature of the past and shows every sign of continuing for the foreseeable future, enabling modern lifestyles to be achieved with less energy expenditure. Moreover, the energy system for most of the past century has become steadily less carbon-intensive, and, to the extent that this trend continues (i.e., that fossil fuel technologies become less economically attractive than low-carbon technologies), fewer carbon emissions will accompany the same economic growth. A more formal analysis would take these trends into account.

In Figure 3, several of the points of intersection to which we are calling attention involve negative emissions from Annex I. Negative emissions have two possible meanings. A later section of this paper explores a world where technologies that actually remove CO_2 from the atmosphere, thereby tackling both safety and fairness, are widely deployed and "count" as negative emissions. But negative emissions can also be understood to be the result of trade in cumulative emissions, where, for example, money is paid by Annex I to Non-Annex I so that Annex I can emit more in the future and Non-Annex I can emit less. These trades produce movement down and to the right along a safety line. For example, the point at the intersection of ECPC1850 and 3000GtCO2, with roughly 200 GtCO2 of negative cumulative emissions from Annex I, could represent actual emissions at the intersection of the same safety curve with ECPC1990, but the purchase of about 550 GtCO2 by Annex I from Non-Annex I.


A market in cumulative emissions could increase economic efficiency, to the extent that it takes advantage of low-cost abatement opportunities wherever they occur. In particular, it could also hasten the arrival of low-cost green technology options in the developing world, if it results in an augmentation of the capital investments already expected to occur mostly there.

However, it is not at all obvious that a market in cumulative emissions can become a vehicle for justice (Eckersely 2009, Ott and Sachs, 2002). With today's large disparities in wealth and quality of governance, such a market could lead to early transactions that were regretted later. Clearly, new, very strong institutions would be required. The experience of CDM has already revealed major problems concerning credit verification and quality certification of the projects involved (Wara and Victor 2008). Moreover, there is the issue of scale. CDM, the largest existing offset market and likely to continue in some version for years to come, is far smaller in scale than the trading that is envisioned here. It is hard to conceive of an exchange of many hundreds of GtCO₂, which – as seen in Figure 3 – is needed to move from ECPC2005 to ECPC1850.

Minimum Cumulative Emissions after 2005

In Figures 2 and 3 the origin (where the two axes cross) represents zero further emissions after 2005 for both Annex I and Non-Annex I. But emissions have already occurred since 2005, and further emissions are inevitable even if both Annex I and Non-Annex I climb down from their current emissions rapidly. It is useful to identify lines in the space of these Figures that correspond *to Minimal Cumulative Emissions*

(MCE) after 2005 for Annex I and Non-Annex I. The MCEs of Annex I and Non-Annex I are shown pictorially in Figure 4, Panel a, as a vertical and a horizontal line, respectively, drawn at locations that will be discussed below. The bands between the axes and these lines are forbidden outcomes, unless there is trading in cumulative emissions or (the subject of the next section and Panels b and c of Figure 4) negative-emission technology arrives.






Figure 4: In Panel a, minimum cumulative emissions after 2005 (MCE), shown as a pair of dashed lines, are added to Figure 3; their positions are explained in the text. In Panels b and c, a total of $1000~\rm GtCO_2$ of negative emissions (see next section) are added to Panel a – in two different ways: in Panel b, half are allocated to Annex 1 and half to Non-Annex 1, while all are allocated to Non-Annex 1 in Panel c. The color coded background shows "average" equilibrium temperature rise (the 50% case). See Figure 3 for the corresponding color coded bands for the two bounds of "very likely" range.

Many considerations should be accounted for in determining the positions of the MCE lines of Figure 4, Panel a. First, consider minimum *global* cumulative emissions. One must include the 150 GtCO₂ of global emissions from fossil fuels and deforestation over the past five years (for Annex I and Non-Annex I, approximately 75 GtCO₂ each). Also, one must allow for societal inertia, which will constrain emissions reduction over the next few decades. Even with great effort, the world cannot reduce its future emissions to zero instantly. Mitigation over the next few decades will be dominated by available technology options (Pacala and Socolow 2004) and will be achieved in sectors of the economy that are known to resist change. The fossil fuel system now providing 85% of the world's primary energy will not be replaced suddenly. For example, it has been estimated that roughly 500 GtCO₂ will be emitted globally by the currently existing energy infrastructure over its lifetime (Davis et. al 2010).

A rough estimate of minimal future global cumulative emissions from 2005 through 2100 is provided by considering twelve energy-economy-climate models that have been evaluated in an international model-comparison exercise, EMF22 (Clarke et. al 2009). For each model, a lower bound was produced for global cumulative emissions, consistent with achieving various climate stabilization targets under alternative policy architectures and assumptions about mitigation technologies and socio-economics pathways¹². Averaging over the twelve models, minimum global cumulative emissions are 1700 GtCO₂ (2500 GtCO₂-eq when counting also non-CO2 gases¹³). For simplicity we set minimum cumulative global emissions after 2005 at 2000 GtCO₂.

As for the separate lower bounds for Annex 1 and Non-Annex 1, in Figure 4, Panel a, we assign 500 to Annex I^{14} and 1500 to Non-Annex I^{15} . This allocation is intended to take into account the difficulty Non-Annex I can expect to face in the short term, given the high value of fossil fuels for development at this time.

Figure 4, Panel a, reveals that only two of the 16 safe-fair points are beyond the forbidden zone, and one more is on the boundary. Trading in cumulative emissions can move all the points on the safety lines for

¹² The publicly available EMF22 data set provides information on emissions for all Kyoto gases, land-use emissions, and CO₂ removal from the atmosphere as a result of bioenergy with CCS (BECS) and of afforestation – two of the so-called "negative emission" technologies (see next section). In order to compute emissions *gross* of CO₂ removal, we estimate the effect of BECS using an average coefficient of 2.5GtC/100EJ (Azar et. al. 2010) and also correct for afforestation.

¹³ For each model, we compute the minimum cumulative global emissions (2005-2100) across the various scenarios. This procedure could somewhat overestimate the lowest carbon budget attainable by each model since only a subset of climate stabilization targets was explored (450eq, 550eq, 650eq). Yet, the most stringent one (450e) is very demanding, thus producing a quite low bound.

¹⁴ This estimate of the MCE for Annex I can be understood as follows: 1) One starts with the 75 GtCO2 emitted over the past five years. 2) One takes seriously the goals enunciated recently by many Annex I governments that require approximately a linear descent to an 80% emission reduction relative to 2010 values by 2050, thereby averaging 9 GtCO₂/yr over 40 years and adding another 360 GtCO₂ to cumulative emissions. The emissions rate for Annex I in 2050, 3 GtCO₂/yr, is 2 tCO₂/capita. 3) One further assumes that emissions fall (linearly) by another factor of two in the second half century to 1.5 GtCO₂/yr (1 tCO₂/capita), contributing another 112.5 GtCO₂. Rounding off, the sum of these three contributions results in an MCE for Annex I of about 500 GtCO₂.

¹⁵ This estimate of the MCE for Non-Annex I can be understood as follows: 1) One starts with the 75 GtCO2 emitted over the past five years. 2) One assumes an emissions trajectory from 2010 to 2050 that allows for growth in fossil fuel emissions before a decline sets in. Non-Annex I emissions rise linearly from 15 GtCO2 in 2010 to 20 GtCO2 in 2030 and then decline linearly to return in 2050 of 15 GtCO2, or 2 tCO2 per capita, the same value per capita in that year as for Annex I. 3) One assumes a subsequent linear decline from 2050 to 2100 along a path with the same per capita values as for Annex I, thereby falling to 7.5 GtCO2 in 2100, adding another 562.5 GtCO2. Rounding off the sum, upward, results in an MCE for Non-Annex I of roughly 1500 GtCO2.

4000 and 3000 GtCO₂ into the allowed region and it can move all the points on the safety line at 2000 GtCO₂ approximately to the corner where the two MCE lines intersect. But even with unlimited trading the points on the 1000 GtCO₂ safety line cannot be brought into the feasibility space, meaning that the most stringent of our four stabilization targets remains out of reach. In short, resolving the safety-fairness conundrum is more difficult for more ambitious targets than for less ambitious ones. It is hardly surprising that the trend towards stricter targets has lead to more alarm about the potential to achieve fairness.

Negative Emissions via Technology

The pursuit of the twin goals of safety and fairness would benefit from new technologies that enable moving down and left in Figures 2, 3 and 4 in this paper. Such technologies include not only those that provide very low emissions but also those that remove CO_2 from the atmosphere. Other words for CO_2 removal technologies are negative-emission technologies and engineered CO_2 sinks. They require manipulation of the global carbon cycle – for example, the deliberate transfer of CO_2 from the atmosphere to plants, soil, ocean, or deep underground in porous rock formations.

Among the proposed technological approaches are 1) biological sequestration of carbon in forests and soils, 2) CO₂ capture while processing biomass for power and fuels, followed by CO₂ sequestration below ground, 3) biological CO₂ removal from the atmosphere at the ocean surface (e.g., using plankton), and 4) direct air capture of CO₂ using chemical absorbers. There is no assurance that technologies of this kind can be deployed in this century at the scale required, nor that the concomitant, nearly complete decarbonization of the economy can be achieved. Costs are key and hard to predict, since none of these technologies has been commercialized. There are also major uncertainties regarding the effectiveness, costs, and environmental impacts of CO₂ removal technologies (The Royal Society 2009; American Physical Society 2011).

The figures in this paper suggest that a useful scale for "globally significant" removal of CO₂ from the atmosphere is the removal of 1000 GtCO₂. In Figure 4, Panels b and c, we consider two arbitrary assignments of 1000 GtCO₂ of negative emissions. In Panel b the shares are equal: 500 GtCO₂ to Annex I and 500 GtCO₂ to Non-Annex I. By contrast, in Panel c all negative emissions are assigned to Annex 1. The 500:500 allowance exactly compensates Annex I for its minimum cumulative emissions, bringing the vertical MCE line back to the vertical axis and resulting in eight safe-fair pairs becoming "allowed"-- all those with positive net cumulative emission allowances for Annex I. (Two 1000 GtCO₂ points are excluded -- just barely.) The alternative allowance, which assigns industrialized countries the whole carbon dioxide removal program, produces twelve safe-fair pairs (there are four more allowed points in Panel c than in Panel b), largely because that allocation scheme assigns the effort to a smaller share of population.

How to assign any specific negative emissions undertaking to any specific country, or even to Annex I vs. Non-Annex I, is not at all clear. Should the allocation depend on who pays or where the program is

hosted, for example? At present, deforestation and afforestation are credited in carbon accounting to the country whose land is affected. However, another accounting scheme is under development, as financial transfers from industrialized countries to developing countries are considered that would fund carbon-motivated forest management in developing countries while crediting emissions reductions to industrialized countries. As for CO₂ removal efforts that occur within the global commons rather than within national boundaries, such as CO₂ transfer from the atmosphere to the ocean, it would seem that only an allocation based on who pays could make sense.

The sequestration of $1000 \, \text{GtCO}_2$ from the atmosphere would require huge investments and innovation. In many versions, associated land or ocean impacts would be central concerns. The $1000 \, \text{GtCO}_2$ absorption task, if assigned to the second half of this century, translates into a removal rate of $20 \, \text{GtCO}_2$ per year, which is two-thirds of the emissions rate today¹⁶.

Conclusions

In this paper we have provided a framework for thinking quantitatively about the trade-off between climate safety and fairness. Both matter, since goal setting and equity are intertwined in international climate change negotiations (Heyward 2007, den Elzen and Hohne, 2008, Ding et al. 2010). We associate levels of safety with cumulative global emissions. The starting point of our fairness principle is a view of the atmosphere as a common-property resource belonging equally to everyone in the world. The result is that an extra five tons of CO₂ of emissions are allowed in Non-Annex I for each extra ton of CO₂ emissions allowed in Annex I. This definition can also be extended back into the past, thereby combining the concepts of a right to emit and historical responsibility. This is in line with some recent analyses and policy proposals, but it is hardly unique. Many alternative definitions of fairness can be devised, expressing many alternative formulations of global justice and its application to climate change (Bodanski 2004).

We have introduced a few simple concepts, along with rough estimates of their magnitudes, to promote quantitative discussion. Minimum Cumulative Emissions (MCE) capture the reality of long-lived energy infrastructure, current emissions-reduction commitments, and the lead long times required to develop alternatives to replace the current fossil-energy infrastructure. We estimate global Minimum Cumulative Emissions (MCE) at 2000 GtCO₂ and find that these emissions (in the absence of the deployment of negative emissions technology) already limit the chance of avoiding a 2°C temperature rise to just above 50% (see Table 1). When we further assign these 2000 GtCO₂ of global emissions so that 500 GtCO₂ go to Annex I and 1500 GtCO₂ go to Non-Annex I, and restrict our attention to the 2000 GtCO₂ safety line, none of our four fairness conditions is satisfied (see Figure 4). For this case even ECPC2005 (which ignores all emissions prior to 2005 and is the most limited of the four visions of fairness) is inconsistent with an

16 Note that, in general, removal of 1 tCO₂ from the atmosphere does not result in exactly one ton of reduction in atmospheric CO₂, because it will be accompanied by adjustments in the oceans and vegetation to a changed atmospheric concentration. At the ocean surface, dissolved CO₂ will be transferred to the atmosphere, undoing some of the removal; other effects (deep ocean currents, forest responses) are more difficult to predict.

MCE for Annex 1 of 500 GtCO₂, since it allows Annex 1 only one-sixth of future emissions, or 330 GtCO₂ in this case. To realize even ECPC2005, 170 GtCO₂ of Non-Annex I cumulative emissions would need to be purchased by Annex I.

Invoking the possibility of realizing 1000 GtCO₂ of negative emissions and changing no other assumptions, the chance of avoiding a 2°C temperature rise exceeds 95%. A larger fraction of the targets are accessible and stricter ECPC rules are allowed under this technology scenario, though the exact consequences for fairness depend on how negative emissions are assigned. However, achieving 1000 GtCO₂ of negative emissions via engineered sinks will require a combination of monumental investment and extraordinary innovation. At present there is no reason to expect cheap, environmentally attractive, and scalable versions of these technologies to make a timely entrance into the space of options. As a consequence, counting on these technologies to provide the path to the simultaneous realization of safety and fairness is unwise.

Our mapping also considers future cumulative global emissions that exceed 2000 $GtCO_2$, specifically 3000 and 4000 $GtCO_2$. Higher emissions, of course, push the world into less safe territory. Figure 4, Panel a, confirms that, when no historical emissions are counted (ECPC2005), the 500-2500 split of 3000 $GtCO_2$ of global emissions allocates to Annex 1 exactly its estimated minimal cumulative emissions. Stronger fairness conditions are only realizable with trading – as much as 700 $GtCO_2$ of exchange for "full" historical responsibility (ECPC1850).

The recent trend towards stricter targets (more "safety"), associated with further developments in climate science and the rapid rise in global emissions in the recent past, has yet not taken cognizance of its impacts on various criteria of fairness. Our paper shows quantitatively, however, just how difficult meeting both objectives actually is, when a narrow definition of fairness in terms of equal per capita shares of global emissions is reconciled with stringent climate stabilization targets. Adding historical responsibility to the definition of fairness makes the reconciliation even more difficult – substantially more difficult. And all targets become harder to meet if emissions continue unabated for another 10 or 20 years. The challenges for both developed and developing countries, in this calculus, are immense.

We wish again to alert the reader to the shortcomings of a definition of fairness in terms of per capita access to the atmosphere for individual emissions. Associating equity with the right to emit CO₂ inadequately captures the more critical right of everyone to seek and achieve a higher standard of living. Once climate change is seriously addressed, priority will be given to reducing the CO₂ emissions associated with any given level of human welfare. Throughout the future global economy, less energy will be required to achieve the same amenity (mobility or comfort, for example) and lower carbon emissions will accompany the same energy expenditures. Such trends will not eliminate the difficult trade-offs between safety and equity, but they will weaken them.

The formalism presented here for dealing with historical emissions equates CO_2 emissions entitlements at all times – a convenient first step whose principal virtue is simplicity. Especially important for the further development of our approach would be a more sophisticated accounting for the steady lowering through time of the CO_2 emissions required for the satisfaction of human needs. We strongly encourage

an exploration of alternative conceptualizations of the historical dimensions of equity that take the evolution of relevant features the global economy into account.

To summarize, our investigation shows the interplay of safety and fairness under different assumptions about historical emissions, trading in cumulative emissions, residual emissions, and negative emissions. It is meant to provide an instructive tool to treat safety and fairness simultaneously when exploring the problem of international burden-sharing. The Figures in our paper provide a reality check on the reader's preferences regarding safety and fairness. Our intention is to encourage iteration over such preferences.

References

Agarwal. Anil, and S. Narain (1991), "Global Warming in an Unequal World: A Case of Environmental Colonialism," Centre for Science and Environment (New Delhi, India).

American Physical Society (2011) *Direct Air Capture of CO₂ with Chemicals*. Available at http://www.aps.org/policy/reports/popa-reports/loader.cfm?csModule=security/getfile&PageID=244407

Aslam AM (2002) "Equal per capita entitlements: a key to global participation on climate change?" In: Baumert KA, Blanchard O, Llosa S, and Perkaus J (eds) *Building on the Kyoto Protocol: Options for Protecting the Climate*, World Resources Institute, Washington

Azar, Christian, Kristian Lindgren, Michael Obersteiner, Keywan Riahi, Detlef P. van Vuuren, K. Michel G. J. den Elzen, Kenneth Möllersten, and Eric D. Larson (2010) "The feasibility of low CO2 concentration targets and the role of bio-energy with carbon capture and storage (BECCS)" *Climatic Change*, 100:195-202

Baer, P., John Harte, Barbara Haya, Antonia V. Herzog, John Holdren, Nathan E. Hultman, Daniel M. Kammen, Richard B. Norgaard, and Leigh Raymond (2000) "Equity and Greenhouse Gas Responsibility" *Science* 289 (5488), 2287

Bodansky, Daniel (2004) "International Climate Efforts Beyond 2012: A Survey of Approaches," prepared for the Pew Center on Global Climate Change

Bode, Sven (2004) "Equal Emissions per Capita over Time – A Proposal to Combine Responsibility and Equity of Rights," *European Environment*, Volume 14 Issue 5, Pages 300 – 316

CAIT (2010), Climate Analysis Indicators Tool (CAIT) (Washington, DC: World Resources Institute, 2010). Available at http://cait.wri.org.

Chakravarty, S., A. Chikkatur, H. deConinck, S. Pacala, R. Socolow, and M. Tavoni (2009) "Sharing Global CO₂ Emission Reductions Among One Billion High Emitters", *Proceedings of National Academy of Science*, vol. 106 no. 29 11884-11888.

Clarke, L.E., J.A.Edmonds, V.Krey, R.G.Richels, S.Rose, and M.Tavoni (2009), "International Climate Policy Architectures: Overview of the EMF22 International Scenarios," *Energy Economics*, 31 S64–S81

Davis, S., K. Caldeira, and H. Matthews (2010) "Future CO2 Emissions and Climate Change from Existing Energy Infrastructure," *Science* 329 (5997), 1330. [DOI: 10.1126/science.1188566]

Ding Z.L., Duan X.N., Ge Q.S., et al. (2009) "Control of atmospheric CO₂ concentrations by 2050: A calculation on the emission rights of different countries". *Sci China Ser D-Earth Sci*, 2009, 52(10): 1447-1469

Ding Z.L., Duan X.N., Ge Q.S, and Zhang Z.Q. (2010) "On the major proposals for carbon emission reduction and some related issues", *Sci China Ser D-Earth Sci*, 2010, 53(2): 159-172

Eckersley, Robyn (2009) "Just Carbon Trading?", in *Climate Change and Social Justice*, edited by Jeremy Moss, Melbourne University Press

den Elzen, M. and N. Hohne (2008) "Reductions of greenhouse gas emissions in Annex I and non-Annex I countries for meeting concentration stabilisation targets," *Climatic Change* (2008) 91:249–274

Grasso, Marco (2007) "A normative ethical framework in climate change" Climatic Change 81:223-246

Grubb M (1995) "Seeking fair weather: ethics and the international debate on climate change". *Int Aff* 71 (3):463–496

He J., Chen W., Teng F., and Liu B. (2009) "Long-term climate change mitigation target and carbon permit allocation," Adv. Clim. Change Res., 2009, 5 (Suppl.): 78-85

Heyward, Madeleine (2007) "Equity and international climate change negotiations: a matter of perspective" *Climate Policy* 7: 518–534

Houghton, R.A. (2008), "Carbon Flux to the Atmosphere from Land-Use Changes: 1850-2005". In *TRENDS: A Compendium of Data on Global Change*. Carbon Dioxide Information Analysis Center, Oak Ridge National Laboratory, U.S. Department of Energy, Oak Ridge, Tenn., U.S.A. http://cdiac.ornl.gov/trends/landuse/houghton/houghton.html

Intergovernmental Panel on Climate Change (2005) *Carbon Dioxide Capture and Storage*, Cambridge University Press, UK. pp 431.

Kanitkar, T., T. Jayaraman, M. DSouza, P. Purkayastha, D. Raghunandan, and R. Talwar (2009) "How Much 'Carbon Space' Do We Have? Physical Constraints on India's Climate Policy and Its Implications," *Economic and Political Weekly*, Vol. 44, No. 41 and 42, October 10 - October 23, 2009.

Kanitkar, T., T. Jayaraman, M. D'Souza, M. Sanwal, P. Purkayastha, R. Talwar, and D. Raghunandan (2010) Discussion paper in conference on "Global Carbon Budgets and Burden Sharing in Mitigation Actions," Tata Institute of Social Sciences, Mumbai, 28-29 June 2010. http://moef.nic.in/downloads/public-information/tiss-conference-cc-2010.pdf.

Meyer, Aubrey (2000) Contraction & Convergence. Green Book Ltd, Dartington.

Muller, Benito (2001b) "Varieties of distributive justice in climate change". Clim Change 48:273–288.

Neumayer, E. (2000). "In defence of historical accountability for greenhouse gas emissions." *Ecological Economics*, 33, 185–192.

Ott, Hermann E. and Wolfgang Sachs (2002) "The Ethics of International Emissions Trading", in *Ethics, Equity, and International Negotiations on Climate Change* 159-68 (Luiz Pinguelli-Rosa and Mohan Munasinghe eds. 2002)

Oberheitmann, A. (2010) "A new post-Kyoto climate regime based on per-capita cumulative CO₂-emission rights—rationale, architecture and quantitative assessment of the implication for the CO2," *Mitigation and Adaptation Strategies for Global Change*, Springer, vol. 15(2), pages 137-168, February.

Pacala, S. and R. Socolow (2004). "Stabilization Wedges: Solving the Climate Problem for the Next 50 Years with Current Technologies," *Science* 305, 968-972 (2004)

Pan Jiahua (2008) "Carbon Budget for Basic Needs Satisfaction: implications for international equity and Sustainability." World Economics and Politics, 2008 (1): 35-42

Posner, Eric A. and Cass R. Sunstein (2008) "Justice and Climate Change." Discussion Paper 08-04, Harvard Project on International Climate Agreements, Belfer Center for Science and International Affairs, Harvard Kennedy School, September 2008.

Royal Society (2009) *Geoengineering the Climate: Science, Governance and Uncertainty*, http://royalsociety.org/geoengineeringclimate/

Sagar, A. D. (2000) "Wealth, Responsibility, and Equity: Exploring an Allocation Framework for Global GHG Emissions", 45 *Climatic Change* 511 (2000)

Stern N. (2009) "Key Elements of a Global Deal on Climate Change", London School of Economics and Political Science, London, UK.

Shukla PR (1999) "Justice, equity and efficiency in climate change: a developing country perspective". In: Toth F. (ed) Fair Weather? Equity Concerns in Climate Change. Earthscan, London

Solomon, S. et al. (2010) Stabilization Targets for Atmospheric Greenhouse Gas Concentrations, National Academies Press.

Tavoni, M., and R. Tol (2010) "Counting only the hits? The risk of underestimating the costs of stringent climate policy", *Climatic Change* 2010, **100**:769–778

van Vuuren, D., M. den Elzen, P. Lucas, B. Eickhout, B. Strengers, B. van Ruijven, S. Wonink, and R. van Houdt (2007) "Stabilizing greenhouse gas concentrations at low levels: an assessment of reduction strategies and costs," *Climatic Change*, doi:10.1007/s/10584-006-9172-9.

van Vuuren, D., J. van Vliet, and E. Stehfest (2009) "Future bio-energy potential under various natural constraints," *Energy Policy* 37 (2009), 4220–4230

WBGU (German Advisory Council on Global Change) (2009) "Solving the climate dilemma: The budget approach," http://www.wbgu.de/wbgu_sn2009_en.pdf

Wara, M.W. and D.G. Victor (2008) "A realistic policy on international carbon offsets," Program on Energy and Sustainable Development, Stanford University, Working paper no. 74.

Wise, Marshall, Katherine Calvin, Allison Thomson, Leon Clarke, Benjamin Bond-Lamberty, Ronald Sands, Steven J. Smith, Anthony Janetos, and James Edmonds (2009) "Implications of limiting CO_2 concentrations for land use and energy," *Science* 29 May 2009: Vol. 324. no. 5931, pp. 1183 – 1186.







Figure 1



Non-Annex I cumulative emissions (GtCO $_{\mathbb{Z}}$)



Non-Annex I cumulative emissions (GtCO $_{\mathbb{S}}$)



Non-Annex I cumulative emissions (GtCO₂)

Figure 2






Figure 3



Mon-Annex I cumulative emissions (GtCO $_{\rm Z})$






Figure 4

NOTE DI LAVORO DELLA FONDAZIONE ENI ENRICO MATTEI

Fondazione Eni Enrico Mattei Working Paper Series

Our Note di Lavoro are available on the Internet at the following addresses:

http://www.feem.it/getpage.aspx?id=73&sez=Publications&padre=20&tab=1
http://papers.ssrn.com/sol3/JELJOUR_Results.cfm?form_name=journalbrowse&journal_id=266659
http://ideas.repec.org/s/fem/femwpa.html
http://www.econis.eu/LNG=EN/FAM?PPN=505954494
http://ageconsearch.umn.edu/handle/35978
http://www.bepress.com/feem/

NOTE DI LAVORO PUBLISHED IN 2011

Sp. 2.2011 Alexander Golub, Daiju Narita and Matthias G.W. Schmidt: Uncertainty in Integrated Assessment Models of Climate Change, Etherative Analytical Approaches	SD	1.2011	Anna Alberini, Will Gans and Daniel Velez-Lopez: Residential Consumption of Gas and Electricity in the U.S.: The Role of Prices and Income
SD 3.2010 Reyer Gerlagh and Nicole A. Mathys: Energy Abundance, Trade and Industry Location SD 4.2010 Melania Michett and Renato Nunes Rosa: Afforestation and Timber Management Compliance Strategies Climate Policy. A Computable General Equilibrium Analysis	SD	2.2011	Alexander Golub, Daiju Narita and Matthias G.W. Schmidt: <u>Uncertainty in Integrated Assessment Models of</u>
Melania Michetti and Renato Nunes Rosa: Afforestation and Timber Management Compliance Strategies Climate Policy. A Computable General Equilibrium Analysis SD 5.2011	SD	2 2010	
Climate Policy. A Computable General Equilibrium Analysis			
Clean Technologies	30	4.2010	
Sergio Mariotti, Marco Mutinelli, Marcella Nicolini and Lucia Piscitello: Productivity Spillovers from Foreign MNEs on Domestic Manufacturing Eirms: Is Co-location Always a Plus?	SD	5.2011	Hassan Benchekroun and Amrita Ray Chaudhuri: "The Voracity Effect" and Climate Change: The Impact of
GC 9.2011 Bin Dong and Benno Torgler: Democracy, Property Rights, Income Equality, and Corruption SD 9.2011 Bin Dong and Benno Torgler: Corruption and Social Interaction: Evidence from China SD 11.2011 Elisa Lanzi, Elena Verdolini and Ivan Hašôlic: Efficiency, Improving Fossil Fuel Technologies for Electrici Generation: Data Selection and Trends SED 11.2011 Stergios Athanassoglou: Efficient Random Assignment under a Combination of Ordinal and Cardin Information on Preferences SD 12.2011 Robin Cross, Andrew J. Plantinga and Robert N. Stavins: The Value of Terroir: Hedonic Estimation. Vineyard Sale Prices SD 13.2011 Charles F. Mason and Andrew J. Plantinga: Contracting for Impure Public Goods: Carbon Offsets and Additionality. SD 14.2011 Alain Ayong Le Kama, Aude Pommeret and Fabien Prieur: Optimal Emission Policy under the Risk. Inverseible Pollution SD 15.2011 Philippe Quirion, Julie Rozenberg, Olivier Sassi and Adrien Vogt-Schilb: How CO2 Capture and Storage Carlo Carraro and Emanuele Massetti: Energy and Climate Change in China SD 17.2011 Zhong/kiang Zhang: Effective Environmental Protection in the Context of Government Decentralization SD 18.2011 Stergios Athanassoglou and Anastasios Sepapadesa: Pollution Control: When, and How, to be Precautious SD 19.2011 Jürate Jaraite and Corrado Di Maria: Efficiency, Productivity and Environmental Policy. A Case Study. Power Generation in the Elisa Cardo Carrato on Anastasios Sexpapadesa: Pollution Control: When, and How, to be Precautious SD 21.2011 Giulio Cainelli, Massimiliano Mozzanti and Sandro Montresor: Environmental Innovations, Local Networi and Internationalization SD 21.2011 Gierard Mondello: Hazardous Activities and Civil Strict Liability: The Regulator's Dilemma SD 22.2011 Haiyan Xu and ZhongXiang Zhang: ATrend Deduction Model of Fluctuating Oil Prices An Alternative Perspective SD 24.2011 Emanuele Massetti: A Tale of Two Countries; Emissions Scenarios for China and India Xavier Pautrel: Abatement Technology and the Environment-Growth Neaus with Education D	IM	6.2011	Sergio Mariotti, Marco Mutinelli, Marcella Nicolini and Lucia Piscitello: <u>Productivity Spillovers from Foreign</u>
SD 10.2011 Bin Dong and Benno Torgler: Corruption and Social Interaction: Evidence from China	GC	7.2011	Marco Percoco: The Fight Against Geography: Malaria and Economic Development in Italian Regions
SD 10.2011 Elisa Lanzi, Elena Verdolini and Ivan Haščič: Efficiency Improving Fossil Fuel Technologies for Electrici Generation: Data Selection and Trends	GC	8.2011	Bin Dong and Benno Torgler: <u>Democracy, Property Rights, Income Equality, and Corruption</u>
SD 11.2011 Stergios Athanassoglou: Efficient Random Assignment under a Combination of Ordinal and Cardin Information on Preferences	GC	9.2011	Bin Dong and Benno Torgler: Corruption and Social Interaction: Evidence from China
SD 11.2011 Stergios Athanassoglou: Efficient Random Assignment under a Combination of Ordinal and Cardin Information on Preferences Robin Cross, Andrew J. Plantinga and Robert N. Stavins: The Value of Terroir: Hedonic Estimation Vineyard Sale Prices SD 13.2011 Charles F. Mason and Andrew J. Plantinga: Contracting for Impure Public Goods: Carbon Offsets are Additionality Alain Ayong Le Kama, Aude Pommeret and Fabien Prieur: Optimal Emission Policy under the Risk Interversible Pollution Philippe Quirion, Julie Rozenberg, Olivier Sassi and Adrien Vogt-Schilb: How CO2 Capture and Storage Cambridge Carlo Carraro and Emanuele Massetti: Energy and Climate Change in China SD 17.2011 Stergios Athanassoglou and Anastasios Xepapadeas: Pollution Control: When, and How, to be Precautious SD 19.2011 Stergios Athanassoglou and Anastasios Xepapadeas: Pollution Control: When, and How, to be Precautious SD 20.2011 Grard Mondello: Hazardous Activities and Civil Strict Liability: The Regulator's Dilemma Haiyan Xu and ZhongXiang Zhang: ATrend Deduction Model of Fluctuating Oil Prices Athanasios Lapatinas, Anastasia Litina and Efficiency Productivity and Environmental Policy Acase Study Power Generation in the EU SD 23.2011 Athanasios Lapatinas, Anastasia Litina and Efficiency So Sartzetakis: Corruption and Invironmental Polic An Alternative Perspective SD 24.2011 Emanuele Massetti: ATale of Two Countries: Emissions Scenarios for China and India An Alternative Perspective SD 25.2011 Xavier Pautrel: Abatement Technology and the Environment-Growth Nexus with Education Dionysis Latinopoulos and Effichios Sartzetakis: Optimal Exploitation of Groundwater and the Potential fa Tradable Permit System in Irrigated Agriculture SD 29.2011 Stergios Athanassoglou, Glenn Sheriff, Tobias Siegfried and Woonghee Tim Huh: Optimal Mechanisms for Heterogeneous Multi-cell Aquifers Stergios Athanassoglou, Glenn Sheriff, Tobias Siegfried and Woonghee Tim Huh: Optimal Mechani	SD	10.2011	Elisa Lanzi, Elena Verdolini and Ivan HašČiČ: Efficiency Improving Fossil Fuel Technologies for Electricity
Robin Cross, Andrew J. Plantinga and Robert N. Stavins: The Value of Terroir: Hedonic Estimation Vineyard Sale Prices	SD	11.2011	Stergios Athanassoglou: Efficient Random Assignment under a Combination of Ordinal and Cardinal
SD 13.2011 Charles F. Mason and Andrew J. Plantinga: Contracting for Impure Public Goods: Carbon Offsets ar Additionality SD 14.2011 Alain Ayong Le Kama, Aude Pommeret and Fabien Prieur: Optimal Emission Policy under the Risk Irreversible Pollution SD 15.2011 Philippe Quirion, Julie Rozenberg, Olivier Sassi and Adrien Vogt-Schilb: How CO2 Capture and Storage Ca Mitigate Carbon Leakage SD 16.2011 Carlo Carraro and Emanuele Massetti: Energy and Climate Change in China SD 17.2011 Storagica Athanassoglou and Anastasios Xepapadeas: Pollution Control: When, and How, to be Precautious SD 19.2011 Stergios Athanassoglou and Anastasios Xepapadeas: Pollution Control: When, and How, to be Precautious SD 19.2011 Jürate Jaraite and Corrado Di Maria: Efficiency, Productivity and Environmental Policy: A Case Study- Power Generation in the EU SD 20.2011 Giulio Cainelli, Massimiliano Mozzanti and Sandro Montresor: Environmental Innovations, Local Networi and Internationalization SD 21.2011 Giulio Cainelli, Massimiliano Mozzanti and Sandro Montresor: Environmental Innovations, Local Networi and Internationalization SD 21.2011 Haiyan Xu and ZhongXiang Zhang: A Trend Deduction Model of Fluctuating Oil Prices An Alternative Perspective SD 24.2011 Haiyan Xu and ZhongXiang Zhang: A Trend Deduction Model of Fluctuating Oil Prices An Alternative Perspective SD 24.2011 Xavier Pautrel: Abatement Technology and the Environment-Growth Nexus with Education SD 25.2011 Xavier Pautrel: Abatement Technology and the Environment-Growth Nexus with Education SD 27.2011 Benno Torgler and Marco Piatti. A Century of American Economic Review SD 27.2011 Benno Torgler and Marco Piatti. A Century of American Economic Review SD 28.2011 Stergios Athanassoglou, Glenn Sheriff, Tobias Siegfried and Woonghee Tim Huh: Optimal Mechanisms for Heterogeneous Multi-cell Aquifers SD 30.2011 Junko Mochizuki and ZhongXiang Zhang: Inflationary Effect of Oil-Price Shocks in an Imperfect Market: Partial Transmission Input-output Analysis SD 30.2011 Junko Mochizuki and Zhong	SD	12.2011	Robin Cross, Andrew J. Plantinga and Robert N. Stavins: The Value of Terroir: Hedonic Estimation of
SD 14.2011 Alain Ayong Le Kama, Aude Pommeret and Fabien Prieur: Optimal Emission Policy under the Risk Irreversible Pollution	SD	13.2011	Charles F. Mason and Andrew J. Plantinga: Contracting for Impure Public Goods: Carbon Offsets and
SD 15.2011 Philippe Quirion, Julie Rozenberg, Olivier Sassi and Adrien Vogt-Schills: How CO2 Capture and Storage Cambridge Carbon Leakage Carlo Carraro and Emanuele Massetti: Energy and Climate Change in China	SD	14.2011	Alain Ayong Le Kama, Aude Pommeret and Fabien Prieur: Optimal Emission Policy under the Risk of
SD16.2011Carlo Carraro and Emanuele Massetti: Energy and Climate Change in ChinaSD17.2011ZhongXiang Zhang: Effective Environmental Protection in the Context of Government DecentralizationSD18.2011Stergios Athanassoglou and Anastasios Xepapadeas: Pollution Control: When, and How, to be PrecautiousSD19.2011Jürate Jaraite and Corrado Di Maria: Efficiency, Productivity and Environmental Policy: A Case Study - Power Generation in the EUSD20.2011Giulio Cainelli, Massimiliano Mozzanti and Sandro Montresor: Environmental Innovations, Local NetworkSD21.2011Gérard Mondello: Hazardous Activities and Civil Strict Liability: The Regulator's DilemmaSD22.2011Haiyan Xu and ZhongXiang Zhang: A Trend Deduction Model of Fluctuating Oil PricesSD23.2011Athanasios Lapatinas, Anastasia Litina and Eftichios S. Sartzetakis: Corruption and Environmental Polic An Alternative PerspectiveSD24.2011Emanuele Massetti: A Tale of Two Countries: Emissions Scenarios for China and IndiaSD25.2011Xavier Pautrel: Abatement Technology and the Environment-Growth Nexus with EducationSD26.2011Dionysis Latinopoulos and Eftichios Sartzetakis: Optimal Exploitation of Groundwater and the Potential fra Tradable Permit System in Irrigated AgricultureSD27.2011Benno Torgler and Marco Piatti. A Century of American Economic ReviewSD28.2011Stergios Athanassoglou, Glenn Sheriff, Tobias Siegfried and Woonghee Tim Huh: Optimal Mechanisms fractionersSD30.2011Junko Mochizuki and ZhongXiang Zhang: Inflationary Effect of Oil-Price Shocks in an Imperfect Market: Partial Transm	SD	15.2011	Philippe Quirion, Julie Rozenberg, Olivier Sassi and Adrien Vogt-Schilb: How CO2 Capture and Storage Can
SD	SD	16 2011	
Stergios Athanassoglou and Anastasios Xepapadeas: Pollution Control: When, and How, to be Precautious Jorate Jaraite and Corrado Di Maria: Efficiency, Productivity and Environmental Policy: A Case Study - Power Generation in the EU Giulio Cainelli, Massimiliano Mozzanti and Sandro Montresor: Environmental Innovations, Local Network and Internationalization Gérard Mondello: Hazardous Activities and Civil Strict Liability: The Regulator's Dilemma Gérard Mondello: Hazardous Activities and Civil Strict Liability: The Regulator's Dilemma Haiyan Xu and ZhongXiang Zhang: A Trend Deduction Model of Fluctuating Oil Prices An Alternative Perspective Emanuele Massetti: A Tale of Two Countries: Emissions Scenarios for China and India SD 25.2011 Xavier Pautrel: Abatement Technology and the Environment-Growth Nexus with Education Dionysis Latinopoulos and Efficibios Sartzetakis: Optimal Exploitation of Groundwater and the Potential fra Tradable Permit System in Irrigated Agriculture SD 27.2011 Sengios Athanassoglou, Glenn Sheriff, Tobias Siegfried and Woonghee Tim Huh: Optimal Mechanisms for Heterogeneous Multi-cell Aquifers SD 29.2011 Libo Wu, Jing Li and ZhongXiang Zhang: Inflationary Effect of Oil-Price Shocks in an Imperfect Market: Partial Transmission Input-output Analysis SD 30.2011 Junko Mochizuki and ZhongXiang Zhang: Environmental Security and its Implications for China's Foreig Relations SD 31.2011 Teng Fei, He Jiankun, Pan Xunzhang and Zhang Chi: How to Measure Carbon Equity: Carbon Gini Ind. Based on Historical Cumulative Emission Per Capita SD 32.2011 Dirk Rübbelke and Pia Weiss: Environmental Regulations, Market Structure and Technological Progress Renewable Energy Technology — A Panel Data Study on Wind Turbines SD 33.2011 Nicola Doni and Giorgio Ricchiuti: Market Equilibrium in the Presence of Green Consumers and Responsib			
SD			
SD 20.2011 Giulio Cainelli, Massimiliano Mozzanti and Sandro Montresor: Environmental Innovations, Local Network and Internationalization			
and Internationalization Gérard Mondello: Hazardous Activities and Civil Strict Liability: The Regulator's Dilemma SD 22.2011 Haiyan Xu and ZhongXiang Zhang: A Trend Deduction Model of Fluctuating Oil Prices SD 23.2011 Athanasios Lapatinas, Anastasia Litina and Eftichios S. Sartzetakis: Corruption and Environmental Police An Alternative Perspective SD 24.2011 Emanuele Massetti: A Tale of Two Countries: Emissions Scenarios for China and India SD 25.2011 Xavier Pautrel: Abatement Technology and the Environment-Growth Nexus with Education SD 26.2011 Dionysis Latinopoulos and Eftichios Sartzetakis: Optimal Exploitation of Groundwater and the Potential for a Tradable Permit System in Irrigated Agriculture SD 27.2011 Benno Torgler and Marco Piatti. A Century of American Economic Review SD 28.2011 Stergios Athanassoglou, Glenn Sheriff, Tobias Siegfried and Woonghee Tim Huh: Optimal Mechanisms for Heterogeneous Multi-cell Aquifers SD 29.2011 Libo Wu, Jing Li and ZhongXiang Zhang: Inflationary Effect of Oil-Price Shocks in an Imperfect Market: Partial Transmission Input-output Analysis SD 30.2011 Junko Mochizuki and ZhongXiang Zhang: Environmental Security and its Implications for China's Foreig Relations SD 31.2011 Teng Fei, He Jiankun, Pan Xunzhang and Zhang Chi: How to Measure Carbon Equity: Carbon Gini Ind. Based on Historical Cumulative Emission Per Capita SD 32.2011 Dirk Rübbelke and Pia Weiss: Environmental Regulations, Market Structure and Technological Progress Renewable Energy Technology — A Panel Data Study on Wind Turbines SD 33.2011 Nicola Doni and Giorgio Ricchiuti: Market Equilibirium in the Presence of Green Consumers and Responsib	30	17.2011	
SD 21.2011 Gérard Mondello: Hazardous Activities and Civil Strict Liability: The Regulator's Dilemma SD 22.2011 Haiyan Xu and ZhongXiang Zhang: A Trend Deduction Model of Fluctuating Oil Prices SD 23.2011 Athanasios Lapatinas, Anastasia Litina and Eftichios S. Sartzetakis: Corruption and Environmental Polic An Alternative Perspective SD 24.2011 Emanuele Massetti: A Tale of Two Countries: Emissions Scenarios for China and India SD 25.2011 Xavier Pautrel: Abatement Technology and the Environment-Growth Nexus with Education SD 26.2011 Dionysis Latinopoulos and Eftichios Sartzetakis: Optimal Exploitation of Groundwater and the Potential for a Tradable Permit System in Irrigated Agriculture SD 27.2011 Benno Torgler and Marco Piatti. A Century of American Economic Review SD 28.2011 Stergios Athanassoglou, Glenn Sheriff, Tobias Siegfried and Woonghee Tim Huh: Optimal Mechanisms for Heterogeneous Multi-cell Aquifers SD 29.2011 Libo Wu, Jing Li and ZhongXiang Zhang: Inflationary Effect of Oil-Price Shocks in an Imperfect Market: Partial Transmission Input-output Analysis SD 30.2011 Junko Mochizuki and ZhongXiang Zhang: Environmental Security and its Implications for China's Foreig Relations SD 31.2011 Teng Fei, He Jiankun, Pan Xunzhang and Zhang Chi: How to Measure Carbon Equity: Carbon Gini Ind. Based on Historical Cumulative Emission Per Capita SD 32.2011 Dirk Rübbelke and Pia Weiss: Environmental Regulations, Market Structure and Technological Progress Renewable Energy Technology — A Panel Data Study on Wind Turbines SD Nicola Doni and Giorgio Ricchiuti: Market Equilibrium in the Presence of Green Consumers and Responsib	SD	20.2011	
SD 22.2011 Haiyan Xu and ZhongXiang Zhang: A Trend Deduction Model of Fluctuating Oil Prices SD 23.2011 Athanasios Lapatinas, Anastasia Litina and Eftichios S. Sartzetakis: Corruption and Environmental Polic An Alternative Perspective SD 24.2011 Emanuele Massetti: A Tale of Two Countries: Emissions Scenarios for China and India SD 25.2011 Xavier Pautrel: Abatement Technology and the Environment-Growth Nexus with Education SD 26.2011 Dionysis Latinopoulos and Eftichios Sartzetakis: Optimal Exploitation of Groundwater and the Potential for a Tradable Permit System in Irrigated Agriculture SD 27.2011 Benno Torgler and Marco Piatti. A Century of American Economic Review SD 28.2011 Stergios Athanassoglou, Glenn Sheriff, Tobias Siegfried and Woonghee Tim Huh: Optimal Mechanisms for Heterogeneous Multi-cell Aquifers SD 29.2011 Libo Wu, Jing Li and ZhongXiang Zhang: Inflationary Effect of Oil-Price Shocks in an Imperfect Market: Partial Transmission Input-output Analysis SD 30.2011 Junko Mochizuki and ZhongXiang Zhang: Environmental Security and its Implications for China's Foreign Relations SD 31.2011 Teng Fei, He Jiankun, Pan Xunzhang and Zhang Chi: How to Measure Carbon Equity: Carbon Gini Individual Dirk Rübbelke and Pia Weiss: Environmental Regulations, Market Structure and Technological Progress Renewable Energy Technology — A Panel Data Study on Wind Turbines SD 33.2011 Nicola Doni and Giorgio Ricchiuti: Market Equilibrium in the Presence of Green Consumers and Responsib	SD	21.2011	
SD 23.2011 Athanasios Lapatinas, Anastasia Litina and Eftichios S. Sartzetakis: Corruption and Environmental Polic An Alternative Perspective SD 24.2011 Emanuele Massetti: A Tale of Two Countries:Emissions Scenarios for China and India SD 25.2011 Xavier Pautrel: Abatement Technology and the Environment-Growth Nexus with Education SD 26.2011 Dionysis Latinopoulos and Eftichios Sartzetakis: Optimal Exploitation of Groundwater and the Potential for a Tradable Permit System in Irrigated Agriculture SD 27.2011 Benno Torgler and Marco Piatti. A Century of American Economic Review SD 28.2011 Stergios Athanassoglou, Glenn Sheriff, Tobias Siegfried and Woonghee Tim Huh: Optimal Mechanisms for Heterogeneous Multi-cell Aquifers SD 29.2011 Libo Wu, Jing Li and ZhongXiang Zhang: Inflationary Effect of Oil-Price Shocks in an Imperfect Market: Partial Transmission Input-output Analysis SD 30.2011 Junko Mochizuki and ZhongXiang Zhang: Environmental Security and its Implications for China's Foreign Relations SD 31.2011 Teng Fei, He Jiankun, Pan Xunzhang and Zhang Chi: How to Measure Carbon Equity: Carbon Gini Indon Based on Historical Cumulative Emission Per Capita SD 32.2011 Dirk Rübbelke and Pia Weiss: Environmental Regulations, Market Structure and Technological Progress Renewable Energy Technology — A Panel Data Study on Wind Turbines SD 33.2011 Nicola Doni and Giorgio Ricchiuti: Market Equilibrium in the Presence of Green Consumers and Responsib	SD		
 SD 24.2011 Emanuele Massetti: A Tale of Two Countries: Emissions Scenarios for China and India SD 25.2011 Xavier Pautrel: Abatement Technology and the Environment-Growth Nexus with Education SD 26.2011 Dionysis Latinopoulos and Eftichios Sartzetakis: Optimal Exploitation of Groundwater and the Potential for a Tradable Permit System in Irrigated Agriculture SD 27.2011 Benno Torgler and Marco Piatti. A Century of American Economic Review SD 28.2011 Stergios Athanassoglou, Glenn Sheriff, Tobias Siegfried and Woonghee Tim Huh: Optimal Mechanisms for Heterogeneous Multi-cell Aquifers SD 29.2011 Libo Wu, Jing Li and ZhongXiang Zhang: Inflationary Effect of Oil-Price Shocks in an Imperfect Market: Partial Transmission Input-output Analysis SD 30.2011 Junko Mochizuki and ZhongXiang Zhang: Environmental Security and its Implications for China's Foreign Relations SD 31.2011 Teng Fei, He Jiankun, Pan Xunzhang and Zhang Chi: How to Measure Carbon Equity: Carbon Gini India Based on Historical Cumulative Emission Per Capita SD 32.2011 Dirk Rübbelke and Pia Weiss: Environmental Regulations, Market Structure and Technological Progress Renewable Energy Technology — A Panel Data Study on Wind Turbines SD 33.2011 Nicola Doni and Giorgio Ricchiuti: Market Equilibrium in the Presence of Green Consumers and Responsib 			Athanasios Lapatinas, Anastasia Litina and Eftichios S. Sartzetakis: Corruption and Environmental Policy:
SD 25.2011 Xavier Pautrel: Abatement Technology and the Environment-Growth Nexus with Education SD 26.2011 Dionysis Latinopoulos and Eftichios Sartzetakis: Optimal Exploitation of Groundwater and the Potential for a Tradable Permit System in Irrigated Agriculture SD 27.2011 Benno Torgler and Marco Piatti. A Century of American Economic Review SD 28.2011 Stergios Athanassoglou, Glenn Sheriff, Tobias Siegfried and Woonghee Tim Huh: Optimal Mechanisms for Heterogeneous Multi-cell Aquifers SD 29.2011 Libo Wu, Jing Li and ZhongXiang Zhang: Inflationary Effect of Oil-Price Shocks in an Imperfect Market: Partial Transmission Input-output Analysis SD 30.2011 Junko Mochizuki and ZhongXiang Zhang: Environmental Security and its Implications for China's Foreign Relations SD 31.2011 Teng Fei, He Jiankun, Pan Xunzhang and Zhang Chi: How to Measure Carbon Equity: Carbon Gini Individual Based on Historical Cumulative Emission Per Capita SD 32.2011 Dirk Rübbelke and Pia Weiss: Environmental Regulations, Market Structure and Technological Progress Renewable Energy Technology — A Panel Data Study on Wind Turbines SD 33.2011 Nicola Doni and Giorgio Ricchiuti: Market Equilibrium in the Presence of Green Consumers and Responsib	SD	24 2011	
SD 26.2011 Dionysis Latinopoulos and Eftichios Sartzetakis: Optimal Exploitation of Groundwater and the Potential for a Tradable Permit System in Irrigated Agriculture SD 27.2011 Benno Torgler and Marco Piatti. A Century of American Economic Review SD 28.2011 Stergios Athanassoglou, Glenn Sheriff, Tobias Siegfried and Woonghee Tim Huh: Optimal Mechanisms for Heterogeneous Multi-cell Aquifers SD 29.2011 Libo Wu, Jing Li and ZhongXiang Zhang: Inflationary Effect of Oil-Price Shocks in an Imperfect Market: Partial Transmission Input-output Analysis SD 30.2011 Junko Mochizuki and ZhongXiang Zhang: Environmental Security and its Implications for China's Foreign Relations SD 31.2011 Teng Fei, He Jiankun, Pan Xunzhang and Zhang Chi: How to Measure Carbon Equity: Carbon Gini Industated on Historical Cumulative Emission Per Capita SD 32.2011 Dirk Rübbelke and Pia Weiss: Environmental Regulations, Market Structure and Technological Progress Renewable Energy Technology — A Panel Data Study on Wind Turbines SD 33.2011 Nicola Doni and Giorgio Ricchiuti: Market Equilibrium in the Presence of Green Consumers and Responsib			
a Tradable Permit System in Irrigated Agriculture SD 27.2011 Benno Torgler and Marco Piatti. A Century of American Economic Review SD 28.2011 Stergios Athanassoglou, Glenn Sheriff, Tobias Siegfried and Woonghee Tim Huh: Optimal Mechanisms for Heterogeneous Multi-cell Aquifers SD 29.2011 Libo Wu, Jing Li and ZhongXiang Zhang: Inflationary Effect of Oil-Price Shocks in an Imperfect Market: Partial Transmission Input-output Analysis SD 30.2011 Junko Mochizuki and ZhongXiang Zhang: Environmental Security and its Implications for China's Foreign Relations SD 31.2011 Teng Fei, He Jiankun, Pan Xunzhang and Zhang Chi: How to Measure Carbon Equity: Carbon Gini Indusased on Historical Cumulative Emission Per Capita SD 32.2011 Dirk Rübbelke and Pia Weiss: Environmental Regulations, Market Structure and Technological Progress Renewable Energy Technology — A Panel Data Study on Wind Turbines SD 33.2011 Nicola Doni and Giorgio Ricchiuti: Market Equilibrium in the Presence of Green Consumers and Responsib			
SD 28.2011 Stergios Athanassoglou, Glenn Sheriff, Tobias Siegfried and Woonghee Tim Huh: Optimal Mechanisms for Heterogeneous Multi-cell Aquifers SD 29.2011 Libo Wu, Jing Li and ZhongXiang Zhang: Inflationary Effect of Oil-Price Shocks in an Imperfect Market: Partial Transmission Input-output Analysis SD 30.2011 Junko Mochizuki and ZhongXiang Zhang: Environmental Security and its Implications for China's Foreign Relations SD 31.2011 Teng Fei, He Jiankun, Pan Xunzhang and Zhang Chi: How to Measure Carbon Equity: Carbon Gini Individual Based on Historical Cumulative Emission Per Capita SD 32.2011 Dirk Rübbelke and Pia Weiss: Environmental Regulations, Market Structure and Technological Progress Renewable Energy Technology — A Panel Data Study on Wind Turbines SD 33.2011 Nicola Doni and Giorgio Ricchiuti: Market Equilibrium in the Presence of Green Consumers and Responsib	30	20.2011	a Tradable Permit System in Irrigated Agriculture
Heterogeneous Multi-cell Aquifers SD 29.2011 Libo Wu, Jing Li and ZhongXiang Zhang: Inflationary Effect of Oil-Price Shocks in an Imperfect Market: Partial Transmission Input-output Analysis SD 30.2011 Junko Mochizuki and ZhongXiang Zhang: Environmental Security and its Implications for China's Foreig Relations SD 31.2011 Teng Fei, He Jiankun, Pan Xunzhang and Zhang Chi: How to Measure Carbon Equity: Carbon Gini Individual Based on Historical Cumulative Emission Per Capita SD 32.2011 Dirk Rübbelke and Pia Weiss: Environmental Regulations, Market Structure and Technological Progress Renewable Energy Technology — A Panel Data Study on Wind Turbines SD 33.2011 Nicola Doni and Giorgio Ricchiuti: Market Equilibrium in the Presence of Green Consumers and Responsib	SD	27.2011	Benno Torgler and Marco Piatti. <u>A Century of American Economic Review</u>
SD 29.2011 Libo Wu, Jing Li and ZhongXiang Zhang: Inflationary Effect of Oil-Price Shocks in an Imperfect Market: Partial Transmission Input-output Analysis SD 30.2011 Junko Mochizuki and ZhongXiang Zhang: Environmental Security and its Implications for China's Foreig Relations SD 31.2011 Teng Fei, He Jiankun, Pan Xunzhang and Zhang Chi: How to Measure Carbon Equity: Carbon Gini Industry Based on Historical Cumulative Emission Per Capita SD 32.2011 Dirk Rübbelke and Pia Weiss: Environmental Regulations, Market Structure and Technological Progress Renewable Energy Technology — A Panel Data Study on Wind Turbines SD 33.2011 Nicola Doni and Giorgio Ricchiuti: Market Equilibrium in the Presence of Green Consumers and Responsib	SD	28.2011	Stergios Athanassoglou, Glenn Sheriff, Tobias Siegfried and Woonghee Tim Huh: Optimal Mechanisms for
SD 30.2011 Junko Mochizuki and ZhongXiang Zhang: Environmental Security and its Implications for China's Foreign Relations SD 31.2011 Teng Fei, He Jiankun, Pan Xunzhang and Zhang Chi: How to Measure Carbon Equity: Carbon Gini Independent Based on Historical Cumulative Emission Per Capita SD 32.2011 Dirk Rübbelke and Pia Weiss: Environmental Regulations, Market Structure and Technological Progress Renewable Energy Technology — A Panel Data Study on Wind Turbines SD 33.2011 Nicola Doni and Giorgio Ricchiuti: Market Equilibrium in the Presence of Green Consumers and Responsib	SD	29.2011	Libo Wu, Jing Li and ZhongXiang Zhang: Inflationary Effect of Oil-Price Shocks in an Imperfect Market: A
SD 31.2011 Teng Fei, He Jiankun, Pan Xunzhang and Zhang Chi: How to Measure Carbon Equity: Carbon Gini Ind. Based on Historical Cumulative Emission Per Capita SD 32.2011 Dirk Rübbelke and Pia Weiss: Environmental Regulations, Market Structure and Technological Progress Renewable Energy Technology — A Panel Data Study on Wind Turbines SD 33.2011 Nicola Doni and Giorgio Ricchiuti: Market Equilibrium in the Presence of Green Consumers and Responsib	SD	30.2011	Junko Mochizuki and ZhongXiang Zhang: Environmental Security and its Implications for China's Foreign
SD 32.2011 Dirk Rübbelke and Pia Weiss: Environmental Regulations, Market Structure and Technological Progress Renewable Energy Technology — A Panel Data Study on Wind Turbines SD 33.2011 Nicola Doni and Giorgio Ricchiuti: Market Equilibrium in the Presence of Green Consumers and Responsib	SD	31.2011	Teng Fei, He Jiankun, Pan Xunzhang and Zhang Chi: How to Measure Carbon Equity: Carbon Gini Index
SD 33.2011 Nicola Doni and Giorgio Ricchiuti: Market Equilibrium in the Presence of Green Consumers and Responsib	SD	32.2011	Dirk Rübbelke and Pia Weiss: Environmental Regulations, Market Structure and Technological Progress in
	SD	33.2011	Nicola Doni and Giorgio Ricchiuti: Market Equilibrium in the Presence of Green Consumers and Responsible

SD	34.2011	Gérard Mondello: Civil Liability, Safety and Nuclear Parks: Is Concentrated Management Better?
SD	35.2011	Walid Marrouch and Amrita Ray Chaudhuri: International Environmental Agreements in the Presence of
		Adaptation
ERM	36.2011	Will Gans, Anna Alberini and Alberto Longo: Smart Meter Devices and The Effect of Feedback on Residential
		Electricity Consumption: Evidence from a Natural Experiment in Northern Ireland
ERM	37.2011	William K. Jaeger and Thorsten M. Egelkraut: Biofuel Economics in a Setting of Multiple Objectives &
		<u>Unintended Consequences</u>
CCSD	38.2011	Kyriaki Remoundou, Fikret Adaman, Phoebe Koundouri and Paulo A.L.D. Nunes: Are Preferences for
		Environmental Quality Sensitive to Financial Funding Schemes? Evidence from a Marine Restoration
CCCD	39.2011	Programme in the Black Sea
CCSD	39.2011	Andrea Ghermanti and Paulo A.L.D. Nunes: <u>A Global Map of Costal Recreation Values: Results From a Spatially Explicit Based Meta-Analysis</u>
CCSD	40.2011	Andries Richter, Anne Maria Eikeset, Daan van Soest, and Nils Chr. Stenseth: Towards the Optimal
CCSD	40.2011	Management of the Northeast Arctic Cod Fishery
CCSD	41.2011	Florian M. Biermann: A Measure to Compare Matchings in Marriage Markets
CCSD	42.2011	Timo Hiller: Alliance Formation and Coercion in Networks
CCSD	43.2011	Sunghoon Hong: Strategic Network Interdiction
CCSD	44.2011	Arnold Polanski and Emiliya A. Lazarova: <u>Dynamic Multilateral Markets</u>
CCSD	45.2011	Marco Mantovani, Georg Kirchsteiger, Ana Mauleon and Vincent Vannetelbosch: Myopic or Farsighted? An
		Experiment on Network Formation
CCSD	46.2011	Rémy Oddou: The Effect of Spillovers and Congestion on the Segregative Properties of Endogenous
	.=	Jurisdiction Structure Formation
CCSD	47.2011	Emanuele Massetti and Elena Claire Ricci: Super-Grids and Concentrated Solar Power: A Scenario Analysis
ERM	48.2011	with the WITCH Model Matthias Kalkuhl, Ottmar Edenhofer and Kai Lessmann: Renewable Energy Subsidies: Second-Best Policy or
ERIVI	40.2011	Fatal Aberration for Mitigation?
CCSD	49.2011	ZhongXiang Zhang: Breaking the Impasse in International Climate Negotiations: A New Direction for
CCSD	15.2011	Currently Flawed Negotiations and a Roadmap for China to 2050
CCSD	50.2011	Emanuele Massetti and Robert Mendelsohn: Estimating Ricardian Models With Panel Data
CCSD	51.2011	Y. Hossein Farzin and Kelly A. Grogan: Socioeconomic Factors and Water Quality in California
CCSD	52.2011	Dinko Dimitrov and Shao Chin Sung: Size Monotonicity and Stability of the Core in Hedonic Games
ES	53.2011	Giovanni Mastrobuoni and Paolo Pinotti: Migration Restrictions and Criminal Behavior: Evidence from a
		Natural Experiment
ERM	54.2011	Alessandro Cologni and Matteo Manera: On the Economic Determinants of Oil Production. Theoretical
ED14	55.0044	Analysis and Empirical Evidence for Small Exporting Countries
ERM	55.2011	Alessandro Cologni and Matteo Manera: Exogenous Oil Shocks, Fiscal Policy and Sector Reallocations in Oil
ERM	56.2011	<u>Producing Countries</u> Morgan Bazilian, Patrick Nussbaumer, Giorgio Gualberti, Erik Haites, Michael Levi, Judy Siegel, Daniel M.
LIXIVI	30.2011	Kammen and Joergen Fenhann: Informing the Financing of Universal Energy Access: An Assessment of
		Current Flows
CCSD	57.2011	Carlo Orecchia and Maria Elisabetta Tessitore: Economic Growth and the Environment with Clean and Dirty
		Consumption
ERM	58.2011	Wan-Jung Chou, Andrea Bigano, Alistair Hunt, Stephane La Branche, Anil Markandya and Roberta
		Pierfederici: Households' WTP for the Reliability of Gas Supply
ES	59.2011	Maria Comune, Alireza Naghavi and Giovanni Prarolo: Intellectual Property Rights and South-North
		Formation of Global Innovation Networks
ES	60.2011	Alireza Naghavi and Chiara Strozzi: Intellectual Property Rights, Migration, and Diaspora
CCSD	61.2011	Massimo Tavoni, Shoibal Chakravarty and Robert Socolow: <u>Safe vs. Fair: A Formidable Trade-off in Tackling</u>
		Climate Change