

# Monetary transmission right from the start: on the information content of the eurosystem's main refinancing operations

Puriya Abbassi (Deutsche Bundesbank and GSME Mainz)

Dieter Nautz (Freie Universität Berlin)

Discussion Paper Series 1: Economic Studies No 24/2011

Discussion Papers represent the authors' personal opinions and do not necessarily reflect the views of the Deutsche Bundesbank or its staff.

**Editorial Board:** 

Klaus Düllmann Frank Heid Heinz Herrmann Karl-Heinz Tödter

Deutsche Bundesbank, Wilhelm-Epstein-Straße 14, 60431 Frankfurt am Main, Postfach 10 06 02, 60006 Frankfurt am Main

Tel +49 69 9566-0 Telex within Germany 41227, telex from abroad 414431

Please address all orders in writing to: Deutsche Bundesbank, Press and Public Relations Division, at the above address or via fax +49 69 9566-3077

Internet http://www.bundesbank.de

Reproduction permitted only if source is stated.

ISBN 978-3-86558-756-5 (Printversion) ISBN 978-3-86558-757-2 (Internetversion)

#### Abstract

The Eurosystem's main refinancing operations (MRO) are key for the interbank money market and the monetary transmission process in the euro area. This paper investigates how money market rates respond to the information revealed by various aspects of an MRO auction outcome. Our results confirm that the level of MRO rates governed short-term money market rates before the financial crisis. Since the start of the financial crisis, however, the information content of MRO rates has changed. While the levels of MRO rates have lost much of their pre-crisis significance, the spread between the weighted average and the marginal MRO rate has become an important barometer for the actual situation in the money market during the crisis.

*Keywords*: Monetary Policy Implementation; Central bank auctions; European Central Bank; Money markets and Financial Crisis;

JEL classification: E43; E52; E58; D44

### Non-technical Summary

The relation between the Eurosystem's main refinancing (MRO) rates and the money market is key for the monetary transmission process in the euro area. The liquidity supply through MROs should ensure that short-term money market rates closely follow the MRO rates and that their volatility remains well contained. This central aim of monetary policy implementation has never been an easy task. Even before the financial crisis, a puzzling and unintended upward trend in the spread between the European overnight rate (Eonia) and the MRO rates indicated that the monetary transmission mechanism is not sufficiently understood. Since the start of the financial crisis, spreads between the ECB's main refinancing rates and the money market rates have been huge and persistent. In order to shed more light on the very beginning of the monetary transmission process in the euro area, this paper investigated how money market rates respond to new information revealed by an MRO auction outcome before and during the financial crisis.

Our results show that the financial crisis changed the information content of MRO auctions in two important ways. First, we find that the information contained in the levels of the MRO rates has significantly declined since the outbreak of the crisis in August 2007. The second change in the information content of MRO auctions concerns the role of the MRO spread, i.e. the difference between the weighted average and the marginal MRO rate. While MRO spreads have been virtually negligible before the crisis, they have been increasing sharply since the outbreak of the crisis. Our results indicate that the MRO spreads stirred by banks' safety bids acted as a stress barometer unfolding the actual tensions in the money market. This additional information about the actual situation in the money market did not only affect the behavior of current short-term money market rates. The significant response of longer-term Eonia swap rates and of the implied volatility of Euribor futures suggest that the market regarded the prevailing liquidity frictions revealed by the MRO spread as a longer-term problem rather than a transitory phenomenon.

### Nicht-technische Zusammenfassung

Der Zusammenhang zwischen den Hauptrefinanzierungsgeschäften des Eurosystems und dem Geldmarkt spielt eine entscheidende Rolle für den geldpolitischen Transmissionskanal in der Eurozone. Die Liquiditätsbereitstellung über Hauptrefinanzierungsgeschäfte soll eine Steuerung der kurzfristigen Geldmarktzinsen mittels Hauptrefinanzierungszinssätzen gewährleisten und Unsicherheit am Geldmarket vermeiden. Dieses zentrale Ziel der geldpolitischen Implementierung erwies sich aber bislang als eine große Herausforderung. Denn bereits vor der jüngsten Finanzkrise konnte schon beobachtet werden, dass der Tagesgeldsatz (Eonia) weniger den Signalen des geldpolitischen Kurses (über die Hauptrefinanzierungssätze) folgte. Dies deutet darauf hin, dass der geldpolitische Transmissionsmechanismus bisher unzureichend erforscht wurde. Seit Anbeginn der Finanzkrise erreichte diese Zinsspanne besorgniserregend hohe Werte, die zudem auch persistent zu sein schienen. Um die erste Stufe des monetären Transmissionskanals besser verstehen zu lernen, untersucht dieses Papier den Informationsgehalt der Ergebnisse der Hauptrefinanzierungsgeschäfte für den europäischen Geldmarkt.

Unsere Ergebnisse zeigen, dass sich seit der Finanzkrise der Informationsgehalt der Hauptrefinanzierungsgeschäfte in zweierlei Hinsicht verändert hat. Zum einen finden wir, dass seit August 2007 im Level der Hauptrefinanzierungszinssätze deutlich geringere Information enthalten ist. Und zum anderen stellen wir fest, dass die Differenz zwischen dem Volumen gewichteten und dem marginalen Zinssatz nun eine besondere Rolle eingenommen hat. Während diese Differenz vor der Krise klein war, wurde sie nach August 2007 durch "Sicherheitsgebote" inflationiert. Damit fungiert diese Differenz gewissermaßen als Gradmesser für die zugrundeliegenden Verspannungen am Geldmarkt und vermittelt den Marktteilnehmern so wichtige Information. Diese zusätzliche Information scheint auch für längerfristige Geldmarktzinsen relevant zu sein. Die Reaktion der längerfristiger Eonia Zinsswaps sowie der impliziten Volatilität von Euribor Termingeschäften deutet darauf hin, dass der Markt offenkundig davon ausging, dass die Verspannungen am Geldmarkt nicht kurzfristig wieder verschwinden würden.

# Contents

1	Intr	oduction	1
2	The wor	Role of MRO Auctions in the Eurosystem's Operational Frame- k	3
	2.1	Monetary Policy Implementation	3
	2.2	Overnight Rate Dynamics, MRO Results, and the Martingale Hypothesis	5
	2.3	Measuring the Money Market Response to an MRO Auction Outcome	6
3	The	Response of Money Market Rates to MRO Auction Outcomes	8
	3.1	The MRO Auction Outcomes: Variables and Predictions	8
	3.2	The Econometric Specification	11
4	The	Information Content of MRO Auctions: Empirical Results	12
	4.1	The Response of Money Market Rates to MRO Auctions before the Fi-	
		nancial Crisis	12
	4.2	The Response of Money Market Rates to the MRO Auctions during the	
		Financial Crisis	15
	4.3	MRO Auctions and Longer-Term Interest Rates during the Crisis	15
	4.4	MRO Auctions and the Volatility of Euribor Futures Rates during the	
		Crisis	17
5	Con	cluding Remarks	19
$\mathbf{A}$	Figu	ıres	20
в	Stru	actural Break Test	22
С	Fore	ecast Equation of Number of Bidders	23

# List of Tables

1	Expected response of the money market rates to MRO auction outcomes .	11
2	The money market response to an MRO outcome	14
3	The longer-term money market response to an MRO outcome during the	
	crisis	16
4	The response of implied volatility to an MRO outcome during the crisis $% \left( {{{\bf{n}}_{\rm{c}}}} \right)$ .	18
5	Quandt-Andrews unknown breakpoint test	23

# List of Figures

1	The interest rate corridor of the Eurosystem	4
2	The spread between the MRO rates (in percent) $\ldots \ldots \ldots \ldots \ldots 2$	0
3	The MRO's cover-to-bid ratio	0
4	The number of bidders in MROs 2	1
5	Updated forecasts minus forecasted autonomous factors around MROs (in	
	EUR billions)	1

### Monetary Transmission Right from the Start: On the Information Content of the Eurosystem's Main Refinancing Operations<sup>\*</sup>

#### 1 Introduction

Weekly main refinancing operations (MROs) are of overwhelming importance for the monetary policy implementation of the European Central Bank (ECB). The liquidity supply in MROs should ensure that short-term money market rates closely follow the MRO rates and that their volatility remains well contained, see e. g. Cassola and Morana (2008) and Ejerskov et al. (2008). This central aim of monetary policy implementation has never been an easy task. Even before the financial crisis, a puzzling and unintended upward trend in the spread between the European overnight rate (Eonia) and the MRO rates indicated that the monetary transmission mechanism is not sufficiently understood, see Linzert and Schmidt (2011).<sup>1</sup> Since the start of the financial crisis, spreads between the Europystem's main refinancing rates and the money market rates have been huge and persistent. In order to shed more light on the very beginning of the monetary transmission process in the euro area, this paper investigates how the European money market responds to MRO auction outcomes.

On the allotment day, the Eurosystem publishes the number of bidders, total allot-

<sup>&</sup>lt;sup>\*</sup>Information on the authors: Puriya Abbassi: Deutsche Bundesbank, Wilhelm-Epstein-Straße 14, 60431 Frankfurt am Main, E-mail: puriya.abbassi@bundesbank.de, Dieter Nautz: Freie Universität Berlin, Institute for Statistics and Econometrics, Boltzmannstraße 20, 14195 Berlin, E-mail: dieter.nautz@fu-berlin.de. Support by the Deutsche Forschungsgemeinschaft (DFG) through CRC 649 "Economic Risk" is gratefully acknowledged. An earlier version of the paper circulated under the title 'Monetary Transmission Right from the Start: The (Dis)Connection Between the Money Market and the ECB's Main Refinancing Rates'. The research for this paper was partly conducted while Puriya Abbassi was guest researcher at the CRC 649 "Economic Risk" at the Humboldt-Universität Berlin and at the Monetary Policy Division of the ECB. We thank Andreas Barth, Sascha S. Becker, Vincent Brousseau, Gunda-Alexandra Detmers, Jens Eisenschmidt, Heinz Herrmann, Jan Scheithauer, Lars Winkelmann, Andreas Worms and Tobias Linzert for helpful comments and discussions. The opinions expressed in this paper do not necessarily reflect the opinions of the Bundesbank or its staff. Any remaining errors are the authors' alone.

<sup>&</sup>lt;sup>1</sup>In contrast to earlier estimates of the liquidity effect, the Eurosystem's pre-crisis provision of excess liquidity in MROs could not bring the Eonia back to its intended level, see European Central Bank (2006). In the U.S. the empirical relevance of the liquidity effect has been analyzed by e.g. Carpenter and Demiralp (2008) and Thornton (2008).

ment and total bids together with the marginal and the weighted average allotment rate of the MRO. All these variables may contain new information about the expected course of monetary policy and the situation in the money market. This paper assesses the role of MROs for the monetary transmission mechanism by estimating the response of money market rates to the various aspects of an MRO auction outcome.

Our study can be related to two groups of papers. First, there is a growing empirical literature on the dynamics and the volatility of overnight rates. Recent examples include Bartolini and Prati (2006), Pérez Quirós and Rodríguez Mendizábal (2006), Colarossi and Zaghini (2009), and Nautz and Scheithauer (2011). All these contributions investigate how distinguishing features of the central bank's operational framework influence the behavior of overnight rates. They do not focus on the response of the overnight rate to auction outcomes. The second group of papers explores banks' bidding behavior in central bank auctions, see e.g. Linzert et al. (2007), Bindseil et al. (2009), and Cassola et al. (2009). Using individual bidding data, it can be shown that money market conditions significantly affect banks' bidding behavior. These papers try to explain the auction outcome but do not consider its repercussions on the money market.

The current paper fills this gap and explores the impact of the Eurosystem's MRO auctions on short-term money market rates in the euro area using both daily and intraday data of overnight rates. Longer-term Eonia swap rates are employed to examine how the auctions affect market's expectations about future Eonia movements. Our results show that the recent crisis significantly impeded the first step of the monetary transmission mechanism. Before the financial crisis, MRO auction outcomes helped to stabilize the money market. If e.g. the spread between the Eonia and the new marginal MRO rate was above average, the Eonia would adjust accordingly. Since the outbreak of the crisis, however, the stabilizing effect of MRO auctions on the Eonia level has disappeared. The most relevant information is now contained in the MRO spread, i.e. the spread between the weighted average and the marginal MRO rate. While MRO spreads were virtually negligible before the crisis, they widened substantially in the period after August 2007, when banks increasingly submitted safety bids at high interest rates. Our empirical results show that the resulting MRO spread revealed new information about the actual situation in the money market.

The remainder of the paper is structured as follows. In Section 2, we briefly review the role of MRO auctions in the operational framework of the Eurosystem and consider the timing of the auctions. Section 3 introduces the auction variables, discusses their expected influence on the money market on the auction day, and presents the econometric model. Section 4 presents the empirical results on the impact of MRO auction outcomes on money market rates before and during the crisis. Section 5 summarizes our main results and offers some concluding remarks.

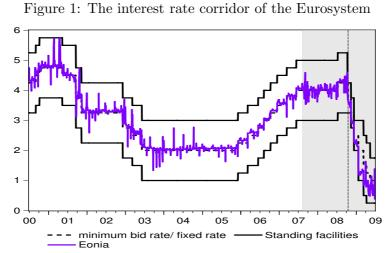
### 2 The Role of MRO Auctions in the Eurosystem's Operational Framework

#### 2.1 Monetary Policy Implementation

The Eurosystem implements its monetary policy through a framework in which the banking sector operates in a liquidity deficit vis-á-vis the Eurosystem. The weekly main refinancing operations (MROs) cover the bulk of banks' liquidity demand and play the pivotal role in signalling the monetary policy stance. From June 2000 until October 2008, MROs were conducted as variable rate tenders, i. e. as price-discriminatory multi-unit auctions where banks are allowed to submit multiple price-quantity bids. In variable rate tenders the resulting repo rates partially depend on the bids of the banks and, thus, are not under the Eurosystem's full control. Therefore, the Eurosystem pre-announces a minimum bid rate. The interest rates actually applied in the MROs can be viewed as the first step in the transmission of monetary policy and should determine the level of short-term interest rates in the euro area's money market.

Unlike the U.S. Federal Reserve Bank, the Eurosystem has never announced an explicit operational target for its monetary policy implementation, see e.g. Ho (2008). However, there is no doubt that the Eurosystem's liquidity policy aims at stabilizing the shortest money market rate, Eonia, to a level close to its main refinancing rates, see e.g. Cassola and Morana (2008) and Ejerskov et al. (2008). Figure 1 shows the corridor

in which the Eonia fluctuates between the rates of the two standing facilities and the minimum bid rate.



Notes: The light shaded area refers to the crisis period as of August 9, 2007. The dashed vertical line represents the Eurosystem's adoption of the fixed rate tender procedure with full allotment as of October 15, 2008.

On August 9, 2007 tensions surrounding assets backed by US sub-prime mortgages started to spill over into money markets around the world, leading to liquidity shortages in the money market. In the euro area, the Eonia rate rose substantially following an increased liquidity demand in the overnight market. More precisely, banks developed a preference to (over-)satisfy their liquidity needs at the earliest stage possible.<sup>2</sup> The Eurosystem adjusted its liquidity provision in its weekly MROs to this change of liquidity demand pattern. In order to account for the changes in the demand and supply of liquidity in the Eurosystem's MROs, we allow money markets to respond differently to auction results after August 2007. Therefore, we explore the link between the Eonia and MROs for the crisis and pre-crisis sample separately. In fact, splitting our sample on August 9, 2007 is also implied by structural breakpoint tests, see Section B in the Appendix.

After Lehman Brothers filed for bankruptcy on September 15, 2008, the crisis intensified. Banks became even more reluctant to engage in interbank money market trading

<sup>&</sup>lt;sup>2</sup>See Fecht et al. (2008) for a detailed analysis of banks liquidity demand pattern before the crisis.

and relied to an increasing extent upon the Eurosystem's refinancing operations, see e. g. Hauck and Neyer (2010). On October 15, 2008 the Eurosystem responded to the exacerbated crisis and switched from the variable rate tender format to a fixed rate full allotment policy, hence satisfying the full liquidity demand of the banking sector.<sup>3</sup> The information content of an auction outcome is very limited under this format: in a fixed rate tender, the repo rate is pre-announced and all MRO rates are equal by construction. Moreover, due to full allotment, the cover-to-bid ratio is always one. Therefore, in the following empirical analysis on the information content of MROs, we shall focus on the variable rate tender period.

# 2.2 Overnight Rate Dynamics, MRO Results, and the Martingale Hypothesis

The euro area financial institutions are obliged to hold a minimum amount of reserves with the Eurosystem. For the fulfilment of these required reserves, banks are granted an averaging scheme where compliance is judged over a reserve maintenance period. As a result, the reserve holdings on any day of a given maintenance period may be considered as perfect substitutes for purposes of satisfying reserve requirements on any other day within the same maintenance period. Hence, the overnight rate on a given Monday should be equal to the interest rate that banks' funds traders expect to hold on Tuesday on the basis of information available on Monday as to the value of Tuesday. The reason for this property is that any misalignment between the current overnight rate and its expected future value within the maintenance period would trigger attempts on the part of the banks to reschedule their fulfilment of reserve requirements for the remainder of the maintenance period. This in turn would ultimately lead to an equalization of interest rates, see Hamilton (1996) and Bindseil (2004a).

From an *ex ante* view, interest rates should therefore be constant within a maintenance period, i.e. the expected future overnight rates within a maintenance period should

<sup>&</sup>lt;sup>3</sup>On August 4, 2011 the Eurosystem decided to continue conducting its MROs as fixed rate tender procedures with full allotment for as long as necessary, and at least until the end of the last maintenance period of 2011 on 17 January 2012, see Eurosystem's press release webpage. For further explanations, refer to European Central Bank (2010).

never diverge from one day to the next. The logical implication of this argument is that interest rates should follow a martingale within the maintenance period. For the euro area, Würtz (2003), for instance, provides empirical evidence supporting the martingale hypothesis.

The martingale hypothesis, however, does not predict that actual overnight rates are constant from an *ex post* perspective. In fact, within a reserve maintenance period, money market rates should adjust to new and only new information and, in particular, to the unexpected components of an auction outcome. Following the martingale hypothesis, an MRO auction outcome, which contains new information for the money market during the respective reserve maintenance period, should affect the corresponding interest rates observed immediately after the auction results have been published. Therefore, our following empirical analysis on the information content of MRO auctions applies an event study approach and focuses on the response of money market rates on the auction day.

### 2.3 Measuring the Money Market Response to an MRO Auction Outcome

In the MROs of the Eurosystem, banks are invited to submit their bids from Monday 3:30 p.m. CET to Tuesday 9:30 a.m. CET. At Tuesday 11:20 a.m. CET, the Eurosystem communicates the auction outcome via its wire service. The response of the money market to an auction outcome should be reflected in overnight rates observed immediately after the auction results are available. Let  $i_b$  and  $i_a$  be the market rates valid <u>b</u>efore and <u>a</u>fter banks are informed about the auction outcomes. The money market response to the auction is then revealed in  $\Delta i = i_a - i_b$ . We measure  $\Delta i$  in three ways and thereby cover three main trading segments of the money market. First, in line with the empirical literature, we use daily data of the Eonia, the European Over-Night Index Average published by the Eurosystem.<sup>4</sup> Eonia rates refer to transactions carried out

<sup>&</sup>lt;sup>4</sup>The Eonia is based on a panel of approx. 50 banks with the highest business volume in the euro area money market, see http://www.euribor.org. Following European Central Bank (2007), the unsecured market remains mainly an overnight market segment, with roughly 70% of the volumes both in the lending and borrowing activities in the shortest maturity bucket.

before the closing of real-time gross settlement (RTGS) system at 6.00 p.m. CET and are published on the same evening. Since the bulk of money market transactions are carried out after the auction result is announced, the timing of MROs suggests to use Eonia rates of Monday  $(i_b)$  and Tuesday  $(i_a)$  to measure the money market reaction to an auction outcome.

If money markets react quickly to new information about the liquidity situation, the *average* overnight rate on the auction day might be only a poor approximation for  $i_a$  and similar problems may apply to  $i_b$ . Therefore, in a second specification of  $\Delta i$ , we use intra-day broker quotes collected from Reuters at 9:30 a. m. CET and 11:25 a. m. CET for  $i_b$  and  $i_a$ , respectively. These rates are very close to the end of bid submission and the announcement of the auction outcome. Yet the available intra-day data bears two shortcomings. Firstly, intra-day data cover only that part of the 'over the counter' (OTC) market trading that is processed through voice brokers. <sup>5</sup> Thus, transactions between banks directly are missing. And secondly, in contrast to the daily Eonia data, intra-day data only refer to unbinding quotes rather than actual transactions.

A third approximation of  $\Delta i$  uses daily data of Eonia swap rates with one-week maturity obtained from Reuters. The Eonia swap market, in general, serves as the main instrument to manage short-term interest risk exposures and covers roughly 40% of the overall OTC derivatives market, see e. g. European Central Bank (2007). The one-week swap rate corresponds to the maturity of the MROs and measures the expected average Eonia over the next week. Thus, it is less affected by outliers than the daily Eonia. Because MROs are conducted only once a week, the one-week Eonia swap rate cannot be affected by expectations about future auction outcomes at an auction day. Since March 2008, the announcement of Eonia swap rates has changed from 4:30 p.m. CET to 11 a.m. CET. In line with the timing of MROs, the definition of  $\Delta i$  is adjusted accordingly.

<sup>&</sup>lt;sup>5</sup>According to European Central Bank (2007), more than 90% of all interbank transactions in the OTC derivatives market (other than foreign exchange swaps) are traded directly or through voice brokers. Since data on bilateral trading is notoriously hard to obtain, we use transactions through voice brokers that account for 27% of the total turnover in OTC derivatives.

Starting with the first price-discriminatory multi-unit auction on June 27, 2000 we have collected 434 auctions until October 14, 2008. The intra-day data is only available for December 4, 2000 to June 17, 2008. For the sake of comparability, we will run all our regressions from December 4, 2000 to June 17, 2008. At the end of the reserve maintenance period, when no further MRO will be conducted, liquidity shortages or excess reserves can lead to dramatic increases of overnight rate volatility. It is well understood by the market that these seasonal interest rate fluctuations are temporary and unrelated to monetary policy signals, see e.g. Nautz and Offermanns (2008). To ensure that our results will not depend on the large Eonia movements at the very last day of the reserve period, we excluded the auctions performed at those particular days from our regressions.<sup>6</sup> After these sample adjustments, we are left with 282 and 33 auctions before and during the crisis, respectively.

### 3 The Response of Money Market Rates to MRO Auction Outcomes

#### 3.1 The MRO Auction Outcomes: Variables and Predictions

On the allotment day, the Eurosystem publishes (i) the marginal rate  $(r_m)$  of the MRO, (ii) the quantity weighted average rate  $(r_w)$  of all successful bids, (iii) total bids and total allotments, and (iv) the number of bidders. Section A in the Appendix provides a graphical illustration of these MRO auction results. All these variables may contain new information about the situation in the money market and the policy-intended interest rate level.

The *marginal rate* or stop-out rate of an MRO,  $r_m$ , depends on both the banks' bidding behavior and the Eurosystem's allotment decision. The martingale hypothesis suggests that the overnight rate valid immediately before the auction corresponds to the value of the marginal rate that banks' expect to prevail in the upcoming auction.

<sup>&</sup>lt;sup>6</sup>For the sake of robustness, the following observations were identified as outliers: the MRO with anomalous allotment one week after the terrorist attack on September 11, 2001 and on December 17, 2007, and the MRO distorted by the announcement of the six-month supplementary operation in April 2008.

Any deviation of the marginal rate from the overnight rate valid immediately before the auction,  $r_m - i_b$ , may then be considered to carry unexpected news. This, in turn, should affect the same day's interest rates, i. e. the overnight rate  $i_a$  should adjust accordingly. In an error-correction type adjustment equation of  $\Delta i$ , the coefficient of  $r_m - i_b$  is expected to be positive.

Before the crisis, the weighted average rate of an MRO,  $r_w$ , used to be only a few basis points above the marginal rate. By contrast, after August 2007, the MRO spread,  $r_w - r_m$ , increased up to 30 basis points, see Figure 2. Large MRO spreads reveal that the bulk of bids had been submitted at relatively high rates. The related literature provides several explanations for this phenomenon. According to Nyborg and Strebulaev (2004) and Fecht et al. (2011), large MRO spreads might be the result of banks' precautionary liquidity acquisition in times of uncertainty about the future liquidity situation. Higher individual bids might also be a consequence of an adverse selection problem prevailing in the secondary money market, for reasons put forward by Heider et al. (2010). An increased MRO spread could also indicate that certain financial institutions face difficulties in seeking funding from alternative refinancing sources. In that case, banks would use the MROs as safe haven and submit more aggressive bids in order to make sure that they receive at least a minimum level of liquidity, see e.g. Cassola et al. (2009). Finally, according to Välimäki (2008), banks may also bid at higher rates because they are uncertain about the auction's marginal rate. For all these reasons, the MRO spread should provide information about the degree of tensions in the money market. Therefore, we expect that a large MRO spread leads to an upward pressure on money market rates.

The *cover-to-bid ratio*, *CBR*, of an MRO is defined as the ratio between the Eurosystem's total allotment and the banks' total bid volume, compare Figure 3. Large cover-to-bid ratios indicate that banks received a lot of refinancing relative to their bids. Note that this measure also captures the change in the liquidity-supply-demand pattern as of mid 2007. One might expect that overnight rates should always decrease with increasing cover-to-bid ratios. However, as Linzert et al. (2007) already emphasized, a

low cover-to-bid ratio only leads to money market tensions if it resulted from banks' misperceptions of the marginal rate and the situation in the money market. If banks bid seriously and the marginal rate of the MRO simply exceeded banks' willingness to pay, a low cover-to-bid ratio will not necessarily lead to increasing overnight rates.

Until March 2004, banks anticipated future rate cuts of the Eurosystem on several occasions and, therefore, simply refrained from bidding. As a result, banks' total bid volume was so low that the Eurosystem could not allot the intended volume of reserves. Due to banks' underbidding, the cover-to-bid ratio peaked to one but due to the lack of reserves overnight rates increased sharply on the auction day. In order to stop the disturbing strategic bidding behavior of banks, the Eurosystem adjusted its operational framework in March 2004. Reducing the MRO maturity from two to one week and synchronizing its interest rate decisions with the reserve requirement periods ensured that auction results are not affected by banks' expectations about future policy rates, see e.g. European Central Bank (2003). To avoid that our results are driven by underbidding episodes, we exclude these observations from the following regressions and allow for a different information content of cover-to-bid ratios before and after March 2004.

The *number of bidders* in MROs has significantly declined since June 2000, see Figure 4. Following e.g. Bindseil et al. (2009), we estimated the new information contained in the number of bidders, i.e. the unexpected part in this variable, employing a univariate forecast equation, see Section C in the Appendix. Note that alternative forecast and de-trending methods would not affect our results in a significant way. In case of a surprisingly large number of bidders which should reveal an unexpectedly high demand for refinancing, the overnight rate should increase.

Daily autonomous liquidity factors such as net foreign assets, banknotes, and government deposits are closely related to central bank activities, yet neither determined by the central bank's liquidity management nor by counterparties. However, as these transactions involve the same means of payment and central bank money, changes of these items have exactly the same liquidity-providing or liquidity-absorbing effect as monetary policy related transactions, see Bindseil et al. (2003). Since June 2000, the Eurosystem uses weekly autonomous factors forecasts to rationalize its current allotment decision and to determine its benchmark allotment. If actual autonomous factors are higher than the Eurosystem's benchmark allotment calculation would suggest, the liquidity situation should be tight leading to tensions in the overnight rate, see Linzert and Schmidt (2011). Therefore, the difference between **updated forecasts and forecasted autonomous factors**,  $\Delta AF$ , should be included as a control variable in the empirical analysis of the link between MROs and the money market. The Eurosystem's forecast of autonomous factors is published around 3 p.m. CET on the day before the MRO auction is conducted, whereas the updated values are provided on the allotment day together with the MRO auction results, between 11:15 a.m. CET and 11:20 a.m. CET. Therefore, we would expect  $\Delta AF$  to increase daily overnight rates.

Auction Outcome		Expected Response
Tender Spread	$(r_m - i_b)$	+
MRO Spread	$(r_w - r_m)$	+
Cover-to-Bid Ratio	(CBR)	—
# of Bidders	(B)	+
$\Delta$ Autonomous Factors	(AF)	+

Table 1: Expected response of the money market rates to MRO auction outcomes

Notes: This table summarizes the predicted response of money market interest rates to the unexpected part of an MRO auction outcome. + and - denote a positive and negative reaction, respectively.

#### 3.2 The Econometric Specification

In accordance with the predictions of the martingale hypothesis, the empirical analysis of the information content of the Eurosystem's MRO auctions is based on the following error-correction type adjustment equation for the money market rate observed on the auction day:

$$\Delta i_t = c + \alpha (r_m - i_b)_t + \beta (r_w - r_m)_t + \gamma_C CBR_t + \gamma_B B_t + \gamma_A \Delta AF_t + \varepsilon_t, \qquad (1)$$

where for each auction t,  $\Delta i_t = i_{a,t} - i_{b,t}$  denotes the change of the money market rate immediately after the MRO auction results have been published. Thus, all righthand-side variables are pre-determined as an outcome of the MRO auction. *CBR* and *B* denote the auction's cover to bid ratio and the unexpected part in the number of bidders,  $\Delta AF$  controls for news concerning autonomous factors. According to Table 1, the expected signs of the coefficients are  $\gamma_C < 0, \gamma_B > 0, \gamma_A > 0$ .

The coefficients  $\alpha$  and  $\beta$  determine the impact of the marginal  $(r_m)$  and the weighted average MRO rate  $(r_w)$  on the respective money market rate. In case of  $\alpha \neq 0$  and  $\beta = 0$ , only the marginal rate bears new information for the money market while the weighted average rate plays no additional role.  $\alpha = \beta \neq 0$  implies that  $\alpha(r_m - i_b) + \alpha(r_w - r_m) =$  $\alpha(r_w - i_b)$ . In this case, the money market rate responds predominantly to the weighted average MRO rate. Since  $r_w - r_m = (r_w - i_b) - (r_m - i_b)$ , equation (1) could be reparameterized in terms of  $(r_m - i_b)$  and  $(r_w - i_b)$ . Therefore,  $\alpha = 0$  implies that money market rates do neither respond to the level of the marginal nor to the level of the weighted average MRO rate. In the particular case of  $\alpha = 0$  and  $\beta \neq 0$ , money market rates would only respond to the information contained in the MRO spread.

### 4 The Information Content of MRO Auctions: Empirical Results

### 4.1 The Response of Money Market Rates to MRO Auctions before the Financial Crisis

Table 2 shows the results estimated for the response of the Eonia to an MRO auction outcome. In the pre-crisis sample, the estimates indicate a significant and plausibly signed reaction of the Eonia to the newly announced main refinancing rates. Irrespective of the interest rate measure,  $\hat{\alpha} > 0$  implies an error-correction type level-relationship between the Eonia and MRO rates. Specifically, for the daily Eonia and intra-day overnight data, Wald tests cannot reject the null-hypothesis that  $\alpha = \beta$ . This suggests that the level of the Eonia and the overnight rate respond to the weighted average MRO rate, not to the marginal rate. For the one-week Eonia swap rates, the relevant information is contained in the marginal rate. In fact, the corresponding adjustment coefficient  $\hat{\alpha} = 0.8587$  is very close to one. Thus, in accordance with the martingale hypothesis, news about the marginal MRO rate strongly influence market's expectations about the Eonia of the following week. In line with the central role of MROs in the transmission process of monetary policy, the evidence in favor of an error-correction type adjustment of the Eonia confirms that MRO auctions governs the Eonia before the crisis.

The results obtained for the impact of the cover-to-bid ratio CBR are also in line with expectations. Before the introduction of the new operational framework in 2004, results concerning the significance and sign of the estimated CBR coefficients are mixed which reflects the distortions in the CBR implied by banks' strategic bidding behavior. After March 2004, the Eurosystem's reform apparently re-established the information content of CBRs about banks' liquidity situation. According to our estimates, an increase of the cover-to-bid ratio by ten percentage points decreases the Eonia by about 0.5 basis points.

Further plausible, yet less significant results are obtained for the number of bidders. For daily data, we estimate that an unexpected increase of the number of bidders by 100 would decrease the Eonia by about 3 basis points. The results obtained for  $\Delta AF$ , the variable reflecting news about autonomous factors, are more puzzling. Although the Eurosystem has always been eager to estimate and publish its forecasts on autonomous factors on a regular basis, the evidence on the information content of this variable for the money market is rather weak.

	1able 2: 1 ne money market response to an MRO outcome	ey market respons	e to an MIKU out	come		
		Money Market Response $(\Delta i_t)$	tesponse $(\Delta i_t)$			
-	$\Delta i_t = c + \alpha (r_m - i_b)_t + \beta (r_m - r_m)_t + \gamma_C CBR_t + \gamma_B B_t + \gamma_A \Delta AF_t + \epsilon_t$	$(b)_t + eta(r_w - r_m)_t$	$+ \gamma_C CBR_t + \gamma_B I$	$3_t + \gamma_A \Delta A F_t +$	- Et	
	Pre-Crisis:	Dec 2000 -	Aug 2007	Crisis:	is: Aug 2007 - Jun 2008	1 2008
Auction Variables	Daily Eonia	Intra Day Data	1–Week Eonia Swap Rates	Daily Eonia	Intra Day Data	1–Week Eonia Swap Rates
$(r_m-i_b)$	$0.5190^{***}$ [0.1301]	$0.2655^{***}$ [0.0921]	$0.8587^{***}$ [0.1209]	-0.0725 $[0.0687]$	$\begin{array}{c} 0.0583 \\ [0.0674] \end{array}$	-0.0050 [0.0795]
$(r_w - r_m)$	$\begin{array}{c} 0.5166^{**} \\ [0.2354] \end{array}$	$0.2953^{st}$ $[0.1539]$	$\begin{array}{c} 0.1467 \\ [0.2295] \end{array}$	$\frac{1.4565^{*}}{[0.8733]}$	$1.9740^{***}$ $[0.7260]$	$\begin{array}{c} 0.7891^{*} \\ [0.4014] \end{array}$
Cover-to-Bid Ratio $(CBR)$ before March 2004	$0.0922^{***}$ [0.0318]	$-0.0287^{**}$ [0.0119]	-0.0036 $[0.0221]$			
after March 2004	$-0.0649^{**}$ $[0.0295]$	$-0.0541^{**}$ [0.0223]	-0.0287 $[0.0285]$	$-0.2359^{*}$ [0.1227]	$-0.2523^{st}$ $_{[0.1379]}$	$-0.2395^{***}$ [0.0600]
Number of Bidders $(B)$	$\begin{array}{c} 0.0003^{*} \\ 0.0002 \end{array}$	0.0001 $[0.0001]$	0.0000 $[0.0010]$	$\begin{array}{c} 0.0012^{***} \\ [0.0003] \end{array}$	0.0005 $[0.0003]$	$\begin{array}{c} 0.0034^{*} \\ [0.0017] \end{array}$
Autonomous Factors $(\Delta AF)$	$0.0009^{**}$ [0.0004]	0.0002 [0.0003]	$-0.0006^{***}$ [0.002]	$\begin{array}{c} 0.0015^{*} \\ [0.0009] \end{array}$	$\begin{array}{c} 0.0001 \\ [0.0012] \end{array}$	-0.0002 [0.0007]
Obs.	282	282	282	33	33	33
$R^2$	0.58	0.45	0.65	0.72	0.41	0.40
	Wald tests of	tests of parameter equality: $H_0: \alpha = \beta$ vs $H_1: \alpha \neq \beta$	y: $H_0: \alpha = \beta$ vs	$H_1: lpha  eq eta$		
p-value	0.98	0.82	0.00	0.08	0.01	0.05

Notes: \*\*\*, \*\* , \* indicate significance at the 1%, 5%, 10% level. Newey-West HAC standard errors in parentheses. The index t denotes the number of the MROs covering the period December 2000 to June 2008.

Table 2: The money market response to an MRO outcome

14

#### 4.2 The Response of Money Market Rates to the MRO Auctions during the Financial Crisis

In the next step we will investigate whether the information content of MRO auctions has changed during the crisis. The results obtained for the response of money market rates at an auction day during the crisis are shown in the right panel of Table 2. They differ from those obtained for the pre-crisis period in two important aspects. First, the estimates imply that there is no significant error-correction type adjustment of the Eonia to the level of the MRO rates in the crisis period, i. e.  $\alpha = 0$  cannot be rejected. As a consequence, the level of MRO rates lost much of its former information content that we found for the pre-crisis period. Second, according to the large and significant estimates for  $\beta$ , the main information revealed by MRO auctions is now contained in the spread between the MRO rates ( $r_w - r_m$ ). Apparently, during the crisis, MRO spreads inflated by safety bids revealed new information about the prevailing tensions in the money market. This indicates that the MRO spread acted as a stress barometer which unfolded these liquidity frictions within the euro area's banking sector.

In line with the martingale hypothesis, the strong response of the Eonia to the MRO spread suggests that banks knowledge about the situation in the money market was only imperfect. In other words, the observed MRO spread revealed information that allowed banks to adjust their expectations about market conditions accordingly.

The estimated adjustment equation of the Eonia further indicates a growing importance of the number of bidders and the refinancing volumes allotted in the MRO auctions. For example, an increase in the cover-to-bid ratio CBR by 10 percentage points would lower the Eonia by roughly 2.5 basis points. This suggests that the change of the Eurosystem's liquidity provision pattern within the maintenance period might have contributed to reduce Eonia rates during the crisis.

#### 4.3 MRO Auctions and Longer-Term Interest Rates during the Crisis

From the auction literature, it is well known that interest rate expectations affect the bidding behavior and, thereby, the results of MRO auctions. Yet, it is less clear whether the results of MRO auctions have an impact on the current interest rate expectations. In this section, we therefore investigate the response of longer-term money market rates to the results of MRO auctions. The focus of the following analysis relies on the crisis period since the Eurosystem was very reluctant to give strong signals about the policy-intended level of longer-term money market rates before the outbreak of the financial crisis.<sup>7</sup>

$\Delta i_t = c + \alpha (r_m - i_b)_t +$	$\beta(r_w - r_m)_t +$	$-\gamma_C CBR_t + \gamma_C$	$\gamma_B B_t + \gamma_A \Delta A$	$AF_t + \epsilon_t$
	(	Crisis: Aug 20	007 - Jun 200	8
Auction Variables		Eonia Sw	vap Rates	
	1–Month	3–Month	6–Month	12–Month
$(r_m - i_b)$	-0.0050 $[0.0400]$	0.0582 [0.0460]	$\begin{array}{c} 0.0570 \\ \left[ 0.0528  ight] \end{array}$	$\underset{[0.0425]}{0.0426]}$
$(r_w - r_m)$	$0.5848^{***}$ [0.1829]	$0.6537^{**}$ [0.2589]	$0.7844^{**}$ [0.3213]	$1.3251^{**}$ [0.5366]
Cover-to-Bid Ratio $(CBR)$	$-0.1341^{***}$ $[0.0304]$	$-0.0868^{***}$ [0.00313]	$-0.0669$ $_{[0.0570]}$	$-0.1458^{*}_{[0.0866]}$
Number of Bidders $(B)$	$0.0002^{**}$ [0.0001]	$0.0003^{***}$ [0.0001]	$0.0002^{*}$ [0.0001]	$0.0005^{**}$ [0.0002]
Autonomous Factors $(\Delta AF)$	$\begin{array}{c} 0.0001 \\ [0.0003] \end{array}$	$\begin{array}{c} 0.0003 \\ [0.0004] \end{array}$	$\begin{array}{c} 0.0001 \\ [0.0005] \end{array}$	-0.0002 [0.0008]
Obs.	33	33	33	33
$R^2$	0.53	0.35	0.21	0.25

Table 3: The longer-term money market response to an MRO outcome during the crisis

Response of longer-term money market rates  $(\Delta i_t)$ 

Notes: For further explanations, see Table 2.

To that aim, we adopt the empirical approach of the previous sections and estimate the response of longer-term Eonia swap rates at an auction day to the variables char-

<sup>&</sup>lt;sup>7</sup>For example, in contrast to its shorter-term MROs, the Eurosystem's longer-term refinancing operations (LTROs) have always been conducted as variable rate tenders without a pre-announced minimum bid rate that could have signalled a policy-intended level of longer-term interest rates, see Linzert et al. (2007). During the crisis, the expectations' management of the ECB via its longer-term refinancing operations has become much more explicit. In particular, from October 2008 onwards, both MROs and LTROs have been conducted as fixed rate tenders with full allotment. While the maturity of LTROs has been three month before the crisis, the Eurosystem additionally introduced LTROs with maturities of one, six and even twelve months during the crisis.

acterizing the MRO auction outcome. The Eonia swap market is the most important derivative market segment in the euro area, see Durré (2006). Changes of the Eonia swap rate on the auction day should reflect the information content of the MRO outcome for market's expectations about future Eonia rates, see Taylor and Williams (2009).

For all maturities under consideration, the results obtained for the longer-term swap rates are very similar to those obtained for the Eonia, compare Table 2 and Table 3. As expected,  $\alpha = 0$  suggests that longer-term money market rates react stronger to news about the future path of MRO rates and less to their current levels. More interestingly, however, and in line with our findings for the response of the Eonia rate, the coefficients of the MRO spreads  $(r_w - r_m)$  are large, plausibly signed and highly significant. This may suggests that the market regarded the prevailing liquidity frictions revealed by the MRO spread as a longer-term issue rather than a transitory phenomenon.

#### 4.4 MRO Auctions and the Volatility of Euribor Futures Rates during the Crisis

The significant response of longer-term Eonia swap rates to the increased MRO spreads of the crisis period showed that results of MRO auctions have an impact on market expectations about future short-term interest rates. In order to shed more light on this issue, this section investigates how the results of MRO auctions affect the degree of the prevailing interest rate uncertainty during the crisis period.

In order to measure interest rate uncertainty, we collected daily data of the implied volatility of option prices on Euribor futures from the NYSE Euronext database.<sup>8</sup> Option prices rely on the volatility of the underlying asset, i.e. on Euribor futures in our case. In the futures market, even tiny moves are tradable, which implies a very sensitive measure of interest rate expectations. Note that the volatility of Euribor futures is closely linked to the volatility of Euribor rates given the linear relationship between these two series at final settlement, i.e. f = 100 - i where f denotes the Euribor futures contract.<sup>9</sup>

<sup>&</sup>lt;sup>8</sup>For more details, see www.euronext.com.

 $<sup>^{9}</sup>$ These contracts are traded at the London International Financial Futures Exchange (LIFFE) and account for over 90% of euro-denominated short-term interest rate trades with an average daily volume of roughly 1,000,000 contracts. The euro interbank offered rate (Euribor) is the standard reference rate

Table 4: The response of implied volatility to an MRO outcome during the crisis

$\Delta IV_t = c + \alpha(r_m - i_b) + \beta(r_w - r_b)$	$(m_m)_t + \gamma_C CBR_t + \gamma_B B_t + \gamma_A \Delta AF_t + \epsilon_t$
	Crisis: Aug 2007 - Jun 2008
Auction Variables	Underlying Contract:
	3–Month Euribor Futures
$(r_m - i_b)$	0.0239 [0.0404]
$(r_w - r_m)$	$\begin{array}{c} 0.4830^{***} \\ 0.1094 \end{array}$
Cover-to-Bid Ratio $(CBR)$	$\begin{array}{c} 0.0226 \\ [0.0169] \end{array}$
Number of Bidders $(B)$	$\begin{array}{c} 0.0006 \\ [0.0005] \end{array}$
Autonomous Factors $(\Delta AF)$	0.0001 [0.0002]
Obs.	28
$R^2$	0.25

Response of Options' Implied Volatility  $(\Delta IV_t)$  $\Delta IV_t = c + \alpha (r_m - i_b) + \beta (r_w - r_m)_t + \gamma_C CBR_t + \gamma_B B_t + \gamma_A \Delta AF_t + \epsilon_t$ 

Notes: The three-month Euribor future is a commitment to engage in a three month loan or deposit. The delivery dates are settled at the third Wednesday of March, June, September, and December of each year. The last trading day of each futures contract, however, is two trading days prior to the respective settlement day. We have excluded these last trading days from our analysis which is why our observations are reduced to 28 from 33 MRO auctions. For further explanations, see Table 2.

Following the empirical approach of the previous sections, we estimate how the options' implied volatility of the three month Euribor futures rate responds at an auction day to the new information revealed by the MRO auction. The results presented in Table 4 confirm the information content of the MRO spread during the crisis. Apparently, the increased MRO spreads during the crisis revealed the importance of safety bids and, thereby, affected the perceived uncertainty about the behavior of future interest rates.

for the unsecured longer-term money market and serves as the benchmark for the pricing of fixed-income securities throughout the economy. Moreover, short-term retail bank interest rates are priced in relation to the Euribor, and mortgage rates are often even indexed to it, see De Bondt et al. (2005). Therefore, the prevailing Euribor rate and the uncertainty about its future value play a key role for the monetary transmission process in the euro area.

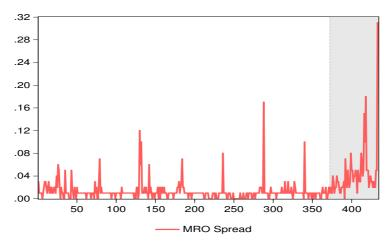
### 5 Concluding Remarks

The main refinancing operations (MROs) of the Eurosystem constitute the very beginning of the monetary transmission process in the euro area. For the implementation of monetary policy, the impact of the MRO auctions on money market conditions is of particular importance. The current paper investigated how money market rates respond to new information revealed by an MRO auction outcome before and during the financial crisis.

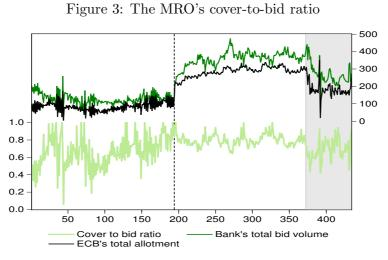
Our results show that the financial crisis changed the information content of MRO auctions in two important ways. First, we find that the information contained in the levels of the MRO rates has significantly declined since the outbreak of the crisis in August 2007. The second change in the information content of MRO auctions concerns the role of the MRO spread, i.e. the difference between the weighted average and the marginal MRO rate. While MRO spreads have been virtually negligible before the crisis, they have been increasing sharply since the outbreak of the crisis. Our results indicate that the MRO spreads stirred by banks' safety bids acted as a stress barometer unfolding the actual tensions in the money market. This additional information about the actual situation in the money market did not only affect the behavior of current short-term money market rates. The significant response of longer-term Eonia swap rates and of the implied volatility of Euribor futures suggest that the market regarded the prevailing liquidity frictions revealed by the MRO spread as a longer-term problem rather than a transitory phenomenon.

### A Figures

Figure 2: The spread between the MRO rates (in percent)



Notes: The MRO spread is defined as the difference between the weighted average and marginal MRO rate. Since the daily dataset has been pared down to the auction relevant days, the drawn data has *not* a daily frequency. The x-axis, therefore, refers to respective auction t. The light shaded area refers to the crisis period as of August 9, 2007.



Notes: The aggregate bid volume and total allotment are in EUR billions. The black dashed line represents the introduction of the new operational framework as of March 2004. For further explanations, see Figure 2.

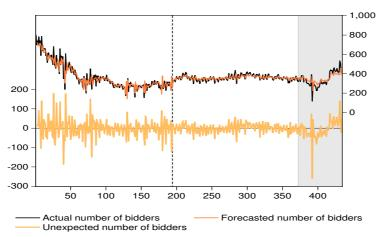
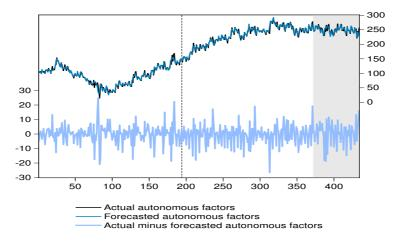


Figure 4: The number of bidders in MROs

Notes: For further explanations, see Figure 2 and Figure 3.

Figure 5: Updated forecasts minus forecasted autonomous factors around MROs (in EUR billions)



Notes: For further explanations, see Figure 2 and Figure 3

### **B** Structural Break Test

This section uses structural break tests to investigate whether the financial crisis had a significant impact on the relationship between the Eurosystem's MRO auctions and the money market. To that aim, the Quandt-Andrews test for unknown breakpoints is applied to the error-correction type adjustment equation of the Eonia, compare equation (1):

$$\Delta i_t = c + \alpha (r_m - i_b)_t + \beta (r_w - r_m)_t$$
$$+ \gamma_C CBR_t + \gamma_B B_t + \gamma_A \Delta AF_t + \varepsilon_t$$

We test whether there has been a break in the equation parameters c,  $\alpha$ ,  $\beta$ ,  $\gamma_B$ , and  $\gamma_A$  for the full sample from June 27, 2000 to October 14, 2008.<sup>10</sup> The Quandt-Andrews test is based on standard F-statistics, see Andrews (1993). Max F denotes the maximum of the individual F-statistics while the Ave statistic refers to their average. Since the break point is unknown, the asymptotic distribution of both test statistics are non standard and depend on the number of coefficients that are allowed to break and on the fraction of the sample that is examined.<sup>11</sup> Approximate asymptotic p-values are calculated following Hansen (1997).

The results confirm that the role of MRO auctions for the money market has significantly changed since the start of the financial crisis. For both, daily and intra-day data, the  $Max \ F$  statistics chooses the first MRO auction after the outbreak of the crisis as the main candidate for a significant break point.

<sup>&</sup>lt;sup>10</sup>Note that we already accounted a structural change in the role of CBR stirred by the reform of the Eurosystem's operational framework as of March 2004. Therefore, we have excluded  $\gamma_C$  from the test.

<sup>&</sup>lt;sup>11</sup>Note that the distributions become degenerate as the first period tested approaches the beginning of the equation sample, or the end period approaches the end of the equation sample. To compensate for this behavior it is generally suggested to exclude the end of the equation sample from the testing procedure. Following Andrews (1993), we apply a symmetric "trimming" of 5%.

Table 5: Quandt-Andrews unknown breakpoint test

Statistic	Daily Eonia	Intra Day Data
Max $F(08/09/2007)$	$\underset{[0.0556]}{19.06}$	17.77 $[0.0878]$
Ave $F$	$\underset{[0.0047]}{11.54}$	13.22 [0.0012]

Notes: Estimated break date and approximate asymptotic p-values in line with Hansen (1997) in parenthesis. Test sample: June 27, 2000 to October 14, 2008 for daily Eonia and December 4, 2000 to June 17, 2008 for intra day data. Number of breaks compared: 318 and 284, respectively.

### C Forecast Equation of Number of Bidders

=

Following e.g. Bindseil et al. (2009) and Linzert et al. (2007), we estimate the unexpected part in the number of bidders by regressing the number of bidders  $(B_t)$  in the current auction t on the number of bidders in previous auctions. With respect to the changes in seasonality and maturity in the Eurosystem's operational framework as of March 2004, we estimate the forecast equations for each subperiod separately:

$$B_t^{OldFramework} = 19.83 + 0.39 B_{t-1} + 0.52 B_{t-2}$$

$$- 73.98 D_t^{Underbid} + 92.45 D_{t-1}^{Underbid} + 21.07 D_{t-2}^{Underbid},$$
(2)

with  $R^2 = 0.86$  for the sample prior to March 2004 and

$$B_t^{NewFramework} = 101.61 + 0.72 B_{t-1}, \qquad (3)$$

with  $R^2 = 0.52$  after March 2004 until October 2008. Newey-West HAC standard errors are reported in parentheses.  $D_t^{Underbid}$  is a dummy variable where  $D_t^{Underbid} = 1$ captures the underbidding episodes that occurred in auction t.<sup>12</sup> The bi-weekly and weekly maturity of the MROs before and after March 2004, respectively, suggests the choice of the lag structure.

 $<sup>^{12}</sup>$  The underbidding events refer to the MROs on 13 Feb, 10 Apr, 9 Oct and 6 Nov 2001, 3 Dec and 17 Dec 2002, 3 Mar, 3 Jun and 25 Nov 2003 and 20 Feb , see Bindseil (2004b).

### References

- Andrews, D.W.K. (1993): Tests for Parameter Instability and Structural Change With Unknown Change Point, *Econometrica*, 61(4), 821–856.
- Bartolini, L. and A. Prati (2006): Cross-Country Differences in Monetary Policy Execution and Money Market Rates' Volatility, *European Economic Review*, 50(2), 349–376.
- Bindseil, U. (2004a): Monetary Policy Implementation: Theory, Past, and Present, Oxford: Oxford University Press.
- Bindseil, U. (2004b): Over- and Underbidding in Central Bank Open Market Operations Conducted as Fixed Rate Tender, German Economic Review, 6(1), 95–130.
- Bindseil, U., K.G. Nyborg and I. Strebulaev (2009): Repo Auctions and the Market for Liquidity, Journal of Money, Credit, and Banking, 41(7), 1391–1421.
- Bindseil, U., B. Weller and F. Wuertz (2003): Central Bank and Commercial Banks' Liquidity Management - What is the Relationship?, *Economic Notes*, 32(1), 37–66.
- Carpenter, S. and S. Demiralp (2008): The Liquidity Effect in the Federal Funds Market: Evidence at the Monthly Frequency, *Journal of Money, Credit and Banking*, 40(1), 1–24.
- Cassola, N., A. Hortacsu and J. Kastl (2009): The 2007 Subprime Market Crisis Through the Lens of European Central Bank Auctions for Short-Term Funds, NBER Working Paper No. 15158.
- Cassola, N. and C. Morana (2008): Modeling Short-Term Interest Rate Spreads in the Euro Money Market, *International Journal of Central Banking*, 4(4), 1–38.
- Colarossi, S. and A. Zaghini (2009): Gradualism, Transparency and Improved Operational Framework: A Look at the Overnight Volatility Transmission, International Finance, 12(2), 151–170.
- De Bondt, G., B. Mojon and N. Valla (2005): Term Structure and the Sluggishness of Retail Bank Interest Rates in Euro Area Countries, ECB Working Paper No. 518.
- Durré, A. (2006): The Liquidity Premium in the Money Market: A Comparison of German Mark Period and the Euro Area, German Economic Review, 7(2), 163–187.
- Ejerskov, S., C.M. Moss and L. Stracca (2008): How Does the ECB Implement Monetary Policy?, Journal of International Money and Finance, 27(8), 1199–1214.
- European Central Bank (2003): Changes to the Eurosystem's Operational Framework for Monetary Policy, Monthly Bulletin, August.
- European Central Bank (2006): The Eurosystem's Operational Framework and the Volatility of the Overnight Rate, Monthly Bulletin, July.

European Central Bank (2007): Euro Money Market Study 2006.

- European Central Bank (2010): The ECB's Monetary Policy Stance During the Financial Crisis, Monthly Bulletin, January.
- Fecht, F., K.G. Nyborg and J. Rocholl (2008): Liquidity management and overnight rate calendar effects: Evidence from German banks, North American Journal of Economics and Finance, 19(1), 7–21.
- Fecht, F., K.G. Nyborg and J. Rocholl (2011): The Price of Liquidity: the effects of market conditions and bank characteristics, *Journal of Financial Economics*, 102(2), 344–362.
- Hamilton, J.D. (1996): The Daily Market for Federal Funds, Journal of Political Economy, 104(1), 26–56.
- Hansen, B.E. (1997): Approximate Asymptotic P Values for Structural-Change Tests, Journal of Business and Economic Statistics, 15(1), 60–67.
- Hauck, A. and U. Neyer (2010): The Euro Area Interbank Market and the Liquidity Management of the Eurosystem in the Financial Crisis, Discussion Paper on Economics, Finance, and Taxation No. 02, Heine-Universität Düsseldorf.
- Heider, F., M. Hoerova and C. Holthausen (2010): Liquidity Hoarding and Interbank Market Spreads: The Role of Counterparty Risk, CEPR Discussion Papers No. 7762, Centre for Economic Policy Research.
- Ho, C. (2008): Implementing monetary policy in the 2000s: Operating procedures in Asia and beyond, BIS Working Paper No. 253.
- Linzert, T., D. Nautz and U. Bindseil (2007): Bidding behavior in the longer term refinancing operations of the European Central Bank: Evidence from a panel sample selection model, *Journal of Banking and Finance*, 31(5), 1521–1543.
- Linzert, T. and S. Schmidt (2011): What Explains the Spread Between the Euro Overnight Rate and the ECB's Policy Rate?, International Journal of Finance and Economics, 16(3), 275–289.
- Nautz, D. and C.J. Offermanns (2008): Volatility Transmission in the European Money Market, North American Journal of Economics and Finance, 19(1), 23–39.
- Nautz, D. and J. Scheithauer (2011): Monetary Policy Implementation and Overnight Rate Persistence, *Journal of International Money and Finance*, 30(7), 1375–1386.
- Nyborg, K.G. and I.A. Strebulaev (2004): Multiple Unit Auctions and Short Squeezes, *Review of Financial Studies*, 17(2), 545–580.

- Pérez Quirós, G. and H. Rodríguez Mendizábal (2006): The Daily Market for Funds in Europe: What Has Changed with the EMU?, Journal of Money, Credit, and Banking, 38(1), 91–118.
- Taylor, J.B. and J.C. Williams (2009): A Black Swan in the Money Market, American Economic Journal: Macroeconomics, 1(1), 58–83.
- Thornton, D.L. (2008): The Daily and Policy-Relevant Liquidity Effects, ECB Working Paper No. 984.
- Välimäki, T. (2008): Why the Effective Price for Money Exceeds the Policy rate in the ECB Tenders, ECB Working Paper No. 981.
- Würtz, F.R. (2003): A Comprehensive Model on the Euro Overnight Rate, ECB Working Paper No. 207.

# The following Discussion Papers have been published since 2010:

### Series 1: Economic Studies

01	2010	Optimal monetary policy in a small open economy with financial frictions	Rossana Merola
02	2010	Price, wage and employment response to shocks: evidence from the WDN survey	Bertola, Dabusinskas Hoeberichts, Izquierdo, Kwapil Montornès, Radowski
03	2010	Exports versus FDI revisited: Does finance matter?	C. M. Buch, I. Kesternich A. Lipponer, M. Schnitzer
04	2010	Heterogeneity in money holdings across euro area countries: the role of housing	Ralph Setzer Paul van den Noord Guntram Wolff
05	2010	Loan supply in Germany during the financial crises	U. Busch M. Scharnagl, J. Scheithauer
06	2010	Empirical simultaneous confidence regions for path-forecasts	Òscar Jordà, Malte Knüppel Massimiliano Marcellino
07	2010	Monetary policy, housing booms and financial (im)balances	Sandra Eickmeier Boris Hofmann
08	2010	On the nonlinear influence of Reserve Bank of Australia interventions on exchange rates	Stefan Reitz Jan C. Ruelke Mark P. Taylor
09	2010	Banking and sovereign risk in the euro area	S. Gerlach A. Schulz, G. B. Wolff
10	2010	Trend and cycle features in German residential investment before and after reunification	Thomas A. Knetsch

11	2010	What can EMU countries' sovereign bond spreads tell us about market perceptions of default probabilities during the recent financial crisis?	Niko Dötz Christoph Fischer
12	2010	User costs of housing when households face a credit constraint – evidence for Germany	Tobias Dümmler Stephan Kienle
13	2010	Extraordinary measures in extraordinary times – public measures in support of the financial sector in the EU and the United States	Stéphanie Marie Stolz Michael Wedow
14	2010	The discontinuous integration of Western Europe's heterogeneous market for corporate control from 1995 to 2007	Rainer Frey
15	2010	Bubbles and incentives: a post-mortem of the Neuer Markt in Germany	Ulf von Kalckreuth Leonid Silbermann
16	2010	Rapid demographic change and the allocation of public education resources: evidence from East Germany	Gerhard Kempkes
17	2010	The determinants of cross-border bank flows to emerging markets – new empirical evidence on the spread of financial crisis	Sabine Herrmann Dubravko Mihaljek
18	2010	Government expenditures and unemployment: a DSGE perspective	Eric Mayer, Stéphane Moyen Nikolai Stähler
19	2010	NAIRU estimates for Germany: new evidence on the inflation-unemployment trade-off	Florian Kajuth
20	2010	Macroeconomic factors and micro-level bank risk	Claudia M. Buch Sandra Eickmeier, Esteban Prieto

21	2010	How useful is the carry-over effect for short-term economic forecasting?	Karl-Heinz Tödter
22	2010	Deep habits and the macroeconomic effects of government debt	Rym Aloui
23	2010	Price-level targeting when there is price-level drift	C. Gerberding R. Gerke, F. Hammermann
24	2010	The home bias in equities and distribution costs	P. Harms M. Hoffmann, C. Ortseifer
25	2010	Instability and indeterminacy in a simple search and matching model	Michael Krause Thomas Lubik
26	2010	Toward a Taylor rule for fiscal policy	M. Kliem, A. Kriwoluzky
27	2010	Forecast uncertainty and the Bank of England interest rate decisions	Guido Schultefrankenfeld
01	2011	Long-run growth expectations and "global imbalances"	M. Hoffmann M. Krause, T. Laubach
02	2011	Robust monetary policy in a New Keynesian model with imperfect interest rate pass-through	Rafael Gerke Felix Hammermann
03	2011	The impact of fiscal policy on economic activity over the business cycle – evidence from a threshold VAR analysis	Anja Baum Gerrit B. Koester
04	2011	Classical time-varying FAVAR models – estimation, forecasting and structural analysis	S. Eickmeier W. Lemke, M. Marcellino

05	2011	The changing international transmission of financial shocks: evidence from a classical time-varying FAVAR	Sandra Eickmeier Wolfgang Lemke Massimiliano Marcellino
06	2011	FiMod – a DSGE model for fiscal policy simulations	Nikolai Stähler Carlos Thomas
07	2011	Portfolio holdings in the euro area – home bias and the role of international, domestic and sector-specific factors	Axel Jochem Ute Volz
08	2011	Seasonality in house prices	F. Kajuth, T. Schmidt
09	2011	The third pillar in Europe: institutional factors and individual decisions	Julia Le Blanc
10	2011	In search for yield? Survey-based evidence on bank risk taking	C. M. Buch S. Eickmeier, E. Prieto
11	2011	Fatigue in payment diaries – empirical evidence from Germany	Tobias Schmidt
12	2011	Currency blocs in the 21 <sup>st</sup> century	Christoph Fischer
13	2011	How informative are central bank assessments of macroeconomic risks?	Malte Knüppel Guido Schultefrankenfeld
14	2011	Evaluating macroeconomic risk forecasts	Malte Knüppel Guido Schultefrankenfeld
15	2011	Crises, rescues, and policy transmission through international banks	Claudia M. Buch Cathérine Tahmee Koch Michael Koetter
16	2011	Substitution between net and gross settlement systems – A concern for financial stability?	Ben Craig Falko Fecht

17	2011	Recent developments in quantitative models of sovereign default	Nikolai Stähler
18	2011	Exchange rate dynamics, expectations, and monetary policy	Qianying Chen
19	2011	An information economics perspective on main bank relationships and firm R&D	D. Hoewer T. Schmidt, W. Sofka
20	2011	Foreign demand for euro banknotes issued in Germany: estimation using direct approaches	Nikolaus Bartzsch Gerhard Rösl Franz Seitz
21	2011	Foreign demand for euro banknotes issued in Germany: estimation using indirect approaches	Nikolaus Bartzsch Gerhard Rösl Franz Seitz
22	2011	Using cash to monitor liquidity – implications for payments, currency demand and withdrawal behavior	Ulf von Kalckreuth Tobias Schmidt Helmut Stix
23	2011	Home-field advantage or a matter of ambiguity aversion? Local bias among German individual investors	Markus Baltzer Oscar Stolper Andreas Walter
24	2011	Monetary transmission right from the start: on the information content of the eurosystem's main refinancing operations	Puriya Abbassi Dieter Nautz

## Series 2: Banking and Financial Studies

01	2010	Deriving the term structure of banking crisis risk with a compound option approach: the case of Kazakhstan	Stefan Eichler Alexander Karmann Dominik Maltritz
02	2010	Recovery determinants of distressed banks: Regulators, market discipline, or the environment?	Thomas Kick Michael Koetter Tigran Poghosyan
03	2010	Purchase and redemption decisions of mutual fund investors and the role of fund families	Stephan Jank Michael Wedow
04	2010	What drives portfolio investments of German banks in emerging capital markets?	Christian Wildmann
05	2010	Bank liquidity creation and risk taking during distress	Berger, Bouwman Kick, Schaeck
06	2010	Performance and regulatory effects of non-compliant loans in German synthetic mortgage-backed securities transactions	Gaby Trinkaus
07	2010	Banks' exposure to interest rate risk, their earnings from term transformation, and the dynamics of the term structure	Christoph Memmel
08	2010	Completeness, interconnectedness and distribution of interbank exposures – a parameterized analysis of the stability of financial networks	Angelika Sachs
09	2010	Do banks benefit from internationalization? Revisiting the market power-risk nexus	C. M. Buch C. Tahmee Koch, M. Koetter

10	2010	Do specialization benefits outweigh concentration risks in credit portfolios of German banks?	Rolf Böve Klaus Düllmann Andreas Pfingsten
11	2010	Are there disadvantaged clienteles	C
		in mutual funds?	Stephan Jank
12	2010	Interbank tiering and money center banks	Ben Craig, Goetz von Peter
13	2010	Are banks using hidden reserves	Sven Bornemann, Thomas Kick
		to beat earnings benchmarks?	Christoph Memmel
		Evidence from Germany	Andreas Pfingsten
14	2010	How correlated are changes in banks' net	
		interest income and in their present value?	Christoph Memmel
01	2011	Contingent capital to strengthen the private	
		safety net for financial institutions:	
		Cocos to the rescue?	George M. von Furstenberg
02	2011	Gauging the impact of a low-interest rate	Anke Kablau
		environment on German life insurers	Michael Wedow
03	2011	Do capital buffers mitigate volatility	Frank Heid
		of bank lending? A simulation study	Ulrich Krüger
04	2011	The price impact of lending relationships	Ingrid Stein
05	2011	Does modeling framework matter?	
		A comparative study of structural	Yalin Gündüz
		and reduced-form models	Marliese Uhrig-Homburg
06	2011	Contagion at the interbank market	Christoph Memmel
		with stochastic LGD	Angelika Sachs, Ingrid Stein

07	2011	The two-sided effect of financial globalization on output volatility	Barbara Meller
08	2011	Systemic risk contributions: a credit portfolio approach	Klaus Düllmann Natalia Puzanova
09	2011	The importance of qualitative risk assessment in banking supervision before and during the crisis	Thomas Kick Andreas Pfingsten
10	2011	Bank bailouts, interventions, and moral hazard	Lammertjan Dam Michael Koetter
11	2011	Improvements in rating models for the German corporate sector	Till Förstemann
12	2011	The effect of the interbank network structure on contagion and common shocks	Co-Pierre Georg
13	2011	Banks' management of the net interest margin: evidence from Germany	Christoph Memmel Andrea Schertler
14	2011	A hierarchical Archimedean copula for portfolio credit risk modelling	Natalia Puzanova

### Visiting researcher at the Deutsche Bundesbank

The Deutsche Bundesbank in Frankfurt is looking for a visiting researcher. Among others under certain conditions visiting researchers have access to a wide range of data in the Bundesbank. They include micro data on firms and banks not available in the public. Visitors should prepare a research project during their stay at the Bundesbank. Candidates must hold a PhD and be engaged in the field of either macroeconomics and monetary economics, financial markets or international economics. Proposed research projects should be from these fields. The visiting term will be from 3 to 6 months. Salary is commensurate with experience.

Applicants are requested to send a CV, copies of recent papers, letters of reference and a proposal for a research project to:

Deutsche Bundesbank Personalabteilung Wilhelm-Epstein-Str. 14

60431 Frankfurt GERMANY