

# **NOTA DI LAVORO** 135.2010

Local Communities in front of Big External Investors: An Opportunity or a Risk?

By Angelo Antoci, University of Sassari Paolo Russu, University of Sassari Elisa Ticci, European University Institute

# GLOBAL CHALLENGES Series Editor: Gianmarco I.P. Ottaviano

## Local Communities in front of Big External Investors: An Opportunity or a Risk?

By Angelo Antoci, University of Sassari Paolo Russu, University of Sassari Elisa Ticci, European University Institute

## Summary

In the current age of trade and financial openness, local economies in developing countries are becoming increasingly exposed to external investments. The objective of the proposed two-sector model with environmental externalities is to provide an insight into the interaction between external investors and local communities with a focus upon the different strategies and income sources available to each category. In this context, analysis suggests that environmental regulations and incentives offered in order to attract external capital investment (whether foreign or national) may have an un-uniform impact on the two typologies of actors.

**Keywords:** Foreign Direct Investments, Environmental Negative Externalities, Structural Changes, Poverty Alleviation

JEL Classification: F21, F43, D62, O11, O13, O15, O41, Q20

Address for correspondence:

Angelo Antoci DEIR, University of Sassari via Torre Tonda 34 07100 Sassari Italy E-mail: angelo.antoci@virgilio.it

## Local communities in front of big external investors: an opportunity or a risk?

Angelo Antoci<sup>\*</sup>, University of Sassari Paolo Russu, University of Sassari Elisa Ticci, European University Institute

July 2010

#### Abstract

In the current age of trade and financial openness, local economies in developing countries are becoming increasingly exposed to external investments. The objective of the proposed two-sector model with environmental externalities is to provide an insight into the interaction between external investors and local communities with a focus upon the different strategies and income sources available to each category. In this context, analysis suggests that environmental regulations and incentives offered in order to attract external capital investment (whether foreign or national) may have an un-uniform impact on the two typologies of actors.

#### JEL Classification: F21, F43, D62, O11, O13, O15, O41, Q20

Keywords: foreign direct investments, environmental negative externalities, structural changes, poverty alleviation.

## 1 Introduction

Processes of global integration of economies, urbanization and industrialization and the growing demand for raw materials and commodities have increased the exposure of rural economies to external influences and investments. External investments may take the form of foreign direct investments (FDI) or domestic capital flows deriving from urban or richer areas. In both cases, the inflow of capital is usually regarded as beneficial for local economic growth and poverty reduction. Many governments offer significant inducements to attract foreign investors and international financial institutions provide policy makers with suggestions as to the most efficient policies and measures to attract foreign investments. Furthermore, both neoclassical and endogenous economic growth

<sup>\*</sup>Corresponding author; address: DEIR, University of Sassari, via Torre Tonda 34, 07100 Sassari, Italy. E-mail: angelo.antoci@virgilio.it

theories have highlighted different ways in which external capital inflows can stimulate economic growth. Credit constraints may be relaxed via new investments and capital inflows, thus increasing domestic capital stock and facilitating the accumulation of financial capital (Brems 1970). In economies with sufficient absorptive capacity, mergers, acquisitions and greenfield investments may generate spill-over effects on local firms in the form of dissemination of new technology, skills, managerial and marketing practices, access to wider distribution networks, incentive to operate on a more competitive scale, acquisition of greater capacity to penetrate export markets and development of upstream and downstream links between local entrepreneurs and new investors (Findlay 1978, Lall 1978, Blomstrom and Wang 1992, De Mello 1997, Markusen and Venables 1999, Barrios et al. 2003). Other potentially positive effects produced by FDI include creation of employment, infrastructure development, expansion of tax base, fiscal revenues and foreign exchange earnings (Janeba 2004, Amiti and Wakelin 2003, Li and Liu 2005). This may result in economic acceleration which, in turn, may sustain a process of poverty reduction. Suitable conditions required to produce such beneficial results for host economies have been discussed at length in economic literature. Empirical findings and theoretical arguments have underscored the key role of institutional and legal contexts, the degree of the competition or complementarity with local activities, the extent of the technological gap, the level of human capital and development of host economies, the development of financial markets and receptiveness to trade, as well as the role of investment regulations and labor intensity in investment sectors (Blomstrom et al. 1994, Balasubramanyam et al. 1996, Borenzstein et. al. 1998, Lim 2001, Alfaro et al. 2004). In addition, the sectorial composition of FDI has been regarded as a further factor which influences the growth of the host economy. If the impact of FDI on the primary sector is considered to be limited or even negative, more far reaching positive connections and spill-overs are expected in the case of capital flow into the manufacturing sector (UNCTAD 2001, Aykut and Sayek 2007, Chakrabortya and Nunnenkamp 2008). All these conditions, identified in economic literature as being relevant in shaping the effects of growth of external capital flows, may explain the considerable degree of heterogeneity in the empirical research with regard to the nexus between FDI and output growth.

Less attention has been dedicated to the potentially negative impacts of external capital investments notwithstanding the findings of some authors that in certain countries foreign investments can harm local firms and have negative effects on economic growth in the short term (Saltz 1992, Aitken and Harrison 1999, Djankov and Hoekman 2000, Damijan et al. 2001, Konings 2001, Agosin and Machado 2005, Herzer et. al. 2008). Moreover a number of studies suggest that there may be a minimum level of absorptive capacity below which productivity spill-overs from FDI are negligible or negative and that it is only above this threshold that FDI generates positive effects (Barrios et al. 2005, Girma 2005). One of the explanations put forward to account for such findings is that of a possible negative competition impact which may dominate positive spill-overs resulting in the crowding-out of domestic activities. However, most of these studies have focused on intra-industry and vertical competition, while the impact of externalities across sectors has been often overlooked.

The objective of this paper is to develop a unified model which incorporates both the positive and the negative effects of external investment on local communities. We focus on a scenario which includes some of the factors neglected by the literature, but excludes others which have already been widely discussed. The model considers inter-industry linkages, including environmental externalities and incorporating direct positive impact of external capital flows, but it excludes other positive indirect effects. More precisely, the potential effect of poverty-reduction of external capital flows operates through the labor market by creating new labor opportunities and raising labor demand. Positive spill-overs on host economies are, instead, excluded and local and new activities are not connected by inward or forward linkages. Local and new activities are characterized by different production functions, that is, they belong to different sectors and they are not competitors<sup>1</sup>. In these cases, external investments might be attracted by low labor costs, public incentives, high endowments or the low cost of natural resources rather than by complementarities with local firms. Secondly, we introduce the analysis of a type of externality which has not received much attention in the debate on FDI impact on domestic firms, namely environmental damage. In the proposed model, local activities cause environmental damage but external investors also cause negative externalities on natural resources which are used by local firms for production. Finally, it is worth emphasising that although in the literature on FDI is a recognised term of reference, in this model we use the term "external" to refer not just to foreign investors, but also national entrepreneurs whose capital derived from a source outside the local economy.

This scenario reflects some characteristics of several developing countries where national economies can be profoundly segmented and regionally differentiated in terms of economic development, access to capital markets and dependence on natural resources. In some areas, local borrowing and investment capacity is more limited than in other regions, human activities can be profoundly dependent on environmental dynamics and natural systems are not just amenities but also a means of subsistence or valuable economic services and assets. In such settings, external investors usually hold the large majority of man-made capital stock. Moreover, environmental externalities and resource degradation can have a dramatic impact on local activities even if national accounting and household surveys cannot capture them because the effects involve only a circumscribed region or just informal activities or simply because environmental services encounter problems of measurement. Indeed, all over the world increasing struggle of local communities against external agents which threaten their environment suggest that such interaction may not be insignificant. Most cases of grassroots protests are against environmental degradation caused by extractive, fishery and agriculture activities of large firms. Case stud-

 $<sup>^1\</sup>mathrm{Note}$  that the main transmission channels of spill-overs are usually expected to be more active within the same industry than across sectors.

ies of struggles by poor communities to gain control over natural resources and to deal with injustice and environmental degradation created by big companies, for instance, have been documented, among others, by Ghai and Vivian  $(1992)^2$ , Lee and So  $(1999)^3$ , Martines-Alier  $(2002)^4$ . In some cases, the impact has been so devastating as to provoke worldwide media interest. For example, both international press and international organizations (UNDP 2006) have acknowledged that oil and gas exploration and exploitation, urbanization and industrialization are pushing the Niger Delta towards ecological disaster with dramatic consequences on social stability and on the life of the indigenous population, nearly 60 per cent of whom depend on the natural environment for their livelihood (UNDP 2006). Since the late Eighties, the impact on poverty and deforestation produced by large mechanized agriculture, livestock and timber activities has been analyzed by De Janvry and Garcia (1988), Heath and Binswanger (1996), Leonard (1989). More recently, Chomitz (2008) has reviewed other examples of the displacement of forest dwellers and the loss of assets caused as a result of more wealthy players looking after their own interests. In other cases, local communities are negatively affected by processes of industrialization and urbanization. China provides some of the most symbolic examples of rural communities harmed by environmental externalities and disenfranchisement from natural resource use caused by the arrival of new manufacturing firms. Heavy damages to agriculture and fishery sectors, other than health hazards, caused by Chinese industrialization have been documented, amongst others, by Economy (2004) and World Bank (2007). By way of example, it is estimated that every year 1.8 percent of the value of Chinese agricultural output is damaged by acid rains, and, as recently as 2003, fishery pollution accidents caused losses to commercial fishery amounting to more than 500 million USD (World Bank 2007), without taking into account the impact of chronic water pollution and effects on self-consumption of fish. Moreover, UNDP (2005) reported that between 1987 and 2001, non agricultural projects are estimated to have brought about land expropriation of 40-50 million Chinese farmers (whether legally or illegally).

Finally, even if no consensus has been reached in literature on the "pollution

 $<sup>^{2}</sup>$ This study investigates the action of grassroots movements against the owners of trawlers in Kerala, and logging contractors and energy companies in Hymalayan region.

 $<sup>^{3}</sup>$ Lee and So explore the proliferation of grassroots movements against investment- and trade- induced problems in South Asia which, according to the authors, are often caused by multinational corporations which extract raw materials or move their production plants in this region.

<sup>&</sup>lt;sup>4</sup>Martines-Alier describes the actions of Oilwatch, a south-south network concerned about the loss of biodiversity and forests, soil and water pollution, violations of human rights and indigenous territorial rights caused by oil and gas extraction in tropical countries. He also deals with the growing social resistance against export oriented commercial shrimp farming in several Asian and Latin American countries. In many cases, the expansion of legal or illegal shrimp ponds has caused the eviction of small scale fishermen and the destruction of coastal mangrove forests to the detriment of local communities. Finally he considers struggles against mining activities responsible for depletion and contamination of water, air and soil pollution.

havens hypothesis"<sup>5</sup>, empirical evidence <sup>6</sup> increasingly suggests that the adoption of cleaner technologies and changes towards less environmentally intensive consumption explain only a part of the reduction in the pollution intensity of production systems in Northern countries. In fact the growth and composition of imports have also significantly contributed to pollution reductions of high income countries. The flip-side of these processes is the absorption of environmentally intensive industries by the developing countries. In addition, with the fast economic growth of large and intensely populated emerging economies (such as India, China, Brazil), the possibility for such countries to rely on changes in level and composition of imports to reduce pollution may be restricted in the future. All these factors suggest that the development process of today's developing countries cannot be viewed in isolation from environmental pressures exerted by external forces. This paper is a step towards the analysis of the role of these forces for poverty reduction.

The article is organized as follows. Sections 2 and 3 present the model; section 4 investigates some possible dynamics that may emerge from the model; section 5 contains comparative statics results and highlights their implications in terms of welfare; section 6 draws conclusions.

## 2 The proposed model

We consider a small open economy with three factors of production: labor, a renewable natural resource and physical capital. In this economy, agents belong to two different communities: "External Investors" (I-agents) and "Local Agents" (L-agents). Both communities are constituted by a continuum of identical individuals and the size of each community is equal to 1. The I-agents are endowed with physical capital which can be invested in the economy in question or elsewhere. We assume that they do not face credit constraints and their availability of physical capital is "unlimited". Therefore they will continue to invest their capital in the economy as long as the return on capital generated is higher than in other economies. I-agents also hire labor force and undertake all their potential work - represented by a fixed amount of entrepreneurial activity - in what we call "capitalistic sector" or "market sector". The asset of the L-agents is laborforce and they have to choose how to distribute such asset between two

<sup>&</sup>lt;sup>5</sup>The pollution havens effect is the delocalization of polluting industries to countries with more lenient environmental controls and regulations as response to an increase in domestic regulatory stringency. For a survey on this topic see Brunnermeier and Levinson (2004).

<sup>&</sup>lt;sup>6</sup>Using data on U.S. regulations and trade with Canada and Mexico for 130 manufacturing industries from 1977 to 1986, Levison and Taylor (2008), for instance, find that an 1% increase in PAC predicts a 0.4% increase in net imports from Mexico and a 0.6% increase from Canada and for the industries whose PAC increased most, the rise in net imports due to increased pollution costs represents a considerable fraction of the increase in total trade volumes over the period. Ghertner and Fripp (2007) analyze US trade data for 1998-2004 reaching similar conclusions: the US has partially shifted the environmental impact of its consumption to other countries through trade. Other direct and indirect evidences on outsourcing of dirty industries are provided by Suri and Chapman, (1998), Fischer-Kowalski and Amann (2001), Cole (2004).

activities: working as employees for External Investors in the capitalistic sector or direct exploitation of the natural resource. Let us say that "local sector" denotes production of the Local Agents. Given that L- and I- agents' investments in physical capital follow different mechanisms and rules, we assume that the capital market is completely segmented and it is accessible only by the External Investors, while Local Agents can invest only their savings. We assume that the production functions of the two sectors satisfy Inada conditions, are concave, increasing and homogenous of degree 1 in their inputs. The production function of the representative L-agent is given by:

$$Y_L = K_L^{\alpha} E^{\beta} L^{1-\alpha-\beta}$$

where:

E is the stock of a free access environmental resource;

L is the amount of time that the representative L-agent spends on local sector production;

 $K_L$  is the physical capital accumulated by the representative L-agent;

 $\alpha > 0, \beta > 0, \alpha + \beta < 1$  hold.

The L-agent's total amount of time is normalized to 1 and leisure is excluded, thus 1 - L represents the L-agent's labor employed by the representative I-agent as wage work. The production function of the representative External Investor is represented by a Cobb-Douglas function:

$$Y_{I} = K_{I}^{\gamma} (1 - L)^{1 - \gamma}$$
(1)

where  $K_I$  denotes the stock of physical capital invested by the representative I-agent in the economy. The I-agents choose their labor demand 1 - L and the stock of physical capital  $K_I$  which they invest in the economy in order to maximize their profits:

$$Y_I - w(1 - L) - rK_I$$

where w and r are, respectively, the wage and the interest rate, considered as exogenously determined by each I-agent. However, the wage w is endogenously set in the economy by the labor market equilibrium condition (we exclude the import of labor from other economies), while r is an exogenous parameter. We assume that  $K_I$  inflow is potentially unlimited. Therefore the dynamics of the same are not linked to I-agents' savings but only to productivity of  $K_I$  (which, in turn, depends on L and  $K_I$ ).

This is a stylized scenario, but it can represent the main differences between capital accumulation dynamics which have their origin in the choices of local populations and those generated by the choices of external investors who enter small economies dominated by primary activities. The use of labor intensive techniques, employment of family labor and constraints in access to credit markets are often key features of the production activity of local communities. External investors, in contrast, usually manage more capital intensive activities based on employment of wage labor. Their companies or firms are able to gain access to national and international capital markets; they therefore rely on financing sources coming from outside the economy and their ability to accumulate physical capital is in no way comparable to local population's accumulation potential. In addition, we assume that their production is characterized by a higher degree of mobility because it relies on wage labor which is also available in other economies and on physical capital that can be employed elsewhere <sup>7</sup>. Therefore they invest in a economy only if their investment is remunerative and they can defend themselves against a reduction in labor or capital return in the local economy by moving their capital to other markets. On the other hand, without loss of plausibility, we assume that two productive inputs employed by the local sector, namely labor and the natural resource, constitute capital which is less mobile than physical. Consequently, local producers can rely on fewer strategies than external investors in order to confront reduction in labor or capital productivity. They can only choose the level of their savings and the allocation of their labor between the two sectors. More precisely, we assume that the representative L-agent solves the following maximization problem:

$$\max_{L,C_L} \int_0^\infty \left(\ln C_L\right) e^{-\delta t} dt \tag{2}$$

subject to:

$$\dot{K}_L = K_L^{\alpha} E^{\beta} L^{1-\alpha-\beta} + (1-L)w - C_L$$

where the positive parameter  $\delta$  represents the subjective interest rate. The representative local agent invests all his savings remaining after financing his consumption  $C_L$  in physical capital. His resources come from self-employment in the local sector  $(K_L^{\alpha} E^{\beta} L^{1-\alpha-\beta})$  and from wage labor in the capitalistic sector ((1-L)w).

The dynamics of  ${\cal E}$  are described by a logistic function modified by human intervention:

$$E = E(\overline{E} - E) - \epsilon \overline{Y}_L - \eta \overline{Y}_I$$

 $\overline{Y}_L$  and  $\overline{Y}_I$  are the aggregate values of  $Y_L$  and  $Y_I$ , respectively and  $\epsilon$  and  $\eta$  are positive parameters measuring the environmental impact caused, respectively, by the aggregate production of L and I-agents. The positive parameter  $\overline{E}$  represents the carrying capacity of the environmental resource.

Each economic agent considers to be negligible the effect of his choices on the dynamics of E and does not internalize it. That is,  $\overline{Y}_L$  and  $\overline{Y}_I$  are considered to be exogenous and this implies that the evolution of E is taken as given in problem (2). As a result, they behave without taking into account the shadow value of the natural resource and nobody has an incentive to preserve or restore the same. Consequently, the resulting dynamics are not optimal. However, the

<sup>&</sup>lt;sup>7</sup>In the real world, capital demobilization faces some constraints and it is often observed that flows of direct productive investment are more stable than portfolio flows and bank lending. However, in this model we compare local and external producers and we consider that the degree of freedom in location choices is much higher for external investors than for local small producers.

trajectories under such dynamics are Nash equilibria, in the sense that no agent has an incentive to modify his choices along each trajectory generated by the model for so long as others do not modify theirs.

Working under the assumption that each typology of agents consists of a continuum of identical individuals of size 1, (ex post) aggregate outputs  $\overline{Y}_L$  and  $\overline{Y}_I$  coincide with pro-capite values  $Y_L$  and  $Y_I$ , respectively.

Problem (2) will be analyzed with the following restrictions on variables and parameters:  $K, E > 0; \alpha, \beta, \gamma, \delta, \epsilon, \eta, r, \overline{E} > 0; \alpha + \beta < 1.$ 

## 3 Dynamics generated by the model

The dynamics generated by the model are obtained by applying the *Maximum Principle* to the maximization problem of the representative L-agent, under the equilibrium condition in the labor market. The current value Hamiltonian function associated to problem (2) is (see Wirl 1997):

$$H = \ln C_L + \lambda \left[ K_L^{\alpha} E^{\beta} L^{1-\alpha-\beta} + (1-L)w - C_L \right]$$

where  $\lambda$  is the co-state variable associated to  $K_L$ . By applying the Maximum Principle, the dynamics of the economy are described by the equations:

$$\dot{K}_L = \frac{\partial H}{\partial \lambda} = K_L^{\alpha} E^{\beta} L^{1-\alpha-\beta} + (1-L)w - C_L$$
(3)

$$\dot{\lambda} = \delta \lambda - \frac{\partial H}{\partial K_L} = \lambda \left[ \delta - \alpha K_L^{\alpha - 1} E^\beta L^{1 - \alpha - \beta} \right] \tag{4}$$

with the constraint:

$$\dot{E} = E(\overline{E} - E) - \epsilon \overline{Y}_L - \eta \overline{Y}_I$$
(5)

where  $C_L$  and L satisfy the following conditions<sup>8</sup>:

$$\frac{\partial H}{\partial C_L} = \frac{1}{C_L} - \lambda = 0 \tag{6}$$

$$\frac{\partial H}{\partial L} = \lambda \left[ (1 - \alpha - \beta) K_L^{\alpha} E^{\beta} L^{-\alpha - \beta} - w \right] = 0, \text{ i.e. } w = (1 - \alpha - \beta) K_L^{\alpha} E^{\beta} L^{-\alpha - \beta}$$
(7)

At the same time, the representative I-agent chooses the level of labor demand 1 - L and physical capital  $K_I$  employed in the capitalistic production in order to maximize her profit function:

$$\Pi_I = K_I^{\gamma} (1-L)^{1-\gamma} - w(1-L) - rK_I \tag{8}$$

This gives rise to the following first order conditions:

$$\frac{\partial \Pi_I}{\partial (1-L)} = (1-\gamma)K_I^{\gamma}(1-L)^{-\gamma} - w = 0$$
<sup>(9)</sup>

<sup>8</sup>Notice that, in our context,  $C_L > 0$  and 1 > L > 0 always hold.

$$\frac{\partial \Pi_I}{\partial K_I} = \gamma K_I^{\gamma - 1} (1 - L)^{1 - \gamma} - r = 0 \tag{10}$$

#### 3.1 Labor market equilibrium

The labor market is perfectly competitive and wages are flexible. I- and L-agents take w as given, but the wage rate and labor allocation between the two sectors continue to change until the labor demand is equal to labor supply. The labor market equilibrium condition is given by:

$$(1-\gamma)K_I^{\gamma}(1-L)^{-\gamma} = (1-\alpha-\beta)K_L^{\alpha}E^{\beta}L^{-\alpha-\beta}$$
(11)

By equation (10) we have:

$$K_I = \left(\frac{\gamma}{r}\right)^{\frac{1}{1-\gamma}} (1-L) \tag{12}$$

and substituting  $K_I$  in (11) we obtain:

$$L = \Gamma \left( K_L^{\alpha} E^{\beta} \right)^{\frac{1}{\alpha + \beta}} \tag{13}$$

where:

$$\Gamma := \left[\frac{1-\alpha-\beta}{\left(1-\gamma\right)\left(\frac{\gamma}{r}\right)^{\frac{\gamma}{1-\gamma}}}\right]^{\frac{1}{\alpha+\beta}}$$

Function (13) identifies the labor market equilibrium value  $L^*$  of L if the right side of (13) is lower than 1; otherwise, the equilibrium value of L is 1, that is:

$$L^* = \min\left\{1, \,\Gamma\left(K_L^{\alpha} E^{\beta}\right)^{\frac{1}{\alpha+\beta}}\right\}$$
(14)

The economy is specialized in the production of the L-sector if  $L^* = 1$ . Note that condition 9 excludes the specialization in the production of the capitalistic sector (i.e.  $L^* > 0$  always). Therefore two cases are distinguished, the case without specialization (in the local sector) and the case with specialization.

#### 3.2 Case without specialization

If  $\Gamma(K_L^{\alpha} E^{\beta})^{\frac{1}{\alpha+\beta}} < 1$ , then L-agents spend a positive fraction of their time endowment working in the capitalistic sector and condition (13) identifies the value of L. Moreover, the following proposition holds:

**Proposition 1** The equilibrium wage rate is constant and is given by  $w = (1 - \gamma) \left(\frac{\gamma}{r}\right)^{\frac{\gamma}{1 - \gamma}}$ .

**Proof.** By substituting (13) in (7) we obtain:

$$w = (1 - \alpha - \beta) K_L^{\alpha} E^{\beta} L^{-\alpha - \beta} =$$
  
=  $(1 - \alpha - \beta) K_L^{\alpha} E^{\beta} \left[ \Gamma \left( K_L^{\alpha} E^{\beta} \right)^{\frac{1}{\alpha + \beta}} \right]^{-\alpha - \beta} =$   
=  $(1 - \gamma) \left( \frac{\gamma}{r} \right)^{\frac{\gamma}{1 - \gamma}}$ 

In such a context, the dynamic system (3)-(5) can be expressed as follows:

$$\dot{K}_{L} = \Gamma \left[ T^{-\alpha-\beta} - (1-\gamma) \left(\frac{\gamma}{r}\right)^{\frac{\gamma}{1-\gamma}} \right] \left( K_{L}^{\alpha} E^{\beta} \right)^{\frac{1}{\alpha+\beta}} + (1-\gamma) \left(\frac{\gamma}{r}\right)^{\frac{\gamma}{1-\gamma}} - \left(\frac{1}{4}5\right)^{\frac{\gamma}{1-\gamma}} \dot{K}_{L}^{\alpha} = E(\overline{E}-E) + \Gamma \left[ \eta \left(\frac{r}{\gamma}\right)^{\frac{\gamma}{\gamma-1}} - \epsilon \Gamma^{-\alpha-\beta} \right] \left( K_{L}^{\alpha} E^{\beta} \right)^{\frac{1}{\alpha+\beta}} - \eta \left(\frac{r}{\gamma}\right)^{\frac{\gamma}{\gamma-1}} (16) \dot{K}_{L}^{\alpha} = \lambda \left[ \delta - \frac{\alpha \Gamma^{1-\alpha-\beta} \left( K_{L}^{\alpha} E^{\beta} \right)^{\frac{1}{\alpha+\beta}}}{K_{L}} \right]$$
(17)

#### 3.3 Case with specialization

If  $\Gamma \left[K_L^{\alpha} E^{\beta}\right]^{\frac{1}{\alpha+\beta}} \geq 1$ , then the L-agents spend all their time endowment working in the L-sector, that is  $L^* = 1$ , and the dynamic system (3)-(5) becomes:

$$\dot{K}_L = K_L^{\alpha} E^{\beta} - \frac{1}{\lambda} \tag{18}$$

$$\dot{E} = E(\overline{E} - E) - \epsilon K_L^{\alpha} E^{\beta}$$
(19)

$$\dot{\lambda} = \lambda \left( \delta - \alpha K_L^{\alpha - 1} E^\beta \right) \tag{20}$$

# 4 Analysis of dynamics: existence and stability of stationary states

#### 4.1 Preliminary results

A stationary state  $P^* = (E^*, K_L^*, \lambda^*)$  of the dynamic system (3)-(5) is a solution of the system  $K_L = 0$ , E = 0,  $\lambda = 0$ . From equation  $\lambda = 0$ , in the case without specialization, we obtain:

$$(K_L^{\alpha} E^{\beta})^{\frac{1}{\alpha+\beta}} = \frac{\delta K_L}{\alpha \Gamma^{1-\alpha-\beta}}$$
(21)

Substituting (21) in (13), we get:

$$L^* = \Gamma \frac{\delta K_L}{\alpha \Gamma^{1-\alpha-\beta}} = \frac{K_L}{\alpha \delta^{-1} \Gamma^{-\alpha-\beta}}$$
(22)

Consequently  $L^* < 1$  if and only if  $K_L < \alpha \delta^{-1} \Gamma^{-\alpha-\beta}$ . This implies that the stationary states without specialization lie, in the plane  $(E, K_L)$ , below the straight line:

$$K_L = \overline{K}_L := \alpha \delta^{-1} \Gamma^{-\alpha - \beta} \tag{23}$$

while those with full specialization lie above it.

It is easy to check that, below  $\overline{K}_L$ , the stationary states (without specialization) are given by the intersections between the two following curves:

$$K_L = f(E) := \Omega E \tag{24}$$

$$K_L = g(E) := \frac{\eta \left(\frac{\gamma}{r}\right)^{\frac{\gamma}{1-\gamma}} - E(\overline{E} - E)}{\Lambda}$$
(25)

where:

$$\Omega := \left(\alpha \delta^{-1} \Gamma^{1-\alpha-\beta}\right)^{\frac{\alpha+\beta}{\beta}} \tag{26}$$

$$\Lambda := \frac{\delta \left[\eta (1 - \alpha - \beta) - \epsilon (1 - \gamma)\right]}{\alpha (1 - \gamma)} \tag{27}$$

Notice that:

$$\Lambda > 0 \quad if \quad \epsilon < \epsilon_{\Lambda} := \eta \frac{1 - \alpha - \beta}{1 - \gamma} \tag{28}$$

While, above  $\overline{K}_L$ , the stationary states (with specialization) are given by the intersections between the following two curves:

$$K_L = f_1(E) := \left(\frac{\alpha}{\delta}\right)^{\frac{1}{1-\alpha}} E^{\frac{\beta}{1-\alpha}}$$
(29)

$$K_L = g_1(E) := \frac{\alpha}{\delta\epsilon} E(\overline{E} - E)$$
(30)

#### 4.2 Multiplicity of stationary states

The following propositions deal with the problem of the existence and numerosity of the stationary states of the dynamic system (3)-(5).

**Proposition 2** The dynamic system (3)-(5) admits at most four stationary states: A and B with  $L^* < 1$ ,  $A_1$  and  $B_1$  with  $L^* = 1$ .

**Proof.** The graph of g(E) is a parabola while the graph of f(E) is a straight line, consequently f(E) and g(E) have at most two intersections. Analogously, both  $f_1(E)$  and  $g_1(E)$  are concave, however the difference  $f_1(E) - g_1(E) = E\left[\left(\frac{\alpha}{\delta}\right)^{\frac{1}{1-\alpha}} E^{\frac{\alpha+\beta-1}{1-\alpha}} + \frac{\alpha}{\delta\epsilon}E - \frac{\alpha}{\delta\epsilon}\overline{E}\right]$  has at most two zeros with E > 0.

By the symbol  $A_1$  (respectively,  $B_1$ ) we shall refer to the stationary state  $P^* = (E^*, K_L^*, \lambda^*)$  with specialization satisfying the condition  $f'_1(E^*) < g'_1(E^*)$  (respectively,  $f'_1(E^*) > g'_1(E^*)$ ); analogously, by the symbol A (respectively, B) we shall refer to the stationary state without specialization satisfying the condition  $sign(\Lambda) = sign[f'(E^*) - g'(E^*)]$  (respectively,  $sign(\Lambda) = sign[g'(E^*) - f'(E^*)]$ ).

To express the next proposition, we have to define the following threshold values (see the proof of the proposition):

$$\overline{E}_{1}(\epsilon,\eta) := 2\sqrt{\left(\frac{\gamma}{r}\right)^{\frac{\gamma}{1-\gamma}}\eta} - \Omega\frac{\delta(1-\alpha-\beta)}{\alpha(1-\gamma)}\eta + \Omega\frac{\delta}{\alpha}\epsilon$$
(31)

$$\overline{E}_2(\epsilon) \quad : \quad = \frac{K_L}{\Omega} + \frac{\delta\Omega}{\alpha}\epsilon \tag{32}$$

$$\overline{E}_{3}(\epsilon) := \left(2 - \frac{\beta}{1 - \alpha}\right) \left[\frac{\left(\frac{\alpha}{\delta}\right)^{\frac{\alpha}{1 - \alpha}}}{\left(1 - \frac{\beta}{1 - \alpha}\right)^{\frac{1 - \alpha - \beta}{1 - \alpha}}}\right] \epsilon^{\frac{1 - \alpha}{2(1 - \alpha) - \beta}}$$
(33)

$$\epsilon_T \quad : \quad = \left(\frac{\delta}{\alpha}\right)^{\frac{2-\beta}{\beta}} \frac{1-\alpha}{1-\alpha-\beta} \overline{K}_L^{\frac{2(1-\alpha)-\beta}{\beta}} \tag{34}$$

$$\eta_T := \left(\frac{\overline{K}_L}{\Omega}\right)^2 \left(\frac{r}{\gamma}\right)^{\frac{\gamma}{1-\gamma}}$$
(35)

**Proposition 3** The stationary states of the dynamic system (3)-(5) are (see Figure 1)<sup>9</sup>:

1) A, B,  $A_1$  and  $B_1$  if and only if (iff):

$$\eta < \eta_T, \quad \epsilon > \epsilon_T, \quad \overline{E}_3(\epsilon) < \overline{E} < \overline{E}_2(\epsilon)$$

2) A and B iff:

$$\eta < \eta_T, \quad \epsilon < \epsilon_T, \quad \overline{E}_1(\epsilon, \eta) < \overline{E} < \overline{E}_2(\epsilon)$$

or

$$\eta < \eta_T, \quad \epsilon > \epsilon_T, \quad \overline{E}_1(\epsilon, \eta) < \overline{E} < \overline{E}_3(\epsilon)$$

3)  $A_1$  and  $B_1$  iff:

$$\eta < \frac{1-\gamma}{1-\alpha-\beta}\epsilon_T \qquad \epsilon > \epsilon_T, \quad \overline{E}_3(\epsilon) < \overline{E} < \overline{E}_1(\epsilon)$$

or

$$\eta > \frac{1-\gamma}{1-\alpha-\beta}\epsilon_T \qquad \epsilon_T < \epsilon < \epsilon_\Lambda, \quad \overline{E}_3(\epsilon) < \overline{E} < \overline{E}_2(\epsilon)$$

4) A and  $B_1$  iff:

$$E > E_2(\epsilon)$$

No stationary state exists in the remaining cases.

<sup>&</sup>lt;sup>9</sup>For simplicity, in this classification, we do not take into account the "non robust" cases corresponding to an equality condition on parameter values (for example, the cases in which  $\eta = \eta_T$ ,  $\epsilon = \epsilon_T$  or  $\overline{E} = \overline{E}_3(\epsilon)$ ).

**Proof.** Notice that: a) f(E) and  $f_1(E)$  do not depend on the parameter  $\overline{E}$  (see (24) and (29)); b) if the value of the parameter  $\overline{E}$  increases, the graph of g(E) moves up (in the plane  $(E, K_L)$ ) in the case  $\Lambda < 0$  and moves down in the case  $\Lambda > 0$ ; c) if the value of the parameter  $\overline{E}$  increases, the graph of  $g_1(E)$ moves up.

The classification given in this Proposition, based on the values of the parameters  $\overline{E}$ ,  $\epsilon$ ,  $\eta$  and represented in the plane ( $\epsilon$ ,  $\overline{E}$ ) (see Figure 1), can be easily checked considering that the thresholds values defined in formulas (31)-(35) are characterized by the following properties (which can be easily proved):

1) given  $\epsilon$  and  $\eta$ , the function  $\overline{E}_1(\epsilon, \eta)$  (see (31)) indicates the value of the parameter  $\overline{E}$  such that the curves f(E) and g(E) are tangent;

2) given  $\epsilon$ , the function  $\overline{E}_2(\epsilon)$  (see (32)) indicates the value of the parameter  $\overline{E}$  such that the curves f(E) and g(E) have an intersection point along the horizontal line  $K_L = \overline{K}_L \ (\overline{K}_L \text{ is defined in } (23)^{10};$ 

3) given  $\epsilon$ , the function  $\overline{E}_3(\epsilon)$  (see (33)) indicates the value of the parameter  $\overline{E}$  such that the curves  $f_1(E)$  and  $g_1(E)$  are tangent;

4) the tangency point between the curves  $f_1(E)$  and  $g_1(E)$  lies above the horizontal line  $K_L = \overline{K}_L$  if and only if the condition  $\epsilon > \epsilon_T$  (see (34)) is satisfied;

5) the tangency point between the curves f(E) and g(E) lies below the horizontal line  $K_L = \overline{K}_L$  if and only if the condition  $\eta < \eta_T$  (see (35)) is satisfied;

6)  $\epsilon_{\Lambda} < \epsilon_{T}$  holds (remember that  $\Lambda > 0$  iff  $\epsilon < \epsilon_{\Lambda}$ , see (28)) if and only if  $\eta < \overline{\eta} := \frac{1-\gamma}{1-\alpha-\beta}\epsilon_{T}$ , where  $\overline{\eta} > \eta_{T}$  always holds;

7) the graphs of  $\overline{E}_1(\epsilon, \eta)$  and  $\overline{E}_2(\epsilon)$ , in the plane  $(\epsilon, \overline{E})$ , are two parallel straight lines; they coincide for  $\eta = \eta_T$  while  $\overline{E}_1(\epsilon, \eta)$  lies below  $\overline{E}_2(\epsilon)$  for  $\eta \neq \eta_T;$ 

8) the function  $\overline{E}_3(\epsilon)$  is strictly concave in  $\epsilon$ , its graph lies below the straight line  $\overline{E}_2(\epsilon)$  and is always tangent to it for  $\epsilon = \epsilon_T$ .

Remember that the parameter  $\overline{E}$  represents the carrying capacity of the environmental resource E while the parameters  $\epsilon$  and  $\eta$  measure, respectively, the environmental impact caused by the aggregate production of L-agents and I-agents. Figure 1 shows the regions, in the plane  $(\epsilon, E)$ , corresponding to cases 1-4 of the above proposition. Notice that:

i) case 1 (that in which the stationary states are  $A, B, A_1, B_1$ ) can be only observed for low enough values of  $\eta$  and high enough values of  $\epsilon$ , that is for  $\eta < \eta_T$  and  $\epsilon > \epsilon_T$  respectively (see Figure 1.a);

ii) case 2 (that in which the stationary states are A, B) can be only observed for low enough values of  $\eta$ , that is for  $\eta < \eta_T$  (see Figure 1.a);

iii) for  $\eta > \eta_T$ , only case 3 (that in which the stationary states are  $A_1, B_1$ ) and case 4 (that in which the stationary states are  $A, B_1$ ) can occur;

iv) case 3 can be only observed in the context  $\Lambda > 0$  if the value of  $\eta$  is high enough, that is for  $\eta > \frac{1-\gamma}{1-\alpha-\beta}\epsilon_T$  (see Figure 1.c);

 $<sup>^{10}\</sup>mathrm{Notice}$  that, in such a case, the intersection point between f(E) and g(E) coincides with that between  $f_1(E)$  and  $g_1(E)$ .

v) if, given  $\epsilon$  and  $\eta$ , the value of  $\overline{E}$  is high enough, then only case 4 can be observed (see Figures 1.a-1.c).

#### 4.3 Stability

Let  $P^* = (E^*, K^*, \lambda^*)$  be a stationary state of the dynamic system (3)-(5). The stability properties of  $P^*$  depend on the signs of the real parts of the eigenvalues associated to the Jacobian matrix J evaluated at  $P^*$ . We shall say that  $P^*$  is saddle-point stable if J has two eigenvalues with negative real parts, i.e. if  $P^*$  has a 2-dimensional stable manifold. As a matter of fact, under the perfect foresight assumption, if the stationary state has a 2-dimensional stable manifold, given the initial values E(0) and K(0) of the state variables E and K, L-agents are able to fix the initial value  $\lambda(0)$  of the jumping variable  $\lambda$  so that the growth trajectory starting from  $(E(0), K(0), \lambda(0))$  approaches  $P^*$ . Therefore the stationary state can be reached by growth trajectories. If the stationary state has less than two eigenvalues with negative real parts, then given the initial values E(0) and K(0), a value  $\lambda(0)$  does not (generically) exist so that the growth trajectory starting from  $(K(0), E(0), \lambda(0))$  approaches the stationary state.

The following proposition concerns the stability properties of the stationary states  $A_1$  and  $B_1$  in the regime with specialization (i.e.  $L^* = 1$ ).

#### **Proposition 4** In the regime with specialization, we have that:

1) If  $f'_1(E^*) < g'_1(E^*)$  (that is,  $P^*$  is of the type  $A_1$ ), then  $P^*$  has two eigenvalues with strictly positive real parts and one with strictly negative real part.

2) If  $f'_1(E^*) > g'_1(E^*)$  (that is,  $P^*$  is of the type  $B_1$ ), then  $P^*$  is saddlepoint stable or it has three eigenvalues with strictly positive real parts; a sufficient condition for saddle-point stability is:

$$E^* > \frac{\overline{E}}{2} - \frac{\delta(1-\alpha)}{2\alpha}$$

**Proof.** See Appendix A

The following proposition deals with the stability properties of the stationary states A and B in the regime without specialization (i.e.  $L^* < 1$ ).

**Proposition 5** In the regime without specialization, we have that:

1) If sign  $(\Lambda) = sign [f'(E^*) - g'(E^*)]$  (that is,  $P^*$  is of the type A), then  $P^*$  has two eigenvalues with strictly positive real parts and one with strictly negative real part.

2) If sign  $(\Lambda) = sign [g'(E^*) - f'(E^*)]$  (that is,  $P^*$  is of the type B), then  $P^*$  is saddle-point stable or it has three eigenvalues with strictly positive real parts; a sufficient condition for saddle-point stability is:

$$E^* > \frac{\overline{E}}{2} - \frac{\beta \delta}{2\alpha(\alpha + \beta)}$$

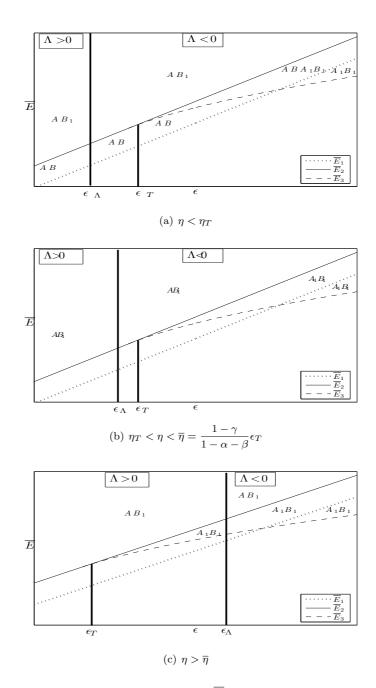


Figure 1: Threshold values in the plane  $(\epsilon,\overline{E})$  and existing stationary states.

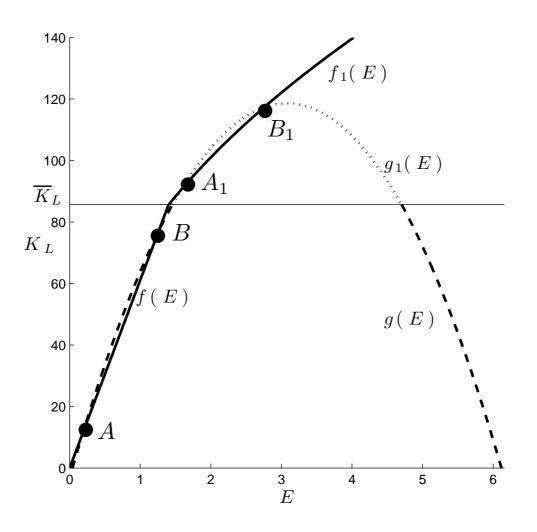


Figure 2: Numerical example in which four stationary states exist; the values of parameters are:  $\alpha = 0.25$ ,  $\beta = 0.35$ ,  $\gamma = 0.15$ ,  $\delta = 0.01$ ,  $\epsilon = 2$ ,  $\eta = 0.1$ , r = 0.01,  $\overline{E} = 6.2$ .

#### **Proof.** See Appendix B

A numerical example in which four stationary states A, B,  $A_1$  and  $B_1$  exist and both B and  $B_1$  are saddle-point stable is obtained posing  $\alpha = 0.001$ ,  $\beta = 0.003$ ,  $\gamma = 0.01$ ,  $\delta = 0.08$ ,  $\epsilon = 0.5$ ,  $\eta = 0.2$ , r = 0.01,  $\overline{E} = 1.4245$ . In such an example, the coordinates of B and  $B_1$  are, respectively,  $(K_L^*, E^*, L^*) = (0.0115, 0.535, 0.93)$  and  $(K_L^*, E^*, L^*) = (0.01243, 0.8115, 1)$ , and the corresponding eigenvalues are (-2.1546, -0.1645, 2.3654) and (-2.4888, -0.2003, 2.5688).

When both B and  $B_1$  are saddle-point stable, a bi-stable regime occurs and dynamics is path dependent in that the economy may reach B or  $B_1$  according to the initial values of the state variables  $K_L$  and E. Joining together the above stability results and those concerning the existence of the stationary states, we can observe that:

i) a bi-stable regime can occur only if  $\eta < \eta_T$  and  $\epsilon > \epsilon_T$  (i.e. when all the stationary states  $A, B, A_1, B_1$  exist; see Figure 1.a);

ii) the case in which B is the unique saddle-point stable stationary state can occur only if  $\eta < \eta_T$  (i.e. when only the stationary states A, B exist; see Figure 1.a);

iii) if, given  $\epsilon$  and  $\eta$ , the value of  $\overline{E}$  is high enough, then  $B_1$  becomes the unique saddle-point stable stationary state (see Figures 1.a-1.c).

### 5 Comparative statics

The following proposition helps to identify the most significant conditions that are verified in correspondence with the stationary states of dynamics; the asterisk indicates the stationary state values of the variables.

**Proposition 6** The following conditions hold at the stationary states of the dynamic system (3)-(5):

$$L^* = \min\left\{1, \, \frac{\delta}{\alpha} \Gamma^{\alpha+\beta} K_L^*\right\} \tag{36}$$

$$K_{I}^{*} = \max\left\{0, \quad \left(\frac{\gamma}{r}\right)^{\frac{1}{1-\gamma}} \left(1-L^{*}\right)\right\} = \max\left\{0, \quad \left(\frac{\gamma}{r}\right)^{\frac{1}{1-\gamma}} \left(1-\frac{\delta}{\alpha}\Gamma^{\alpha+\beta}K_{L}^{*}\right)\right\}$$
(37)

$$C_L^* = \frac{\delta}{\alpha} K_L^* + \frac{r(1-\gamma)}{\gamma} K_I^* \tag{38}$$

Furthermore, in the context  $L^* < 1$  (stationary states A and B), the following condition holds:

$$C_L^* = (1 - \gamma) \left(\frac{\gamma}{r}\right)^{\frac{\gamma}{1 - \gamma}} + \frac{\delta(\alpha + \beta)}{\alpha} K_L^*$$
(39)

**Proof.** Formula (36) has been proved in subsection 3.1 (see (14)) while formula (37) follows from (12) and (36). To prove (38), let us remember that  $K_L = 0$  holds for (see (3)):

$$C_L = K_L^{\alpha} E^{\beta} L^{1-\alpha-\beta} + w(1-L) \tag{40}$$

and  $\lambda = 0$  holds for (see (4)):

$$\delta = \alpha K_L^{\alpha - 1} E^\beta L^{1 - \alpha - \beta} \tag{41}$$

Multiplying both sides of (41) by  $K_L$  we get  $\frac{\delta}{\alpha}K_L = K_L^{\alpha}E^{\beta}L^{1-\alpha-\beta}$ ; substituting in (40) and taking into account formulas (37) and  $w = (1-\gamma)\left(\frac{\gamma}{r}\right)^{\frac{\gamma}{1-\gamma}}$ , we can write:

$$C_L = \frac{\delta}{\alpha} K_L + (1 - \gamma) \left(\frac{\gamma}{r}\right)^{\frac{\gamma}{1 - \gamma}} (1 - L) =$$
$$= \frac{\delta}{\alpha} K_L + \frac{r(1 - \gamma)}{\gamma} K_I$$

Finally, formula (39) is obtained by substituting (37) in (38):

$$C_L^* = (1-\gamma)\left(\frac{\gamma}{r}\right)^{\frac{\gamma}{1-\gamma}} + \frac{\delta}{\alpha} \left[1 - (1-\gamma)\left(\frac{\gamma}{r}\right)^{\frac{\gamma}{1-\gamma}} \Gamma^{\alpha+\beta}\right] K_L^* = (1-\gamma)\left(\frac{\gamma}{r}\right)^{\frac{\gamma}{1-\gamma}} + \frac{\delta(\alpha+\beta)}{\alpha} K_L^*$$

Notice that the value of  $K_L$  evaluated at the stationary state  $B_1$  is higher than that evaluated at B (when both  $B_1$  and B exist) because  $B_1$  lies above the line (see (23))  $K_L = \overline{K}_L := \alpha \delta^{-1} \Gamma^{-\alpha-\beta}$  while B lies below it. Therefore, from (38) and (39), it follows that:

**Proposition 7** When both the stationary states  $B_1$  and B exist, then L-agents' welfare (measured by  $C_L$ ) evaluated in  $B_1$  is higher than that evaluated in  $B^{11}$ .

The following propositions investigate the impact of a change in parameters (in particular, we focus our analysis on  $\overline{E}$ ,  $\epsilon$ ,  $\eta$ , r) on the values of  $K_L^*$ ,  $K_I^*$ ,  $E^*$ ,  $L^*$ ,  $Y_I^*$  and  $C_L^*$  evaluated at B, the stationary state without specialization that can be saddle-point stable. By the symbols  $x \uparrow$  and  $x \downarrow$  we shall indicate, respectively, an increase and a decrease in the parameter or variable x.

**Proposition 8**  $\overline{E}$   $\uparrow$  (remember that  $\overline{E}$  represents the carrying capacity of the environmental resource) implies  $E^* \uparrow$ ,  $K_L^* \uparrow$ ,  $L^* \uparrow$ ,  $C_L^* \uparrow$  and  $K_I^* \downarrow$ .

**Proof.** See Appendix C  $\blacksquare$ 

**Proposition 9**  $\epsilon \uparrow or \eta \uparrow$  (remember that  $\epsilon$  and  $\eta$  represent, respectively, the environmental impact of L-agents and I-agents) imply  $E^* \downarrow$ ,  $K_L^* \downarrow$ ,  $L^* \downarrow$ ,  $C_L^* \downarrow$  and  $K_I^* \uparrow$ .

<sup>&</sup>lt;sup>11</sup>We do not consider the stationary states  $A_1$  and A because they cannot be saddle-point stable.

#### **Proof.** See Appendix C

The comparative statics carried out on  $\epsilon$  and  $\eta$  pinpoints the consequences of considering environmental dynamics. The results show that a lower environmental regulation, which translates into higher levels of  $\epsilon$  or  $\eta$ , tends to stimulate a labor movement towards the external sector, whose productive performances have not worsened by environmental degradation. The local community faces a reduction in return in the context of self-employment and is pushed towards wage employment, partially substituting self-employed labor with wage labor. In such a context, the expansion of external capital inflows does not help local agents. On the contrary, their welfare declines. A symmetrically opposed effect is produced by an increase in  $\overline{E}$ , which translates into an increase in the welfare of L-agents and a reduction in the investments of I-agents.

**Proposition 10** If  $\Lambda > 0$  (i.e.  $\epsilon < \epsilon_{\Lambda}$ ), then  $r \uparrow$  always implies  $E^* \uparrow$  and  $K_L^* \uparrow$ . If  $\Lambda < 0$  (i.e.  $\epsilon > \epsilon_\Lambda$ ), then: 1)  $r \uparrow$  implies  $E^* \uparrow$  if:

$$\eta > \frac{\epsilon(1-\gamma)(1-\alpha-\beta)^2}{\beta+(1-\alpha-\beta)^3} \tag{42}$$

2)  $r \uparrow implies E^* \downarrow if:$ 

$$\eta < \left[ -\frac{P}{2} + \frac{1}{2} \sqrt{P^2 + \frac{4(1-\gamma)}{1-\alpha-\beta}} \right]^{\frac{1}{2}}$$

where:

$$P := \frac{\alpha\beta(1-\gamma)\left(\frac{\gamma}{r}\right)^{\frac{\gamma}{2(1-\gamma)}}}{\delta\Omega(1-\alpha-\beta)^2}$$

3)  $r \uparrow$  implies  $K_L^* \uparrow$  if and only if:

$$\frac{1-\alpha-\beta}{\beta}E(\overline{E}-2E)-\left(\frac{\gamma}{r}\right)^{\frac{\gamma}{1-\gamma}}<0$$

Furthermore, (42) is a sufficient condition to have  $K_L^* \uparrow$ .

#### **Proof.** See Appendix C ■

Remember that, according to Proposition 6,  $K_L$  is positively correlated with  $L^*$  and negatively correlated with  $K_I^*$ ; furthermore:

$$\frac{\partial C_L^*}{\partial r} = \frac{\delta}{\alpha} (\alpha + \beta) \frac{\partial K_L^*}{\partial r} - \left(\frac{\gamma}{r}\right)^{\frac{\gamma}{1-\gamma}} \frac{\gamma}{r}$$

This implies that the condition  $\frac{\partial K_L^*}{\partial r} > 0$  is necessary but not sufficient to  $\text{obtain } \frac{\partial C_L^*}{\partial r} > 0.$ 

Figure 4) shows a graphical representation of the results of some numerical exercises. A reduction in r can be interpreted as a reduction in external agents opportunity cost of capital investment in the economy. These exercises of comparative statics highlight a novel requirement such that capital inflows can drive a process of poverty reduction and environmental sustainability. In all scenarios a decline in r leads to a labor reallocation towards the modern sector, resulting in an expansion of this sector and a diminution of the subsistence sector. The effects on the welfare of local agents, however, depend on the relation between parameters representing environmental impacts generated by the two sectors ( $\epsilon$  and  $\eta$ ): the expansion of external investments due to a decline in r results in a poverty reduction (i.e. an increase in  $C_L^*$ ) only if the capitalistic sector does not cause too much pollution, namely if it produces relatively low environmental externalities in comparison to the subsistence activities where the difference between  $\epsilon$  and  $\eta$  is adjusted for the ratio between labor productivity in the two sectors. Moreover, this economic transition leads to an increase in environmental sustainability (i.e. an increase in  $E^*$ ) only if  $\epsilon$  is sufficiently large with respect to  $\eta$  ( $\Lambda$  is sufficiently negative).

## 6 Concluding remarks

An improvement in the investment climate is one of the main objective of most local and national governments all over the world. The promotion of incentives and of opportunities for firms to invest and to create jobs is regarded as a crucial strategy in order to stimulate economic growth and to reduce poverty. The economic doctrine has underscored both the need to mobilize domestic resources and to attract external capitals and several international organizations<sup>12</sup> have suggested measures for promoting domestic investments and improving investment climate. In poor economies, however, inflows of external investments are seen by policy makers as the main solution to tackle scarcity of domestic capitals and to escape a poverty trap of low investments - low growth - poverty perpetuation. Expansion of modern activities, prompted by the arrival of external investors, are considered to be the way forward in terms of economic expansion and diversification of the local economy. Many countries, therefore, have focused their efforts on reforms and inducements which aim to promote modern and big companies usually financed by external capitals. The proposed model has enabled us to discuss the impact of these policies on an underdeveloped economic system based on primary activities. In our simplified economy, policies for attracting external investors can be identified by parameter r which stands for I-agents' opportunity cost to invest physical capital in the local economy. A reduction in r, for example, can represent interventions that benefit external investors such as more favorable taxation, regulation, provision of services

 $<sup>^{12}</sup>$ The World Development Report 2005, for example, points out that climate investment improvements are driving factors in boosting economic expansion and combating poverty and it recommends the promotion of domestic investments and support of small and rural firms (World Bank 2005).

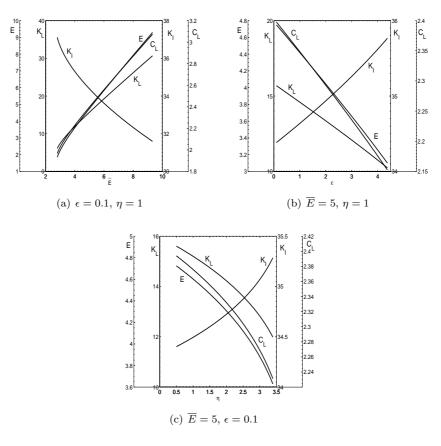


Figure 3: Values of  $K_L^*$ ,  $K_I^*$ ,  $E^*$ ,  $L^*$ ,  $Y_I^*$  and  $C_L^*$  evaluated at B, varying the parameters  $\overline{E}$ ,  $\epsilon$  and  $\eta$ ; the other parameters are fixed at the values:  $\alpha = 0.1$ ,  $\beta = 0.35$ ,  $\gamma = 0.2$ ,  $\delta = 0.01$ , r = 0.01.

and infrastructures, political climate and the enforcement of property rights or, more intuitively, a reduction in r can be considered as a subsidy for I-agents.

In this context a decline in the opportunity cost of external capital investment prompts a process of diversification: the economy reaches a stationary state associated with the expansion of the capitalistic sector driven by higher levels of physical capital and labor employment, while investment in the subsistence sector decreases. The impact on environmental preservation and welfare of local communities, however, is not always positive. Indeed, if the modern sector is much more environmentally demanding by comparison with the local sector, the equilibrium value of natural capital declines and  $C_L^*$  decreases. In conclusion, the model shows that new scenarios may emerge when environmental dynamics are included in the discussion on the interaction between local and external producers. In particular, the increasing exposure of local economies to external forces and investments can cause perverse consequences when incoming actors invest in contaminating industries and enter economies characterized by a high dependence on primary activities and, consequently, by an acute vulnerability to environmental degradation or to exclusion from the use of natural resources. In this case, not only is the promotion of external investments not very effective in the struggle against poverty and environmental degradation, but it may actually exacerbate these problems. These conclusions, however, have to be evaluated in the lights of some important remarks. Firstly, in our model, positive externalities and backward or forward linkages between the two sectors are excluded. The inclusion of these channels of interaction between the two sectors may, in fact, limit or downsize the results obtained by this model. Our objective, however, was to focus on factors that tend to be neglected in the discussion of investment incentives, namely the environmental externalities of human activities and agents' heterogeneity in terms of vulnerability to depletion of natural resources.

Secondly, in the context in question, L-agents cannot, by assumption, employ wage labor. Therefore this is a short-medium term model because, if in the long run the economy reaches a sufficiently high level of  $K_L$ , this assumption cannot hold and the local sector could undertake a process of expansion limited only by the endowment of natural capital but not by labor scarcity.

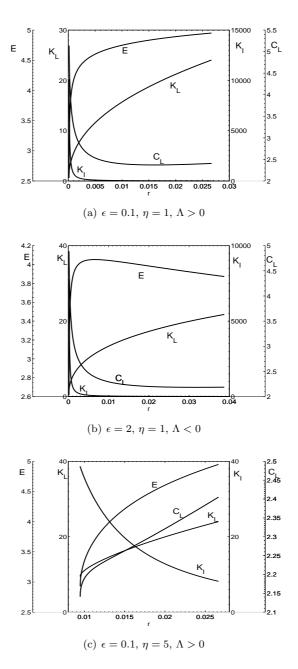


Figure 4: Values of  $K_L^*$ ,  $K_I^*$ ,  $E^*$ ,  $L^*$ ,  $Y_I^*$  and  $C_L^*$  evaluated at B, varying the parameter r; the other parameters are fixed at the values:  $\alpha = 0.1$ ,  $\beta = 0.35$ ,  $\gamma = 0.2$ ,  $\delta = 0.01$ ,  $\overline{E} = 5$ .

## 7 Appendix A

This Appendix and Appendix B are built on Wirl's results (1997). The Jacobian matrix  $J_1(P^*)$ , evaluated at a stationary state with specialization  $P^* = (E^*, K^*, \lambda^*)$ , can be expressed as follows:

$$J_1(P^*) = \begin{pmatrix} \delta & \frac{\beta\delta}{\alpha} \frac{K_L^*}{E^*} & \frac{1}{(\lambda^*)^2} \\ -\delta\epsilon & \overline{E} - 2E^* - \frac{\beta\delta\epsilon}{\alpha} \frac{K_L^*}{E^*} & 0 \\ \delta(1-\alpha) \frac{\lambda^*}{K_L^*} & -\alpha\beta\delta \frac{\lambda^*}{E^*} & 0 \end{pmatrix}$$

The eingenvalues of  $J_1(P^*)$  are the roots of the following characteristic polynomial:

$$P_1(z) = z^3 - tr(J_1)z^2 + Mz - |J_1|$$

where:

$$tr(J_{1}) = \overline{E} + \delta - 2E^{*} - \frac{\beta\delta\epsilon}{\alpha} \frac{K_{L}^{*}}{E^{*}}$$
$$M = \delta(\overline{E} - 2E^{*}) - \frac{\delta^{2}(1-\alpha)}{\alpha}$$
$$|J_{1}| = \frac{\delta}{\lambda^{*}} \left[ \frac{\beta\delta\epsilon}{\alpha} \frac{1}{E^{*}} - (1-\alpha) \frac{\overline{E} - 2E^{*}}{K_{L}^{*}} \right]$$
(43)

It easy to check that the determinant  $|J_1|$  can be expressed as follows:

$$|J_1| = \frac{\epsilon \delta^2 (1 - \alpha)}{\alpha \lambda^* K^*} \left[ f_1'(E^*) - g_1'(E^*) \right]$$

where  $f'_1$  and  $g'_1$  are the derivatives of  $f_1$  and  $g_1$  evaluated at  $E^*$ . Therefore,  $|J_1| \ge 0$  for  $f'_1(E^*) - g'_1(E^*) \ge 0$ . Since, at the stationary state  $A_1$ , the condition  $f'_1(E^*) < g'_1(E^*)$  holds,  $A_1$  is either a saddle with two eingenvalues with strictly positive real parts or a sink; however,  $A_1$  cannot be a sink in that, by (43),  $|J_1| > 0$  implies  $tr(J_1) > 0$ .

At the stationary state  $B_1$ , the condition  $f'_1(E^*) > g'_1(E^*)$  holds; therefore  $B_1$  is either a saddle with two eingenvalues with strictly negative real parts or a source. Wirl (1997) finds that M < 0, i.e.  $E^* > \frac{1}{2} \left( \overline{E} - \frac{\delta(1-\alpha)}{\alpha} \right)$ , is a sufficient condition for the saddle-point stability of  $B_1$ . This completes the proof.

## 8 Appendix B

The Jacobian matrix  $J(P^*)$ , evaluated at a stationary state without specialization  $P^* = (E^*, K^*, \lambda^*)$ , can be expressed as follows:

$$J(P^*) = \begin{pmatrix} \delta & \frac{\beta\delta\Omega}{\alpha} & \frac{1}{(\lambda^*)^2} \\ \frac{\alpha\Lambda}{\alpha+\beta} & \overline{E} - 2E^* + \frac{\beta\Lambda\Omega}{\alpha+\beta} & 0 \\ \frac{\beta\delta}{\alpha+\beta}\frac{\lambda^*}{K^*} & -\frac{\beta\delta}{\alpha+\beta}\frac{\lambda^*}{E^*} & 0 \end{pmatrix}$$

The eingenvalues of  $J(P^*)$  are the roots of the following characteristic polynomial:

$$P_1(z) = z^3 - tr(J)z^2 + Mz - |J|$$

where:

$$tr(J) = \delta + \frac{\beta \Lambda \Omega}{\alpha + \beta} + \overline{E} - 2E^*$$
(44)

$$M = \delta(\overline{E} - 2E^*) - \frac{\beta\delta}{(\alpha + \beta)K^*\lambda^*}$$
(45)

$$|J| = -\frac{\beta\delta\Lambda}{(\alpha+\beta)K^*\lambda^*} \left(\Omega + \frac{\overline{E} - 2E^*}{\Lambda}\right)$$
(46)

It is easy to check that the determinant |J| can be expressed as follows:

$$|J| = \frac{\beta \delta}{(\alpha + \beta)K^*\lambda^*} \Lambda \left[g'(E^*) - f'(E^*)\right]$$

where f' and g' are the derivatives of f and g evaluated at  $E^*$ . Therefore,  $|J| \ge 0$ for  $\Lambda [g'(E^*) - f'(E^*)] \ge 0$ . Since, at the stationary state A, the condition  $\Lambda [g'(E^*) - f'(E^*)] < 0$  holds, A is either a saddle with two eingenvalues with strictly positive real parts or a sink. However, as in Appendix A, we can easily exclude the attractivity of A. Notice that  $\overline{E} - 2E^* > 0$  always holds in A (see (25) and the definition of A); this implies that tr(J) > 0 if  $\Lambda > 0$  (see (44). If  $\Lambda < 0$ , then |J| < 0 if and only if  $\Omega\Lambda + \overline{E} - 2E^* > 0$  (see (46)), which implies tr(J) > 0 (see (44).

At the stationary state B, |J| > 0 holds; therefore B is either a saddle with two eingenvalues with strictly negative real parts or a source. Wirl (1997) finds that a positive determinant and a negative coefficient M are sufficient conditions for saddle-point stability. Notice that, if  $\Lambda > 0$ , the condition  $\overline{E} - 2E^* < 0$  holds (see (25) and the definition of B) and consequently M < 0. In case  $\Lambda < 0$ , from (21) and  $\dot{K}_L = 0$ , we obtain:

$$\frac{1}{\lambda^*} = \frac{\alpha + \beta}{\alpha} \delta K^* + (1 - \gamma) (\frac{\gamma}{r})^{\frac{\gamma}{1 - \gamma}}$$

Substituting in (45) and remembering that  $K_L^{\star} < \overline{K}_L = \alpha \delta^{-1} \Gamma^{-\alpha-\beta}$ , we can write:

$$M = \delta \left[ \overline{E} - 2E^* - \frac{\beta}{\alpha} \delta - \frac{\beta(1-\gamma)(\frac{\gamma}{r})^{\frac{\gamma}{1-\gamma}}}{(\alpha+\beta)K^*} \right] < \delta \left[ \overline{E} - 2E^* - \frac{\beta\delta}{\alpha(\alpha+\beta)} \right]$$
(47)

Therefore, a sufficient condition for saddle-point stability is:

$$E^* > \frac{\overline{E}}{2} - \frac{\beta \delta}{2\alpha(\alpha + \beta)}$$

This completes the proof.

## 9 Appendix C

Let us rewrite equations (24) and (25) as follows:

$$F(K_L, E) = K_L - \Omega E = 0 \tag{48}$$

$$G(K_L, E) = K_L - \frac{\eta \left(\frac{\gamma}{r}\right)^{\frac{\gamma}{1-\gamma}} - E(\overline{E} - E)}{\Lambda} = 0$$
(49)

Differentiating equations (48) and (49) with respect to the parameter  $y = \overline{E}$ ,  $\epsilon$ ,  $\eta$ , r we obtain:

$$\begin{pmatrix} 1 & -\Omega \\ 1 & \overline{E} - 2E \\ 1 & \overline{\Lambda} \end{pmatrix} \begin{pmatrix} \frac{\partial K_L}{\partial y} \\ \frac{\partial E}{\partial y} \end{pmatrix} = \begin{pmatrix} \frac{\partial F}{\partial y} \\ \frac{\partial G}{\partial y} \end{pmatrix}$$
(50)

#### 9.1 Proof of Proposition 8

Posing  $y = \overline{E}$ , the system (50) becomes:

$$\begin{split} \frac{\partial K_L}{\partial \overline{E}} = & \Omega \frac{\partial E}{\partial \overline{E}} \\ \frac{\partial K_L}{\partial \overline{E}} + \frac{\overline{E} - 2E}{\Lambda} \frac{\partial E}{\partial \overline{E}} = - \frac{E}{\Lambda} \end{split}$$

Therefore  $sign\left(\frac{\partial K_L}{\partial \overline{E}}\right) = sign\left(\frac{\partial E}{\partial \overline{E}}\right)$  and  $\frac{\partial E}{\partial \overline{E}} = \frac{E}{\Lambda \left[g'(E) - f'(E)\right]} > 0$  (remember that  $\Lambda \left[g'(E) - f'(E)\right] > 0$  at the stationary state B). The part of the Proposition concerning the effects of an increase in  $\overline{E}$  (and, consequently, in  $K_L$ ) on the values of L,  $C_L$  and  $K_I$  can be easily checked by applying Proposition 6.

#### 9.2 **Proof of Proposition 9**

Posing  $y = \eta$ , the system (50) becomes:

$$\begin{split} \frac{\partial K_L}{\partial \eta} = &\Omega \frac{\partial E}{\partial \eta} \\ \frac{\partial K_L}{\partial \eta} + \frac{\overline{E} - 2E}{\Lambda} \frac{\partial E}{\partial \eta} = & \frac{\delta}{\alpha \Lambda^2} \left[ \frac{1 - \alpha - \beta}{1 - \gamma} E(\overline{E} - E) - \epsilon \left( \frac{\gamma}{r} \right)^{\frac{\gamma}{1 - \gamma}} \right] \end{split}$$

Therefore:

$$sign \left(\frac{\partial K_L}{\partial \eta}\right) = sign \left(\frac{\partial E}{\partial \eta}\right) \tag{51}$$

and:

$$\frac{\partial E}{\partial \eta} = \frac{\frac{\delta}{\alpha \Lambda^2} \left[ \frac{1 - \alpha - \beta}{1 - \gamma} E(\overline{E} - E) - \epsilon \left(\frac{\gamma}{r}\right)^{\frac{\gamma}{1 - \gamma}} \right]}{f'(E) - g'(E)}$$
(52)

which, substituting  $E(\overline{E} - E) = \eta \left(\frac{\gamma}{r}\right)^{\frac{\gamma}{1-\gamma}} - \Omega \Lambda E$  (equation obtained by equalizing the right sides of formulas (24) and (25)), can be rewritten as follows:

$$\frac{\partial E}{\partial \eta} = \frac{\frac{\delta}{\alpha \Lambda} \left[ \frac{\delta}{\alpha} \left( \frac{\gamma}{r} \right)^{\frac{\gamma}{1-\gamma}} - \frac{1-\alpha-\beta}{1-\gamma} \Omega E \right]}{f'(E) - g'(E)}$$

Being  $K_L = \Omega E < \overline{K}_L$ , where  $\overline{K}_L = \frac{\delta(1-\gamma)}{\alpha(1-\alpha-\beta)} \left(\frac{\gamma}{r}\right)^{\frac{\gamma}{1-\gamma}}$  (see (23)), the expression in square brackets is strictly positive; therefore  $\frac{\partial E}{\partial \eta} < 0$ ; this implies, by (51), that  $\frac{\partial K_L}{\partial \eta} < 0$  holds. The part of the Proposition concerning the effects of an increase in  $\eta$  on the values of L,  $C_L$  and  $K_I$  follows from Proposition 6. The comparative statics results about the parameter  $\epsilon$  can be easily checked following the same steps.

#### 9.3 Proof of Proposition 10

For simplicity, we define  $\Theta := \eta \left(\frac{\gamma}{r}\right)^{\frac{\gamma}{1-\gamma}}$ . Posing y = r, the system (50) becomes:

$$\frac{\partial K_L}{\partial r} - \Omega \frac{\partial E}{\partial r} = \frac{\partial \Omega}{\partial r} E$$
$$\frac{\partial K_L}{\partial r} + \frac{\overline{E} - 2E}{\Lambda} \frac{\partial E}{\partial r} = \frac{1}{\Lambda} \frac{\partial \Theta}{\partial r}$$

where:

$$\frac{\partial \Theta}{\partial r} = -\frac{\gamma}{r(1-\gamma)}\Theta < 0 \tag{53}$$

$$\frac{\partial\Omega}{\partial r} = \frac{\gamma(1-\alpha-\beta)}{\beta r(1-\gamma)}\Omega > 0$$
(54)

The solution of such system is:

$$\frac{\partial K_L}{\partial r} = \frac{\partial \Omega}{\partial r} E + \frac{\partial E}{\partial r} \Omega \tag{55}$$

$$\frac{\partial E}{\partial r} = \frac{\frac{1}{\Lambda} \frac{\partial \Theta}{\partial r} - \frac{\partial \Omega}{\partial r} E}{f'(E) - g'(E)}$$
(56)

Notice that, if  $\Lambda > 0$ , then  $\frac{\partial E}{\partial r} > 0$  always holds<sup>13</sup>. If  $\Lambda < 0$ , then  $\frac{\partial E}{\partial r} > 0$  holds if and only if:

$$E < \frac{\frac{1}{\Lambda} \frac{\partial \Theta}{\partial r}}{\frac{\partial \Omega}{\partial r}}$$
(57)

Substituting formulas (53) and (54) in (57), the inequality (57) can be expressed as:

$$E < \frac{\alpha\beta(1-\gamma)\Theta}{\delta\Omega(1-\alpha-\beta)\left[\epsilon(1-\gamma) - \eta(1-\alpha-\beta)\right]}$$

Remembering that, in B,  $K_L = \Omega E < \overline{K}_L = \frac{\delta(1-\gamma)}{\alpha(1-\alpha-\beta)} \left(\frac{\gamma}{r}\right)^{\frac{\gamma}{1-\gamma}}$  holds (see (48) and (23)) and solving the inequality:

$$\frac{\overline{K}_L}{\Omega} < \frac{\alpha\beta(1-\gamma)\Theta}{\delta\Omega(1-\alpha-\beta)(\epsilon(1-\gamma)-\eta(1-\alpha-\beta))}$$

we obtain the sufficient condition for  $\frac{\partial E^*}{\partial r} > 0$  given in the Proposition.

The sufficient condition for  $\frac{\partial E^*}{\partial r} < 0$  is obtained by following similar steps. Remember first that, for  $\overline{E} = \overline{E}_1$  (see Appendix A), the curves f(E) and g(E) are tangent; it is easy to check that, at the tangent point,  $E = \sqrt{\Theta}$  holds. This implies that, for  $\overline{E} > \overline{E}_1$ ,  $E > \sqrt{\Theta}$  holds at the stationary state B.

<sup>&</sup>lt;sup>13</sup>Remember that, at the stationary state B,  $sign(\Lambda) = sign[g'(E^*) - f'(E^*)]$  holds.

Therefore, the sufficient condition for  $\frac{\partial E^*}{\partial r} < 0$  is obtained solving the following inequality<sup>14</sup>:

$$\sqrt{\Theta} \geq \frac{\frac{1}{\Lambda} \frac{\partial \Theta}{\partial r}}{\frac{\partial \Omega}{\partial r}}$$

which can be rewritten as:

$$\eta + \frac{\alpha\beta(1-\gamma)\sqrt{\Theta}}{\delta\Omega(1-\alpha-\beta)^2}\sqrt{\eta} - \frac{\epsilon(1-\gamma)}{1-\alpha-\beta} \le 0$$

Let us now consider the variations in  $K_L$ , L and  $K_I$  generated by an increase in r. Remember that, according to Proposition 6,  $K_L$  is positively correlated with L and negatively correlated with  $K_I$ . Consequently, we have only to analyze the sign of  $\frac{\partial K_L}{\partial r}$ . Notice that, by (55),  $\frac{\partial E}{\partial r} > 0$  implies  $\frac{\partial K_L}{\partial r} > 0$ ; therefore, if  $\Lambda > 0$ , then  $\frac{\partial K_L}{\partial r} > 0$ . If  $\Lambda < 0$ , the inequality  $\frac{\partial K_L}{\partial r} > 0$  can be written as follows (we use formulas (55), (53) and (54)):

$$\frac{\partial K_L}{\partial r} = \frac{\gamma}{r(1-\gamma)} \frac{\Omega}{\Lambda} \left[ \frac{1-\alpha-\beta}{\beta} E\left(\overline{E} - 2E\right) - \Theta \right]$$

Therefore,  $\frac{\partial K_L}{\partial r} > 0$  if and only if:

$$\frac{1-\alpha-\beta}{\beta}E(\overline{E}-2E)-\Theta<0$$

### References

- Agosin M. and R. Machado, 2005. Foreign investment in developing countries: does it crowd in domestic investment?, Oxford Development Studies 33, 149-162.
- [2] Aitken B.J. and A.E. Harrison, 1999. Do domestic firms benefit from direct foreign investment? Evidence from Venezuela, *American Economic Review* 89, 605-618.
- [3] Alfaro L.A., A. Chanda, S. Kalmli-Ozcan and S. Sayek, 2004. FDI and economic growth: the role of local financial markets, *Journal of International Economics* 64, 89-112.
- [4] Amiti M. and K. Wakelin, 2003. Investment liberalization and international trade, *Journal of International Economics* 61, 101-126.

 $<sup>^{14}\</sup>frac{\partial E}{\partial r} < 0$  holds if and only if the opposite of condition (57) is satisfied.

- [5] Aykut D. and S. Sayek, 2007. The role of the sectoral composition of foreign direct investment on growth. In L. Piscitello and G. Santangelo (eds.), *Do multinationals feed local development and growth?*, Elsevier, Amsterdam, 35-62.
- [6] Balasubramanyam V. N., M. Salisu and D. Sapsford, 1996. Foreign direct investment and growth in EP and IS Countries, *Economic Journal* 106, 92-105.
- Barrios S., H. Gorg and E. Strobl, 2003. Explaining firms' export behaviour: R&D, spillovers and the destination market, Oxford Bulletin of Economics and Statistics 65, 475-96.
- [8] Barrios S., H. Gorg, and E. Strobl, 2005. Foreign direct investment, competition and industrial development in the host country, *European Economic Review* 49, 1761-1784.
- [9] Blomstrom M. and J.-Y Wang, 1992. Foreign investment and technology transfer: a simple model, *European Economic Review* 36, 137-155.
- [10] Blomstrom M., R. E. Lipsey and M. Zejan, 1994. What explains developing country growth, NBER Working Paper No. 4132, Cambridge, Mass.
- [11] Borensztein E., J. De Gregorio and J. W. Lee, 1998. How does foreign direct investment affect economic growth?, *Journal of International Economics* 45, 115-135.
- [12] Brems H., 1970. A growth model of international direct investment, American Economic Review 60, 320-331.
- [13] Brunnermeier S., and A. Levinson, 2004. Examining the Evidence on Environmental Regulations and Industry Location, *The Journal of the Environment & Development* 13: 6-41.
- [14] Chakrabortya C. and P. Nunnenkamp, 2008. Economic reforms, FDI, and economic growth in India: a sector level analysis, World Development 36: 1192-1212.
- [15] Chomitz K. M., 2008. At loggerheads? Agricultural expansion, poverty reduction, and environment in tropical forests, World Bank Policy Research Report, Washington D.C.
- [16] Cole M. A., 2004. US environmental load displacement: examining consumption, regulations and the role of NAFTA, *Ecological Economics* 48, 439-450.
- [17] Damijan P.J, M. Knell, B. Majcen, B. and M. Rojec, 2001. The role of FDI, R&D accumulation and trade in transferring technology to transition countries: evidence from firm panel data for eight transition countries, *Economic Systems* 27, 189-204.

- [18] Djankov S. and B.M. Hoekman, 2000. Foreign investment and productivity growth in Czech enterprises, *World Bank Economic Review* 14, 49-64.
- [19] De Janvry A. and R. Garcia, 1988. Rural poverty and environmental degradation in Latin America: causes, effects and alternative solutions, S 88/L.3/Rev.2, IFAD, Rome.
- [20] De Mello L.R., 1997. Foreign direct investment in developing countries and growth: A selective survey, *The Journal of Development Studies* 34, 1-24.
- [21] Economy, E. C., 2004. The river runs black: the environmental challenge to China's future, Cornell University Press, Ithaca & London.
- [22] Findlay R., 1978. Relative backwardness, direct foreign investment, and the transfer of technology: a simple dynamic model, *The Quarterly Journal of Economics* 92, 1-16.
- [23] Fischer-Kowalski M. and C. Amann, 2001. Beyond IPAT and Kuznets curves: globalization as a vital factor in analyzing the environmental impact of socio-economic metabolism, *Population and Environment* 23, 7–47.
- [24] Ghai D. and J. M. Vivian (eds), 1992. Grassroots environmental action: people's participation in sustainable development, Routledge, London.
- [25] Ghertner D. A. and M. Fripp, 2007. Trading away damage: quantifying environmental leakage through consumption-based, life-cycle analysis, *Eco*logical Economics 63, 563-577.
- [26] Girma S., 2005. Absorptive capacity and productivity spillovers from FDI: a threshold regression analysis, Oxford Bulletin of Economics & Statistics 67, 281-306.
- [27] Heath J. and H. Binswanger, 1996. Natural resource degradation effects on poverty and population growth are largely policy-induced: the case of Colombia, *Environment and Development Economics* 1, 65-85.
- [28] Herzer D., S. Klasen and F. Nowak-Lehmann, 2008. In search of FDI-led growth in developing countries: the way forward, *Economic Modelling* 25, 793-810.
- [29] Janeba E., 2004. Global corporations and local politics: income redistribution vs. FDI subsidies, *Journal of Development Economics* 74, 367-391.
- [30] Lall S., 1978. Transnationals, domestic enterprises, and industrial structure in host LDCs: a survey, *Oxford Economic Papers* 30, 217-248.
- [31] Lee Y.F. and A.Y. So, (eds), 1999. Asia's environmental movements: comparative perspectives, M. E. Sharpe, Armonk, New York.
- [32] Leonard H. J. (ed), 1989. Environment and the poor: development strategies for a common agenda, Transaction Books, New Brunswick, United States.

- [33] Lim E.-G., 2001. Determinants of, and the relation between, foreign direct investment and growth: a summary of the recent literature, IMF Working Paper No. 175, Washington D.C.
- [34] Li X. and X. Liu, 2005. Foreign direct investment and economic growth: an increasingly endogenous relationship, *World Development* 33, 393-407.
- [35] Konings J., 2001. The effects of foreign direct investment on domestic firms: evidence from firm level panel data in emerging economies, *Economics of Transition* 9, 619-633.
- [36] Markusen J. R. and A. J. Venables, 1999. Foreign direct investment as a catalyst for industrial development, *European Economic Review* 43, 335-356.
- [37] Martines-Alier J., 2002. The environmentalism of the poor: a study of ecological conflicts and valuation, Edward Elgar Pub., Cheltenham, UK.
- [38] Saltz I., 1992. The negative correlation between foreign direct investment and economic growth in the Third World: theory and evidence, *Rivista Internazionale di Scienze Economiche e Commerciali* 39, 617-633.
- [39] Suri V. and D. Chapman, 1998. Economic growth, trade and energy: implications for the environmental Kuznets curve, *Ecological Economics* 25, 195-208.
- [40] Taylor S.M. and A. Levinson, 2008. Unmasking the pollution haven effect, International Economic Review 49, 223-254.
- [41] UNCTAD, 2001. World Investment Report. United Nations, New York and Geneva.
- [42] UNDP, 2005. China Human Development Report. Development with Equity, United Nations, New York and Geneva.
- [43] UNDP, 2006. Niger Delta Human Development Report, United Nations, New York and Geneva.
- [44] Wirl F., 1997. Stability and limit cycles in one-dimensional dynamic optimisations of competitive agents with a market externality, *Journal of Evolutionary Economics* 7, 73-89.
- [45] World Bank, 2005. World Developmen Report 2005. A Better Investment Climate for Everyone, Washington, D.C.
- [46] World Bank, 2007. Cost of Pollution in China, Economic Estimates of Physical Damages, Washington, D.C.

#### NOTE DI LAVORO DELLA FONDAZIONE ENI ENRICO MATTEI

#### Fondazione Eni Enrico Mattei Working Paper Series

#### Our Note di Lavoro are available on the Internet at the following addresses:

http://www.feem.it/getpage.aspx?id=73&sez=Publications&padre=20&tab=1 http://papers.ssrn.com/sol3/JELJOUR\_Results.cfm?form\_name=journalbrowse&journal\_id=266659

http://ideas.repec.org/s/fem/femwpa.html http://www.econis.eu/LNG=EN/FAM?PPN=505954494

http://ageconsearch.umn.edu/handle/35978

http://www.bepress.com/feem/

#### NOTE DI LAVORO PUBLISHED IN 2010

GC	1.2010	Cristina Cattaneo: <u>Migrants' International Transfers and Educational Expenditure: Empirical Evidence from</u>
		<u>Albania</u>
SD	2.2010	Fabio Antoniou, Panos Hatzipanayotou and Phoebe Koundouri: <u>Tradable Permits vs Ecological Dumping</u>
SD	3.2010	Fabio Antoniou, Panos Hatzipanayotou and Phoebe Koundouri: <u>Second Best Environmental Policies under</u> <u>Uncertainty</u>
SD	4.2010	Carlo Carraro, Enrica De Cian and Lea Nicita: Modeling Biased Technical Change. Implications for Climate
50		Policy
IM	5.2010	Luca Di Corato: Profit Sharing under the threat of Nationalization
SD	6.2010	Masako Ikefuji, Jun-ichi Itaya and Makoto Okamura: Optimal Emission Tax with Endogenous Location
		Choice of Duopolistic Firms
SD	7.2010	Michela Catenacci and Carlo Giupponi: Potentials and Limits of Bayesian Networks to Deal with
		Uncertainty in the Assessment of Climate Change Adaptation Policies
GC	8.2010	Paul Sarfo-Mensah and William Oduro: Changes in Beliefs and Perceptions about the Natural Environment
		in the Forest-Savanna Transitional Zone of Ghana: The Influence of Religion
IM	9.2010	Andrea Boitani, Marcella Nicolini and Carlo Scarpa: Do Competition and Ownership Matter? Evidence
<b>CD</b>	10 0010	from Local Public Transport in Europe
SD	10.2010	Helen Ding and Paulo A.L.D. Nunes and Sonja Teelucksingh: <u>European Forests and Carbon Sequestration</u>
GC	11 2010	Services : An Economic Assessment of Climate Change Impacts
GC	11.2010	Enrico Bertacchini, Walter Santagata and Giovanni Signorello: Loving Cultural Heritage Private Individual
SD	12.2010	<u>Giving and Prosocial Behavior</u> Antoine Dechezleprêtre, Matthieu Glachant and Yann Ménière: <u>What Drives the International Transfer of</u>
30	12.2010	Climate Change Mitigation Technologies? Empirical Evidence from Patent Data
SD	13.2010	
50	13.2010	Climate Mitigation Policies
SD	14.2010	
IM	15.2010	
GC	16.2010	Rinaldo Brau, Adriana Di Liberto and Francesco Pigliaru: <u>Tourism and Development: A Recent</u>
uc .	10.2010	Phenomenon Built on Old (Institutional) Roots?
SD	17.2010	Lucia Vergano, Georg Umgiesser and Paulo A.L.D. Nunes: <u>An Economic Assessment of the Impacts of the</u>
02		MOSE Barriers on Venice Port Activities
SD	18.2010	ZhongXiang Zhang: Climate Change Meets Trade in Promoting Green Growth: Potential Conflicts and
		Synergies
SD	19.2010	Elisa Lanzi and Ian Sue Wing: Capital Malleability and the Macroeconomic Costs of Climate Policy
IM	20.2010	Alberto Petrucci: Second-Best Optimal Taxation of Oil and Capital in a Small Open Economy
SD	21.2010	Enrica De Cian and Alice Favero: Fairness, Credibility and Effectiveness in the Copenhagen Accord: An
		Economic Assessment
SD	22.2010	Francesco Bosello: Adaptation, Mitigation and "Green" R&D to Combat Global Climate Change. Insights
		From an Empirical Integrated Assessment Exercise
IM	23.2010	Jean Tirole and Roland Bénabou: Individual and Corporate Social Responsibility
IM	24.2010	
GC	25.2010	Andrés Rodríguez-Pose and Vassilis Tselios (Ixxxvi): <u>Returns to Migration, Education, and Externalities in</u>
		<u>the European Union</u>
GC	26.2010	Klaus Desmet and Esteban Rossi-Hansberg (lxxxvi): <u>Spatial Development</u>
SD	27.2010	Massimiliano Mazzanti, Anna Montini and Francesco Nicolli: Waste Generation and Landfill Diversion
		Dynamics: Decentralised Management and Spatial Effects
SD	28.2010	Lucia Ceccato, Valentina Giannini and Carlo Gipponi: <u>A Participatory Approach to Assess the Effectiveness</u>
<b>C</b> D	20.0010	of Responses to Cope with Flood Risk
SD	29.2010	<u></u>
	20 2010	Gases: The Importance of Regulatory Credibility
IM	30.2010	
GC	31.2010	Francesco D'Amuri and Juri Marcucci: <u>"Google it!" Forecasting the US Unemployment Rate with a Google</u>
SD	32.2010	Job Search index Francesco Bosello, Carlo Carraro and Enrica De Cian: <u>Climate Policy and the Optimal Balance between</u>
50	52.2010	Mitigation, Adaptation and Unavoided Damage
		magazon, naptaton and onavoided panage

SD	33.2010	Enrica De Cian and Massimo Tavoni: <u>The Role of International Carbon Offsets in a Second-best Climate</u> <u>Policy: A Numerical Evaluation</u>
SD	34.2010	ZhongXiang Zhang: <u>The U.S. Proposed Carbon Tariffs, WTO Scrutiny and China's Responses</u>
IM	35.2010	Vincenzo Denicolò and Piercarlo Zanchettin: Leadership Cycles
SD	36.2010	Stéphanie Monjon and Philippe Quirion: <u>How to Design a Border Adjustment for the European Union</u> <u>Emissions Trading System?</u>
SD	37.2010	Meriem Hamdi-Cherif, Céline Guivarch and Philippe Quirion: <u>Sectoral Targets for Developing Countries:</u> <u>Combining "Common but Differentiated Responsibilities" with "Meaningful participation"</u>
IM	38.2010	G. Andrew Karolyi and Rose C. Liao: <u>What is Different about Government-Controlled Acquirers in Cross-</u> Border Acquisitions?
GC	39.2010	Kjetil Bjorvatn and Alireza Naghavi: <u>Rent Seekers in Rentier States: When Greed Brings Peace</u>
GC	40.2010	Andrea Mantovani and Alireza Naghavi: <u>Parallel Imports and Innovation in an Emerging Economy</u>
SD	41.2010	Luke Brander, Andrea Ghermandi, Onno Kuik, Anil Markandya, Paulo A.L.D. Nunes, Marije Schaafsma and Alfred Wagtendonk: <u>Scaling up Ecosystem Services Values: Methodology, Applicability and a Case</u> <u>Study</u>
SD	42.2010	Valentina Bosetti, Carlo Carraro, Romain Duval and Massimo Tavoni: <u>What Should We Expect from</u> <u>Innovation? A Model-Based Assessment of the Environmental and Mitigation Cost Implications of Climate-</u>
SD	43.2010	Related R&D Frank Vöhringer, Alain Haurie, Dabo Guan, Maryse Labriet, Richard Loulou, Valentina Bosetti, Pryadarshi R. Shukla and Philippe Thalmann: <u>Reinforcing the EU Dialogue with Developing Countries on Climate</u>
GC	44.2010	<u>Change Mitigation</u> Angelo Antoci, Pier Luigi Sacco and Mauro Sodini: <u>Public Security vs. Private Self-Protection: Optimal</u> <u>Taxation and the Social Dynamics of Fear</u>
IM	45.2010	Luca Enriques: <u>European Takeover Law: The Case for a Neutral Approach</u>
SD	46.2010	Maureen L. Cropper, Yi Jiang, Anna Alberini and Patrick Baur: <u>Getting Cars Off the Road: The Cost-</u> Effectiveness of an Episodic Pollution Control Program
IM	47.2010	Thomas Hellman and Enrico Perotti: <u>The Circulation of Ideas in Firms and Markets</u>
IM	48.2010	James Dow and Enrico Perotti: <u>Resistance to Change</u>
SD	49.2010	Jaromir Kovarik, Friederike Mengel and José Gabriel Romero: (Anti-) Coordination in Networks
SD	50.2010	Helen Ding, Silvia Silvestri, Aline Chiabai and Paulo A.L.D. Nunes: <u>A Hybrid Approach to the Valuation of</u> <u>Climate Change Effects on Ecosystem Services: Evidence from the European Forests</u>
GC	51.2010	Pauline Grosjean (lxxxvii): <u>A History of Violence: Testing the 'Culture of Honor' in the US South</u>
GC	52.2010	Paolo Buonanno and Matteo M. Galizzi (Ixxxvii): <u>Advocatus, et non latro? Testing the Supplier-Induced-Demand Hypothesis for Italian Courts of Justice</u>
GC	53.2010	Gilat Levy and Ronny Razin (Ixxxvii): <u>Religious Organizations</u>
GC	54.2010	Matteo Cervellati and Paolo Vanin (lxxxvii): <u>"Thou shalt not covet": Prohibitions, Temptation and Moral</u> Values
GC	55.2010	Sebastian Galiani, Martín A. Rossi and Ernesto Schargrodsky (lxxxvii): <u>Conscription and Crime: Evidence</u> from the Argentine Draft Lottery
GC	56.2010	Alberto Alesina, Yann Algan, Pierre Cahuc and Paola Giuliano (Ixxxvii): <u>Family Values and the Regulation of</u> <u>Labor</u>
GC	57.2010	Raquel Fernández (lxxxvii): <u>Women's Rights and Development</u>
GC	58.2010	Tommaso Nannicini, Andrea Stella, Guido Tabellini, Ugo Troiano (Ixxxvii): <u>Social Capital and Political</u> <u>Accountability</u>
GC	59.2010	Eleonora Patacchini and Yves Zenou (Ixxxvii): Juvenile Delinquency and Conformism
GC	60.2010	Gani Aldashev, Imane Chaara, Jean-Philippe Platteau and Zaki Wahhaj (Ixxxvii): <u>Using the Law to Change the Custom</u>
GC	61.2010	Jeffrey Butler, Paola Giuliano and Luigi Guiso (Ixxxvii): <u>The Right Amount of Trust</u>
SD	62.2010	Valentina Bosetti, Carlo Carraio and Massimo Tavoni: Alternative Paths toward a Low Carbon World
SD	63.2010	Kelly C. de Bruin, Rob B. Dellink and Richard S.J. Tol: International Cooperation on Climate Change
IM	64.2010	Adaptation from an Economic Perspective Andrea Bigano, Ramon Arigoni Ortiz, Anil Markandya, Emanuela Menichetti and Roberta Pierfederici: <u>The</u>
SD	65.2010	Linkages between Energy Efficiency and Security of Energy Supply in Europe Anil Markandya and Wan-Jung Chou: Eastern Europe and the former Soviet Union since the fall of the
SD	66.2010	Berlin Wall: Review of the Changes in the Environment and Natural Resources Anna Alberini and Milan Ščasný: <u>Context and the VSL: Evidence from a Stated Preference Study in Italy and</u>
SD	67.2010	the Czech Republic Francesco Bosello, Ramiro Parrado and Renato Rosa: <u>The Economic and Environmental Effects of an EU</u>
IM	68.2010	Ban on Illegal Logging Imports. Insights from a CGE Assessment Alessandro Fedele, Paolo M. Panteghini and Sergio Vergalli: <u>Optimal Investment and Financial Strategies</u>
IM	69.2010	under Tax Rate Uncertainty Carlo Cambini, Laura Rondi: <u>Regulatory Independence and Political Interference</u> : <u>Evidence from EU Mixed</u> -
SD	70.2010	Ownership Utilities' Investment and Debt Xavier Pautrel: Environmental Policy, Education and Growth with Finite Lifetime: the Role of Abatement
SD	71.2010	<u>Technology</u> Antoine Leblois and Philippe Quirion: <u>Agricultural Insurances Based on Meteorological Indices:</u> <u>Realizations, Methods and Research Agenda</u>
IM IM	72.2010 73.2010	Realizations, Methods and Research Agenda Bin Dong and Benno Torgler: <u>The Causes of Corruption: Evidence from China</u> Bin Dong and Benno Torgler: <u>The Consequences of Corruption: Evidence from China</u>

IM	74 2010	Fereydoun Verdinejad and Yasaman Gorji: The Oil-Based Economies International Research Project. The
IIVI	74.2010	Case of Iran.
GC	75.2010	Stelios Michalopoulos, Alireza Naghavi and Giovanni Prarolo (Ixxxvii): <u>Trade and Geography in the</u>
uc	75.2010	Economic Origins of Islam: Theory and Evidence
SD	76.2010	ZhongXiang Zhang: <u>China in the Transition to a Low-Carbon Economy</u>
SD	77.2010	Valentina Iafolla, Massimiliano Mazzanti and Francesco Nicolli: <u>Are You SURE You Want to Waste Policy</u>
		Chances? Waste Generation, Landfill Diversion and Environmental Policy Effectiveness in the EU15
IM	78.2010	Jean Tirole: <u>Illiquidity and all its Friends</u>
SD	79.2010	Michael Finus and Pedro Pintassilgo: International Environmental Agreements under Uncertainty: Does
		the Veil of Uncertainty Help?
SD	80.2010	Robert W. Hahn and Robert N. Stavins: The Effect of Allowance Allocations on Cap-and-Trade System
		Performance
SD	81.2010	Francisco Alpizar, Fredrik Carlsson and Maria Naranjo (Ixxxviii): The Effect of Risk, Ambiguity and
50	01.2010	Coordination on Farmers' Adaptation to Climate Change: A Framed Field Experiment
SD	82.2010	Shardul Agrawala and Maëlis Carraro (Ixxxviii): Assessing the Role of Microfinance in Fostering Adaptation
30	82.2010	
<b>CD</b>	02 2010	to Climate Change
SD	83.2010	Wolfgang Lutz (lxxxviii): Improving Education as Key to Enhancing Adaptive Capacity in Developing
		Countries
SD	84.2010	Rasmus Heltberg, Habiba Gitay and Radhika Prabhu (Ixxxviii): Community-based Adaptation: Lessons
		from the Development Marketplace 2009 on Adaptation to Climate Change
SD	85.2010	Anna Alberini, Christoph M. Rheinberger, Andrea Leiter, Charles A. McCormick and Andrew Mizrahi:
		What is the Value of Hazardous Weather Forecasts? Evidence from a Survey of Backcountry Skiers
SD	86.2010	Anna Alberini, Milan Ščasný, Dennis Guignet and Stefania Tonin: The Benefits of Contaminated Site
02	00.2010	Cleanup Revisited: The Case of Naples and Caserta, Italy
GC	87.2010	Paul Sarfo-Mensah, William Oduro, Fredrick Antoh Fredua and Stephen Amisah: Traditional
uc	87.2010	
		Representations of the Natural Environment and Biodiversity Conservation: Sacred Groves in Ghana
IM	88.2010	Gian Luca Clementi, Thomas Cooley and Sonia Di Giannatale: <u>A Theory of Firm Decline</u>
IM	89.2010	Gian Luca Clementi and Thomas Cooley: <u>Executive Compensation: Facts</u>
GC	90.2010	Fabio Sabatini: Job Instability and Family Planning: Insights from the Italian Puzzle
SD	91.2010	ZhongXiang Zhang: Copenhagen and Beyond: Reflections on China's Stance and Responses
SD	92.2010	ZhongXiang Zhang: Assessing China's Energy Conservation and Carbon Intensity: How Will the Future
		Differ from the Past?
SD	93.2010	Daron Acemoglu, Philippe Aghion, Leonardo Bursztyn and David Hemous: The Environment and Directed
02	2012010	Technical Change
SD	94.2010	Valeria Costantini and Massimiliano Mazzanti: <u>On the Green Side of Trade Competitiveness?</u>
30	94.2010	
15.4	05 2010	Environmental Policies and Innovation in the EU
IM	95.2010	Vittoria Cerasi, Barbara Chizzolini and Marc Ivaldi: The Impact of Mergers on the Degree of Competition
		in the Banking Industry
SD	96.2010	Emanuele Massetti and Lea Nicita: The Optimal Climate Policy Portfolio when Knowledge Spills Across
		Sectors
SD	97.2010	Sheila M. Olmstead and Robert N. Stavins: Three Key Elements of Post-2012 International Climate Policy
		Architecture
SD	98.2010	Lawrence H. Goulder and Robert N. Stavins: Interactions between State and Federal Climate Change
		Policies
IM	99.2010	Philippe Aghion, John Van Reenen and Luigi Zingales: <u>Innovation and Institutional Ownership</u>
GC		Angelo Antoci, Fabio Sabatini and Mauro Sodini: The Solaria Syndrome: Social Capital in a Growing
uc	100.2010	
60	101 0010	Hyper-technological Economy
SD	101.2010	Georgios Kossioris, Michael Plexousakis, Anastasios Xepapadeas and Aart de Zeeuw: On the Optimal
		Taxation of Common-Pool Resources
SD	102.2010	ZhongXiang Zhang: Liberalizing Climate-Friendly Goods and Technologies in the WTO: Product Coverage,
		Modalities, Challenges and the Way Forward
SD	103.2010	Gérard Mondello: Risky Activities and Strict Liability Rules: Delegating Safety
GC		João Ramos and Benno Torgler: Are Academics Messy? Testing the Broken Windows Theory with a Field
		Experiment in the Work Environment
IM	105 2010	Maurizio Ciaschini, Francesca Severini, Claudio Socci and Rosita Pretaroli: The Economic Impact of the
IIVI	103.2010	
<b>CD</b>	100 2010	Green Certificate Market through the Macro Multiplier Approach
SD	106.2010	Joëlle Noailly: Improving the Energy-Efficiency of Buildings: The Impact of Environmental Policy on
		Technological Innovation
SD	107.2010	Francesca Sanna-Randaccio and Roberta Sestini: The Impact of Unilateral Climate Policy with Endogenous
		Plant Location and Market Size Asymmetry
SD	108.2010	Valeria Costantini, Massimiliano Mozzanti and Anna Montini: Environmental Performance and Regional
		Innovation Spillovers
IM	109.2010	Elena Costantino, Maria Paola Marchello and Cecilia Mezzano: Social Responsibility as a Driver for Local
		Sustainable Development
GC	110 2010	Marco Percoco: Path Dependence, Institutions and the Density of Economic Activities: Evidence from
30	110.2010	Italian Cities
SD.	111 0010	
SD	111.2010	Sonja S. Teelucksingh and Paulo A.L.D. Nunes: <u>Biodiversity Valuation in Developing Countries: A Focus</u>
<b>CD</b>	110 0010	on Small Island Developing States (SIDS)
SD	112.2010	ZhongXiang Zhang: In What Format and under What Timeframe Would China Take on Climate
		<u>Commitments? A Roadmap to 2050</u>

SD 113.2010 Emanuele Massetti and Fabio Sferra: A Numerical Analysis of Optimal Extraction and Trade of Oil under Climate Policy 114.2010 Nicola Gennaioli, Andrei Shleifer and Robert Vishny: A Numerical Analysis of Optimal Extraction and IM Trade of Oil under Climate Policy GC 115.2010 Romano Piras: Internal Migration Across Italian regions: Macroeconomic Determinants and Accommodating Potential for a Dualistic Economy SD 116.2010 Messan Agbaglah and Lars Ehlers (lxxxix): Overlapping Coalitions, Bargaining and Networks 117.2010 Pascal Billand, Christophe Bravard, Subhadip Chakrabarti and Sudipta Sarangi (Ixxix): Spying in Multi-SD market Oligopolies 118.2010 Roman Chuhay (Ixxxix): Marketing via Friends: Strategic Diffusion of Information in Social Networks with SD Homophily 119.2010 Françoise Forges and Ram Orzach (Ixxxix): Core-stable Rings in Second Price Auctions with Common SD Values SD 120.2010 Markus Kinateder (Ixxxix): The Repeated Prisoner's Dilemma in a Network SD 121.2010 Alexey Kushnir (Ixxxix): Harmful Signaling in Matching Markets 122.2010 Emiliya Lazarova and Dinko Dimitrov (lxxxix): Status-Seeking in Hedonic Games with Heterogeneous SD Players SD 123.2010 Maria Montero (Ixxxix): The Paradox of New Members in the EU Council of Ministers: A Non-cooperative **Bargaining Analysis** SD 124.2010 Leonardo Boncinelli and Paolo Pin (Ixxxix): Stochastic Stability in the Best Shot Game SD 125.2010 Nicolas Quérou (Ixxxix): Group Bargaining and Conflict SD 126.2010 Emily Tanimura (Ixxxix): Diffusion of Innovations on Community Based Small Worlds: the Role of Correlation between Social Spheres 127.2010 Alessandro Tavoni, Maja Schlüter and Simon Levin (Ixxxix): The Survival of the Conformist: Social Pressure SD and Renewable Resource Management SD 128.2010 Norma Olaizola and Federico Valenciano (Ixxxix): Information, Stability and Dynamics in Networks under Institutional Constraints 129.2010 Darwin Cortés, Guido Friebel and Darío Maldonado (Ixxxvii): Crime and Education in a Model of GC Information Transmission IM 130.2010 Rosella Levaggi, Michele Moretto and Paolo Pertile: Static and Dynamic Efficiency of Irreversible Health Care Investments under Alternative Payment Rules 131.2010 Robert N. Stavins: The Problem of the Commons: Still Unsettled after 100 Years SD 132.2010 Louis-Gaëtan Giraudet and Dominique Finon: On the Road to a Unified Market for Energy Efficiency: The SD Contribution of White Certificates Schemes SD 133.2010 Melina Barrio and Maria Loureiro: The Impact of Protest Responses in Choice Experiments 134.2010 Vincenzo Denicolò and Christine Halmenschlager: Optimal Patentability Requirements with Fragmented IM **Property Rights** GC 135.2010 Angelo Antoci, Paolo Russu and Elisa Ticci: Local Communities in front of Big External Investors: An **Opportunity or a Risk?** 

(lxxxvi) This paper was presented at the Conference on "Urban and Regional Economics" organised by the Centre for Economic Policy Research (CEPR) and FEEM, held in Milan on 12-13 October 2009.

(lxxxvii) This paper was presented at the Conference on "Economics of Culture, Institutions and Crime" organised by SUS.DIV, FEEM, University of Padua and CEPR, held in Milan on 20-22 January 2010.

(Ixxxviii) This paper was presented at the International Workshop on "The Social Dimension of Adaptation to Climate Change", jointly organized by the International Center for Climate Governance, Centro Euro-Mediterraneo per i Cambiamenti Climatici and Fondazione Eni Enrico Mattei, held in Venice, 18-19 February 2010.

(lxxxix) This paper was presented at the 15th Coalition Theory Network Workshop organised by the Groupement de Recherche en Economie Quantitative d'Aix-Marseille, (GREQAM), held in Marseille, France, on June 17-18, 2010.