

A Service of



Leibniz-Informationszentrum Wirtschaft Leibniz Information Centre

Itaya, Jun-ichi; Okamura, Makoto; Yamaguchi, Chikara

Working Paper

Partial tax coordination in a repeated game setting

CESifo Working Paper, No. 3127

Provided in Cooperation with:

Ifo Institute – Leibniz Institute for Economic Research at the University of Munich

Suggested Citation: Itaya, Jun-ichi; Okamura, Makoto; Yamaguchi, Chikara (2010): Partial tax coordination in a repeated game setting, CESifo Working Paper, No. 3127, Center for Economic Studies and ifo Institute (CESifo), Munich

This Version is available at: https://hdl.handle.net/10419/39033

Standard-Nutzungsbedingungen:

Die Dokumente auf EconStor dürfen zu eigenen wissenschaftlichen Zwecken und zum Privatgebrauch gespeichert und kopiert werden.

Sie dürfen die Dokumente nicht für öffentliche oder kommerzielle Zwecke vervielfältigen, öffentlich ausstellen, öffentlich zugänglich machen, vertreiben oder anderweitig nutzen.

Sofern die Verfasser die Dokumente unter Open-Content-Lizenzen (insbesondere CC-Lizenzen) zur Verfügung gestellt haben sollten, gelten abweichend von diesen Nutzungsbedingungen die in der dort genannten Lizenz gewährten Nutzungsrechte.

Terms of use:

Documents in EconStor may be saved and copied for your personal and scholarly purposes.

You are not to copy documents for public or commercial purposes, to exhibit the documents publicly, to make them publicly available on the internet, or to distribute or otherwise use the documents in public.

If the documents have been made available under an Open Content Licence (especially Creative Commons Licences), you may exercise further usage rights as specified in the indicated licence.



Partial Tax Coordination in a Repeated Game Setting

Jun-ichi Itaya Makoto Okamura Chikara Yamaguchi

CESIFO WORKING PAPER NO. 3127 CATEGORY 1: PUBLIC FINANCE JULY 2010

An electronic version of the paper may be downloaded

• from the SSRN website: www.SSRN.com

• from the RePEc website: www.RePEc.org

• from the CESifo website: www.CESifo-group.org/wp

Partial Tax Coordination in a Repeated Game Setting

Abstract

This paper addresses the problem of partial tax coordination among regional or national sovereign governments in a repeated game setting. We show that partial tax coordination is more likely to prevail if the number of regions in a coalition subgroup is smaller and the number of existing regions in the entire economy is larger. We also show that under linear utility, partial tax coordination is more likely to prevail if the preference for a local public good is stronger. The main driving force for these results is the response of the intensity of tax competition. The increased (decreased) intensity of tax competition makes partial tax coordination more (less) sustainable.

JEL-Code: H71, H77.

Keywords: partial tax coordination, repeated game, tax competition.

Jun-ichi Itaya Graduate School of Economics and Business Administration Hokkaido University Japan - Sapporo 060-0809 itaya@econ.hokudai.ac.jp

Makoto Okamura
Economics Department
Hiroshima University
1-2-1 Kagamiyama, Higashihiroshima
Japan – Hiroshima 739-8526
okamuram@hiroshima-u.ac.jp

Chikara Yamaguchi
Faculty of Economic Sciences
Hiroshima Shudo University
1-1-1, Ozukahigashi, Asaminami-ku
Japan - Hiroshima 731-3195
chikara@shudo-u.ac.jp

July 11, 2010

The first (Itaya), second (Okamura) and third (Yamaguchi) authors gratefully acknowledge the financial support provided by the Grant-in-Aid for Scientific Research from the Japan Society for the Promotion of Science (#19530145), (#20330052), and (#20730226), respectively.

1 Introduction

This paper addresses the question of how and under what conditions partial tax coordination is sustained in a repeated interactions model. The coordination of tax policies among sovereign jurisdictions has often been considered as a remedy against inefficiently low taxes on mobile tax bases induced by tax competition. Although tax coordination among all the regions in the whole economy is desirable, generally, it is difficult to achieve full tax coordination because some regions may prefer a lower tax status for commercial reasons (i.e., the so-called tax heaven) or because the differences in social, cultural, and historical factors or economic fundamentals such as endowments and technologies may prevent the regions from accepting a common tax rate. Therefore, partial tax coordination, rather than global or full tax harmonization, is politically more acceptable. As a result, one could be compelled to resort to partial tax coordination. Indeed, the scenario with partial tax coordination is of particular importance since it is more likely to occur within a subgroup of countries like the European Union (EU) member states with close economic and political links.

The academic concern has been fuelled by the increasing public debate on partial tax coordination such as EU corporate tax coordination, which has let to produce several literature on partial tax coordination. Konrad and Schjelderup (1999) demonstrate that in the standard tax competition framework with identical countries, partial tax coordination among some regions can improve not only the welfare of the cooperating regions but also of the noncooperating ones. Rasmussen (2001) points out that by using a numerical analysis, the critical mass of countries needed for partial coordination to matter significantly is likely to be a very large percentage of the economies of the world, with the main benefit accrued to the nonparticipating countries. More recently, Sugahara et al. (2007) extend Konrad and Schjelderup's model by introducing regional asymmetries and show that Konrad and Schjelderup's conclusion remains valid even in a multilateral asymmetric tax competition model. Bucovetsky (2008), on the other hand, shows that in an asymmetric model in terms of the size distribution of population partial tax harmonization benefits residents of all jurisdictions. Conconi et al. (2008) also confirm the same conclusion as long as capital is sufficiently mobile, when capital taxation

suffers from a commitment problem in that once capital has been installed, governments have ex-post incentives to raise taxes.

These papers provide valuable insights into partial tax cooperation (or harmonization); however, they employ a static or one-shot framework despite the obvious fact that the interaction between regional or state governments is not with once. Apart from the reality of a repeated interactions setting, it is well known that repeated interactions facilitate cooperation, and hence, the use of a repeated interactions model would provide a better explanation of sustained fiscal cooperation among regional governments. More importantly, because of the limitation of a static analysis, the analytical focus of the abovementioned papers lies mainly on whether or not there is a welfare-enhancing tax coordination as compared to a fully noncooperative Nash equilibrium, which does not allow for any coalition among regions. However, it does not suffice to guarantee the sustainability of such a coalition of a subgroup. This is because in the context of static (one-shot) tax competition, the structure of payoffs accrued to regions displays characteristics of "Prisoner's dilemma", which is mainly caused by a positive fiscal externality associated with regional tax policies (see Wildsin, 1989). In this case, the coordinating regions are unable to reach a Pareto superior (or efficient) outcome even if it exists and to sustain it as a self-enforced equilibrium, because there is a strong incentive for them to deviate from a Pareto improving coordinated tax rate in order to reap gains.

Furthermore, most of the abovementioned papers take all or subset of countries that may form a tax-harmonized area as given and focus on whether or not tax harmonization is beneficial to this given group. In other words, the question of how such a partial tax coordination among sovereign jurisdictions arises of is sustained is abstracted. Hence, it is natural to explore under what conditions a coalition of a subgroup of regions is sustainable as a next step for the analysis. Burbidge et al. (1997), within the context of static tax competition games, have explored whether a subgroup of regions satisfies "the stability of coalition" suggested by d'Aspremont et al. (1983). According to this concept, the current participating and nonparticipating regions should not have any incentive to change their positions; in other words, a coalition is internally (externally) stable if there is no incentive for a member (nonmember) region to withdraw from (join) the coalition. However, partial cooperation in their models need

to implicitly or explicitly assume the existence of an enforcement mechanism for such collusive behavior. Indeed, Martin (2002, pp.297) criticizes this concept of cartel stability by stating in the context of cartels among firms restricting output that "Static models omit an essential element of the cost of defecting from an output-restricting equilibrium-the profit that is lost once rivals realize that the agreement is being violated....Whether or not output restriction is stable in a dynamic sense depends on whether or not gains from output expansion. But this trade-off cannot, by its inherently intertemporal nature, be analyzed in a static model." In contrast, the repeated game setting, by comparing such losses and gains, would induce the participating regions to implement tax coordination as an equilibrium outcome or their self-enforced behavior but also explicitly provide an enforcement mechanism by fully utilizing punishment schemes to deter deviation, as long as the participating regions are sufficiently patient.

There are several papers that investigate tax coordination in a repeated game setting. Cardarelli et al. (2002) and Catenaro and Vidal (2006) utilize a repeated interactions model to demonstrate that coordinated fiscal policies or tax harmonization is sustainable. More recently, Itaya et al. (2008) show that as the regional asymmetries in capital net exporting positions, which is caused by regional differences in endowments and/or production technologies, increase, regions are more likely to cooperate on capital taxes. Nevertheless, all these papers deal only with global tax coordination among all regions.

This paper discusses partial tax coordination among regions in repeated interactions models with two types of governments: one that behaves as tax-revenue maximizers and the other that behaves as utility maximizers. In either setting, we not only show that partial tax coordination is possible if competing governments are sufficiently patient but also that it is more likely to prevail if the number of cooperating regions is smaller and the total number of existing regions in the economy is larger. Further, these findings not only reveal that tax competition potentially enhances the incentive of the regions to sustain partial tax coordination but also that both regions within and outside the coalition end up being better off.

The remainder of the paper is organized as follows. Section 2 presents the basic model structure and characterizes its one-shot, noncooperative solution. Section 3 constructs a re-

peated interactions model of partial tax coordination in which some regions cooperate with regard to their tax policies, while the other regions do not. Section 4 investigates the likelihood of partial tax coordination in a repeated interactions setting. Section 5 conducts the same analysis in a model with linear utility. Section 6 concludes the paper with a discussion on extending our model. Some mathematical derivations are relegated to appendices.

2 The Model of Tax Competition

Consider an economy composed of N identical regions. The regions are indexed by the subscript $i \in \mathbb{N} = \{1, \dots, N\}$. In each region, there exist a regional government, households, and firms; households are immobile across the regions, while capital is perfectly mobile. These factors are used in the production of a single homogenous good. As in Bucovetsky (1991, 2008), Grazzini and Ypersele (2003), and Devereux et al. (2008), we assume the constant-returns-to-scale production function: $f(k_i) \equiv (A - k_i)k_i$, $i \in \mathbb{N}$, where the parameter A > 0 represents the level of productivity, and k_i is the per capita amount of capital employed in region i. We further assume that $A > 2k_i$ in order to ensure a positive but diminishing marginal productivity of capital. This specification is needed to derive closed-form solutions for tax rates and critical (minimum) discount factors for the repeated game presented later.

Public expenditures are financed by a source-based tax on capital. Firms behave competitively, and thus, production factors are priced at their marginal productivity:

$$r = f'(k_i) - \tau_i = A - 2k_i - \tau_i, \tag{1}$$

$$w_i = f(k_i) - k_i f'(k_i) = k_i^2, (2)$$

where τ_i is the capital tax rate imposed by the government in region i, r is the net return on capital, and w_i is the region-specific wage rate. The entire supply of capital in the economy is \overline{K} . Each household inelastically supplies one unit of labor to regional firms so that the households in each region own $\overline{k} \equiv \overline{K}/N$ units of capital. Capital is allocated across the

regions until the net return on capital is equalized. As a result, the arbitrage condition, $f'(k_i) - \tau_i = r = f'(k_j) - \tau_j$ for all i, j but $i \neq j$, must hold in equilibrium. By inverting (1), the demand for capital in each region can be expressed by $k_i(r + \tau_i) = (1/2)(A - r - \tau_i)$. After substituting all of the demand functions for capital, $k_i(r + \tau_i)$, $\forall i \in \mathbf{N}$, into k_i in the capital market clearing condition, $\sum_{h=1}^{N} k_h = N\overline{k}$, we can derive the equilibrium interest rate r^* :

$$r^* = A - 2\overline{k} - \overline{\tau},\tag{3}$$

where $\overline{\tau} \equiv (\sum_{h=1}^{N} \tau_h)/N$ is the average capital tax rate over all regions. By substituting (3) back into $k_i(r+\tau_i)$, the equilibrium amount of capital demanded in region i can be expressed as

$$k_i^* = \overline{k} + \frac{1}{2} (\overline{\tau} - \tau_i), \quad \forall i \in \mathbf{N}.$$
 (4)

Differentiating (3) and (4) with respect to the capital income tax rate τ_i yields

$$\frac{\partial r^*}{\partial \tau_i} = -\frac{1}{N} < 0, \ \frac{\partial k_i^*}{\partial \tau_i} = -\frac{N-1}{2N} < 0, \text{ and } \frac{\partial k_j^*}{\partial \tau_i} = \frac{1}{2N} > 0, \ \forall i, \ j \in \mathbf{N} \text{ but } i \neq j.$$
 (5)

The objective of region i's government is to maximize its tax revenue, denoted by R_i . In the fully noncooperative symmetric Nash equilibrium, taking all of the other regional choices as given, the government in region i independently chooses τ_i to maximize its tax revenue: $R_i = \tau_i k_i^*$. Assuming an interior solution and solving the first-order conditions, $\partial R_i/\partial \tau_i = 0$, $\forall i \in \mathbf{N}$, together with (5), we can compute the symmetric Nash equilibrium tax rate:²

$$\tau_{\mathbf{N}}^{NE} = \frac{2N\overline{k}}{N-1}.\tag{6}$$

Taking into account that $\tau_i = \tau_{\mathbf{N}}^{NE} = \overline{\tau}$ and using (3), the corresponding net return is given by $r^{NE} = A - 2\overline{k} - \tau_{\mathbf{N}}^{NE} > 0$. Moreover, it follows from (4) that k_i^* ends up being equal to \overline{k} ; that is, there is no capital trade in equilibrium. Combining this nontrade equilibrium condition

¹This simplest objective function enables us to explicitly obtain the minimum discount factor for the repeated game setting defined later and to carry out a comparative statics analysis with respect to some principle parameters. We will later conduct the same analysis under linear utility.

²We always focus on an interior solution when solving an optimization problem, and so we omit this qualification in what follows.

and (6), the tax revenue, $R_{\mathbf{N}}^{NE}=\tau_{\mathbf{N}}^{NE}k_{i}^{*},$ can be rewritten as follows:

$$R_{\mathbf{N}}^{NE} = \frac{2N\overline{k}^2}{N-1}. (7)$$

3 Partial Tax Coordination in a One-period Game

Let us suppose now that some regions coordinate their tax policies. More precisely, the subset of regions, denoted by $\mathbf{S} = \{1, \dots, S\} \subset \mathbf{N}$, forms a coalition to coordinate their capital tax rates at some prescribed level, while the rest of the regions belonging to the complementary set $\mathbf{N} - \mathbf{S} = \{S+1, \dots, N\}$ act fully noncooperatively. A coalition is defined as any (proper) subset of regions that contains at least two regions, and thus, the size of the coalition, S, is a positive integer between 2 and N-1. In this game, all the participating regions cooperatively choose a capital tax rate in order to maximize the sum of the members' regional tax revenues, $R(\mathbf{S}) \equiv \sum_{h=1}^{S} R_h$, while each of the nonparticipating regions, which belongs to the set $\mathbf{N} - \mathbf{S}$, unilaterally maximizes its own regional tax revenue. By symmetry, every participating region willingly agrees to choose a common (or harmonized) capital tax rate. Taking as given the choices of tax rates by the participating, except for i, and the nonparticipating regions, the first-order condition for coalition member i is given by

$$\frac{\partial R(\mathbf{S})}{\partial \tau_i} = k_i^* + \sum_{h=1}^S \tau_h \frac{\partial k_h^*}{\partial \tau_i} = 0, \quad i \in \mathbf{S}.$$
 (8)

Since all the regions simultaneously choose their capital tax rates, taking as given the choices of the tax rates by the coalition group and other nonparticipating regions, each nonparticipating region, say j, unilaterally chooses a capital tax rate so as to maximize its own tax revenue R_j . As a result, the first-order condition is

$$\frac{\partial R_j}{\partial \tau_j} = k_j^* + \tau_j \frac{\partial k_j^*}{\partial \tau_j} = 0, \quad j \in \mathbf{N} - \mathbf{S}.$$
(9)

Substituting (4) and (5) into (8) and (9) and utilizing symmetry, we first obtain the best-response functions of the participating and nonparticipating regions, respectively:

$$\tau_{\mathbf{S}} = \frac{1}{2}\tau_{\mathbf{N}-\mathbf{S}} + \frac{N}{N-S}\overline{k},\tag{10}$$

$$\tau_{\mathbf{N-S}} = \frac{1}{N+S-1} \left(S\tau_{\mathbf{S}} + 2N\overline{k} \right), \tag{11}$$

where $\tau_{\mathbf{S}}$ and $\tau_{\mathbf{N-S}}$ represent the capital tax rates for regions within and outside the coalition group, respectively. Note that the chosen regional tax rates given by (10) and (11) display strategic complements, thus making these reaction functions upward sloping. Hence, this property, together with the observation that $\partial \tau_{\mathbf{S}}/\partial \tau_{\mathbf{N-S}} < 1$ and $\partial \tau_{\mathbf{N-S}}/\partial \tau_{\mathbf{S}} < 1$, ensures the uniqueness of the resulting Nash equilibrium, which we call "a Nash subgroup equilibrium" in order to distinguish it from the fully noncooperative Nash equilibrium analyzed in the previous section (see Konrad and Schjelderup, 1999).

By solving the simultaneous system of equations (10) and (11) for $\tau_{\mathbf{S}}$ and $\tau_{\mathbf{N-S}}$, respectively, we can compute the Nash subgroup equilibrium tax rates for the coalition group and noncoalition regions, respectively:

$$\tau_{\mathbf{S}}^{C} = \frac{2N(2N-1)\overline{k}}{(N-S)(2N+S-2)}, \tag{12}$$

$$\tau_{\mathbf{N-S}}^{C} = \frac{2N(2N-S)\overline{k}}{(N-S)(2N+S-2)}.$$
(13)

The comparison of these tax rates with the fully noncooperative Nash equilibrium tax rate in (6) results in

$$\tau_{\mathbf{N}}^{NE} < \tau_{\mathbf{N}-\mathbf{S}}^{C} < \tau_{\mathbf{S}}^{C}. \tag{14}$$

We now explore whether the subgroup of the cooperating regions can improve their tax revenues by implementing partial tax coordination. For this, we first substitute (12) and (13) into (4) to obtain the demand functions for the capital of the coalition and noncoalition regions, respectively:

$$k_{\mathbf{S}}^{C} = \overline{k} + \frac{N-S}{2N} \left(\tau_{\mathbf{N}-\mathbf{S}}^{C} - \tau_{\mathbf{S}}^{C} \right), \tag{15}$$

$$k_{\mathbf{N}-\mathbf{S}}^{C} = \overline{k} + \frac{S}{2N} \left(\tau_{\mathbf{S}}^{C} - \tau_{\mathbf{N}-\mathbf{S}}^{C} \right). \tag{16}$$

By multiplying (12) and (13) by (15) and (16), respectively, we finally obtain the tax revenues of the participating and nonparticipating regions:

$$R_{\mathbf{S}}^{C} = \frac{2N(2N-1)^{2}\overline{k}^{2}}{(N-S)(2N+S-2)^{2}},$$
(17)

$$R_{\mathbf{N}-\mathbf{S}}^{C} = \frac{2N(N-1)(2N-S)^{2}\overline{k}^{2}}{(N-S)^{2}(2N+S-2)^{2}}.$$
 (18)

By comparing among (7), (17), and (18), we can show that

$$R_{\mathbf{N}}^{NE} < R_{\mathbf{S}}^{C} < R_{\mathbf{N-S}}^{C}. \tag{19}$$

It should be emphasized that both the regions within and outside the coalition clearly benefit from the creation of a subgroup coalition of cooperating regions. In other words, the creation of a subgroup coalition generates higher tax revenues accrued to all regions as compared to those in the fully noncooperative symmetric Nash equilibrium. The intuition behind this result is as follows. A coordinated increase in the capital tax rate chosen by the coalition group tends to relax the intensity of tax competition between the coalition group and nonparticipating regions, thereby inducing the latter to raise their tax rates as well (called the tax-rate effect), as indicated in (14). Moreover, since the tax rate set by the nonparticipating regions, τ_{N-S}^C , is less than that set by the coalition group, τ_S^C , according to (14), the participating and nonparticipating regions, respectively, become capital exporters and importers, which is implied by (15) and (16) (called the tax-base effect).

It is important to note that there is an incentive for regions to form a coalition in order to coordinate their capital tax rates, since the tax revenues of the cooperating regions are larger than those in the fully noncooperative symmetric Nash equilibrium. However, this gain does not necessarily deter the deviation of a member region from the coalition on the grounds that the regions can potentially benefit more from being noncoalition members.

4 A Repeated Game

In this section, we construct a simple repeated partial tax coordination game with a common discount factor denoted by $\delta \in [0,1)$. Let us assume that in every period, each participating region agrees to coordinate its capital tax rate at the common tax rate $\tau_{\mathbf{S}}^{C}$ provided that all of the other member regions had followed the common tax rate in the previous period. If a participating region deviates from it, then their coalition collapses, triggering the punishment phase that results in a fully noncooperative Nash equilibrium, which persists forever. The condition to sustain partial tax coordination is given by

$$\frac{1}{1-\delta}R_{\mathbf{S}}^{C} \ge R_{i}^{D} + \frac{\delta}{1-\delta}R_{\mathbf{N}}^{NE}, i \in \mathbf{S},\tag{20}$$

where R_i^D represents the tax revenue for the deviating region i. The left-hand side of (20) is the discounted total tax revenue of region i when all coalition members belonging to the set \mathbf{S} continue to maintain $\tau_{\mathbf{S}}^C$ infinitely. The right-hand side represents the sum of the current period's tax revenue associated with the best-deviation tax rate τ_i^D and the discounted total tax revenues associated with the fully noncooperative Nash equilibrium in all subsequent periods. Because of symmetry, the conditions in (20) reduce to a single condition.

The best-deviation tax rate τ_i^D is chosen so as to maximize the tax revenue of region i, given that the other S-1 participating regions and all N-S nonparticipating regions follow $\tau_{\mathbf{S}}^C$ and $\tau_{\mathbf{N-S}}^C$, respectively. Solving the first-order condition for the deviating region i for τ_i^D yields

$$\tau_i^D = \frac{N}{N-1} \left[\overline{k} + \frac{(S-1)\tau_{\mathbf{S}}^C + (N-S)\tau_{\mathbf{N}-\mathbf{S}}^C}{2N} \right]. \tag{21}$$

By substituting (12) and (13) into $\tau_{\mathbf{S}}^{C}$ and $\tau_{\mathbf{N-S}}^{C}$ in (21), the best-deviation tax rate can be expressed as

$$\tau_i^D = \frac{N(2N-1)(2N-S-1)\overline{k}}{(N-1)(N-S)(2N+S-2)}.$$
 (22)

Comparing (22) with (6), (12), and (13) reveals that

$$\tau_{\mathbf{N}}^{NE} < \tau_i^D < \tau_{\mathbf{N}-\mathbf{S}}^C < \tau_{\mathbf{S}}^C. \tag{23}$$

That is, the best-deviation tax rate is the second lowest tax rate; in other words, it is still larger than the fully noncooperative Nash equilibrium tax rate.

By substituting (12), (13), and (22) into (4) and rearranging, we can compute the amounts of the capital demanded in the deviating region i, participating regions in the set $\mathbf{S} - \{i\}$, and nonparticipating regions in the set $\mathbf{N} - \mathbf{S}$, respectively:

$$k_i^D = k_{N-S}^D + \frac{\tau_{N-S}^C - \tau_i^D}{2},$$
 (24)

$$k_{\mathbf{S}-i}^{D} = k_{\mathbf{S}}^{C} - \frac{\tau_{\mathbf{S}}^{C} - \tau_{i}^{D}}{2N},$$
 (25)

$$k_{\mathbf{N-S}}^{D} = k_{\mathbf{N-S}}^{C} - \frac{\tau_{\mathbf{S}}^{C} - \tau_{i}^{D}}{2N}.$$
 (26)

By straightforward comparison among these capital demands, it is seen that $k_{\mathbf{S}-i}^D < k_{\mathbf{N}-\mathbf{S}}^D < k_i^D$, which implies that deviator i not only changes its net capital position from an exporter to an importer but also becomes the largest capital importer by levying the lowest capital tax rate τ_i^D in the deviation phase. Moreover, although the unilateral deviation of region i from the coordinated tax rate ends up with the smaller capital demands of all regions except i, the capital demand of nonparticipating regions, $k_{\mathbf{N}-\mathbf{S}}^D$, is still larger than that at the fully noncooperative symmetric Nash equilibrium \overline{k} .

By utilizing (12), (13), (22), (24), (25), and (26), we obtain the tax revenues of the deviating region i, cooperating, and noncooperating regions, respectively:

$$R_{i}^{D} = \frac{N(2N-1)^{2}(2N-S-1)^{2}\overline{k}^{2}}{2(N-1)(N-S)^{2}(2N+S-2)^{2}},$$

$$R_{\mathbf{S}-i}^{D} = \frac{N(2N-1)^{2}\left[2N(N-S-1)+S+1\right]\overline{k}^{2}}{(N-1)(N-S)^{2}(2N+S-2)^{2}},$$

$$R_{\mathbf{N}-\mathbf{S}}^{D} = \frac{N(2N-S)\left[2N^{2}(2N-S-4)+(2N-1)S+6N-1\right]\overline{k}^{2}}{(N-1)(N-S)^{2}(2N+S-2)^{2}}.$$
(27)

By straightforward comparison, we find that $R_{\mathbf{S}-i}^D < R_{\mathbf{N}-\mathbf{S}}^D < R_i^D$. As expected, deviator *i* captures the largest one-period tax revenue by setting the least capital tax rate.

Substituting (7), (17), and (27) into the equality in (20) and rearranging yields the minimum discount factor of the coalition members as follows:

$$\delta(S, N) \equiv \frac{R_i^D - R_S^C}{R_i^D - R_N^{NE}} = \frac{(2N-1)^2 (S-1)}{(2S-1) [2(2N+S)(N-S) + 2N(2N-S-4) + 5S+1]} < 1.$$
(28)

Only when the *actual* discount factors for all the coalition members, δ , which are common for all regions, are greater than or equal to $\delta(S, N)$, then the coordinated tax rate $\tau_{\mathbf{S}}^{C}$ can be sustained as a subgame perfect Nash equilibrium of the repeated game.

Differentiating the minimum regional discount factor $\delta(S, N)$ with respect to the group size S and the total number of regions N, respectively, yields

$$\frac{\partial \delta\left(S,\ N\right)}{\partial S} = \frac{4(2N-1)^2 \left[N(2N-1) + 2S(S-2)(N+S-1) + 2S-1\right]}{(2S-1)^2 \left[2(2N+S)(N-S) + 2N(2N-S-4) + 5S+1\right]^2} > 0,\tag{29}$$

$$\frac{\partial \delta(S, N)}{\partial N} = -\frac{4(2N-1)(S-1)\left[2S(N+S-2)+1\right]}{(2S-1)\left[2(2N+S)(N-S)+2N(2N-S-4)+5S+1\right]^2} < 0.$$
 (30)

Moreover, since $\lim_{S, N \to \infty} (S/N) \le 1$ and $\lim_{S, N \to \infty} (S^2/N^2) \le 1$, we have

$$\lim_{S, N \to \infty} \delta\left(S, N\right) = \frac{1}{4 - 2\lim_{S, N \to \infty} \left(S/N\right) - \lim_{S, N \to \infty} \left(S^2/N^2\right)} \le 1,$$

which, together with (29) and (30), implies that partial tax coordination can be sustained irrespective of the group size, provided the actual discount factors of the coalition members δ are sufficiently close to 1.

These observations lead to the following proposition:

Proposition 1 (i) If all the participating regions are sufficiently patient, partial tax coordination can be sustained as a subgame perfect Nash equilibrium of the repeated game irrespective of the size of the coalition;

(ii) the larger (smaller) the number of participating regions, the more difficult (easier) it is for partial tax coordination to prevail; and

(iii) the larger (smaller) the total number of regions in the economy, the easier (more difficult) it is for partial tax coordination to prevail.

To gain the insight underlying Proposition 1, we need to know how an increase in the coalition size S (or the total number of regions, N) affects the tax revenues of the respective regions at all phases of the present repeated game. To this end, we first differentiate $R_{\mathbf{S}}^{C}$ with respect to S to get

$$\frac{\partial R_{\mathbf{S}}^{C}}{\partial S} = \underbrace{k_{\mathbf{S}}^{C} \frac{\partial \tau_{\mathbf{S}}^{C}}{\partial S}}_{\text{tax-rate effect (+)}} + \underbrace{\tau_{\mathbf{S}}^{C} \frac{\partial k_{\mathbf{S}}^{C}}{\partial S}}_{\text{tax-base effect (-)}} = \frac{2N(2N-1)^{2}(3S-2)\overline{k}^{2}}{(N-S)^{2}(2N+S-2)^{3}} > 0, \tag{31}$$

which reveals that increasing the group size S has two opposite effects on the tax revenues of the participating regions; that is, the first and second terms in the middle expression of (31) stand for the positive tax-rate and negative tax-base (i.e., fiscal externality) effects, respectively. Since an increase in S mitigates the intensity of tax competition, the tax rates imposed by the participating and nonparticipating regions both rise (recall that the choice variables are strategic complements). Moreover, since it is confirmed by straightforward computation that the tax rate set by the coalition subgroup rises more than that set by the noncoalition regions, i.e., $\partial \tau_{\mathbf{N}-\mathbf{S}}^C/\partial S > \partial \tau_{\mathbf{N}-\mathbf{S}}^C/\partial S > 0$, it further widens the tax differential, $\tau_{\mathbf{S}}^C - \tau_{\mathbf{N}-\mathbf{S}}^C > 0$. This impact gives rise to a more capital flight from the coalition group to the noncoalition regions, thereby further shrinking the tax bases of the coalition members, as indicated in (15). As shown in the last expression in (31), however, the positive tax-rate effect dominates the negative tax-base effect in absolute value, thus resulting in larger tax revenues accrued to the coalition members.

Similarly, the effect of an increase in S on the tax revenue of the deviating region i can be decomposed into the tax-rate and tax-base effects as stated above:

$$\frac{\partial R_i^D}{\partial S} = \underbrace{k_i^D \frac{\partial \tau_i^D}{\partial S}}_{(+)} + \underbrace{\tau_i^D \frac{\partial k_i^D}{\partial S}}_{(+)} > 0. \tag{32}$$

Although an increase in S unambiguously raises τ_i^D as a result of the mitigated pressure of

tax competition as before (i.e., the positive tax-rate effect), in order to identify the effect on k_i^D (i.e., the tax-base effect), we need to know the effect of increasing S on the tax rates set by the respective regions (recall (24)). It is straightforward to show by verifying (12) and (13) that $\partial \tau_{\mathbf{S}}^C/\partial S > \partial \tau_{\mathbf{N}-\mathbf{S}}^C/\partial S > \partial \tau_i^D/\partial S > 0$. Hence, an increase in S enlarges the gap between the taxes set by the deviating region i and the coalition group, as well as that set by the deviating region i and the nonparticipating regions. As a result, since the deviating region can attract more capital from both of the participating and nonparticipating regions, the tax revenue accrued to the deviating region unambiguously increases due to the resulting larger tax base multiplied by the higher tax rate.

With these results, we can shed some light on how changes in the group size affect the likelihood of cooperation. Each participating region has to compare the immediate gain from its unilateral deviation with the opportunity cost when reverting to the fully noncooperative Nash equilibrium in all the subsequent periods in order to decide on whether or not to cooperate. To this end, suppose that the actual discount factor of the coalition member is equal to the minimum discount factor $\delta(S, N)$ defined by the equality in (20). Then subtracting $R_{\bf S}^C$ from the resulting equality yields the following expression:

$$\frac{\delta(S, N)}{1 - \delta(S, N)} \left(R_{\mathbf{S}}^C - R_{\mathbf{N}}^{NE} \right) = R_i^D - R_{\mathbf{S}}^C. \tag{33}$$

The left-hand side of (33) represents the discounted future (opportunity) costs from unilateral deviation, while its right-hand side is the immediate gain from deviating. For ease of exposition, we further decompose the discounted future costs into two components: the discount factor component $\delta(S, N)/(1 - \delta(S, N))$ and the opportunity cost incurred by the deviator, $R_{\mathbf{S}}^C - R_{\mathbf{N}}^{NE}$. It follows from (7) $(R_{\mathbf{N}}^{NE})$ is independent of S), (31), and (32) that the future loss, $R_{\mathbf{S}}^C - R_{\mathbf{N}}^{NE}$, and the immediate gain, $R_i^D - R_{\mathbf{S}}^C$, are both increasing in S. Nevertheless, (29) indicates that the gain is larger than the loss, so that the coalition member has a stronger incentive to deviate. This stems from the fact that the positive effect of increasing S on R_i^D should be much larger than that on $R_{\mathbf{S}}^C$, because the tax-rate and tax-base effects in $\partial R_{\mathbf{S}}^C/\partial S$ operate in opposite directions, whereas these two effects in $\partial R_i^D/\partial S$ do in the same direction.

Hence, the minimum discount factor $\delta(S, N)$ should be higher so as to satisfy the equality in (33).

Next, we can investigate how increasing the total number of regions, N, affects the incentive of the participating regions to maintain partial tax coordination in an analogous manner. Differentiating $R_{\mathbf{S}}^{C}$ with respect to N yields

$$\frac{\partial R_{\mathbf{S}}^{C}}{\partial N} = \underbrace{k_{\mathbf{S}}^{C} \frac{\partial \tau_{\mathbf{S}}^{C}}{\partial N}}_{(-)} + \underbrace{\tau_{\mathbf{S}}^{C} \frac{\partial k_{\mathbf{S}}^{C}}{\partial N}}_{(+)} < 0.$$

Although we can identify the tax-rate and tax-base effects of the increase in N on the tax revenues accrued to the participating regions as before, the signs of these two effects are reversed to those resulting from increasing S. An increase in N intensifies tax competition, which in turn depresses the tax rates set by the participating and nonparticipating regions. Since it can be further verified that $\partial \tau_{\mathbf{S}}^{C}/\partial N < \partial \tau_{\mathbf{N-S}}^{C}/\partial N < 0$ – that is, the tax rate set by the participating regions falls more than that set by the nonparticipating regions – their tax differential will shrink, thus reducing the amount of capital flight from the coalition to the nonparticipating regions and increasing the tax bases of the participating regions. Nevertheless, since the negative tax-rate effect dominates this positive tax-base effect, the increase in N reduces the tax revenues accrued to the participating regions $R_{\mathbf{S}}^{C}$.

In the deviation phase, by differentiating (22) and (24) with respect to N, we can confirm that the tax-rate and tax-base effects are both negative; consequently, the effect on the tax revenue of the deviating region is as follows:

$$\frac{\partial R_i^D}{\partial N} = \underbrace{k_i^D \frac{\partial \tau_i^D}{\partial N}}_{(-)} + \underbrace{\tau_i^D \frac{\partial k_i^D}{\partial N}}_{(-)} < 0.$$

Since it is straightforward to check that $\partial \tau_{\mathbf{S}}^C/\partial N < \partial \tau_{\mathbf{N-S}}^C/\partial N < \partial \tau_i^D/\partial N < 0$, the increase in N reduces all taxes as a result of the intensified tax competition. Since the tax rates chosen by the participating and nonparticipating regions both fall more than that chosen by the deviating region, the decreased tax differential between the deviating and other regions reduces the tax base of deviator i, k_i^D . This impact, coupled with the negative tax-rate effect,

reduces its tax revenue $r^D k_i^D$, which clearly discourages an incentive to deviate.

Finally, in the symmetric Nash equilibrium phase, an increase in N creates the *only* negative tax-rate effect via the intensified tax competition (recall $k_i^* = \overline{k}$):

$$\frac{\partial R_{\mathbf{N}}^{NE}}{\partial N} = \overline{k} \frac{\partial \tau_{\mathbf{N}}^{NE}}{\partial N} < 0.$$

To sum up, although an increase in the total number of regions, N, reduces both the immediate gain from deviating, $R_i^D - R_S^C$, and the future opportunity cost incurred by the deviator, $R_S^C - R_N^{NE}$, in every period, (30) indicates that the reduction in R_i^D should be in absolute value much larger than that in R_S^C . As a consequence, the only lower minimum discount factor $\delta(S, N)$ can satisfy the equality of (33).

Although the general message of the literature on tax competition is that there are various potential inefficiencies associated with tax competition, our analysis based on the repeated interactions model reveals that the intensified tax competition (associated with the larger N) makes the coalition members more cooperative to sustain partial tax coordination, while increasing the tax revenues of all the regions. In other words, tax competition is beneficial in the sense that it serves in enhancing the sustainability of welfare-improving partial tax coordination.³ Since it is well documented that tax competition may have efficiency- or welfare-enhancing effects, such as the benefits of restraining Leviathan tendencies for overexpansion of the public sector (Edwards and Keen, 1996), or of limiting the incentive for time-inconsistent governments to increase capital income taxes once an investment location decision has been made (Conconi et al. 2008), our finding, which has not been addressed in the literature that focuses on full-tax coordination, would also provide another justification to defend tax competition.

³Note that although a coordinated tax increase yields a higher level of tax revenue accrued to the revenue-maximizing Leviathan governments in our model, it does not imply an increase in the "waste" of resources unlike the Leviathan government defined by Edwards and Keen (1996) which diverts tax revenue for its own uses. This difference arises because the primary function of the Leviathan government we have assumed in this paper is to either transfers entirely tax revenue to residents or spends it to provide public goods.

5 The Model under Linear Preferences

In this section, we assume that the objective of regional governments is to maximize the representative resident's utility rather than the tax revenues. Each household residing in region i derives utility from the consumption of a single homogenous good x_i and a local public good (or redistributed income to households) G_i . By making use of (2), (3), and (4), the budget constraint of a representative inhabitant in the region i, $x_i = w_i + r^*\overline{k}$, can be rewritten as $x_i = f(k_i^*) + r^*(\overline{k} - k_i^*) - \tau_i k_i^*$. Given the budget constraints for households and the region i's government, $G_i = \tau_i k_i^*$, the government selects τ_i so as to maximize its resident's utility U_i defined below. To obtain explicit analytical solutions to our repeated interactions model, as in Cardarelli et al. (2002), Bucovetsky (2008), and Itaya et al. (2008), Devereus et al. (2008), we assume a linear utility function such as

$$U_{i} \equiv U(x_{i}, G_{i}) \equiv x_{i} + \gamma G_{i},$$

$$= (A - k_{i}^{*}) k_{i}^{*} + r^{*} (\overline{k} - k_{i}^{*}) + (\gamma - 1) \tau_{i} k_{i}^{*},$$
(34)

where $\gamma > 1$ denotes a preference parameter toward the local public good G_i .⁴ Solving the first-order conditions, $\partial U_i/\partial \tau_i = 0$, $\forall i \in \mathbf{N}$, together with (5), we can obtain the fully noncooperative symmetric Nash equilibrium tax rate:

$$\tau_{\mathbf{N}}^{NE} = \frac{2N(\gamma - 1)\overline{k}}{(N - 1)\gamma}.$$
(35)

As in the previous model, taking as given the choices of tax rates by all the other regions, all coalition members cooperatively choose a common capital tax rate so as to maximize the welfare function: $W(\mathbf{S}) \equiv \sum_{h=1}^{S} U_h$. The resulting first-order condition is

$$\frac{\partial W(\mathbf{S})}{\partial \tau_i} = (\gamma - 1)k_i^* + \gamma \sum_{h=1}^S \tau_h \frac{\partial k_h^*}{\partial \tau_i} + \sum_{h=1}^S \frac{\partial r^*}{\partial \tau_i} (\overline{k} - k_h) = 0, \ i \in \mathbf{S}, \tag{36}$$

which, by symmetry, is reduced to a single equation. As before, each nonparticipating region

⁴Since the marginal rate of substitution between private consumption x_i and a local public good G_i is equal to 1, the condition $\gamma > 1$ is necessary to ensure an interior solution for G_i .

simultaneously and independently chooses its capital tax rate in order to maximize its own utility U_i . The first-order condition leads to

$$\frac{\partial U_j}{\partial \tau_j} = (\gamma - 1)k_j^* + \gamma \tau_j \frac{\partial k_j^*}{\partial \tau_j} + \frac{\partial r^*}{\partial \tau_j} (\overline{k} - k_j^*) = 0, \ j \in \mathbf{N} - \mathbf{S}, \tag{37}$$

which also is reduced to a single equation. Solving (36) and (37) simultaneously for τ_i and τ_j , together with (4) and (5), yields the Nash subgroup equilibrium tax rates (see Appendix A for derivations):

$$\tau_{\mathbf{S}}^{C} = \frac{2(\gamma - 1)\left[N(N(\gamma - 1) + \gamma(N - 1) + S) - S(S - 1)\right]\overline{k}}{\gamma(N - S)\left[(2\gamma - 1)(N - 1) + \gamma S\right]},$$
(38)

$$\tau_{N-S}^{C} = \frac{2(\gamma - 1)[N(N(2\gamma - 1) - S(\gamma - 1)) - S(S - 1)]\overline{k}}{\gamma(N - S)[(2\gamma - 1)(N - 1) + \gamma S]}.$$
 (39)

The first-order condition, after substituting (38) and (39), yields the best-deviation tax rate (see Appendix A for derivations):

$$\tau_i^D = \frac{2(\gamma - 1)\overline{k}\Lambda}{\gamma(N - 1)(N - S)[N(2\gamma - 1) + 1][(2\gamma - 1)(N - 1) + \gamma S]},$$
(40)

where $\Lambda \equiv N(N-1)[(2\gamma-1)N+S][\gamma(N-S)+N(\gamma-1)+1]-(S-1)[N(\gamma-1)+1][S(N-1)+\gamma N] > 0$. Comparing the taxes given by (35), (38), (39), and (40), we obtain precisely the same ranking regarding the tax rates as (23) (see Appendix B), so does the net capital-exporting position of regions associated with the respective phases.

With these results, the condition to sustain partial tax coordination for each coalition member region is expressed as

$$\frac{1}{1-\delta}U_{\mathbf{S}}^{C} \ge U_{i}^{D} + \frac{\delta}{1-\delta}U_{\mathbf{N}}^{NE}, i \in \mathbf{S},\tag{41}$$

where $U_{\mathbf{S}}^{C}$, U_{i}^{D} , and $U_{\mathbf{N}}^{NE}$ represent the utility levels associated with the cooperative (i.e., partial coordination), deviation, and punishment (i.e., the fully noncooperative symmetric Nash equilibrium) phases, respectively. Utilizing (3), (4), (34), (35), (38), (39), and (40) and

rearranging, we can compute the minimum discount factor (see Appendix C for derivations):

$$\delta(S, N, \gamma) \equiv \frac{U_i^D - U_{\mathbf{S}}^C}{U_i^D - U_{\mathbf{N}}^{NE}} = \frac{\gamma N^2 (S - 1) [N(2\gamma - 1) - (\gamma - 1)]^2}{[NS(2\gamma - 1) + S - \gamma N]\Omega} < 1, \tag{42}$$

where $\Omega \equiv [(N-1)(\gamma-1) + \gamma N] [2(N-S)[N(2\gamma-1)+1] + \gamma N(S-1)] + \gamma (N-S)(S-1) [N(2\gamma-1)+1] > 0$. Differentiating the minimum discount factor in (42) with respect to the group size S, the total number of regions N, and the preference parameter γ , respectively, yields the following results (see Appendix D):

$$\frac{\partial \delta\left(S, \ N, \ \gamma\right)}{\partial S} > 0,\tag{43}$$

$$\frac{\partial \delta\left(S, N, \gamma\right)}{\partial N} \bigg|_{\gamma \in \left(1, \frac{7+\sqrt{13}}{6}\right)} \stackrel{\geq}{=} 0 \text{ and } \frac{\partial \delta\left(S, N, \gamma\right)}{\partial N} \bigg|_{\gamma \in \left[\frac{7+\sqrt{13}}{6}, \infty\right)} < 0, \tag{44}$$

$$\frac{\partial \delta\left(S,\ N,\ \gamma\right)}{\partial \gamma} < 0. \tag{45}$$

Note, however, that when the number of regions, N, goes to infinity (S may also go to infinity), partial tax coordination may not be sustained, because

$$\lim_{S, N \to \infty} \delta\left(S, N\right) = \frac{1}{\left[1 - 2\lim_{S, N \to \infty} \left(S/N\right)\right] \left[2\left(2\gamma - 1\right) - \gamma\lim_{S, N \to \infty} \left(S/N\right)\right]} \stackrel{\geq}{\approx} 1.$$

However, the finite coalition size of tax coordination, partial tax coordination is certainly sustainable because

$$\lim_{N\to\infty} \delta\left(S,\ N\right) = \frac{\gamma}{4\gamma - 2} < 1.$$

These observations lead to the following proposition:

Proposition 2 For the linear utility function given by (34), we have the following:

- (i) If all the cooperating regions are sufficiently patient, partial tax coordination can be sustained as a subgame perfect equilibrium of the repeated game provided the coalition size of tax coordination is finite;
- (ii) partial tax coordination is more likely to prevail if the coalition size of tax coordination is smaller and/or the preference toward a local public good is stronger; and

(iii) partial tax coordination is more likely to prevail if the total number of regions in the economy is larger, provided the preference toward a local public good is sufficiently strong.

In order to understand how the parameters S, N, and γ affect the behavior of the respective regions, we first differentiate the welfare levels of the regions at the respective phases of the repeated game with respect to S, as follows:

$$\frac{\partial U_{\mathbf{N}}^{NE}}{\partial S} = 0, \tag{46}$$

$$\frac{\partial U_{\mathbf{S}}^{C}}{\partial S} = \underbrace{(\gamma - 1) k_{\mathbf{S}}^{C} \frac{\partial \tau_{\mathbf{S}}^{C}}{\partial S}}_{\text{tax-rate effect (+)}} + \underbrace{\gamma \tau_{\mathbf{S}}^{C} \frac{\partial k_{\mathbf{S}}^{C}}{\partial S}}_{\text{tax-base effect (-)}} + \underbrace{(\overline{k} - k_{\mathbf{S}}^{C}) \frac{\partial r^{C}}{\partial S}}_{\text{terms-of-trade effect (-)}} > 0, \tag{47}$$

$$\frac{\partial U_i^D}{\partial S} = \underbrace{(\gamma - 1) k_i^D \frac{\partial \tau_i^D}{\partial S}}_{(+)} + \underbrace{\gamma \tau_i^D \frac{\partial k_i^D}{\partial S}}_{(+)} + \underbrace{(\overline{k} - k_i^D) \frac{\partial r^D}{\partial S}}_{(+)} > 0, \tag{48}$$

where $r^C \equiv A - 2\overline{k} - [S\tau_{\mathbf{S}}^C + (N-S)\tau_{\mathbf{N}-\mathbf{S}}^C]/N$ and $r^D \equiv A - 2\overline{k} - [(S-1)\tau_{\mathbf{S}}^C + (N-S)\tau_{\mathbf{N}-\mathbf{S}}^C + \tau_i^D]/N$ represent the corresponding net returns in the cooperation and deviation phases, respectively. Since the tax rates chosen by the participating and nonparticipating regions both rise in response to the mitigated intensity of tax competition, so does the average tax rate $\overline{\tau}$. The increase in S, therefore, reduces the equilibrium net return: $\partial r^C/\partial S < 0$ and $\partial r^D/\partial S < 0$. Moreover, (47) and (48), together with (4), (38), (39), and (40), reveal not only that the signs of the tax-rate and tax-base effects are the same as those in the previous model, but also that the terms-of-trade effect emerges as an additional term. The terms-of-trade effect tends to reduce the welfare of the coalition members (i.e., capital exporters), whereas it tends to enhance that of the deviating region (i.e., capital importers), thereby unambiguously strengthening the incentive of deviation. Since the capital importers (i.e., the nonparticipating regions) benefit from the higher tax rate due to lower capital payments resulting from a lower interest rate (i.e., the terms-of-trade effect), they enjoy more tax revenues than the capital exporters (i.e., the participating regions) do. This result is essentially the same as that in an asymmetric twocountry model of Wilson (1991), which demonstrates that a small country is always better off than a large country as a result of tax competition. Since we can view the coalition subgroup of cooperating regions and each noncooperating region outside the coalition as "a large country"

and "a small country", respectively, each noncooperating region will be more better off than any of the coalition members.⁵

As before, consider the case where the actual discount factor of the coalition member, δ , is equal to the minimum discount factor $\delta(S, N, \gamma)$. Subtracting $U_{\mathbf{S}}^{C}$ from both sides of the resulting equality in (41), we can obtain the following expression:

$$\frac{\delta(S, N, \gamma)}{1 - \delta(S, N, \gamma)} \left(U_{\mathbf{S}}^C - U_{\mathbf{N}}^{NE} \right) = U_i^D - U_{\mathbf{S}}^C. \tag{49}$$

A straightforward calculation shows that the one-period loss, $U_{\mathbf{S}}^C - U_{\mathbf{N}}^{NE}$, and the immediate gain, $U_i^D - U_{\mathbf{S}}^C$, are both increasing in the group size S. Nevertheless, (43) indicates that the rise in U_i^D should be in absolute value much larger than that in $U_{\mathbf{S}}^C$, and thus the minimum discount factor $\delta(S, N, \gamma)$ should be higher.

Similarly, we can compute the effect of the larger N on the utility levels of the respective regions in all phases of the repeated game as follows:

$$\frac{\partial U_{\mathbf{N}}^{NE}}{\partial N} = (\gamma - 1) \, \overline{k} \frac{\partial \tau_{\mathbf{N}}^{NE}}{\partial N} < 0, \tag{50}$$

$$\frac{\partial U_{\mathbf{S}}^{C}}{\partial N} = \underbrace{(\gamma - 1) k_{\mathbf{S}}^{C} \frac{\partial \tau_{\mathbf{S}}^{C}}{\partial N}}_{(-)} + \underbrace{\gamma \tau_{\mathbf{S}}^{C} \frac{\partial k_{\mathbf{S}}^{C}}{\partial N}}_{(+)} + \underbrace{(\overline{k} - k_{\mathbf{S}}^{C}) \frac{\partial r^{C}}{\partial N}}_{(+)} < 0, \tag{51}$$

$$\frac{\partial U_i^D}{\partial N} = \underbrace{(\gamma - 1) k_i^D \frac{\partial \tau_i^D}{\partial N}}_{(-)} + \underbrace{\gamma \tau_i^D \frac{\partial k_i^D}{\partial N}}_{(-)} + \underbrace{(\overline{k} - k_i^D)}_{(-)} \frac{\partial r^D}{\partial N} < 0. \tag{52}$$

The intuition is as follows. An increase in N strengthens the intensity of tax competition, which in turn decreases the average tax rate. It follows that $\partial r^C/\partial N > 0$ and $\partial r^D/\partial N > 0$. On the other hand, it is seen from (50), (51), and (52) that at the cooperative and deviation phases, the signs of the tax-rate, tax-base and terms-trade effects are all reversed to those of changes in S, because of the opposite effects on the intensity of tax competition to those of changes in S. The terms-of-trade effect tends to augment the welfare of the coalition members (i.e., capital exporters), while it tends to reduce the welfare of the nonparticipating regions

⁵Also note that this result is consistent with Proposition 1 in Konrad and Schjelderup (1999) since tax rates are strategic complements.

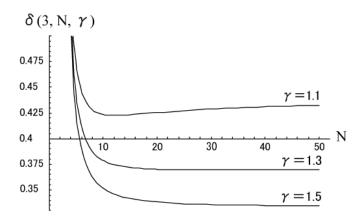


Figure 1: The minimum discount factor $\delta(S, N, \gamma)$ for S = 3.

(i.e., capital importers), both of which together strengthen the incentive of cooperation. In contrast, the level of welfare at the fully noncooperative Nash equilibrium falls in N due to the negative tax-rate effect (recall that there are no tax-base and no terms-trade effects), which discourages the incentive of cooperation. Although the first two effects and the last effect operate in opposite directions, (44) reveals that the precise effect on the minimum discount factor depends on the size of the preference parameter γ . As shown in Appendix D, if $\gamma \geq (7 + \sqrt{13})/6 \simeq 1.767$, the minimum discount factor $\delta(S, N, \gamma)$ unambiguously falls in N, while it may or may not fall in N if $1 < \gamma < (7 + \sqrt{13})/6$. To further identify the latter case, we employ a numerical analysis, which shows that when γ and S are both small, the minimum discount factor rises in N. Figure 1 illustrates that both $\delta(3, N, 1.1)$ and $\delta(3, N, 1.3)$ decline in N for lower values of N and then rise slightly in N. When S is relatively large (i.e., S = 10 and S = 25), $\delta(S, N, \gamma)$ monotonically falls in N irrespective of the size of γ , as shown in Figures 2 and 3. In sum, it may be concluded that even in the model with linear utility, increasing N in general strengthens the incentive of cooperation, except when the group size S relative to N is extremely small.

Finally, differentiating the welfare levels of the respective regions at all phases with respect

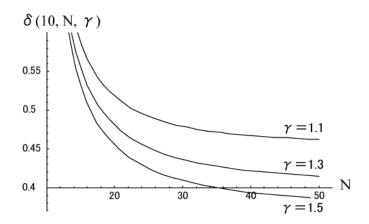


Figure 2: The minimum discount factor $\delta(S,\ N,\ \gamma)$ for S=10.

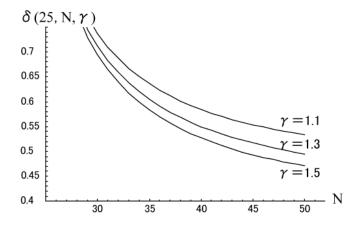


Figure 3: The minimum discount factor $\delta(S,\ N,\ \gamma)$ for S=25.

to γ yields the following:

$$\frac{\partial U_{\mathbf{N}}^{NE}}{\partial \gamma} = \underbrace{(\gamma - 1)\overline{k}\frac{\partial \tau_{\mathbf{N}}^{NE}}{\partial \gamma}}_{(+)} + \underbrace{\tau_{\mathbf{N}}^{NE}\overline{k}}_{\mathbf{direct preference effect (+)}} > 0, \tag{53}$$

$$\frac{\partial U_{\mathbf{S}}^{C}}{\partial \gamma} = \underbrace{(\gamma - 1) k_{\mathbf{S}}^{C} \frac{\partial \tau_{\mathbf{S}}^{C}}{\partial \gamma}}_{(+)} + \underbrace{\gamma \tau_{\mathbf{S}}^{C} \frac{\partial k_{\mathbf{S}}^{C}}{\partial \gamma}}_{(-)} + \underbrace{(\overline{k} - k_{\mathbf{S}}^{C}) \frac{\partial r^{C}}{\partial \gamma}}_{(-)} + \underbrace{\tau_{\mathbf{S}}^{C} k_{\mathbf{S}}^{C}}_{(+)} > 0, \tag{54}$$

$$\frac{\partial U_{i}^{D}}{\partial \gamma} = \underbrace{\left(\gamma - 1\right) k_{i}^{D} \frac{\partial \tau_{i}^{D}}{\partial \gamma}}_{(+)} + \underbrace{\gamma \tau_{i}^{D} \frac{\partial k_{i}^{D}}{\partial \gamma}}_{(+)} + \underbrace{\left(\overline{k} - k_{i}^{D}\right) \frac{\partial r^{D}}{\partial \gamma}}_{(+)} + \underbrace{\tau_{i}^{D} k_{i}^{D}}_{(+)} > 0. \tag{55}$$

A higher γ stimulates the demand for a local public good in all phases, so that the inhabitants in the regions prefer higher capital tax rates. This in turn weakens the intensity of tax competition and thus raises the average tax rate, leading to a fall in the net return, i.e., $\partial r^C/\partial \gamma < 0$ and $\partial r^D/\partial \gamma < 0$. Hence, the resulting signs of the tax-rate, tax-base, and terms-of-trade effects are the same as those of changes in S. In addition, the increase in γ also enhances directly the marginal utility of a local public good (which we call the 'direct preference effect') in all phases. Most notably, (45) implies that the increase in γ discourages the incentive of deviation, thereby lowering the minimum discount factor, which is opposed to the effect of increasing S. This result is mainly caused by the presence of the direct preference effect which makes an increase in $U_{\bf S}^C$ larger compared to an increase in $U_{\bf S}^{NE}$ associated with higher γ .

6 Concluding Remarks

In this paper, we constructed a repeated interactions model where some regions collude to coordinate their capital tax rates and the other regions do not, and found that partial tax coordination can sustain as an equilibrium outcome if the regions are sufficiently patient. We have also shown that partial tax coordination is more likely to prevail if the number of cooperating regions is smaller and the total number of regions in the whole economy is larger. In light of our results, global tax coordination is the most vulnerable outcome in the sense that the incentive to deviate becomes the strongest. Hence, our repeated interactions model

further suggests that the size of a coalition, which implements tax coordination, should be set equal to the maximum sustainable number of members in a coalition, since the welfare of cooperating and noncooperating regions both increase in a coalition size. In other words, there is a desirable *intermediate* coalition size in order to implement tax coordination because there is a trade-off between the sustainability of a coalition and the welfare level of cooperating regions; that is, although a much more encompassing tax coordination leads to a first-best solution, sustainability becomes more difficult.

These results would also provide a useful lesson for the intense discussion on corporate tax coordination, including tax-rate harmonization, in the EU for many years. Partial tax coordination within EU member nations would be desirable rather than world-wide organizations such as a "World Tax Organization" suggested by Tanzi (1998) or multilateral agreements such as a "GATT for Taxes" to achieve global tax coordination for the following reasons: first, partial tax coordination would be more sustainable compared to global tax coordination because of the existence of the significant fringe of competing countries in the tax competition; second, it is beneficial not only for EU member nations, which maintain partial tax cooperation, but also for the other nations outside the EU, since a collapse of the coalition would lead to a harmful "race to the bottom" with all the nations in the world.

The results obtained in this analysis critically rely on the restrictive structure of the present model, such as linear utility and a quadratic production function. To make the model more realistic and the results more robust, it is certainly desirable that the analysis should be conducted under more general forms of those functions. For this purpose, we need to resort to a numerical analysis. The more important extension is to include the introduction of regional asymmetries in terms of capital endowments and/or production technologies and explore how the likelihood of partial tax coordination is affected by changes in the degree of the asymmetries.

Appendix A

Making use of (4), (5), and (36) for all $i \in \mathbf{S}$ yields the reaction function as follows:

$$\tau_{\mathbf{S}} = \frac{(N-S)[N(\gamma-1)+S]\tau_{\mathbf{N-S}} + 2N^2(\gamma-1)\overline{k}}{(N-S)[N(2\gamma-1)+S]},$$
(A.1)

where $\tau_{\mathbf{S}}$ and $\tau_{\mathbf{N-S}}$ denote the capital tax rates for cooperators and noncooperators, respectively. Similarly, from (4), (5), and (37) for all $j \in \mathbf{N-S}$, we have the following best-response function:

$$\tau_{N-S} = \frac{S[N(\gamma - 1) + 1]\tau_{S} + 2N^{2}(\gamma - 1)\overline{k}}{N[\gamma(N - 1) + S(\gamma - 1)] + S}.$$
(A.2)

Solving (A.1) and (A.2) for $\tau_{\mathbf{S}}$ and $\tau_{\mathbf{N-S}}$, respectively, gives the tax rates (38) and (39) in the Nash equilibrium with a coalition subgroup. Further, using (4) and (5), the first-order condition for the deviating region i can be rewritten as

$$\tau_i^D = \frac{[N(\gamma - 1) + 1][(S - 1)\tau_{\mathbf{S}} + (N - S)\tau_{\mathbf{N} - \mathbf{S}}] + 2N^2(\gamma - 1)\overline{k}}{(N - 1)[N(2\gamma - 1) + 1]}.$$
 (A.3)

Substituting (38) and (39) into (A.3) and manipulating yields the best-deviation tax rate (40).

Appendix B

From (35), (38), (39), and (40), we obtain the following:

$$\tau_{\mathbf{S}}^{C} - \tau_{\mathbf{N}-\mathbf{S}}^{C} = \frac{2N(\gamma - 1)(S - 1)\overline{k}}{(N - S)[(2\gamma - 1)(N - 1) + \gamma S]} > 0,$$
(B.1)

$$\tau_{\mathbf{N}-\mathbf{S}}^{C} - \tau_{\mathbf{N}}^{NE} = \frac{2S(\gamma - 1)(S - 1)[N(\gamma - 1) + 1]\overline{k}}{\gamma(N - 1)(N - S)[(2\gamma - 1)(N - 1) + \gamma S]} > 0,$$
(B.2)

$$\tau_{\mathbf{N}-\mathbf{S}}^{C} - \tau_{i}^{D} = \frac{2N(\gamma - 1)(S - 1)[N(\gamma - 1) + 1]\overline{k}}{(N - 1)(N - S)[N(2\gamma - 1) + 1][(2\gamma - 1)(N - 1) + \gamma S]} > 0,$$
 (B.3)

$$\tau_{\mathbf{S}}^{C} - \tau_{i}^{D} = \frac{2N^{2} (\gamma - 1) (S - 1) [N(\gamma - 1) + \gamma(N - 1) + 1] \overline{k}}{(N - 1) (N - S) [N(2\gamma - 1) + 1] [(2\gamma - 1) (N - 1) + \gamma S]} > 0,$$
(B.4)

$$\tau_{i}^{D} - \tau_{\mathbf{N}}^{NE} = \frac{2(\gamma - 1)(S - 1)[N(\gamma - 1) + 1][N(\gamma(S - 1) + S(\gamma - 1)) + S]\overline{k}}{\gamma(N - 1)(N - S)[N(2\gamma - 1) + 1][(2\gamma - 1)(N - 1) + \gamma S]} > 0, \quad (B.5)$$

which together produce $\tau_{\mathbf{N}}^{NE} < \tau_{i}^{D} < \tau_{\mathbf{N}-\mathbf{S}}^{C} < \tau_{\mathbf{S}}^{C}$.

Appendix C

From (3), (4), (34), (35), (38), (39), and (40), we have

$$U_i^D - U_{\mathbf{S}}^C = k_i^D \left(k_i^D + \gamma \tau_i^D \right) - k_{\mathbf{S}}^C \left(k_{\mathbf{S}}^C + \gamma \tau_{\mathbf{S}}^C \right) + (r^D - r^C) \overline{k} = \frac{\left(\tau_{\mathbf{S}}^C - \tau_i^D \right) \Delta_1}{4N^2}, \tag{C.1}$$

where $\Delta_1 \equiv 2(N-S)[N(\gamma-1)+1](\tau_{\mathbf{S}}^C - \tau_{\mathbf{N-S}}^C) + (N-1)^2(\tau_{\mathbf{S}}^C - \tau_i^D) - 2N[2N(\gamma-1)\overline{k} - \gamma(N-1)\tau_i^D]$, and $r^C = A - 2\overline{k} - [S\tau_{\mathbf{S}}^C + (N-S)\tau_{\mathbf{N-S}}^C]/N$ and $r^D = A - 2\overline{k} - [(S-1)\tau_{\mathbf{S}}^C + (N-S)\tau_{\mathbf{N-S}}^C]/N$ denote the equilibrium net returns at the cooperation and deviation phases, respectively. Substituting (B.1) and (B.4) into (C.1) and rearranging yields

$$U_i^D - U_{\mathbf{S}}^C = \frac{N^2 (\gamma - 1)^2 (S - 1)^2 [N(2\gamma - 1) - (\gamma - 1)]^2 \overline{k}^2}{(N - 1) (N - S)^2 [N(2\gamma - 1) + 1] [(2\gamma - 1) (N - 1) + \gamma S]^2}.$$
 (C.2)

Similarly, we have

$$U_{i}^{D} - U_{\mathbf{N}}^{NE} = k_{i}^{D} \left(k_{i}^{D} + \gamma \tau_{i}^{D} \right) - \overline{k} \left(\overline{k} + \gamma \tau_{\mathbf{N}}^{NE} \right) + (r^{D} - r^{NE}) \overline{k}$$

$$= (\gamma - 1) \left(\tau_{i}^{D} - \tau_{\mathbf{N}}^{NE} \right) \overline{k} + \frac{\Delta_{2}}{4N^{2}}, \tag{C.3}$$

where $\Delta_2 \equiv [(N-S)(\tau_{\mathbf{S}}^C - \tau_{\mathbf{N-S}}^C) - (N-1)(\tau_{\mathbf{S}}^C - \tau_i^D)][(N-S)(\tau_{\mathbf{S}}^C - \tau_{\mathbf{N-S}}^C) - (N-1)(\tau_{\mathbf{S}}^C - \tau_i^D)][(N-S)(\tau_{\mathbf{S}}^C - \tau_{\mathbf{N-S}}^C) - (N-1)(\tau_{\mathbf{S}}^C - \tau_i^D)]$, and $r^{NE} = A - 2\overline{k} - \tau_{\mathbf{N}}^{NE}$ stands for the net return at the fully noncooperative symmetric Nash equilibrium. Inserting (B.1), (B.4), and (B.5) into (C.3) and rearranging results in

$$U_{i}^{D} - U_{\mathbf{N}}^{NE} = \frac{(\gamma - 1)^{2} (S - 1) [NS(2\gamma - 1) + S - \gamma N] \overline{k}^{2} \Omega}{\gamma (N - 1) (N - S)^{2} [N(2\gamma - 1) + 1] [(2\gamma - 1) (N - 1) + \gamma S]^{2}}.$$
 (C.4)

Substituting (C.2) and (C.4) into the formula $\delta(S, N, \gamma) \equiv (U_i^D - U_{\mathbf{S}}^C)/(U_i^D - U_{\mathbf{N}}^{NE})$ yields the minimum discount factor (42).

Appendix D

Differentiating the minimum discount factor (42) with respect to S, N, and γ , respectively, yields

$$\frac{\partial \delta\left(S,\ N,\ \gamma\right)}{\partial S} = \frac{\gamma N^{2}[N(2\gamma - 1) - (\gamma - 1)]^{2}}{[NS(2\gamma - 1) + S - \gamma N]^{2}\Omega^{2}} \times \\ \left[\left\{ N(\gamma - 1) + 1 \right\} \Omega - (S - 1) \left\{ N(\gamma(S - 1) + S(\gamma - 1)) + S \right\} \frac{\partial \Omega}{\partial S} \right] > 0, \\ \frac{\partial \delta\left(S,\ N,\ \gamma\right)}{\partial N} = \frac{-2\gamma N\left(S - 1\right) [N(2\gamma - 1) - (\gamma - 1)] \Phi}{[NS(2\gamma - 1) + S - \gamma N]^{2}\Omega^{2}} \stackrel{\geq}{=} 0 \text{ if and only if } \Phi \stackrel{\leq}{=} 0, \\ \frac{\partial \delta\left(S,\ N,\ \gamma\right)}{\partial \gamma} = \frac{-2N^{2}\left(N - 1\right) (N - S)\left(S - 1\right) [N(2\gamma - 1) - (\gamma - 1)] \Psi}{[NS(2\gamma - 1) + S - \gamma N]^{2}\Omega^{2}} < 0,$$

where $\partial\Omega/\partial S \equiv -[N(\gamma-1)+1][N(2\gamma-1)+\gamma(2S-3)+2] - 2\gamma^2N(S-1) < 0, \ \Phi \equiv S(N-1)^3[N+S(N-2)] + 2\gamma^4N^3(2S-1)[2S(N+S-2)+1] - N\gamma^3[2S^3[6N(N-1)+1] + 2S^2[2N(N-1)(5N-9)-3] + 2NS(5N-3) + S-N^2] + S\gamma^2(N-1)[N^3(18S+7)+N^2[S(6S-43)-3] + NS(23-6S) + S(S-3)] - S\gamma(N-1)^2[N^2(7S+5)+N[S(S-15)-2]-S(S-5)],$ and $\Psi \equiv S[N(2\gamma-1)+1][N^2(2\gamma-1)^2 - \gamma[\gamma(S-3)+3] + N[\gamma(7-5\gamma)-2] + 1] - N\gamma^3 > 0.$ Further computation reveals that $\Phi > 0$ if $\gamma \geq (7+\sqrt{13})/6$, while the sign of Φ is ambiguous if $1 < \gamma < (7+\sqrt{13})/6$.

References

Bucovetsky, S., Asymmetric tax competition, *Journal of Urban Economics* **30** (1991) 167-181.

Bucovetsky, S., An index of capital tax competition, *International Tax and Public Finance* **30** (2008) 167-181.

Burbidge, J. B., Depater, J. A., Myers, G. M., and A. Sengupta, A coalition-formation approach to equilibrium federations and trading blocs, *American Economic Review* 87 (1997) 940-956.

Cardarelli, R., Taugourdeau, E., and J-P. Vidal, A repeated interactions model of tax com-

- petition, Journal of Public Economic Theory 4 (2002) 19-38.
- Catenaro, M., and J-P. Vidal, Implicit tax co-ordination under repeated policy interactions,

 Recherches Economiques de Louvain 72 (2006) 1-17.
- Conconi, P., Perroni, C., and R. Riezman, Is partial tax harmonization desirable? *Journal of Public Economics* **92** (2008) 254-267.
- D'Aspremont, C., Jacquenmin, A., Gabszwicz, J.J., and J.A. Weymark, On the stability of collusive price leadership, *Canadian Journal of Economics* **16** (1983) 17-25.
- Devereux, M.P., Lockwood, B., and M.Redoano, Do countries compete tax rates? *Journal of Public Economics* **92** (2008), 1210-1235.
- Edwards, J., and M. Keen, Tax competition and Leviathan, European Economic Review 40 (1996) 113-134.
- Grazzini, L., and T. van Ypersele, Fiscal coordination and political competition, *Journal of Public Economic Theory* **5** (2003), 305-325.
- Itaya, J., Okamura, M., and C. Yamaguchi, Are regional asymmetries detrimental to tax coordination in a repeated game setting? *Journal of Public Economics* **92** (2008), 2403-2411.
- Martin, S., Advanced Industrial Economics, 2nd ed., Blackwell Publishers (2002).
- Sugahara, K., Kunizaki, M., and K. Oshima, Partial tax coordination in multilateral asymmetric tax competition, **63**rd Congress of the International Institute of Public Finance (2007).
- Konrad, K. A., and G. Schjelderup, Fortress building in global tax competition, *Journal of Urban Economics* **46** (1999) 156-167.
- Rasmussen, S., Partial vs. global coordination of capital income tax policies, Working Paper No. 2001-3, University of Aarhus (2001).

- Tanzi, V., Taxation in a Integrating World, Washington, DC; Brookings Institution (1995).
- Wildasin, D. E., Interjurisdictional capital mobility: Fiscal externality and a corrective subsidy, *Journal of Urban Economics* **25** (1989) 193-212.
- Wilson, J. D., Tax competition with interregional differences in factor endowments, *Regional Science and Urban Economics* **21** (1991) 423-451.

CESifo Working Paper Series

for full list see www.cesifo-group.org/wp (address: Poschingerstr. 5, 81679 Munich, Germany, office@cesifo.de)

- 3065 William E. Becker, William H. Greene and John J. Siegfried, Do Undergraduate Majors or Ph.D. Students Affect Faculty Size?, May 2010
- 3066 Johannes Becker, Strategic Trade Policy through the Tax System, May 2010
- 3067 Omer Biran and Françoise Forges, Core-stable Rings in Auctions with Independent Private Values, May 2010
- 3068 Torben M. Andersen, Why do Scandinavians Work?, May 2010
- 3069 Andrey Launov and Klaus Wälde, Estimating Incentive and Welfare Effects of Non-Stationary Unemployment Benefits, May 2010
- 3070 Simon Gächter, Benedikt Herrmann and Christian Thöni, Culture and Cooperation, June 2010
- 3071 Mehmet Bac and Eren Inci, The Old-Boy Network and the Quality of Entrepreneurs, June 2010
- 3072 Krisztina Molnár and Sergio Santoro, Optimal Monetary Policy when Agents are Learning, June 2010
- 3073 Marcel Boyer and Donatella Porrini, Optimal Liability Sharing and Court Errors: An Exploratory Analysis, June 2010
- 3074 Guglielmo Maria Caporale, Roman Matousek and Chris Stewart, EU Banks Rating Assignments: Is there Heterogeneity between New and Old Member Countries? June 2010
- 3075 Assaf Razin and Efraim Sadka, Fiscal and Migration Competition, June 2010
- 3076 Shafik Hebous, Martin Ruf and Alfons Weichenrieder, The Effects of Taxation on the Location Decision of Multinational Firms: M&A vs. Greenfield Investments, June 2010
- 3077 Alessandro Cigno, How to Deal with Covert Child Labour, and Give Children an Effective Education, in a Poor Developing Country: An Optimal Taxation Problem with Moral Hazard, June 2010
- 3078 Bruno S. Frey and Lasse Steiner, World Heritage List: Does it Make Sense?, June 2010
- 3079 Henning Bohn, The Economic Consequences of Rising U.S. Government Debt: Privileges at Risk, June 2010
- 3080 Rebeca Jiménez-Rodriguez, Amalia Morales-Zumaquero and Balázs Égert, The VARying Effect of Foreign Shocks in Central and Eastern Europe, June 2010

- 3081 Stephane Dees, M. Hashem Pesaran, L. Vanessa Smith and Ron P. Smith, Supply, Demand and Monetary Policy Shocks in a Multi-Country New Keynesian Model, June 2010
- 3082 Sara Amoroso, Peter Kort, Bertrand Melenberg, Joseph Plasmans and Mark Vancauteren, Firm Level Productivity under Imperfect Competition in Output and Labor Markets, June 2010
- 3083 Thomas Eichner and Rüdiger Pethig, International Carbon Emissions Trading and Strategic Incentives to Subsidize Green Energy, June 2010
- 3084 Henri Fraisse, Labour Disputes and the Game of Legal Representation, June 2010
- 3085 Andrzej Baniak and Peter Grajzl, Interjurisdictional Linkages and the Scope for Interventionist Legal Harmonization, June 2010
- 3086 Oliver Falck and Ludger Woessmann, School Competition and Students' Entrepreneurial Intentions: International Evidence Using Historical Catholic Roots of Private Schooling, June 2010
- 3087 Bernd Hayo and Stefan Voigt, Determinants of Constitutional Change: Why do Countries Change their Form of Government?, June 2010
- 3088 Momi Dahan and Michel Strawczynski, Fiscal Rules and Composition Bias in OECD Countries, June 2010
- 3089 Marcel Fratzscher and Julien Reynaud, IMF Surveillance and Financial Markets A Political Economy Analysis, June 2010
- 3090 Michel Beine, Elisabetta Lodigiani and Robert Vermeulen, Remittances and Financial Openness, June 2010
- 3091 Sebastian Kube and Christian Traxler, The Interaction of Legal and Social Norm Enforcement, June 2010
- 3092 Volker Grossmann, Thomas M. Steger and Timo Trimborn, Quantifying Optimal Growth Policy, June 2010
- 3093 Huw David Dixon, A Unified Framework for Using Micro-Data to Compare Dynamic Wage and Price Setting Models, June 2010
- 3094 Helmuth Cremer, Firouz Gahvari and Pierre Pestieau, Accidental Bequests: A Curse for the Rich and a Boon for the Poor, June 2010
- 3095 Frank Lichtenberg, The Contribution of Pharmaceutical Innovation to Longevity Growth in Germany and France, June 2010
- 3096 Simon P. Anderson, Øystein Foros and Hans Jarle Kind, Hotelling Competition with Multi-Purchasing: Time Magazine, Newsweek, or both?, June 2010

- 3097 Assar Lindbeck and Mats Persson, A Continuous Theory of Income Insurance, June 2010
- 3098 Thomas Moutos and Christos Tsitsikas, Whither Public Interest: The Case of Greece's Public Finance, June 2010
- 3099 Thomas Eichner and Thorsten Upmann, Labor Markets and Capital Tax Competition, June 2010
- 3100 Massimo Bordignon and Santino Piazza, Who do you Blame in Local Finance? An Analysis of Municipal Financing in Italy, June 2010
- 3101 Kyriakos C. Neanidis, Financial Dollarization and European Union Membership, June 2010
- 3102 Maela Giofré, Investor Protection and Foreign Stakeholders, June 2010
- 3103 Andrea F. Presbitero and Alberto Zazzaro, Competition and Relationship Lending: Friends or Foes?, June 2010
- 3104 Dan Anderberg and Yu Zhu, The Effect of Education on Martial Status and Partner Characteristics: Evidence from the UK, June 2010
- 3105 Hendrik Jürges, Eberhard Kruk and Steffen Reinhold, The Effect of Compulsory Schooling on Health Evidence from Biomarkers, June 2010
- 3106 Alessandro Gambini and Alberto Zazzaro, Long-Lasting Bank Relationships and Growth of Firms, June 2010
- 3107 Jenny E. Ligthart and Gerard C. van der Meijden, Coordinated Tax-Tariff Reforms, Informality, and Welfare Distribution, June 2010
- 3108 Vilen Lipatov and Alfons Weichenrieder, Optimal Income Taxation with Tax Competition, June 2010
- 3109 Malte Mosel, Competition, Imitation, and R&D Productivity in a Growth Model with Sector-Specific Patent Protection, June 2010
- 3110 Balázs Égert, Catching-up and Inflation in Europe: Balassa-Samuelson, Engel's Law and other Culprits, June 2010
- 3111 Johannes Metzler and Ludger Woessmann, The Impact of Teacher Subject Knowledge on Student Achievement: Evidence from Within-Teacher Within-Student Variation, June 2010
- 3112 Leif Danziger, Uniform and Nonuniform Staggering of Wage Contracts, July 2010
- 3113 Wolfgang Buchholz and Wolfgang Peters, Equity as a Prerequisite for Stable Cooperation in a Public-Good Economy The Core Revisited, July 2010

- 3114 Panu Poutvaara and Olli Ropponen, School Shootings and Student Performance, July 2010
- 3115 John Beirne, Guglielmo Maria Caporale and Nicola Spagnolo, Liquidity Risk, Credit Risk and the Overnight Interest Rate Spread: A Stochastic Volatility Modelling Approach, July 2010
- 3116 M. Hashem Pesaran, Predictability of Asset Returns and the Efficient Market Hypothesis, July 2010
- 3117 Dorothee Crayen, Christa Hainz and Christiane Ströh de Martínez, Remittances, Banking Status and the Usage of Insurance Schemes, July 2010
- 3118 Eric O'N. Fisher, Heckscher-Ohlin Theory when Countries have Different Technologies, July 2010
- 3119 Huw Dixon and Hervé Le Bihan, Generalized Taylor and Generalized Calvo Price and Wage-Setting: Micro Evidence with Macro Implications, July 2010
- 3120 Laszlo Goerke and Markus Pannenberg, 'Take it or Go to Court' The Impact of Sec. 1a of the German Protection against Dismissal Act on Severance Payments -, July 2010
- 3121 Robert S. Chirinko and Daniel J. Wilson, Can Lower Tax Rates be Bought? Business Rent-Seeking and Tax Competition among U.S. States, July 2010
- 3122 Douglas Gollin and Christian Zimmermann, Global Climate Change and the Resurgence of Tropical Disease: An Economic Approach, July 2010
- 3123 Francesco Daveri and Maria Laura Parisi, Experience, Innovation and Productivity Empirical Evidence from Italy's Slowdown, July 2010
- 3124 Carlo V. Fiorio and Massimo Florio, A Fair Price for Energy? Ownership versus Market Opening in the EU15, July 2010
- 3125 Frederick van der Ploeg, Natural Resources: Curse or Blessing?, July 2010
- 3126 Kaisa Kotakorpi and Panu Poutvaara, Pay for Politicians and Candidate Selection: An Empirical Analysis, July 2010
- 3127 Jun-ichi Itaya, Makoto Okamura and Chikara Yamaguchi, Partial Tax Coordination in a Repeated Game Setting, July 2010