

A Service of



Leibniz-Informationszentrum Wirtschaft Leibniz Information Centre for Economics

D'Haultfœuille, Xavier; Tuvaandorj, Purevdorj

## Article A robust permutation test for subvector inference in linear regressions

**Quantitative Economics** 

### Provided in Cooperation with:

The Econometric Society

*Suggested Citation:* D'Haultfœuille, Xavier; Tuvaandorj, Purevdorj (2024) : A robust permutation test for subvector inference in linear regressions, Quantitative Economics, ISSN 1759-7331, The Econometric Society, New Haven, CT, Vol. 15, Iss. 1, pp. 27-87, https://doi.org/10.3982/QE2269

This Version is available at: https://hdl.handle.net/10419/296358

#### Standard-Nutzungsbedingungen:

Die Dokumente auf EconStor dürfen zu eigenen wissenschaftlichen Zwecken und zum Privatgebrauch gespeichert und kopiert werden.

Sie dürfen die Dokumente nicht für öffentliche oder kommerzielle Zwecke vervielfältigen, öffentlich ausstellen, öffentlich zugänglich machen, vertreiben oder anderweitig nutzen.

Sofern die Verfasser die Dokumente unter Open-Content-Lizenzen (insbesondere CC-Lizenzen) zur Verfügung gestellt haben sollten, gelten abweichend von diesen Nutzungsbedingungen die in der dort genannten Lizenz gewährten Nutzungsrechte.



https://creativecommons.org/licenses/by-nc/4.0/

#### Terms of use:

Documents in EconStor may be saved and copied for your personal and scholarly purposes.

You are not to copy documents for public or commercial purposes, to exhibit the documents publicly, to make them publicly available on the internet, or to distribute or otherwise use the documents in public.

If the documents have been made available under an Open Content Licence (especially Creative Commons Licences), you may exercise further usage rights as specified in the indicated licence.



## WWW.ECONSTOR.EU

# A robust permutation test for subvector inference in linear regressions

XAVIER D'HAULTFŒUILLE CREST, ENSAE—Institut Polytechnique de Paris

PUREVDORJ TUVAANDORJ Department of Economics, York University

We develop a new permutation test for inference on a subvector of coefficients in linear models. The test is exact when the regressors and the error terms are independent. Then we show that the test is asymptotically of correct level, consistent, and has power against local alternatives when the independence condition is relaxed, under two main conditions. The first is a slight reinforcement of the usual absence of correlation between the regressors and the error term. The second is that the number of strata, defined by values of the regressors not involved in the subvector test, is small compared to the sample size. The latter implies that the vector of nuisance regressors is discrete. Simulations and empirical illustrations suggest that the test has good power in practice if, indeed, the number of strata is small compared to the sample size.

KEYWORDS. Linear regressions, permutation tests, exact tests, asymptotic validity, heteroskedasticity.

JEL CLASSIFICATION. C12, C15, C21.

#### 1. INTRODUCTION

Inference in linear regressions is one of the oldest problems in statistics. The first tests, developed by Student and Fisher, are still in use today, with their nice features of being exact with independent, normally distributed unobserved terms but also asymptotically valid under homoskedasticity only. Heteroskedasticity is a common phenomenon, however. As a result, many applied researchers nowadays rely instead on robust t- and Wald tests based on robust variance estimators (White (1980)). These tests are not the panacea, yet: they are only asymptotically valid, and may suffer from important distortions in finite samples (MacKinnon (2013)), even if the unobserved terms are independent of the regressors.

Recently, DiCiccio and Romano (2017) show that it is actually possible to construct a test sharing the desirable properties of both approaches. Specifically, they develop a

Purevdorj Tuvaandorj: tpujee@yorku.ca

Xavier D'Haultfœuille: xavier.dhaultfoeuille@ensae.fr

We thank three anonymous referees and conference and seminar participants at CIREQ, TSE, and York for their useful comments. Xavier D'Haultfœuille thanks the hospitality of PSE where part of this research was conducted.

<sup>© 2024</sup> The Authors. Licensed under the Creative Commons Attribution-NonCommercial License 4.0. Available at http://qeconomics.org. https://doi.org/10.3982/QE2269

permutation test that is exact in finite samples under independence, but also asymptotically valid under weak exogeneity conditions, allowing in particular for heteroskedasticity. However, under general conditions, the exact validity of the test only holds for inference on the whole vector of parameters. Most often, researchers are interested in subvector (e.g., scalar) inference. When applied to such subvectors, their test is exact only if the regressors corresponding to the subvector that is tested and other regressors are independent. This condition is seldom satisfied in practice.<sup>1</sup> DiCiccio and Romano (2017) also develop a partial correlation test for specific components, analogous to the residual permutation test of Freedman and Lane (1983) (see Toulis (2022) for an extension). Their test is asymptotically valid but is not exact in finite samples, even if the unobserved terms are independent of the regressors.

The objective of this paper is to extend the results of DiCiccio and Romano (2017) by developing a test on subvectors that is exact under a conditional independence assumption but also consistent under a weaker exogeneity condition. To this end, we consider a new, "stratified randomization" test (SR test hereafter) for a parameter vector  $\beta$  based on a heteroskedasticity-robust Wald statistic in the partitioned regression

$$y = X\beta + Z\gamma + u, \tag{1.1}$$

where X is the regressors matrix of interest, Z is the matrix of the nuisance regressors, and u is the vector of error terms. The key idea is to stratify the data according to the different values of Z and permute the set of observations within each stratum. It is exact if X is independent of the error term u conditional on Z, without any restriction on the dependence between X and Z.

The test is also asymptotically valid and has power against local alternatives under a weak exogeneity condition. Specifically, we assume that X and u are uncorrelated conditional on Z. This condition is stronger than the usual condition of no correlation between u and (X, Z), but weaker than the mean independence condition E[u|X, Z] = 0. To obtain this result, we assume in particular that the number of strata S, equivalently the cardinality of the empirical support of Z, is small compared to n. This condition fails if Z has a continuous distribution. But it holds if the distribution of Z is discrete, with a finite support or even an infinite one (as with, e.g., a Poisson distribution or a multivariate extension of it) provided that some moment of Z is finite.

The main technical challenge for proving our asymptotic results is that as the sample size tends to infinity, there may be a growing number of strata, some being large and others small. We then consider separately "large" and "small" strata. For large strata, whose number may still tend to infinity, we establish a permutation central limit theorem using Stein's method (see, e.g., Chen, Goldstein, and Shao (2011), for an exposition of this method). To this end, we derive a permutation version of the Marcinkiewicz–Zygmund inequality, which to our knowledge, is also new. For small strata, the combinatorial central limit theorem does not apply because the strata sizes may not tend to infinity. Instead, we use independence of units belonging to different strata, and the central limit theorem for triangular arrays.

<sup>&</sup>lt;sup>1</sup>An important exception is randomized experiments, where the treatment is often drawn independently of all observed variables.

We also study the performance of the SR test and other tests through simulations. We show that the exactness of the SR test may endow it with a power advantage in some DGPs where other tests are underpowered, at least for small to moderate *n*. Otherwise, the SR test seems to have comparable power to other tests when S/n is small. In the heteroskedastic case we explore, the SR test has a level closer to the nominal level than most of the other tests we consider. We also study in simulations an approximate version of the SR test, which may be useful when Z is not discrete or S/n is large. The approximate SR test is the SR test based on the strata obtained by discretizing the index  $Z\hat{\gamma}$ , where  $\hat{\gamma}$  is the OLS estimator of  $\gamma$ . The approximate SR test displays some level of distortions, but still outperforms the partial correlation permutation test or the standard heteroskedasticity-robust test in some cases.

Finally, we consider two applications. The first studies the effect of some policies on traffic fatalities in the US, whereas the second revisits the effect of class size on students' achievement, using data from the project STAR (Student-Teacher Achievement Ratio). In both cases, confidence intervals on the effect of the evaluated policy obtained by inverting the SR test are informative. In the second application, the SR confidence intervals are always smaller than the usual, so-called HC3, confidence intervals. We also present evidence that inference based on the SR test may be preferable than that based on robust standard errors with these data.

*Related literature* As mentioned above, the paper is most closely related to DiCiccio and Romano (2017). We extend their work by developing subvector inference that is exact under conditional independence between the covariates of interest and the unobserved term. Another related work is Lei and Bickel (2021), who develop a cyclic permutation test on subvectors. Their test is exact under a stronger independence condition than ours, but without any restriction on the regressors. On the other hand, they do not study the asymptotic behavior of their test under weaker conditions, and our simulations strongly suggest that it is not asymptotically valid under heteroskedasticity.

The idea of a stratified (or a restricted) randomization appears in the context of experimental designs (Edgington (1983), Good (2013)) and evaluation of treatment with randomly assigned instruments (Imbens and Rosenbaum (2005)) and treatments (Bugni, Canay, and Shaikh (2018)). While the theoretical results developed in this paper are for observed units randomly sampled from some population, they are also directly applicable in experimental settings where units are randomly assigned to treatments as considered by the aforementioned studies.<sup>2</sup> In particular, when applied to Imbens and Rosenbaum's (2005) setup, our results allow one to fully characterize the asymptotic distribution of their test statistic without restricting the strata sizes and, at the same time, render it heteroskedasticity-robust.

<sup>&</sup>lt;sup>2</sup>Lehmann (1975) calls the former the *population model* and the latter the *randomization model*. Regarding the terms "permutation test" and "randomization test," which are often used interchangeably, Edgington and Onghena (2007) indicate that the former typically refers to permutation methods in population model while the latter is used for permutation methods in randomization model. Related to this distinction, see Abadie, Athey, Imbens, and Wooldridge (2020) for obtaining standard errors in regressions in the presence of design-based and/or sampling-based uncertainties.

Yet another approach to constructing exact permutation tests in the presence of nuisance parameters is to condition, whenever available, on a sufficient statistic for the nuisance parameters. This approach has been pursued by Rosenbaum (1984) for testing sharp null of no treatment effect under the logit assumption for the propensity score. However, in the absence of parametric assumptions as in our context, a low-dimensional sufficient statistic cannot be obtained in general. The approximate SR test we consider in the simulations is nonetheless related to Rosenbaum (1984) in the sense that it depends only on the index  $Z\hat{\gamma}$ , rather than on the full set of regressors Z.

*Organization of the paper* The paper is organized as follows. Section 2 introduces the setup and develops the test. Section 3 studies the finite-sample and asymptotic properties of the test. In Section 4, we compare the performance of our test with alternative procedures through simulations. The two applications are considered in Section 5, while Section 6 concludes. The Appendix gathers all proofs and additional results on the project STAR.

#### 2. The set-up and definition of the test

#### 2.1 Construction of the test

Consider (1.1) where  $y = [y_1, ..., y_n]'$  is a  $n \times 1$  vector of dependent variables,  $X = [X_1, ..., X_n]'$  and  $Z = [Z_1, ..., Z_n]'$  are  $n \times k$  and  $n \times p$  regressors, where Z is assumed to include the intercept, and  $u = [u_1, ..., u_n]'$  is a  $n \times 1$  vector of exogenous error terms (see Assumptions 1 and 2(b) below).  $\beta$  and  $\gamma$  are  $k \times 1$  and  $p \times 1$  vector of unknown regression coefficients, respectively. We consider tests of the restriction<sup>3</sup>

$$H_0: \beta = \beta_0. \tag{2.1}$$

REMARK 1. The tests of (2.1) are useful not only for usual linear models with exogenous regressors, but also in the case of endogenous regressors. In the latter case, we have a model  $y = Y\delta + Z\gamma + u$ , where the endogenous set of regressors *Y* is instrumented by *X*. Then, following the approach by Anderson and Rubin (1949), we can test for  $\delta = \delta_0$  by testing that the *X* coefficients in the regression of  $y - Y\delta_0$  on *X* and *Z* are equal to 0 (see Tuvaandorj (2021), for such an approach with permutation tests).

To formally define our test, we introduce the following notation. Let  $W_i = (X'_i, Z'_i)'$ , W = [X, Z], and for any  $n \times m$  matrix A,  $M_A = I_n - A(A'A)^{-1}A'$ . The set of all permutations of  $\{1, \ldots, n\}$  is denoted by  $\mathbb{G}_n$ , with  $\mathrm{Id} \in \mathbb{G}_n$  corresponding to the identity permutation. For any  $\pi \in \mathbb{G}_n$  and vector  $c = [c_1, \ldots, c_n]'$ , we let  $c_\pi = [c_{\pi(1)}, \ldots, c_{\pi(n)}]'$ . Similarly, for a matrix A with n rows,  $A_{\pi}$  is the matrix obtained by permuting the rows according to  $\pi$ . Let  $\{z_1, \ldots, z_S\}$  denote the set of (distinct) observed values in the sample. Let  $n_s = |\{i : Z_i = z_s\}|$  for  $s \in \{1, \ldots, S\}$ . Let also  $y^s$  denote the subvector of y including the

<sup>&</sup>lt;sup>3</sup>We thus do not consider tests on the intercept. These would require a different approach from that considered below.

rows *i* satisfying  $Z_i = z_s$ , and define  $X^s$  and  $Z^s$  similarly. Without loss of generality, assume that the vector *y* and matrices *X* and *Z* are arranged such that

$$[y, X, Z] = \begin{bmatrix} y^1 & X^1 & Z^1 \\ \vdots & \vdots & \vdots \\ y^S & X^S & Z^S \end{bmatrix}.$$
 (2.2)

Let the corresponding partitioning of the error terms be  $u = [u^1, ..., u^S]'$ , and  $\tilde{X} = [\tilde{X}^{1'}, ..., \tilde{X}^{S'}]'$ , where  $\tilde{X}^s = M_{\mathbf{1}_s}X^s$  and  $\mathbf{1}_s$  denotes the  $n_s \times 1$  vector of ones.<sup>4</sup> Also, for any vector  $v = [v_1, ..., v_n]'$ , let  $\Sigma(v)$  denote the diagonal matrix with (i, i) element equal to  $[Dv]_i^2$ , with  $D \equiv \text{diag}(M_{\mathbf{1}_1}, ..., M_{\mathbf{1}_s})$  and define

$$g(W, v) = v' \tilde{X} \left( \tilde{X}' \Sigma(v) \tilde{X} \right)^{-1} \tilde{X}' v.$$

We consider the following heteroskedasticity-robust Wald statistic for  $H_0$ :

$$\mathcal{W} = g(W, y - X\beta_0). \tag{2.3}$$

We now construct a permutation test based on W. The idea behind permutations tests is that the distribution of some test statistic (W here) remains invariant under  $H_0$  if we permute the data in an appropriate way. Then we reject  $H_0$  at the level  $\alpha \in (0, 1)$  if the test statistic on the initial data is larger than  $100 \times (1 - \alpha)\%$  of the test statistics obtained on all possible permuted data.

First, we define the permuted version of  $\mathcal{W}$  as

$$\mathcal{W}^{\pi} = g(W, (y - X\beta_0)_{\pi}).$$

Second, instead of considering permuted versions of the test statistic using elements of  $\mathbb{G}_n$ , as DiCiccio and Romano (2017), we focus on a subset of  $\mathbb{G}_n$ . Specifically, we consider permutations  $\pi$  such that for any  $k \in \{1, ..., n\}$ , we have for all  $t \in \{1, ..., S\}$ ,

$$\sum_{s=1}^{t-1} n_s < k \le \sum_{s=1}^t n_s \quad \Rightarrow \quad \sum_{s=1}^{t-1} n_s < \pi(k) \le \sum_{s=1}^t n_s \quad \left( \text{with } \sum_{s=1}^0 n_s = 0 \right).$$

That is,  $\pi$  shuffles rows only within each of the *S* strata, ensuring that  $Z_{\pi} = Z$ . We denote by  $\mathbb{S}_n$  the set of such "stratified" permutations. Clearly,  $\mathrm{Id} \in \mathbb{S}_n$ .

With the test statistic  $\mathcal{W}$ , its permuted version  $\mathcal{W}^{\pi}$  and the set of admissible permutations  $\mathbb{S}_n$  in hand, we define a level- $\alpha$  stratified randomization test by following the general construction of permutation tests. Let  $N \in \{1, \ldots, |\mathbb{S}_n|\}$ , possibly random but independent of *y* conditional on *W*, and let  $\mathbb{S}'_n \subset \mathbb{S}_n$  be such that (i) Id  $\in \mathbb{S}'_n$ ; (ii)  $\mathbb{S}'_n \setminus \{\text{Id}\}$  is obtained by simple random sampling without replacement of size N - 1 from  $\mathbb{S}_n \setminus \{\text{Id}\}$ . Note that if  $N = |\mathbb{S}_n|$ , we simply have  $\mathbb{S}'_n = \mathbb{S}_n$ .<sup>5</sup> Then let

$$\mathcal{W}^{(1)} \leq \mathcal{W}^{(2)} \leq \cdots \leq \mathcal{W}^{(N)},$$

<sup>&</sup>lt;sup>4</sup>On the other hand, we do not modify the labels 1, ..., *n* of the units. This means that  $y \neq [y_1, ..., y_n]'$ , for instance (*y* is a permuted version of  $[y_1, ..., y_n]'$ ).

<sup>&</sup>lt;sup>5</sup> A practical way to obtain  $\mathbb{S}'_n$  is (i) to pick N' - 1 permutations at random from  $\mathbb{S}_n$ , with replacement and with equal probability, (ii) to add Id to this initial set, (iii) to delete the duplicates (if any) from this set.

be the order statistics of  $(\mathcal{W}^{\pi})_{\pi \in \mathbb{S}'_n}$ . Let  $q = N - \lfloor N\alpha \rfloor$  (with  $\lfloor x \rfloor$  the integer part of x),  $N^+ = |\{i \in \{1, \ldots, N\} : \mathcal{W}^{(i)} > \mathcal{W}^{(q)}\}|$  and  $N^0 = |\{i \in \{1, \ldots, N\} : \mathcal{W}^{(i)} = \mathcal{W}^{(q)}\}|$ . We define the level- $\alpha$  test function  $\phi_{\alpha}$  by

$$\phi_{\alpha} = \begin{cases} 1 & \text{if } \mathcal{W} > \mathcal{W}^{(q)}, \\ \frac{N\alpha - N^{+}}{N^{0}} & \text{if } \mathcal{W} = \mathcal{W}^{(q)}, \\ 0 & \text{if } \mathcal{W} < \mathcal{W}^{(q)}. \end{cases}$$
(2.4)

Increasing *N* reduces the role of randomness but increases the computational cost of the test. The exact result (Theorem 1 below) holds for any *N* but for the asymptotic results, we will assume that  $N \xrightarrow{p} \infty$  as  $n \to \infty$ .

The power of the test is directly related to  $|\mathbb{S}_n| = \prod_{s=1}^{S} n_s!$ . If  $|\mathbb{S}_n| = 1$ , which occurs if *Z* includes a continuous component,<sup>6</sup> the test becomes trivial:  $\phi_{\alpha} = \alpha$ . On the other hand, if  $|\mathbb{S}_n| > 1$ , the test is nontrivial, and we may have  $\phi_{\alpha} = 1$  as soon as  $|\mathbb{S}_n| \ge 1/\alpha$ : this occurs if  $\mathcal{W} > \max_{\pi \in \mathbb{S}_n: \pi \neq \mathrm{Id}} \mathcal{W}^{\pi}$ . For instance, S = n - 4,  $n_{s_1} = 3$ ,  $n_{s_2} = n_{s_3} = 2$  for some  $(s_1, s_2, s_3)$ , and  $n_s = 1$  otherwise is sufficient to induce  $|\mathbb{S}_n| \ge 1/\alpha$  for  $\alpha \ge 0.05$ . More generally, even if *Z* has an infinite support, as with count data (e.g., Poisson distributed variables),  $|\mathbb{S}_n|$  may be large, and S/n small. We refer to Lemma 2 below for a formal result along these lines.

#### 2.2 Approximate test

As explained above, our test is trivial when *Z* is continuous. More generally, it may also have low power with many strata. To circumvent these issues, we consider here an approximate version of our initial proposal. Specifically, instead of constructing strata based on  $\{Z_i\}_{i=1}^n$ , we rely on a discretization of  $I_i \equiv Z'_i \hat{\gamma}$ , with  $\hat{\gamma}$  the OLS estimator of  $\gamma$ . Letting  $u^1 = \min_{i=1,...,n} I_i$ ,  $u^{S+1} = \max_{i=1,...,n} I_i$  and  $u^s = u^1 + (u^S - u^1)(s - 1)/S$  for s = 2, ..., S, one such discretization is simply

$$\sum_{s=1}^{S} s1(I_i \in [u^s, u^{s+1})),$$

where  $1(\cdot)$  denotes the indicator function. Intuitively, the number of strata *S* that one chooses trades off size distortion and power. With a low *S*, the test is distorted because there are still variations in  $\{I_i\}$  within each stratum, but we can expect larger power since the effective sample size n - S is larger.

Because of the discretization, the test is not exact in general, even if X and u are conditionally independent. While we leave the study of its asymptotic validity for future research, we evaluate in Section 4.2 its performances and the impact of the choice of S through Monte Carlo simulations.

<sup>&</sup>lt;sup>6</sup>This is at least the case if the data are i.i.d. If not, we may have S < n with positive probability even if Z includes a continuous component.

#### 2.3 Confidence regions

The confidence region for the parameters can be obtained by test inversion. Given the duality between tests and confidence sets, the finite and large sample validity of the confidence regions follow from the corresponding test results.

We recommend using the same set of permutations  $S'_n$  for different tested values  $\beta_0$ and the same random variable in case randomization is required for the test (namely, when  $W = W^{(q)}$  in (2.4) above), to avoid random fluctuations that could create "holes" in the confidence region.<sup>7</sup> Even if we do so, inverting the test may not lead to a convex confidence region. In this case, taking the convex hull of the corresponding region is a simple and conservative fix. This issue is not specific to our test but potentially arises with all permutation tests for which the critical value depends on the parameter value that is tested ( $\beta_0$  in our context). For discussions about permutation confidence intervals and finding their endpoints, we refer to Garthwaite (1996), Good (2013), and Wang and Rosenberger (2020).

#### 3. STATISTICAL PROPERTIES OF THE TEST

#### 3.1 Finite sample validity under conditional independence

First, we prove that the SR test is exact under conditional independence between *X* and *u*. We rely on the following conditions.

ASSUMPTION 1 (Finite Sample Validity).

- (a) For all s = 1, ..., S, the vector  $u^s$  is exchangeable.
- (b) Conditional on Z, X and u are independently distributed.
- (c)  $\operatorname{rank}(W) = k + p$  with probability one.

Because all observations *i* in stratum *s* are such that  $Z_i = z_s$ , the first condition allows for any dependence between *Z* and *u*. The first two conditions are thus weaker than unconditional exchangeability of *u* and independence between *u* and *W*, the conditions imposed by DiCiccio and Romano (2017, test statistic  $U_n(X, Y)$ ), and Lei and Bickel (2021) to establish the exactness of their tests. A particular case where Condition (b) holds is stratified randomized experiment with homogeneous treatment effects. Let  $X_i \in \{0, 1\}$  denote the treatment variable of individual *i*,  $Z_i$  be the vector of strata dummies in and  $Y_i(x)$  the potential outcome corresponding to treatment value  $x \in \{0, 1\}$ . With homogeneous treatment effects, we have  $Y_i(1) = \beta + Y_i(0)$  for all *i*, with  $Y_i(0) \perp X_i | Z_i$ . Then, letting  $u_i = Y_i(0) - \mathbb{E}[Y_i(0)|Z_i]$ , we obtain (1.1) and Condition (b). Condition (c) is maintained for convenience, as the Wald statistic in (2.3) and its permutation versions would still be exchangeable when defined using a generalized inverse of the covariance matrix estimator.

<sup>&</sup>lt;sup>7</sup> If the test is trivial (*S* = *n*), confidence intervals obtained by test inversion may be empty. To avoid this issue, one can define the confidence interval as  $(-\infty, \infty)$  in such cases, instead of randomizing.

THEOREM 1 (Finite Sample Validity). Let us suppose that (1.1), Assumption 1 and  $H_0$  hold. Then, for any  $0 < \alpha < 1$ ,

$$\mathrm{E}[\phi_{\alpha}|W] = \alpha.$$

Hence, the SR test is exact in finite samples. In particular, in stratified randomized experiments, the test is exact for testing sharp null hypotheses of the kind  $Y(1) - Y(0) = \beta$ . By focusing on permutations in  $\mathbb{S}_n$ , we therefore extend the result of DiCiccio and Romano (2017) to designs where *X* and *Z* are not independent. While the details of the proof are given in the Appendix, the intuition of the result is as follows. First, one can show that for the test to be exact, it suffices to prove that the  $(\mathcal{W}^{\pi})_{\pi \in \mathbb{S}'_n}$  are exchangeable, conditional on *W*. Second, under  $H_0$ ,

$$D(y - X\beta_0)_{\pi} = D(Z_{\pi}\gamma + u_{\pi}) = Du_{\pi},$$

since  $Z_{\pi} = Z$ . Then, because  $(y - X\beta_0)_{\pi}$  in  $g(W, (y - X\beta_0)_{\pi})$  is always premultiplied by *D*, we have  $W^{\pi} = g(W, u_{\pi})$ . Conditional independence between *X* and *u* and exchangeability of  $u^s$  for all *s* then imply that the  $(W^{\pi})_{\pi \in \mathbb{S}'_n}$  are exchangeable, conditional on *W*.

#### 3.2 Asymptotic validity under weaker exogeneity conditions

Next, we study the asymptotic validity of the SR test under weaker conditions than conditional independence between *X* and *u*. To this end, we partly build on DiCiccio and Romano (2017), who show that a randomization test based on the Wald statistic  $(U_n(X, Y))$  in their paper) is of asymptotically correct level and heteroskedasticity-robust if, in addition to usual moment and nonsingularity conditions, the data are i.i.d. and  $E[W_i u_i] = 0.^8$  We present below analogous large sample results for the SR test under similar conditions, displayed in Assumption 2 below.

Before we present these conditions, let us make some preliminary remarks and additional definitions. First, the distribution of  $\{(W'_i, u_i)'\}_{i=1}^n$  and  $\beta$  are allowed to change with *n*. For notational convenience, we usually do not make this dependence on *n* explicit throughout the main text, though we do it in the Appendix. Second, in order to derive the asymptotic distribution of the stratified randomization statistic, we make a distinction between "large" and "small" strata as follows. Let  $c_n$  be a sequence satisfying  $c_n \ge n^{1/2}$  and  $c_n/n \to 0$  as  $n \to \infty$ , for example,  $c_n = n^{1/2}$ . Define

$$\mathcal{I}_n \equiv \left\{ s \in \{1, \ldots, S\} : n_s \ge c_n \right\},$$
  
$$\mathcal{J}_n \equiv \{1, \ldots, S\} \setminus \mathcal{I}_n = \left\{ s \in \{1, \ldots, S\} : n_s < c_n \right\}.$$

We explain below on why we separate strata this way. Now, let  $X^s = [X_1^s, \ldots, X_{n_s}^s]'$  with  $X_i^s$  being  $k \times 1$ , and  $u^s = [u_1^s, \ldots, u_{n_s}^s]$  ( $n_s \times 1$ ) denote the regressor matrix and the vector of error terms in the *s*th stratum, respectively. The covariance matrix for the Wald

<sup>&</sup>lt;sup>8</sup>A close inspection of the proof of Theorem 4.1 in DiCiccio and Romano (2017) reveals that their partial correlation test, to which we compare our test below, also works if  $E[W_i u_i] = 0$ .

Quantitative Economics 15 (2024)

statistic is defined as

$$\Omega_n \equiv n^{-1} \sum_{i=1}^n \mathbb{E} \Big[ \big( X_i - \mathbb{E}[X_i | Z_i] \big) \big( X_i - \mathbb{E}[X_i | Z_i] \big)' u_i^2 | Z_i \Big].$$

Define also the covariance matrices for the permutation statistic as  $V_{n\mathcal{I}} \equiv \sum_{s \in \mathcal{I}_n} (n_s/n)$  $\sigma_u^{s2} Q^s$  and  $V_{n\mathcal{J}} \equiv \sum_{s \in \mathcal{J}_n} (n_s/n) \sigma_u^{s2} Q^s$ , where  $\sigma_u^{s2} \equiv n_s^{-1} \sum_{i=1}^{n_s} \mathbb{E}[u_i^2 | Z_i = z_s]$  and

$$Q^{s} \equiv n_{s}^{-1} \sum_{i=1}^{n_{s}} \mathbb{E}[X_{i}X_{i}'|Z_{i} = z_{s}] - n_{s}^{-1} \sum_{i=1}^{n_{s}} \mathbb{E}[X_{i}|Z_{i} = z_{s}]n_{s}^{-1} \sum_{i=1}^{n_{s}} \mathbb{E}[X_{i}'|Z_{i} = z_{s}]$$

Let  $\lambda_{\min}(\cdot)$  denote the smallest eigenvalue of a symmetric matrix. We impose the following assumption on the strata.

ASSUMPTION 2 (Large Sample Validity).

- (a)  $\{(W'_i, u_i)'\}_{i=1}^n$  are independent.
- (b)  $E[(X'_i, 1)'u_i | Z_i = z_s] = 0$  for all n, s = 1, ..., S and i = 1, ..., n.
- (c) There exist m > 2 and  $M_0 < \infty$  not depending on n such that  $\sup_{s,i} \mathbb{E}[||X_i||^{2m}|Z_i = z_s] < M_0$  and  $\sup_{s,i} \mathbb{E}[|u_i|^{2m}|Z_i = z_s] < M_0$ .<sup>9</sup>
- (d) There exists  $\lambda > 0$  such that  $\liminf_{n \to \infty} \lambda_{\min}(\Omega_n) > \lambda$  a.s. If  $\liminf_{n \to \infty} |\mathcal{I}_n| \ge 1$  a.s. (resp.,  $|\mathcal{J}_n| \xrightarrow{\text{a.s.}} \infty$ ), we also have  $\liminf_{n \to \infty} \lambda_{\min}(V_{n\mathcal{I}}) > \lambda$  a.s. (resp.,  $\liminf_{n \to \infty} \lambda_{\min}(V_{n\mathcal{I}}) > \lambda$  a.s.).

(e) 
$$n^{-1}S \xrightarrow{\text{a.s.}} 0$$
.

Conditions (a)–(c) are quite standard. Condition (c) is a usual moment condition required for the central limit theorem with independent observations (White (2001), Hansen (2022b)). Condition (b) is slightly stronger than the usual unconditional absence of correlation between  $W_i$  and  $u_i$  but weaker that the usual mean independence condition  $E[u_i|W_i] = 0$ , and, as such, allows for any form of heteroskedasticity.<sup>10</sup> Consider again the case of stratified randomized experiments, but now assume that treatment effects can be heterogeneous, still with  $E[Y_i(1) - Y_i(0)|Z_i] = E[Y_i(1) - Y_i(0)]$ . Then (1.1) holds, with  $\beta = E[Y_i(1) - Y_i(0)]$ . Besides,  $Var[u_i|W_i]$  depends on  $X_i$  because of treatment effect heterogeneity. However,  $E[u_i|W_i] = 0$ , so Condition (b) holds.

Conditions (d)–(e) are more specific to our setup. The first imposes that the covariance matrices corresponding to each large stratum are not degenerate. Condition (d) also imposes the invertibility of the limit covariance matrix for  $\mathcal{J}_n$  when the number of

<sup>&</sup>lt;sup>9</sup>Here, sup<sub>*s*,*i*</sub> is a shortcut for the supremum over  $s \in \{1, ..., S\}$  and  $i \in \{1, ..., n\}$ .

<sup>&</sup>lt;sup>10</sup> An example where Condition (b) holds but  $E[u_i|W_i] \neq 0$ , suppose that  $X_i$  is continuous, independent of  $Z_i$  (as in a standard randomized experiment) and has a nonlinear effect on  $Y_i$ , so that  $E[Y_i|X_i] = g(X_i) + Z'_i \tilde{\gamma}$  for some vector  $\tilde{\gamma}$  and nonlinear function g. If we consider the best linear prediction of  $Y_i$  by  $(X'_i, Z'_i)'$ , it will take the form  $X'_i\beta + Z'_i\gamma$ , and  $u_i \equiv Y_i - X'_i\beta - Z'_i\gamma$  will satisfy Condition (b), though  $E[u_i|W_i] \neq 0$ .

small strata is large. The latter can be replaced by the condition that  $\lim_{n\to\infty} V_{n\mathcal{J}}$  exists; then the limit could be degenerate.

To understand Condition (e), note that because the SR test uses deviations from strata means, the "effective" sample size n - S should tend to infinity for the test to be consistent. Condition (e) reinforces this requirement, since under the condition,  $n - S = n(1 - n^{-1}S) \xrightarrow{\text{a.s.}} \infty$ . Condition (e) obviously holds if the  $\{Z_i\}_{i=1}^n$  are identically distributed; with distribution independent of n, and  $Z_1$  has finite support. The following lemma shows that it also holds if the support of  $Z_i$  is in  $\mathbb{N}^p$ , as with, for example, Poisson or geometric distributions (or multivariate versions of them), provided that some moments of  $Z_i$  are finite.

LEMMA 2. Suppose that  $(Z_1, ..., Z_n)$  are independent and identically distributed with distribution possibly depending on n, support included in  $\mathbb{N}^p$  and  $\mathbb{E}[||Z_i||^{2p}] < C_0 < \infty$ , with  $C_0$  independent of n. Then Assumption 2(e) holds.

REMARK 2. *S* does not depend on the exact values in the support of *Z*. Hence, when this support is countable but not in  $\mathbb{N}^p$ , we can still apply Lemma 2 as follows. Let  $\{p_r\}_{r\in\mathbb{N}}$  be the probabilities associated with the support points  $\{z_r\}_{r\in\mathbb{N}}$  of *Z*. Let  $\sigma$  denote a permutation of  $\mathbb{N}$  such that  $p_{\sigma(1)} \ge p_{\sigma(2)} \ge \cdots$  and define the random variable  $\widetilde{Z}$ as  $\sigma^{-1}(r)$  when  $Z = z_r$ . By Lemma 2,  $n^{-1}S \xrightarrow{\text{a.s.}} 0$  as long as  $\mathbb{E}[\widetilde{Z}] < \infty$  or, equivalently,  $\sum_{r\geq 0} \sum_{j>r} p_{\sigma(j)} < \infty$ .

For any finite set *B*, let  $\mathcal{U}(B)$  denote the uniform distribution over *B*. To establish the asymptotic properties of the SR test, we first study the asymptotic behavior of  $\mathcal{W}^{\pi}$ , with  $\pi \sim \mathcal{U}(\mathbb{S}_n)$ , conditional on the data.

THEOREM 3 (Asymptotic Behavior of  $W^{\pi}$ ). Let (1.1) and Assumption 2 hold with  $\beta = \beta_n$  such that  $\limsup_{n\to\infty} \|\beta_n\| < \infty$ . Then, conditional on the data,  $W^{\pi} \xrightarrow{d} \chi_k^2$  with probability tending to one.

The main technical difficulty, and the reason why we cannot apply the same proof as in DiCiccio and Romano (2017), is that the number of strata may tend to infinity, and there may be only small strata. To deal with these issues, we consider separately large and small strata. For large strata, we prove the following combinatorial central limit theorem with possibly many strata. Hereafter, we let  $P^{\pi}$  denote the probability measure of  $\pi$ .

LEMMA 4 (Combinatorial CLT). Let S be an integer-valued random variable,  $S \ge 1$  and s = 1, ..., S denote strata of sizes  $n_s \ge 2$ , with  $\sum_{s=1}^{S} n_s = n$ . Let  $\pi \sim \mathcal{U}(\mathbb{S}_n)$  and for each s,  $\{b_i^s\}_{i=1}^{n_s}$  and  $\{c_i^s\}_{i=1}^{n_s}$  be random variables satisfying:<sup>11</sup>

(a) 
$$\sum_{i=1}^{n_s} b_i^s = \sum_{i=1}^{n_s} c_i^s = 0$$
 a.s.;

(b) For 
$$\sigma_n^2 \equiv \sum_{s=1}^{S} \frac{1}{n_s - 1} (\sum_{i=1}^{n_s} b_i^{s2}) (\sum_{i=1}^{n_s} c_i^{s2}), \sigma_n^2 \xrightarrow{p} \sigma^2 > 0 \text{ as } n \to \infty;$$

<sup>&</sup>lt;sup>11</sup>Again, the distributions of S,  $\{b_i^s\}_{i=1}^{n_s}$  and  $\{c_i^s\}_{i=1}^{n_s}$  are allowed to vary with *n* here.

Quantitative Economics 15 (2024)

(c) 
$$\sum_{s=1}^{S} n_s^{-1} (\sum_{i=1}^{n_s} |b_i^s|^3) (\sum_{i=1}^{n_s} |c_i^s|^3) \xrightarrow{p} 0 \text{ as } n \to \infty;$$
  
(d)  $\sum_{s=1}^{S} (n_s - 1)^{-1} (\sum_{i=1}^{n_s} b_i^{s4}) (\sum_{i=1}^{n_s} c_i^{s4}) \xrightarrow{p} 0 \text{ as } n \to \infty.$   
Let  $T^{\pi} \equiv \sum_{s=1}^{S} \sum_{i=1}^{n_s} b_i^s c_{\pi(i)}^s / \sigma_n.$  Then  $P^{\pi} (T^{\pi} \le t) \xrightarrow{p} \Phi(t)$  for any  $t \in \mathbb{R}$  as  $n \to \infty.$ 

The proof of this lemma relies on Stein's method with exchangeable pairs, and on the following permutation version of the Marcinkiewicz–Zygmund inequality, which to our knowledge, is also new.

LEMMA 5 (Marcinkiewicz–Zygmund Inequality for Permutation). Let  $a_1, \ldots, a_n$  and  $b_1, \ldots, b_n$  be sequences of  $d \times 1$  real vectors and scalars, respectively, with  $\sum_{i=1}^n b_i = 0$ . Then, for any  $1 < r < \infty$ , n > 1, and  $\pi \sim \mathcal{U}(\mathbb{G}_n)$  there exists a constant  $M_r$  depending only on r such that

$$\mathbf{E}_{\pi} \left[ \left\| \sum_{i=1}^{n} a_{i} b_{\pi(i)} \right\|^{r} \right] \le M_{r} n^{(r/2) \vee 1} \left( n^{-1} \sum_{i=1}^{n} \|a_{i}\|^{r} \right) \left( n^{-1} \sum_{i=1}^{n} |b_{i}|^{r} \right).$$
(3.1)

The usual combinatorial central limit theorem, used in DiCiccio and Romano (2017), would apply to a finite number of large strata; but here, the number of large strata,  $|\mathcal{I}_n|$ , may tend to infinity. We can accomodate that using Lemma 4. Still, to check Condition (c) therein, we need to restrict the growth of  $|\mathcal{I}_n|$ , by imposing that  $|\mathcal{I}_n| \le Cn^{1/2}$  for some C > 0 (see (A.14) in the proof of Theorem 3). This is why we imposed above  $c_n \ge n^{1/2}$ .

For small strata, the combinatorial central limit theorem does not apply because the strata sizes may not tend to infinity. Instead, we use the fact that all strata are independent. Then we check that the assumptions underlying a conditional version of the Lindeberg CLT for triangular arrays hold. This is technical, however, and we have to rely again on the Marcinkiewicz–Zygmund inequality, among other tools. Also, we rely therein on the condition that strata are small enough in the sense that  $c_n/n \rightarrow 0$ . A similar condition is used by Hansen and Lee (2019) to establish asymptotic normality of a sample mean with potentially many clusters.

The asymptotic properties of the SR test are also based on the the asymptotic behavior of W, given in the following theorem. Hereafter, we let  $\chi_k^2(c)$  be the noncentral chi-squared distribution with degrees of freedom k and noncentrality parameter c, for any  $c \ge 0$ .

THEOREM 6 (Asymptotic Behavior of W). Let us suppose that (1.1) and Assumption 2 hold. Then:

1. If  $\beta_n = \beta_0 + hn^{-1/2}$  with  $h \in \mathbb{R}^k$  fixed and  $G \equiv \lim_{n \to \infty} \Omega_n^{-1/2} \mathbb{E}[n^{-1}\tilde{X}'\tilde{X}]$  exists,  $\mathcal{W} \xrightarrow{d} \chi_k^2 (\|Gh\|^2).^{12}$ 

2. If 
$$n^{1/2} \| \mathbb{E}[n^{-1} \tilde{X}' \tilde{X}] (\beta_n - \beta_0) \| \to \infty, \mathcal{W} \xrightarrow{p} \infty.$$

<sup>12</sup>If h = 0, we need not assume that  $\lim_{n\to\infty} \Omega_n^{-1/2} \mathbb{E}[n^{-1}\tilde{X}'\tilde{X}]$  exists.

As Theorem 3, Theorem 6 would be standard with a finite number of strata; but here there may be many small strata. In particular, the result does not immediately follow from the result of Wooldridge (2001), which is derived under the assumption that each stratum frequency has a nondegenerate limit. To prove the result, we show that the assumptions underlying a conditional Lindeberg CLT hold; see Lemma 13 in Appendix B.

REMARK 3. Theorem 6 establishes the asymptotic normality of the within OLS estimator for stratified regression models (Cameron and Trivedi (2009, Chapter 24.5)), with possibly many small strata. Although we prove it for linear models only, we expect the result to carry over to general *M*-estimation under stratified sampling.

The two previous results imply the following asymptotic properties of the SR test. Below,  $q_{1-\alpha}(\chi_k^2)$  denotes the  $1 - \alpha$  quantile of the  $\chi_k^2$  distribution.

COROLLARY 7. Suppose that (1.1) and Assumption 2 hold and  $N_n = |\mathbb{S}'_n| \xrightarrow{p} \infty$ . Then:

- 1. If  $\beta_n = \beta_0$ ,  $\lim_{n \to \infty} \mathbb{E}[\phi_{\alpha}] = \alpha$ .
- 2. If  $\beta_n = \beta_0 + hn^{-1/2}$  and  $G \equiv \lim_{n \to \infty} \Omega_n^{-1/2} \mathbb{E}[n^{-1}\tilde{X}'\tilde{X}]$  exists,  $\lim_{n \to \infty} \mathbb{E}[\phi_\alpha] = P[\mathcal{W}_{\infty} > q_{1-\alpha}(\chi_k^2)]$ , where  $\mathcal{W}_{\infty} \sim \chi_k^2(||Gh||^2)$ .
- 3. If  $n^{1/2} \| \mathbb{E}[n^{-1}\tilde{X}'\tilde{X}](\beta_n \beta_0) \| \to \infty$ ,  $\lim_{n \to \infty} \mathbb{E}[\phi_{\alpha}] = 1$ .

The first result shows that the SR test is of asymptotically correct level. Combined with Theorem 1, this result implies that under i.i.d. sampling and technical restrictions, the SR test is exact under conditional independence between  $X_i$  and  $u_i$ , and asymptotically valid under the weaker exogeneity restriction  $E[(X'_i, 1)'u_i|Z_i = z_s] = 0$ . The second result in Corollary 7 states that the test has nontrivial power to detect local alternatives. Finally, the third result implies that if  $E[n^{-1}\tilde{X}\tilde{X}']$  converges to symmetric positive definite matrix, the test is consistent for fixed alternatives, namely when  $\beta_n = \beta \neq \beta_0$ .

#### 4. Monte Carlo simulations

#### 4.1 Main test

We first present some simulation evidence on the performance of the proposed test. We consider the following model:

$$y_i = X_i \beta + \gamma_1 + \sum_{j=2}^p Z_{ij} \gamma_j + u_i, \quad i = 1, ..., n,$$

where  $\beta = \gamma_1 = 0$ ,  $\gamma_j = 1$  for  $j \ge 2$ . We consider  $p \in \{2, 4\}$  and sample sizes  $n \in \{50, 100, 500\}$ . Then we consider three data generating processes (DGPs) with various distributions for  $X_i$  and  $u_i$ . In the three cases, the  $\{Z_{ij}\}_{j=2}^p$  are i.i.d. and follow a Poisson distribution with parameter 1. Then:

- In DGP1,  $u_i | W_i \sim \mathcal{N}(0, 1)$  and  $X_i = X_i^*$ , with

$$X_{i}^{*} = \frac{1}{\sqrt{2}} \left[ \frac{1}{\sqrt{p-1}} \sum_{j=2}^{p} Z_{ij} + v_{i} \right], \qquad v_{i} | Z_{i} \sim \mathcal{N}(0, 1).$$
(4.1)

– In DGP2,

$$u_i = \left[\frac{1}{\sqrt{p-1}} \sum_{j=2}^p (Z_{ij} - 1)\right] v_i, \qquad P(v_i = -1|W_i) = P(v_i = 1|W_i) = \frac{1}{2}$$

and  $X_i = \exp(X_i^*)$ , with  $X_i^*$  defined by (4.1).

- In DGP3,  $u_i|W_i \sim \mathcal{N}(0, (1 + X_i^2)/(1 + \exp(2)))$  (the constant  $1 + \exp(2)$  ensures that  $\operatorname{Var}(u_i) \simeq 1$ ) and  $X_i = \exp(X_i^*)$ .

Remark that in the first two DGPs,  $u_i$  is independent of  $X_i$  given  $Z_i$  and so the SR test has exact size. In DGP3,  $u_i$  is heteroskedastic and the SR test may exhibit a finite-sample size distortion. As seen below, DGP3 leads to overrejection of the usual heteroskedasticity-robust test in finite samples. We aim at investigating the properties of the SR test (and others) in these situations.

Table 1 shows some characteristics of *W* related to the SR test. With one Poisson regressor, the largest stratum roughly corresponds to 40% of the whole sample, which implies that the number of distinct permutations in  $S_n$  (E[ $|S_n|$ ]) is very large, even with n = 50. With three Poisson regressors, on the other hand, many strata have just size one, and *S* is quite large compared to *n*. It is then interesting to investigate the power of the test in this more difficult case.<sup>13</sup>

We consider the power curve on the interval [-0.5, 0.5]. We construct  $S'_n$  as explained in footnote 5 above, with N' = 499. However, if  $|S_n| < 499$ , we simply consider all possible permutations, so that  $S'_n = S_n$ .

We then compare our test with an asymptotic version of it (denoted by SRa in the figures below), where the test statistic is the same but we use the  $\chi_1^2$  asymptotic critical value instead of the distribution of the permutation statistic. Apart from the SR test, we consider the cyclic permutation (CP) test of Lei and Bickel (2021), which is exact under independence between *W* and *u* (but not conditional independence between *X* and

		p = 2			p = 4		
Statistics on Strata	n = 50	n = 100	n = 500	n = 50	<i>n</i> = 100	n = 500	
$E[ S_n ]$	$1.1\times10^{43}$	$4.3\times10^{112}$	$> 10^{308}$	$1.3\times10^{12}$	$3.4\times10^{36}$	>10 <sup>308</sup>	
$E[\max_{s=1,\ldots,S} n_s]$	20.8	40.3	191.8	5.0	8.4	32.4	
E[S]	4.7	5.1	6.1	29.0	41.5	76.4	

TABLE 1. Some characteristics of Z related to the SR test.

*Note*: For each *n* and *p*, the expectations are estimated using 3000 simulations from DGP1.

<sup>13</sup> When increasing p further, for example to 10, strata have only size 1, and the SR test becomes trivial.

*u* given *Z*). Following Lei and Bickel (2021, p. 406), we use 19 cyclic permutation samples and a stochastic algorithm to find an ordering of the data that improves power. We also consider the partial correlation permutation test, denoted as PC, proposed by Di-Ciccio and Romano (2017), which is asymptotically valid under simply no correlation between *W* and *u*. Finally, we consider the sign test of Toulis (2022), which is asymptotically valid under symmetry of *u*, which holds in the three DGPs. For these two permutation tests, we use 499 permutations drawn at random with replacement from  $\mathbb{G}_n$ . We also compare our test with the usual F-test, which is not heteroskedasticity-robust. We use the  $F_{1,n-p-1}$  critical value for this test. Finally, we compare our test with the heteroskedasticity-robust Wald tests. For the latter, we use the so-called HC1 and HC3 versions of the test. The former is the default in Stata and is widely used, whereas HC3 is often the recommended version of the test (see, e.g., Long and Ervin (2000)). In both tests, we use the  $\chi_1^2$  critical value.

In the first DGP and with p = 2, the performances of the permutation tests are overall similar (see Figure 1). We just note that the CP test is slightly less powerful than the others. Compared to standard tests, the SR test is slightly less powerful but no difference can be detected when n = 500. With p = 4 and n < 500, the SR test is less powerful than the PC and sign tests. This could be expected, because basically the test relies only on n - S observations, and for p = 4 and  $n \in \{50, 100\}$ , n - S is much smaller than n (see Table 1 above).<sup>14</sup> However, the difference in power becomes very small when n = 500. Interestingly, the CP test does not seem to have power for n = 50. We also notice that in this yet homoskedastic model, the HC1 and HC3 Wald tests overreject when n = 50.

The second DGP is an instance where the SR test is the only exact one, among all the tests we consider. Even without size correction, it also has generally larger power than the PC test, except for n = 50 and p = 4 (see Figure 2). The sign test has better power (especially when  $n \le 100$ ) but is also distorted, with levels around 10% for  $n \le 100$ . The HC1 and HC3 tests exhibit large distortions. With p = 2, they respectively reject the null hypothesis in 33.0% and 16.1% of the samples with n = 100, and in 25.5% and 15.7% of the samples with n = 500.

The last DGP corresponds to a case where no test is exact because of heteroskedasticity, and all the tests we consider overreject in finite samples (see Figure 3). Overall, the SR test exhibits reasonable level of distortion, with a level that never exceeds 7.4% over the six combinations of *n* and *p*, and equal to 6.6% on average. Other tests have average rejection rates of 52.6% (CP), 5.7% (PC), 17.1% (sign), 30.3% (HC1), 11.2% (HC3), and 62.8% (nonrobust). The CP test exhibits high level of distortions, which also increase with *n*, confirming our conjecture that it is not heteroskedasticity-robust. Compared to the PC test, which has a similar level, the SR test has a larger power both when p = 2 and p = 4.

Of course, the ranking between the different tests in terms of level and power may vary for other DGPs. Nevertheless, the simulations above suggest that the SR test can be a good competitor to existing tests, especially in models with few additional covariates.

<sup>&</sup>lt;sup>14</sup> The tails of *X* also seem to affect the power of the SR test. Considering  $X_i = \exp(X_i^*)$  instead of  $X_i = X_i^*$ , the power of the SR deteriorates compared to that of the CP and sign test (but improves compared to the PC test, at least for p = 2).

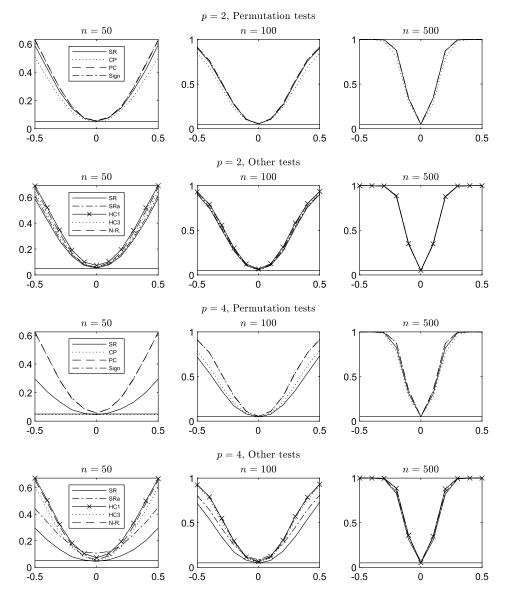


FIGURE 1. Power curves: DGP1. *Note*: The horizontal line is at the nominal level of the tests (5%). "SR" stands for the stratified randomization test, "CP" is the cyclic permutation test of Lei and Bickel (2021), "PC" is the partial correlation test in Section 4 of DiCiccio and Romano (2017), and "Sign" is the sign test in Toulis (2022). "SRa" uses the same test statistic as SR but with the asymptotic critical value, "HC1" and "HC3" are two heteroskedasticity-robust Wald tests and "N-R" is the usual (nonrobust) *F*-test. Results based on 3000 simulations.

#### 4.2 Approximate test

We now investigate the approximate version of our SR test, which handles continuous Zs; see Section 2.2 above. To this end, we consider the same DGPs as above but now assume that the  $\{Z_{ij}\}_{i=2}^{p}$  are i.i.d. and follow a standard normal distribution, instead of a

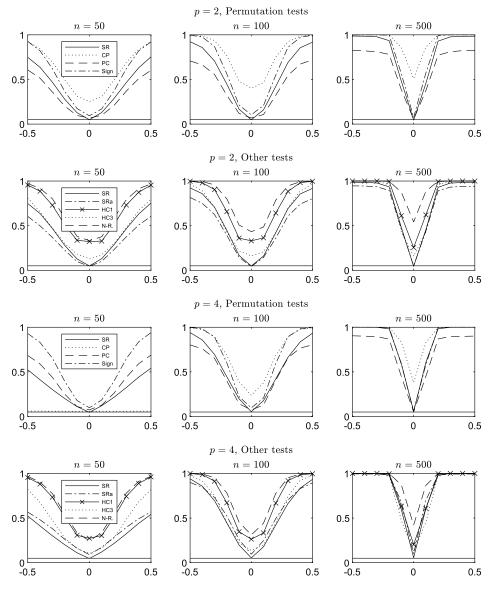


FIGURE 2. Power curves: DGP2. Note: Same as in Figure 1.

Poisson distribution. We refer to the corresponding DGPs as DGP1', DGP2', and DGP3'. We also have to choose the number of strata *S*. As mentioned above, this involves a trade-off between size distortion and power. Also, one should consider a larger number of strata when the correlation between  $X_i$  and  $Z'_i\gamma$  is high, since then the correlation between  $y_i - X_i\beta_0$  and  $X_i$  within strata becomes larger. Guided by this, we use the following data-driven *S*:

$$S = \left\lceil \frac{n}{\min(n^{1/2}, 1 + 2/|\widehat{\operatorname{corr}}(X, Z\widehat{\gamma})|)} \right\rceil,\tag{4.2}$$

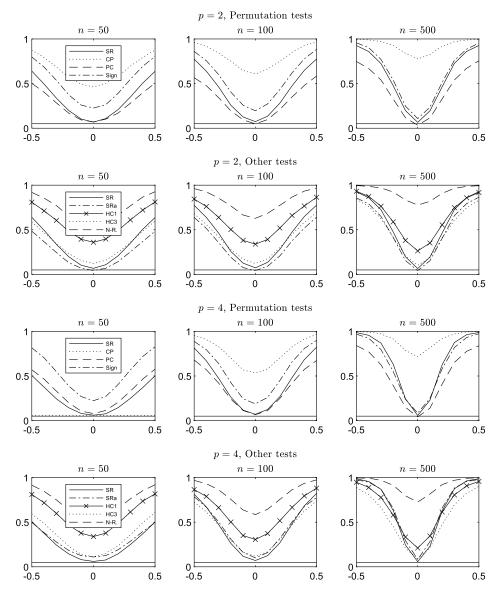


FIGURE 3. Power curves: DGP3. Note: Same as in Figure 1.

where  $\lceil x \rceil$  is the smallest integer greater than or equal to *x* and corr denotes the empirical correlation coefficient. The rule in (4.2) generally leads to small strata sizes, around four in DGP1' and five in DGP2' and DGP3', as Table 2 shows.

The power curves are displayed in Figures 4–6; here, we compare our test with the PC and HC3 tests. In DGP1', the test exhibits almost no distortion. It is slightly less powerful than the two other tests, but the difference gets attenuated as *n* increases. In DGP2', the test is hardly distorted with p = 2, with a level of at most 5.2%, and has, in general, better

		p = 2			p = 4	
DGP	n = 50	<i>n</i> = 100	n = 500	n = 50	<i>n</i> = 100	n = 500
1′	12.5	25.6	130.1	12.4	25.5	130.0
2′	10.8	21.8	107.7	10.6	21.5	107.6
3′	10.8	21.7	107.7	10.9	21.7	107.8

TABLE 2. Average number of strata in DGP1'–DGP3' when using (4.2).

power than the PC test. It exhibits some distortion when p = 4 and n = 50, with a level of 7.4%, but this distortion quickly vanishes as n increases. Its power is higher than that of the PC test for  $\beta < 0$  and n = 100 but slightly lower otherwise. In DGP3', the test appears to have good power compared to the PC and HC3 tests, even with p = 4. It is also less distorted than the HC3 test but more than the PC test, with an average over the six cases of 7.1% versus respectively 9.9% and 4.7%. Finally, additional simulations with higher p (e.g., p = 10), not presented here, suggest that the approximate SR test is not really sensitive to the dimension of Z.

Overall, the results suggest that with the data-driven choice of *S* above, the test is asymptotically valid and consistent, though we leave this question for future research.

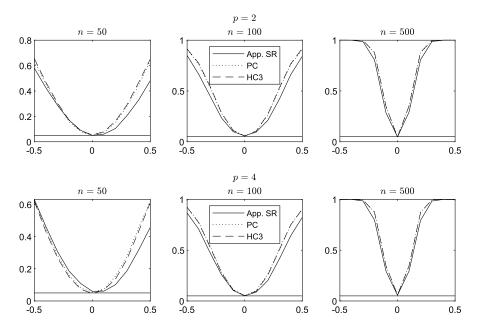


FIGURE 4. Power curves: DGP1'. *Note*: The horizontal line is at the nominal level of the tests (5%). "App. SR" stands for the approximate stratified randomization test, "PC" is the partial correlation test in Section 4 of DiCiccio and Romano (2017), and "HC3" is the heteroskedasticity-robust Wald test. Results based on 3000 simulations.

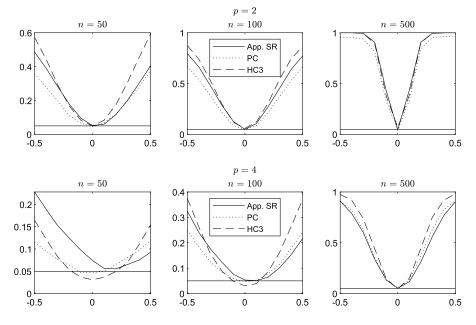


FIGURE 5. Power curves: DGP2'. Note: Same as in Figure 4.

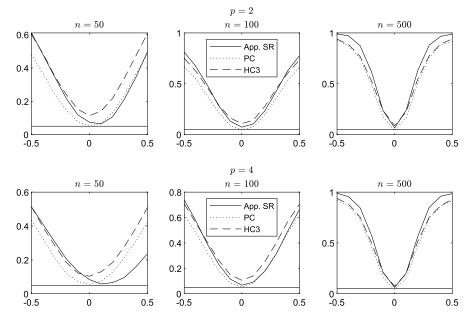


FIGURE 6. Power curves: DGP3'. Note: Same as in Figure 4.

#### 5. Applications

#### 5.1 Driving regulations and traffic fatalities

We first apply the proposed randomization inference method to analyze the effect of driving regulations on traffic fatalities in the US, using the same data and model as Wooldridge (2015, Chapter 13). Specifically, we consider the linear model

$$\Delta dthrte_i = const + \Delta open_i\beta + \Delta admn_i\gamma + u_i, \tag{5.1}$$

where for any US state *i*, year *t*, and random variable  $A_{i,t}$ , we let  $\Delta A_i = A_{i,1990} - A_{i,1985}$ . In (5.1), *dthrte* denotes traffic fatality rate, *open* is a dummy variable for having an open container law, which illegalizes for passengers to have open containers of alcoholic beverages, and *admn* is a dummy variable for having administrative per se laws, allowing courts to suspend licenses after a driver is arrested for drunk driving but before the driver is convicted. The OLS estimate is  $(\hat{\beta}, \hat{\gamma}) = (-0.42, -0.15)$ , pointing toward a determent effect of the two types of laws on alcohol consumption by drivers.

The coefficient  $\gamma$  is never significant for any usual level, so we focus below on  $\beta$ . We compute the confidence intervals based on the SR test inversion (SR confidence interval hereafter) and those based on the CP and PC test inversion. We also consider the inversion of the test of the full vector of parameters, considered by DiCiccio and Romano (2017) in their Section 3 (PR confidence interval hereafter). By projecting the corresponding confidence region over  $\beta$ , we obtain a confidence interval that is conservative under independence, or asymptotically conservative under weaker conditions. Finally, we consider the standard, nonrobust and robust confidence intervals.

For all confidence intervals based on permutation tests, we invert the tests of  $\beta = \beta_0$ for  $\beta_0 \in \{-1.7, -1.69, \ldots, 0.3\}$ . As recommended above, we use the same set of permutations for all values of  $\beta_0$  that we test. This way, we obtain proper intervals for the four permutation methods. We draw  $\mathbb{S}'_n$  as explained in footnote 5. For the other tests, we draw uniformly and with replacement N' permutations from  $\mathbb{G}_n$ . To limit the effect of randomness, we use N' = 99,999 instead of 499 as in the simulations.<sup>15</sup> Even though we invert 201 tests and use a large number of permutations, the SR and PC confidence intervals take on our computer just a few seconds to compute (see the last column of Table 3 for computational times). The CP and PR confidence intervals, on the other hand, are more computationally intensive. The reason for the CP method is that improving its power requires finding an optimal ordering, a difficult optimization problem (see Section 2.4 in Lei and Bickel (2021)). The PR confidence interval is very costly to compute because it requires testing for values of ( $\beta$ ,  $\gamma$ ), and thus considering a grid in  $\mathbb{R}^2$  instead of  $\mathbb{R}$ .

The results are reported in Table 3. We consider confidence intervals with nominal levels of 90% and 95%. The CP confidence intervals are by far the largest. Not surprisingly, the PR confidence interval is also large for the 95% nominal level confidence interval, though it remains much shorter than the CP confidence interval. And actually, it is close to the SR, PC, and robust confidence intervals when considering a nominal level

<sup>&</sup>lt;sup>15</sup>In this application, n = 51, S = 3 with max<sub>s</sub>  $n_s = 41$ , so the set  $\mathbb{S}_n$  is large ( $|\mathbb{S}_n| \simeq 1.2 \times 10^{55}$ ).

	95% Coverage		90% Cover	Computational	
Test Statistic	CI	Length	CI	Length	Time (in Sec.)
SR	[-0.83, 0.24]	1.07	[-0.76, 0.05]	0.81	5.0
CP	[-1.61, 0.27]	1.88	[-1.37, 0.03]	1.40	262.6
PC	[-0.86, 0.21]	1.07	[-0.77, 0.03]	0.80	5.6
PR	[-1.09, 0.19]	1.28	[-0.85, 0.00]	0.85	$6.1 imes10^4$
Nonrobust	[-0.83, -0.01]	0.83	[-0.76, -0.07]	0.69	< 0.05
Robust HC3	[-0.90, 0.06]	0.96	[-0.82, -0.02]	0.80	< 0.05

TABLE 3. Confidence intervals (CIs) for  $\beta$  in the traffic fatalities data.

*Note*: The confidence intervals are obtained by inverting tests. "SR" corresponds to the stratified randomization test, "CP" is the cyclic permutation test of Lei and Bickel (2021), "PC" is based on the partial correlation statistic in Section 4 of DiCiccio and Romano (2017) and "PR" is a projection of the confidence region on ( $\beta$ ,  $\gamma$ ) using DiCiccio and Romano's (2017) first test in Section 3. The SR, PC, and PR tests use 99,999 permutations (this number corresponds to *N'* for the SR test). "Nonrobust" is the usual *F*-test, which is not heteroskedasticity-robust, and "Robust HC3" is the heteroskedasticity-robust Wald test with the HC3 sandwich covariance matrix. Computational times (for one confidence interval) are obtained on Matlab (R2022a), with a MacBook Air (M1, 2020) with 8Go of RAM.

of 90%. For both nominal levels, the SR and PC confidence intervals are very close. They are also close to the robust confidence interval for the nominal level of 90%, but around 11% larger than this confidence interval for the nominal level of 95%. Finally, the non-robust confidence intervals are the shortest of all intervals, being roughly 13% smaller than the robust confidence intervals.

The SR confidence interval may be more reliable than the robust confidence interval. To see why, note first that there is no evidence of heteroskedasticity: the White and Breusch–Pagan tests have p-values of respectively 0.56 and 0.34, respectively. If independence holds, the SR confidence interval has exact coverage, whereas the robust confidence interval may exhibit some distortion. To evaluate this, we ran simulations, assuming that  $u_i$  is independent of  $W_i$  and is distributed according to the empirical distribution of the residuals  $\hat{u}_i$ . For nominal coverage of 95% and 90%, the robust confidence interval includes the true parameter in only 89.8% and 86.3% of the samples, respectively. Finally, there is strong evidence of nonnormal errors: the Shapiro–Wilk and Jarque–Bera tests of normality on residuals have p-values of 0.0015 and 0.0012, respectively. As a result, the nonrobust confidence intervals based on normality may also exhibit distortion. If one drops the normality assumption but maintains independence, the SR confidence interval is the only one with exact coverage. Then one cannot exclude even at the 10% level that the open container law has no effect on traffic fatalities.

#### 5.2 Project STAR

Finally, we apply the SR test to the well-known dataset of the Project STAR experiment (Achilles et al. (2008)). Imbens and Rubin (2015, Chapter 9) provide a detailed analysis of the data using several stratified randomization-based inference methods. We follow their regression analysis of stratified randomized experiments (Chapter 9.6) and focus on schools with at least two regular classes and two small classes ignoring classes with teacher's aides. In the specifications considered below, there are at most 25 such schools

that define the strata. The majority of schools have exactly 4 classes, and only a few have 5 or more classes.

The regression model considered by Imbens and Rubin (2015) is as follows:

$$y_i = X_i \beta + \sum_{s=1}^S Z_i^s \gamma_s + u_i, \quad i = 1, \dots, n,$$

where the treatment variable  $X_i$  is the indicator for small classes, and the nuisance regressors  $Z_i^s = 1$  ( $i \in s$ ), s = 1, ..., S, are the school (strata) indicators, and the outcome variable is the class-level (teacher-level) average math test scores for kindergarten children. We consider the class-level average reading test scores in addition to the math scores, and Grade 1 and Grade 2 as well. As pointed out by Imbens and Rubin (2015), restricting the analysis to class-level data avoids a possible violation of the no-interference part of the Stable Unit Treatment Assumption (SUTVA).

We deviate in a minor way from Imbens and Rubin's (2015) analysis by not standardizing the outcome variables to have mean 0 and standard deviation 1, because doing so introduces a slight dependence in the observations although the exchangeability of  $u^s$ , s = 1, ..., S, would still be preserved. The results for standardized test scores are nevertheless similar; see Table C.1 in Appendix C.<sup>16</sup> The tests implemented are the same as those in Table 3, except that we include the HC0 confidence interval, denoted as Robust HC0 (IR),<sup>17</sup> but do not include the projection-based test PR. The latter is computationally prohibitive in the current application, as there are at least 15 regression coefficients not under the test. We invert the tests of  $\beta = \beta_0$  for  $\beta_0 \in \{-40, -39.99, ..., 39.99, 40\}$ using N' = 99,999 for each point.

The 95% confidence intervals are reported in Table 4. The number of possible permutations is at least  $|S_n| = 9.47 \times 10^{24}$  and S/n is at most 25/109 = 0.23 in the specifications. As a general pattern, we can notice that the CP confidence intervals include all the tested points in all of the specifications and the robust HC3 confidence intervals are the second widest, while the HC0 and PC confidence intervals are the shortest. The SR confidence intervals, though wider than the HC0 and PC confidence intervals, are comparable with the nonrobust confidence intervals and always shorter than the HC3 confidence intervals.

The baseline results for the math test scores of kindergarten children analyzed by Imbens and Rubin (2015) are noteworthy. In this case, there is no evidence of either heteroskedasticity or nonnormality. The Breusch–Pagan test for heteroskedasticity has p-value 0.32, so homoskedasticity assumption is supported at the conventional significance levels. The Jarque–Bera and Shapiro–Wilk tests for the residuals have p-values

<sup>&</sup>lt;sup>16</sup>Also, we were unable to obtain exactly the same sample, and thus the same results, as Imbens and Rubin (2015). There are 66 classes (34 small and 32 regular) and 15 schools (strata) in our sample, as opposed to 68 classes (36 small and 32 regular) and 16 schools in theirs. However, our estimate of  $\beta$  (0.22) and standard error (0.09), calculated following the variance formula in Theorem 9.1 of Imbens and Rubin (2015), are close to theirs (0.24 and 0.10, respectively; see Chapter 9.6.2 of Imbens and Rubin (2015)).

<sup>&</sup>lt;sup>17</sup>The HC0 variance estimate is numerically identical to a sample analog of the variance formula in Theorem 9.1 of Imbens and Rubin (2015).

	Nonstandardized Math Test Scores						
Test Statistic	Kindergarten		Grade 1		Grade 2		
	CI	Length	CI	Length	CI	Length	
SR	[0.20, 21.22]	21.02	[8.84, 23.68]	14.84	[2.37, 20.82]	18.45	
СР	⊇[−40, 40]	$\geq 80$	⊇[−40, 40]	$\geq 80$	⊇[−40, 40]	$\geq 80$	
PC	[1.43, 20]	18.57	[9.76, 22.83]	13.07	[3.40, 19.62]	16.22	
Nonrobust	[-0.16, 21.55]	21.71	[9.07, 23.52]	14.45	[2.41, 20.66]	18.25	
Robust HC3	[-1.16, 22.56]	23.72	[7.99, 24.59]	16.61	[1.24, 21.83]	20.59	
Robust HC0 (IR)	[1.73, 19.67]	17.94	[9.88, 22.70]	12.83	[3.62, 19.46]	15.84	
BP, JB, SW pval	0.32, 0.89, 0.53		0.04, 0.04, 0.15		0.86, 0.02, 0.18		
$n, S,  \mathbb{S}_n $	66, 15, $9.47 \times 10^{24}$		109, 25, 1.68 $ imes 10^{41}$		79, 18, 9.16 $ imes 10^{29}$		

	Nonstandardized Reading Test Scores							
Test Statistic	Kindergarten		Grade 1		Grade 2			
	CI	Length	CI	Length	CI	Length		
SR	[-1.24, 14.53]	15.77	[15.10, 30.91]	15.81	[3.80, 19.68]	15.88		
CP	⊇[−40, 40]	$\geq 80$	⊇[−40, 40]	$\geq 80$	$\supseteq [-40, 40]$	$\geq 80$		
PC	[-0.35, 13.59]	13.94	[16.14, 29.97]	13.83	[4.64, 18.74]	14.10		
Nonrobust	[-1.06, 14.27]	15.32	[15.12, 30.97]	15.86	[3.83, 19.59]	15.76		
Robust HC3	[-2.27, 15.48]	17.75	[14.10, 31.99]	17.89	[2.83, 20.59]	17.76		
Robust HC0 (IR)	[-0.16, 13.38]	13.54	[16.26, 29.83]	13.57	[4.83, 18.58]	13.75		
BP, JB, SW pval	0.23, 0.01, 0.10		0.00, 0.76, 0.93		0.77, 0.00, 0.02			
$n, S,  \mathbb{S}_n $	66, 15, $9.47 \times 10^{24}$		109, 25, $1.68 \times 10^{41}$		79, 18, 9.16 $ imes 10^{29}$			

*Note*: The confidence intervals are obtained by inverting tests. The descriptions of the tests are the same as in Table 3. The SR and PC tests use 99,999 permutations. Robust HC0 (IR) is a confidence interval based on the HC0 variance estimate, calculated following the population variance in Theorem 9.1 of Imbens and Rubin (2015). BP, JB, and SW pval denote the p-values of Breusch–Pagan homoskedasticity test, and Jarque–Bera and Shapiro–Wilk normality tests, respectively.

0.89 and 0.53, respectively, pointing toward Gaussian errors. As such, the tests with finite sample validity, that is, the nonrobust and SR tests, should be more reliable. And in fact, they turn out to be very similar: if anything, the nonrobust confidence interval is slightly longer. It also includes 0, contrary to the SR confidence interval. The HC0 and PC confidence intervals also show a significant treatment effect.

For reading scores in kindergarten, all test results suggest that the class-size reduction has no significant effect, in contrast with the results for math test scores. But class size reduction does seem to have an effect on both test scores in Grade 1 and Grade 2: all tests suggest significant treatment effects. As in the first application, the Breusch–Pagan and normality tests point to homoskedasticity and nonnormality of the error terms in Grade 2, in which case the SR test could be the most reliable.

Inasmuch as the permutation tests should be more reliable than the nonpermutation tests in experimental datasets such as the current one, and the analysis using teacher-level samples guards effectively against a possible spillover in the students' performance, the results suggest that the class-size reduction has a small but significant effect on the math test scores for kindergarten children, and a bigger effect on the math and reading test scores for Grade 1 and Grade 2 students but no effect on the reading test scores for kindergarten children at teacher-level.

#### 6. CONCLUSION

We develop a new permutation test for subvector inference in linear regressions. The test has exact size in finite samples if the error terms  $u_i$  are independent of the regressors of interest  $X_i$ , conditional on other regressors  $Z_i$ . If independence fails but  $Cov(X_i, u_i|Z_i) = 0$ , the test remains asymptotically valid with power against local alternatives under some conditions. The main one is that the number *S* of distinct rows of  $(Z_1, \ldots, Z_n)'$  is negligible compared to the sample size *n*. Monte Carlo simulations suggest that the test has good power compared to other tests when, indeed,  $n^{-1}S$  is small, and that it exhibits limited distortion without conditional independence. The two applications confirm that in some realistic designs, the test is informative and can thus be an appealing alternative to existing methods.

A few questions are left for future research. First, some simulations we conducted (not reported above) suggest that the condition  $n^{-1}S \rightarrow 0$  could be replaced by the weaker condition that the effective sample size n - S tends to infinity. Second, while we show that the test is asymptotically valid if  $Cov(X_i, u_i|Z_i) = 0$ , we do not establish finite sample guarantees in this setup.<sup>18</sup> Finally, constructing a permutation test for subvectors that is both exact under independence and asymptotically heteroskedasticity-robust for any design remains an important challenge.

#### Appendix A: Proofs

#### A.1 Notation and abbreviations

Hereafter, we let 1 denote the  $n \times 1$  vector of ones, and  $\mathbf{1}_s$  denote the  $n_s \times 1$  vector of ones. Otherwise, for any matrix A with n rows, the submatrix corresponding to stratum s is denoted by  $A^s$ . Let  $\stackrel{d}{=}$  denotes equality in distribution. We recall that  $P^{\pi}$  denotes the probability measure of  $\pi \sim \mathcal{U}(\mathbb{S}_n)$ , conditional on the data.  $\mathbb{E}_{\pi}[\cdot]$  and  $\operatorname{Var}_{\pi}[\cdot]$  then denote the expectation and variance operators corresponding to  $P^{\pi}$ .  $\Phi(\cdot)$  denotes the cumulative distribution function of a standard real normal distribution.  $O_{a.s.}(\cdot)$  and  $o_{a.s.}(\cdot)$  mean  $O(\cdot)$  and  $o(\cdot)$  almost surely.

We write " $T_n^{\pi} \xrightarrow{d} T$  in probability" if a permutation statistic  $T_n^{\pi} \in \mathbb{R}^m$  converges in distribution to a random variable T on a set with probability approaching to 1, that is,  $P^{\pi}[T_n^{\pi} \le x] \xrightarrow{p} P[T \le x]$  as  $n \to \infty$  for every x at which  $x \mapsto P[T \le x]$  is continuous. For any matrix V (possibly a vector), we let ||V|| denote its Frobenius norm. We write " $U_n - V_n \xrightarrow{p} 0$  in probability," if two random sequences  $U_n$  and  $V_n$  satisfy  $P^{\pi}[||U_n - V_n|| > \epsilon] \xrightarrow{p} 0$  as  $n \to \infty$  for any  $\epsilon > 0$ .

<sup>&</sup>lt;sup>18</sup> See Theorem 2 in Toulis (2022) for an example of such guarantees. Note however that his result is obtained under conditions for which our test is actually exact.

Throughout the Appendix, we index all quantities in the main text that implicitly depend on *n* by *n* (and thus replace, e.g.,  $u_i$ , *S*, *S*, and  $b_i^s$  by  $u_{ni}$ ,  $S_n$ ,  $S_n$ , and  $b_{ni}^s$ , respectively). Also, in the proofs of Theorems 3 and 6,  $E[A_{ni}^s]$  will be used as a shortcut for  $E[A_{ni}|Z_{ni} = z_{ns}]$ , for any random variable  $A_{ni}$ .

We will use the following stratum level notation in accordance with (2.2):

$$y^{s} = [y_{n1}^{s}, \dots, y_{nn_{s}}^{s}]', \qquad X^{s} = [X_{n1}^{s}, \dots, X_{nn_{s}}^{s}]', \qquad u^{s} = [u_{n1}^{s}, \dots, u_{nn_{s}}^{s}]',$$
  

$$\tilde{X} \equiv [\tilde{X}^{1}, \dots, \tilde{X}^{S_{n}}]', \qquad \tilde{X}^{s} \equiv M_{1_{s}}X^{s} = [\tilde{X}_{n1}, \dots, \tilde{X}_{nn_{s}}]',$$
  

$$\tilde{X}_{ni}^{s} \equiv X_{ni}^{s} - \bar{X}^{s}, \qquad \bar{X}^{s} \equiv n_{s}^{-1}\sum_{i=1}^{n_{s}}X_{ni}^{s},$$
  

$$\tilde{u} = [\tilde{u}^{1'}, \dots, \tilde{u}^{S_{n'}}]' = [\tilde{u}_{n1}, \dots, \tilde{u}_{nn}]', \qquad \tilde{u}^{s} \equiv M_{1_{s}}u^{s} = [\tilde{u}_{n1}^{s}, \dots, \tilde{u}_{nn_{s}}^{s}]',$$
  

$$\tilde{u}_{ni}^{s} = u_{ni}^{s} - \bar{u}^{s}, \qquad \bar{u}^{s} \equiv n_{s}^{-1}\sum_{i=1}^{n_{s}}u_{ni}^{s}, \qquad v^{s} = X^{s}(\beta - \beta_{0}) + u^{s} = [v_{n1}^{s}, \dots, v_{nn_{s}}^{s}]',$$
  

$$\tilde{v} = [\tilde{v}^{1'}, \dots, \tilde{v}^{S_{n'}}]' = [\tilde{v}_{n1}, \dots, \tilde{v}_{nn}]', \qquad \tilde{v}^{s} \equiv M_{1_{s}}v^{s} = [\tilde{v}_{n1}^{s}, \dots, \tilde{v}_{nn_{s}}^{s}]',$$
  

$$\tilde{v}_{ni}^{s} = v_{ni}^{s} - \bar{v}^{s}, \qquad \bar{v}^{s} \equiv n_{s}^{-1}\sum_{i=1}^{n_{s}}v_{ni}^{s}.$$

Finally, we use the abbreviations SLLN for the strong law of large of numbers, WLLN for the weak law of large numbers, CLT for the central limit theorem, CMT for the continuous mapping theorem, and LHS and RHS for left-hand side and right-hand side, respectively.

#### A.2 Theorem 1

We reason conditional on  $(W, N, \pi_1, \ldots, \pi_N)$  hereafter and let, without loss of generality,  $\pi_1 = \text{Id}$ . For any  $\boldsymbol{w} = (w^1, \ldots, w^N)$ , let  $w^{(1)} < \cdots < w^{(N)}$  be the corresponding ordered vector,  $N^+(\boldsymbol{w}) = |\{i \in \{1, \ldots, N\} : w^{(i)} > w^{(q)}\}|$  and  $N^0(\boldsymbol{w}) = |\{i \in \{1, \ldots, N\} : w^{(i)} = w^{(q)}\}|$ . Let us also define  $\widetilde{\phi}_{\alpha}(t, w^1, \ldots, w^N) = 1$  if  $t > w^{(q)}$ ,  $(N\alpha - N^+(\boldsymbol{w}))/N^0(\boldsymbol{w})$  if  $t = w^{(q)}$  and 0 otherwise. Then

$$\phi_{\alpha} = \widetilde{\phi}_{\alpha}(\mathcal{W}^{\pi_1}, \mathcal{W}^{\pi_1}, \dots, \mathcal{W}^{\pi_N}).$$

Now, we already showed in the text that  $\mathcal{W}^{\pi} = g(W, u_{\pi})$  for all  $\pi \in \mathbb{S}_n$ . By Assumption 1(a) and (b), the variables  $(u_{\pi_1}, \ldots, u_{\pi_N})$  are exchangeable. Therefore,  $(\mathcal{W}^{\pi_1}, \ldots, \mathcal{W}^{\pi_N})$  are also exchangeable. As a result, because  $\tilde{\phi}_{\alpha}$  is symmetric in its last *N* arguments, we have, for all  $k \geq 1$ ,

$$\phi_{\alpha} \stackrel{d}{=} \widetilde{\phi}_{\alpha} \big( \mathcal{W}^{\pi_k}, \mathcal{W}^{\pi_1}, \dots, \mathcal{W}^{\pi_N} \big).$$

#### 52 D'Haultfœuille and Tuvaandorj

Therefore,

$$E[\phi_{\alpha} | W, N, \pi_{1}, \dots, \pi_{N}] = \frac{1}{N} \sum_{k=1}^{N} E[\widetilde{\phi}_{\alpha}(\mathcal{W}^{\pi_{k}}, \mathcal{W}^{\pi_{1}}, \dots, \mathcal{W}^{\pi_{N}}) | W, N, \pi_{1}, \dots, \pi_{N}]$$
$$= \frac{1}{N} E\left[\sum_{k=1}^{N} \widetilde{\phi}_{\alpha}(\mathcal{W}^{\pi_{k}}, \mathcal{W}^{\pi_{1}}, \dots, \mathcal{W}^{\pi_{N}}) | W, N, \pi_{1}, \dots, \pi_{N}\right]$$
$$= \frac{1}{N} E\left[N^{+} + \frac{N\alpha - N^{+}}{N^{0}}N^{0} | W, N, \pi_{1}, \dots, \pi_{N}\right]$$
$$= \alpha.$$

#### A.3 Lemma 2

Because the support of  $Z_{ni} = (Z_{n1i}, ..., Z_{npi})'$  is a subset of  $\mathbb{N}^p$ , we have

$$S_n \le \prod_{j=1}^p \max_{i=1,\dots,n} Z_{nji}$$

As a result,

$$\frac{S_n}{n} \le \prod_{j=1}^p \left(\frac{\max_{i=1,\dots,n} Z_{nji}}{n^{1/p}}\right).$$
 (A.1)

Now, by Lemma 11 applied to  $|Z_{nji}|^{p/2}$ , we have  $n^{-1/2} \max_{i=1,...,n} |Z_{nji}|^{p/2} \xrightarrow{\text{a.s.}} 0$ . As a result,  $\max_{i=1,...,n} |Z_{nji}|/n^{1/p} \xrightarrow{\text{a.s.}} 0$ . The result follows in view of (A.1).

#### A.4 Theorem 3

Remark that  $\mathcal{W}^{\pi} = (n^{-1/2} \tilde{X}' \tilde{v}_{\pi})' (\widehat{V}^{\pi})^{-1} (n^{-1/2} \tilde{X}' \tilde{v}_{\pi})$ , where

$$\hat{V}^{\pi} \equiv n^{-1} \sum_{s=1}^{S_n} \sum_{i=1}^{n_s} \tilde{X}^s_{ni} \tilde{X}^{s'}_{ni} \tilde{v}^{s2}_{n\pi(i)}.$$

Moreover,  $n^{-1/2} \tilde{X}' \tilde{v}_{\pi} = n^{-1/2} \sum_{s \in \mathcal{I}_n} \tilde{X}^{s'} \tilde{v}^s_{\pi} + n^{-1/2} \sum_{s \in \mathcal{J}_n} \tilde{X}^{s'} \tilde{v}^s_{\pi}$ . We prove the result in four steps.

First, we show the conditional asymptotic normality of  $n^{-1/2} \sum_{s \in \mathcal{I}_n} \tilde{X}^{s'} \tilde{v}^s_{\pi}$ , suitably normalized, assuming  $\liminf_{n\to\infty} |\mathcal{I}_n| \ge 1$  a.s. The case  $\liminf_{n\to\infty} |\mathcal{I}_n| = 0$  is treated in the final step.

Second, we prove the same result on  $n^{-1/2} \sum_{s \in \mathcal{J}_n} \tilde{X}^{s'} \tilde{v}^s_{\pi}$  when  $|\mathcal{J}_n| \xrightarrow{\text{a.s.}} \infty$ . The cases  $\limsup_{n \to \infty} |\mathcal{J}_n| = \infty$  but  $\liminf_{n \to \infty} |\mathcal{J}_n| < \infty$ , and  $\limsup_{n \to \infty} |\mathcal{J}_n| < \infty$  are treated in the final step.

Third, we prove the convergence of  $\hat{V}^{\pi}$ , in a sense that will be clarified below. Finally, we prove the conditional convergence in distribution of  $\mathcal{W}^{\pi}$ . Note that due to the demeaning within each stratum, the strata of size 1 are discarded. So hereafter, we assume without loss of generality that for all  $s \in \{1, ..., S_n\}$ ,  $n_s \ge 2$ .

Step 1: Conditional asymptotic normality of  $n^{-1/2} \sum_{s \in \mathcal{I}_n} \tilde{X}^{s'} \tilde{v}^s_{\pi}$  when  $\liminf_{n \to \infty} |\mathcal{I}_n| \ge 1$ a.s. Assuming  $\liminf_{n \to \infty} |\mathcal{I}_n| \ge 1$  a.s., we prove hereafter that

$$n^{-1/2} \tilde{V}_{n\mathcal{I}}^{-1/2} \sum_{s \in \mathcal{I}_n} \sum_{i=1}^{n_s} \tilde{X}_{ni}^s \tilde{v}_{n\pi(i)}^s \stackrel{d}{\longrightarrow} \mathcal{N}(0, I_k) \quad \text{in probability,}$$
(A.2)

where

$$\tilde{V}_{n\mathcal{I}} \equiv n^{-1} \sum_{s \in \mathcal{I}_n} \frac{1}{n_s - 1} \sum_{i=1}^{n_s} \tilde{X}_{ni}^s \tilde{X}_{ni}^{s\prime} \left( \sum_{i=1}^{n_s} \tilde{v}_{ni}^{s2} \right).$$
(A.3)

We have

$$\tilde{V}_{n\mathcal{I}} = n^{-1} \sum_{s \in \mathcal{J}_n} \left( \sum_{i=1}^{n_s} \tilde{X}_{ni}^s \tilde{X}_{ni}^{s\prime} \right) \left( n_s^{-1} \sum_{i=1}^{n_s} \tilde{v}_{ni}^{s2} \right) + n^{-1} \sum_{s \in \mathcal{J}_n} \frac{1}{n_s - 1} \left( \sum_{i=1}^{n_s} \tilde{X}_{ni}^s \tilde{X}_{ni}^{s\prime} \right) \left( n_s^{-1} \sum_{i=1}^{n_s} \tilde{v}_{ni}^{s2} \right).$$
(A.4)

Since  $2(n_s - 1) \ge n_s$ , by the Cauchy–Schwarz inequality and the fact that by Assumption 2(e),  $n^{-1}|\mathcal{I}_n| \xrightarrow{\text{a.s.}} 0$ ,

$$\mathbb{E}\left[\left\|n^{-1}\sum_{s\in\mathcal{I}_{n}}\frac{1}{n_{s}-1}\left(\sum_{i=1}^{n_{s}}\tilde{X}_{ni}^{s}\tilde{X}_{ni}^{s\prime}\right)\left(n_{s}^{-1}\sum_{i=1}^{n_{s}}\tilde{v}_{ni}^{s2}\right)\right\|\right] \\
 \leq 2n^{-1}\sum_{s\in\mathcal{I}_{n}}\mathbb{E}\left[\left(n_{s}^{-1}\sum_{i=1}^{n_{s}}\left\|\tilde{X}_{ni}^{s}\right\|^{2}\right)\left(n_{s}^{-1}\sum_{i=1}^{n_{s}}\tilde{v}_{ni}^{s2}\right)\right] \\
 \stackrel{a.s.}{\longrightarrow} 0.$$
(A.5)

By Markov's inequality, the second term in (A.4) is  $o_p(1)$ . We establish in (A.50) in Step 3 below that

$$n^{-1}\sum_{s\in\mathcal{I}_n}\left(\sum_{i=1}^{n_s}\tilde{X}_{ni}^s\tilde{X}_{ni}^{s\prime}\right)\left(n_s^{-1}\sum_{i=1}^{n_s}\tilde{v}_{ni}^{s2}\right)-V_{n\mathcal{I}}^*\stackrel{p}{\longrightarrow}0,$$

where

$$V_{n\mathcal{I}}^{*} \equiv n^{-1} \sum_{s \in \mathcal{I}_{n}} n_{s} Q_{n}^{s} \left( n_{s}^{-1} \sum_{i=1}^{n_{s}} \mathbf{E}[v_{ni}^{s2}] \right).$$
(A.6)

Therefore,

$$\tilde{V}_{n\mathcal{I}} - V_{n\mathcal{I}}^* \stackrel{p}{\longrightarrow} 0. \tag{A.7}$$

Since  $V_{n\mathcal{I}}^* = n^{-1} \sum_{s \in \mathcal{I}_n} n_s Q_n^s (n_s^{-1} \sum_{i=1}^{n_s} \mathbb{E}[u_{ni}^{s2}] + n_s^{-1} \sum_{i=1}^{n_s} \mathbb{E}[(X_{ni}^{s\prime}(\beta - \beta_0))^2])$  by Assumption 2(b), for *n* large, we have

$$\lambda_{\min}(V_{n\mathcal{I}}^*) \ge \lambda_{\min}(V_{n\mathcal{I}}) + \lambda_{\min}\left(n^{-1}\sum_{s\in\mathcal{I}_n} n_s Q_n^s n_s^{-1} \sum_{i=1}^{n_s} \mathrm{E}\left[\left(X_{ni}^{s\prime}(\beta-\beta_0)\right)^2\right]\right) > \lambda.$$
(A.8)

Hence, with probability approaching one,  $\lambda_{\min}(\tilde{V}_{n\mathcal{I}}) > \lambda > 0$ . As a result,  $\tilde{V}_{n\mathcal{I}}^{-1/2}$  is well-defined. By the Cramér–Wold device, it suffices to show that for  $\tau \in \mathbb{R}^k \setminus \{0_{k \times 1}\}$  fixed

$$\frac{n^{-1/2}\boldsymbol{\tau}'\tilde{V}_{n\mathcal{I}}^{-1/2}\sum_{s\in\mathcal{I}_n}\sum_{i=1}^{n_s}\tilde{X}_{ni}^s\tilde{v}_{n\pi(i)}^s}{\left(1-n^{-1}\right)^{1/2}\left(\boldsymbol{\tau}'\boldsymbol{\tau}\right)^{1/2}} \stackrel{d}{\longrightarrow} \mathcal{N}(0,1) \quad \text{in probability.}$$
(A.9)

We verify the conditions of Lemma 4 with  $b_{ni}^s = n^{-1/2} \tau' \tilde{V}_{n\mathcal{I}}^{-1/2} \tilde{X}_{ni}^s$ ,  $c_{ni}^s = \tilde{v}_{ni}^s$ , and  $S_n = |\mathcal{I}_n|$ . Condition (a) holds because  $\sum_{i=1}^{n_s} \tilde{X}_{ni}^s = 0$  and  $\sum_{i=1}^{n_s} \tilde{v}_{ni}^s = 0$  for each *s*. Furthermore,

$$\begin{split} \sigma_n^2 &= \sum_{s \in \mathcal{I}_n} \frac{1}{n_s - 1} \left( \sum_{i=1}^{n_s} b_{ni}^{s2} \right) \left( \sum_{i=1}^{n_s} c_{ni}^{s2} \right) \\ &= \sum_{s \in \mathcal{I}_n} \frac{1}{n_s - 1} \sum_{i=1}^{n_s} (n^{-1/2} \tau' \tilde{V}_{n\mathcal{I}}^{-1/2} \tilde{X}_{ni}^s)^2 \left( \sum_{i=1}^{n_s} \tilde{v}_{ni}^{s2} \right) \\ &= \tau' \tilde{V}_{n\mathcal{I}}^{-1/2} n^{-1} \sum_{s \in \mathcal{I}_n} \frac{1}{n_s - 1} \sum_{i=1}^{n_s} \tilde{X}_{ni}^s \tilde{X}_{ni}^{s\prime} \left( \sum_{i=1}^{n_s} \tilde{v}_{ni}^{s2} \right) \tilde{V}_{n\mathcal{I}}^{-1/2} \tau \\ &= \tau' \tau \\ &> 0, \end{split}$$

where the last equality is by the definition of  $\tilde{V}_{n\mathcal{I}}$  in (A.3). Thus, Condition (b) holds. By Hölder's, Jensen's, and  $c_r$ -inequalities,

$$\left( n_s^{-1} \sum_{i=1}^{n_s} |\tilde{v}_{ni}^s|^3 \right)^{4/3} \le n_s^{-1} \sum_{i=1}^{n_s} \tilde{v}_{ni}^{s4}$$

$$\le 16n_s^{-1} \sum_{i=1}^{n_s} v_{ni}^{s4}$$

$$\le 16n_s^{-1} \sum_{i=1}^{n_s} 2^3 (\|X_{ni}^s\|^4 \|\beta - \beta_0\|^4 + u_{ni}^{s4})$$

Hence,  $E[(n_s^{-1}\sum_{i=1}^{n_s} |\tilde{v}_{ni}^s|^3)^{4/3}] < C_1$  for some constant  $C_1$  and  $n_s^{-1}\sum_{i=1}^{n_s} |\tilde{v}_{ni}^s|^3$ ,  $s = 1, ..., |\mathcal{I}_n|$ , are uniformly integrable. By Theorem 9.7 of Hansen (2022b),

$$|\mathcal{I}_n|^{-1} \max_{s \in \mathcal{I}_n} n_s^{-1} \sum_{i=1}^{n_s} |\tilde{v}_{ni}^s|^3 \xrightarrow{p} 0.$$
(A.10)

Furthermore, by Jensen's inequality,

$$n^{-1} \sum_{s \in \mathcal{I}_n} \sum_{i=1}^{n_s} \|\tilde{X}_{ni}^s\|^3 \le 8n^{-1} \sum_{s \in \mathcal{I}_n} \sum_{i=1}^{n_s} \|X_{ni}^s\|^3$$
$$= 8n^{-1} \sum_{i=1}^n \|X_{ni}\|^3$$
$$= O_p(1), \qquad (A.11)$$

where the last equality is by the WLLN. Similarly,

$$|\mathcal{I}_n|^{-1} \max_{s \in \mathcal{I}_n} \left( n_s^{-1} \sum_{i=1}^{n_s} \tilde{v}_{ni}^{s4} \right) \stackrel{p}{\longrightarrow} 0, \tag{A.12}$$

$$n^{-1} \sum_{s \in \mathcal{I}_n} \sum_{i=1}^{n_s} \|\tilde{X}_{ni}^s\|^4 = O_p(1).$$
(A.13)

Condition (c) holds because

$$\begin{split} &\sum_{s\in\mathcal{I}_{n}} \left( n_{s}^{-1} \sum_{i=1}^{n_{s}} |b_{ni}^{s}|^{3} \right) \left( n_{s}^{-1} \sum_{i=1}^{n_{s}} |c_{ni}^{s}|^{3} \right) \\ &= \sum_{s\in\mathcal{I}_{n}} n_{s}^{-1} \sum_{i=1}^{n_{s}} |n^{-1/2} \tau' \tilde{V}_{n\mathcal{I}}^{-1/2} \tilde{X}_{ni}^{s}|^{3} \sum_{i=1}^{n_{s}} |\tilde{v}_{ni}^{s}|^{3} \\ &\leq \left\| \tau' \tilde{V}_{n\mathcal{I}}^{-1/2} \right\|^{3} n^{-1} \sum_{s\in\mathcal{I}_{n}} \sum_{i=1}^{n_{s}} \left\| \tilde{X}_{ni}^{s} \right\|^{3} n^{-1/2} \max_{s\in\mathcal{I}_{n}} n_{s}^{-1} \sum_{i=1}^{n_{s}} |\tilde{v}_{ni}^{s}|^{3} \\ &\leq \left( \lambda_{\min}(\tilde{V}_{n\mathcal{I}}) \right)^{-3/2} \| \tau \|^{3} n^{-1} \sum_{i=1}^{n} \| \tilde{X}_{ni} \|^{3} n^{-1/2} |\mathcal{I}_{n}| |\mathcal{I}_{n}|^{-1} \max_{s\in\mathcal{I}_{n}} n_{s}^{-1} \sum_{i=1}^{n_{s}} |\tilde{v}_{ni}^{s}|^{3} \\ &\stackrel{P}{\longrightarrow} 0, \end{split}$$

where the convergence holds by the CMT, the fact that  $\lambda_{\min}(\tilde{V}_{n\mathcal{I}}) - \lambda_{\min}(V_{n\mathcal{I}}) \xrightarrow{p} 0$ ,  $\lambda_{\min}(V_{n\mathcal{I}}) > \lambda > 0$ , (A.10), (A.11), and

$$n^{-1/2}|\mathcal{I}_n| \le n^{-1/2} \frac{n}{\min_{s \in \mathcal{I}_n} n_s} \le \frac{n^{1/2}}{c_n} \le 1.$$
 (A.14)

Then we have

$$n^{-2} \sum_{s \in \mathcal{I}_n} n_s^{-1} \left( \sum_{i=1}^{s} b_{ni}^{s4} \right) \left( \sum_{i=1}^{s} c_{ni}^{s4} \right)$$
$$\leq \| \boldsymbol{\tau}' \tilde{V}_{n\mathcal{I}}^{-1/2} \|^4 \sum_{s \in \mathcal{I}_n} n^{-2} \sum_{i=1}^{n_s} \| \tilde{X}_{ni}^s \|^4 n_s^{-1} \sum_{i=1}^{n_s} \tilde{v}_{ni}^{s4}$$

$$\leq \|\boldsymbol{\tau}\|^{4} \big(\lambda_{\min}(\tilde{V}_{n\mathcal{I}})\big)^{-2} \bigg(n^{-1} \sum_{i=1}^{n} \|\tilde{X}_{ni}\|^{4}\bigg) \big(n^{-1} |\mathcal{I}_{n}|\big) \bigg(|\mathcal{I}_{n}|^{-1} \max_{s \in \mathcal{I}_{n}} n_{s}^{-1} \sum_{i=1}^{n_{s}} \tilde{v}_{ni}^{s4}\bigg)$$
  
$$\stackrel{p}{\longrightarrow} 0.$$

where the first inequality is by the Cauchy–Schwarz inequality, the second inequality is by the inequality  $\|\boldsymbol{\tau}' \tilde{V}_{n\mathcal{I}}^{-1/2}\|^2 \leq \|\boldsymbol{\tau}\|^2 / \lambda_{\min}(\tilde{V}_{n\mathcal{I}})$  followed by taking the maximum over  $s \in \mathcal{I}_n$ , and finally the convergence follows from (A.12) and (A.13). Thus, Condition (d) holds. Hence, Lemma 4 applies and (A.9) holds.

Step 2: Conditional asymptotic normality of  $n^{-1/2} \sum_{s \in \mathcal{J}_n} X^{s'} M_{\mathbf{l}_s} v_{\pi}^s$  when  $|\mathcal{J}_n| \xrightarrow{\text{a.s.}} \infty$ First, rewrite

$$n^{-1/2} \sum_{s \in \mathcal{J}_n} X^{s'} M_{\mathbf{1}_s} v_{\pi}^s = n^{-1/2} \sum_{s \in \mathcal{J}_n} \sum_{i=1}^{n_s} \tilde{X}_{ni}^s \tilde{v}_{n\pi(i)}^s.$$
(A.15)

Let us define  $\tilde{V}_{n\mathcal{J}} \equiv n^{-1} \sum_{s \in \mathcal{J}_n} \operatorname{Var}_{\pi} [\sum_{i=1}^{n_s} \tilde{X}_{ni}^s \tilde{v}_{n\pi(i)}^s]$ . We will show that when  $|\mathcal{J}_n| \xrightarrow{\text{a.s.}} \infty$ ,

$$\tilde{V}_{n\mathcal{J}}^{-1/2} n^{-1/2} \sum_{s \in \mathcal{J}_n} X^{s'} M_{\mathbf{1}_s} v_{\pi}^s \stackrel{d}{\longrightarrow} \mathcal{N}(0, I_k) \quad \text{in probability.}$$
(A.16)

Observe that by Lemma S.3.4 of DiCiccio and Romano (2017),

$$\mathbb{E}_{\pi}\left[\sum_{i=1}^{n_s} \tilde{X}^s_{ni} \tilde{v}^s_{n\pi(i)}\right] = \left(n_s^{-1} \sum_{i=1}^{n_s} \tilde{X}^s_{ni}\right) \left(\sum_{i=1}^{n_s} \tilde{v}^s_{ni}\right) = 0.$$

Conditional on the observables, due to the stratified permutation, the sum in (A.15) consists of mean-zero and independent but not necessarily identically distributed terms. Hence, to show (A.16), we verify the conditions of a multivariate Lindeberg CLT (e.g., Hansen (2022a), Theorem 9.3). These conditions are: for any  $\epsilon > 0$ , as  $n \to \infty$ ,

$$\frac{1}{n\lambda_{\min}(\tilde{V}_{n\mathcal{J}})} \sum_{s\in\mathcal{J}_n} \mathbb{E}_{\pi} \left[ \left\| \sum_{i=1}^{n_s} \tilde{X}_{ni}^s \tilde{v}_{n\pi(i)}^s \right\|^2 \mathbf{1} \left( \left\| \sum_{i=1}^{n_s} \tilde{X}_{ni}^s \tilde{v}_{n\pi(i)}^s \right\|^2 \ge n\epsilon\lambda_{\min}(\tilde{V}_{n\mathcal{J}}) \right) \right]$$
  
$$\xrightarrow{a.s.}{\longrightarrow} \mathbf{0}, \tag{A.17}$$

$$\liminf_{n} \lambda_{\min}(\tilde{V}_{n,\mathcal{J}}) > \lambda \quad \text{a.s.}$$
(A.18)

Actually, we only prove below in-probability versions of these conditions, and then invoke a subsequence argument to conclude. First, let

$$V_{n\mathcal{J}}^{*} \equiv n^{-1} \sum_{s \in \mathcal{J}_{n}} n_{s} Q_{n}^{s} \left( n_{s}^{-1} \sum_{i=1}^{n_{s}} \mathbf{E}[v_{ni}^{s2}] \right).$$
(A.19)

By arguments similar to (A.4), (A.5), and (A.7) (see also (A.50) below),

$$\tilde{V}_{n\mathcal{J}} - V_{n\mathcal{J}}^* \xrightarrow{p} \mathbf{0}. \tag{A.20}$$

By the CMT,  $\lambda_{\min}(\tilde{V}_{n\mathcal{J}}) - \lambda_{\min}(V_{n\mathcal{J}}^*) \xrightarrow{p} 0$ . Since  $0 < \lambda < \lambda_{\min}(V_{n\mathcal{J}})$  by Assumption 2(d), an argument analogous to (A.8) yields  $\lambda_{\min}(V_{n\mathcal{J}}^*) > \lambda$  for *n* large. Hence, with probability approaching one,  $\lambda_{\min}(\tilde{V}_{n\mathcal{J}}) > \lambda > 0$ .

Next, we verify an in-probability version of (A.17). By convexity of  $x \mapsto x^{4+\delta}$ , x > 0, and Jensen's inequality,

$$n_{s}^{-1} \sum_{i=1}^{n_{s}} \|\tilde{X}_{ni}^{s}\|^{4+\delta} \leq 2^{3+\delta} \left( n_{s}^{-1} \sum_{i=1}^{n_{s}} \|X_{ni}^{s}\|^{4+\delta} + \|\bar{X}^{s}\|^{4+\delta} \right)$$
$$\leq 2^{4+\delta} n_{s}^{-1} \sum_{i=1}^{n_{s}} \|X_{ni}^{s}\|^{4+\delta}, \tag{A.21}$$

and similarly,

$$n_{s}^{-1}\sum_{i=1}^{n_{s}}\left|\tilde{v}_{ni}^{s}\right|^{4+\delta} \leq 2^{4+\delta}n_{s}^{-1}\sum_{i=1}^{n_{s}}\left|v_{ni}^{s}\right|^{4+\delta} \leq 2^{4+\delta}n_{s}^{-1}\sum_{i=1}^{n_{s}}2^{3+\delta}\left(\left|u_{ni}^{s}\right|^{4+\delta}+\left|X_{ni}^{s\prime}(\beta-\beta_{0})\right|^{4+\delta}\right).$$
(A.22)

Moreover, since  $n_s \leq c_n$  for all  $s \in \mathcal{J}_n$  and  $\sum_{s \in \mathcal{J}_n} n_s \leq n$ , we have

$$n^{-1-\delta/4} \sum_{s \in \mathcal{J}_n} n_s^{1+\delta/4} \le n^{-1-\delta/4} \left( \max_{s \in \mathcal{J}_n} n_s \right)^{\delta/4} \sum_{s \in \mathcal{J}_n} n_s \le (c_n/n)^{\delta/4} \to 0.$$
(A.23)

Applying Lemma 5 with  $a_i = \tilde{X}_{ni}^s$ ,  $b_i = \tilde{v}_{ni}^s$ ,  $n = n_s$ , and  $r = 2 + \delta/2$ , we obtain

$$n^{-1-\delta/4} \sum_{s \in \mathcal{J}_n} \mathbb{E}_{\pi} \left[ \left\| \sum_{i=1}^{n_s} \tilde{X}_{ni}^s \tilde{v}_{n\pi(i)}^s \right\|^{2+\delta/2} \right]$$

$$\leq M_{2+\delta/2} n^{-1-\delta/4} \sum_{s \in \mathcal{J}_n} n_s^{1+\delta/4} \left( n_s^{-1} \sum_{i=1}^{n_s} \left\| \tilde{X}_{ni}^s \right\|^{2+\delta/2} \right) \left( n_s^{-1} \sum_{i=1}^{n_s} \left\| \tilde{v}_{ni}^s \right\|^{2+\delta/2} \right)$$

$$\leq 0.5 M_{2+\delta/2} n^{-1-\delta/4} \sum_{s \in \mathcal{J}_n} n_s^{1+\delta/4} \left( n_s^{-1} \sum_{i=1}^{n_s} \left\| \tilde{X}_{ni}^s \right\|^{4+\delta} + n_s^{-1} \sum_{i=1}^{n_s} \left\| \tilde{v}_{ni}^s \right\|^{4+\delta} \right)$$

$$\leq 2^{3+\delta} M_{2+\delta/2} n^{-1-\delta/4} \sum_{s \in \mathcal{J}_n} n_s^{1+\delta/4} \left( n_s^{-1} \sum_{i=1}^{n_s} \left\| X_{ni}^s \right\|^{4+\delta} + n_s^{-1} \sum_{i=1}^{n_s} \left\| v_{ni}^s \right\|^{4+\delta} \right)$$

$$= o_p(1), \qquad (A.24)$$

where the second inequality is by the convexity of  $x \mapsto x^2$  and the inequality  $a^2 + b^2 \ge 2ab$ , the third inequality is by (A.21) and (A.22), and the last equality is by Markov's in-

equality and (A.23). Note that

$$\frac{1}{n\lambda_{\min}(\tilde{V}_{n\mathcal{J}})} \sum_{s\in\mathcal{J}_{n}} \mathbf{E}_{\pi} \left[ \frac{\left\| \sum_{i=1}^{n_{s}} \tilde{X}_{ni}^{s} \tilde{v}_{n\pi(i)}^{s} \right\|^{2+\delta/2}}{\left\| \sum_{i=1}^{n_{s}} \tilde{X}_{ni}^{s} \tilde{v}_{n\pi(i)}^{s} \right\|^{\delta/2}} \mathbf{1} \left( \left\| \sum_{i=1}^{n_{s}} \tilde{X}_{ni}^{s} \tilde{v}_{n\pi(i)}^{s} \right\|^{\delta/2} \ge \left( n\epsilon\lambda_{\min}(\tilde{V}_{n\mathcal{J}}) \right)^{\delta/4} \right) \right] \\
\leq \frac{1}{\left( n\lambda_{\min}(\tilde{V}_{n\mathcal{J}}) \right)^{1+\delta/4} \epsilon^{\delta/4}} \sum_{s\in\mathcal{J}_{n}} \mathbf{E}_{\pi} \left[ \left\| \sum_{i=1}^{n_{s}} \tilde{X}_{ni}^{s} \tilde{v}_{n\pi(i)}^{s} \right\|^{2+\delta/2} \right] \\
\xrightarrow{P} \mathbf{0}, \qquad (A.25)$$

where the first inequality is the Lyapunov's inequality, and the convergence is by (A.24).

From (A.20) and (A.25), the convergences in (A.17) and (A.18) hold almost surely along a subsequence  $\{n_l\}$ ; see, for example, Durrett (2010), Theorem 2.3.2. Therefore,

$$\tilde{V}_{n\mathcal{J}}^{-1/2} n_l^{-1/2} \sum_{s \in \mathcal{J}_n} X^{s'} M_{\mathbf{l}_s} v_{\pi}^s = \tilde{V}_{n\mathcal{J}}^{-1/2} n_l^{-1/2} \sum_{s \in \mathcal{J}_n} \sum_{i=1}^{n_s} \tilde{X}_{ni}^s \tilde{v}_{n\pi(i)}^s \stackrel{d}{\longrightarrow} \mathcal{N}(0, I_k) \quad \text{a.s.}$$
(A.26)

Since (A.26) holds for any subsequence of  $\{n_l\}$ , using Durrett (2010), Theorem 2.3.2 in the reverse direction, we obtain (A.16).

Step 3: Consistency of  $\hat{V}^{\pi}$  Let  $V^* \equiv V_{n\mathcal{I}}^* + V_{n\mathcal{J}}^* = n^{-1} \sum_{s=1}^{S_n} n_s Q_n^s (n_s^{-1} \sum_{i=1}^{n_s} \mathbb{E}[v_{ni}^{s2}])$ , where  $V_{n\mathcal{I}}^*$  and  $V_{n\mathcal{J}}^*$  are defined in (A.6) and (A.19). We prove the convergence of  $\hat{V}^{\pi} - (V_{n\mathcal{I}}^* + V_{n\mathcal{J}}^*)$  to 0 in two steps. First, we show  $\mathbb{E}_{\pi}[\hat{V}^{\pi}] - V^* \xrightarrow{p} 0$ . Second, we show  $\hat{V}^{\pi} - \mathbb{E}_{\pi}[\hat{V}^{\pi}] \xrightarrow{p} 0$ . To that end, let  $\mathcal{H}_n \in \{\mathcal{I}_n, \mathcal{J}_n\}$ ,  $\hat{V}_{n\mathcal{H}}^{\pi} \equiv n^{-1} \sum_{s \in \mathcal{H}_n} \sum_{i=1}^{n_s} \tilde{X}_{ni}^s \tilde{X}_{ni}^{si} \tilde{v}_{n\pi(i)}^{s2}$ , and  $V_{n\mathcal{H}}^* = n^{-1} \sum_{s \in \mathcal{H}_n} n_s Q_n^s (n_s^{-1} \sum_{i=1}^{n_s} \mathbb{E}[v_{ni}^{s2}])$ .

Substep 1:  $E_{\pi}[\hat{V}^{\pi}] - V^* \xrightarrow{p} 0$  It suffices to show that  $E_{\pi}[\hat{V}^{\pi}_{n\mathcal{H}}] - V^*_{n\mathcal{H}} \xrightarrow{p} 0$ . By Lemma S.3.4 of DiCiccio and Romano (2017), we have

$$\begin{aligned} \mathbf{E}_{\pi} [\hat{V}_{n\mathcal{H}}^{\pi}] &= \mathbf{E}_{\pi} \left[ n^{-1} \sum_{s \in \mathcal{H}_{n}} \sum_{i=1}^{n_{s}} \tilde{X}_{ni}^{s} \tilde{X}_{ni}^{s'} \tilde{v}_{n\pi(i)}^{s2} \right] \\ &= \sum_{s \in \mathcal{H}_{n}} \frac{n_{s}}{n} \left( n_{s}^{-1} \sum_{i=1}^{n_{s}} \tilde{X}_{ni}^{s} \tilde{X}_{ni}^{s'} \right) \left( n_{s}^{-1} \sum_{i=1}^{n_{s}} \tilde{v}_{ni}^{s2} \right) \\ &= \sum_{s \in \mathcal{H}_{n}} \frac{n_{s}}{n} \left( n_{s}^{-1} \sum_{i=1}^{n_{s}} X_{ni}^{s} X_{ni}^{s'} - \bar{X}^{s} \bar{X}^{s'} \right) \left( n_{s}^{-1} \sum_{i=1}^{n_{s}} v_{ni}^{s2} - \bar{v}^{s2} \right) \end{aligned}$$

Quantitative Economics 15 (2024)

$$= n^{-1} \sum_{s \in \mathcal{H}_n} \left( \sum_{i=1}^{n_s} X_{ni}^s X_{ni}^{s\prime} \right) \left( n_s^{-1} \sum_{i=1}^{n_s} v_{ni}^{s2} \right) - n^{-1} \sum_{s \in \mathcal{H}_n} n_s \bar{X}^s \bar{X}^{s\prime} \left( n_s^{-1} \sum_{i=1}^{n_s} v_{ni}^{s2} \right) - n^{-1} \sum_{s \in \mathcal{H}_n} \sum_{i=1}^{n_s} \tilde{X}_{ni}^s \tilde{X}_{ni}^{s\prime} \bar{v}^{s2}.$$
(A.27)

Consider the first summand in (A.27). We have

$$\begin{split} & \mathsf{E}\bigg[\frac{1}{n}\bigg\|\sum_{s\in\mathcal{H}_{n}}\bigg(\sum_{i=1}^{n_{s}}X_{ni}^{s}X_{ni}^{s'}\bigg)\bigg(n_{s}^{-1}\sum_{i=1}^{n_{s}}v_{ni}^{s'}\bigg) - \sum_{s\in\mathcal{H}_{n}}\bigg(\sum_{i=1}^{n_{s}}\mathsf{E}[X_{ni}^{s}X_{ni}^{s'}]\bigg)\bigg(n_{s}^{-1}\sum_{i=1}^{n_{s}}\mathsf{E}[v_{ni}^{s'}]\bigg)\bigg\|\bigg| \\ & \leq \sum_{s\in\mathcal{H}_{n}}\mathsf{E}\bigg[\bigg\|n^{-1}\sum_{i=1}^{n_{s}}(X_{ni}^{s}X_{ni}^{s'} - \mathsf{E}[X_{ni}^{s}X_{ni}^{s'}])\bigg\|\bigg(n_{s}^{-1}\sum_{i=1}^{n_{s}}v_{ni}^{s'}\bigg)\bigg| \\ & + \sum_{s\in\mathcal{H}_{n}}\bigg(n_{s}^{-1}\sum_{i=1}^{n_{s}}\big\|\mathsf{E}[X_{ni}^{s}X_{ni}^{s'}]\big\|\bigg)\mathsf{E}\bigg[\bigg|n^{-1}\sum_{i=1}^{n_{s}}(v_{ni}^{s^{2}} - \mathsf{E}[v_{ni}^{s'}])\big|\bigg| \bigg| \\ & \leq \sum_{s\in\mathcal{H}_{n}}\bigg\{\frac{1}{n^{2}}\mathsf{E}\bigg[\bigg\|\sum_{i=1}^{n_{s}}(X_{ni}^{s}X_{ni}^{s'} - \mathsf{E}[X_{ni}^{s}X_{ni}^{s'}])\bigg\|^{2}\bigg]\bigg\}^{1/2}\bigg\{\mathsf{E}\bigg[\bigg(n_{s}^{-1}\sum_{i=1}^{n_{s}}v_{ni}^{s'}\bigg)^{2}\bigg]\bigg\}^{1/2} \\ & + \sum_{s\in\mathcal{H}_{n}}\bigg(n_{s}^{-1}\sum_{i=1}^{n_{s}}\mathsf{E}[\big\|X_{ni}^{s}\big\|^{2}\big]\bigg)n^{-1}\bigg\{\mathsf{E}\bigg[\bigg(n^{-1}\sum_{i=1}^{n_{s}}(v_{ni}^{s^{2}} - \mathsf{E}[v_{ni}^{s'}])\bigg)\bigg|^{2}\bigg]\bigg\}^{1/2} \\ & \leq \sum_{s\in\mathcal{H}_{n}}\bigg\{\frac{1}{n^{2}}\sum_{i=1}^{n_{s}}\mathsf{E}[\big\|X_{ni}^{s}X_{ni}^{s'} - \mathsf{E}[X_{ni}^{s}X_{ni}^{s'}]\big\|^{2}\bigg]\bigg\}^{1/2}\bigg\{\mathsf{E}\bigg[n_{s}^{-1}\sum_{i=1}^{n_{s}}v_{ni}^{s^{4}}\bigg]\bigg\}^{1/2} \\ & \leq \sum_{s\in\mathcal{H}_{n}}\bigg\{\frac{1}{n^{2}}\sum_{i=1}^{n_{s}}\mathsf{E}[\big\|X_{ni}^{s}X_{ni}^{s'} - \mathsf{E}[X_{ni}^{s}X_{ni}^{s'}]\big\|^{2}\bigg]\bigg\}^{1/2}\bigg\{\mathsf{E}\bigg[n_{s}^{-1}\sum_{i=1}^{n_{s}}v_{ni}^{s^{4}}\bigg]\bigg\}^{1/2} \\ & + \sum_{s\in\mathcal{H}_{n}}\bigg(n_{s}^{-1}\sum_{i=1}^{n_{s}}\mathsf{E}[\big\|X_{ni}^{s}X_{ni}^{s'} - \mathsf{E}[X_{ni}^{s}X_{ni}^{s'}]\big\|^{2}\bigg]\bigg\}^{1/2}\bigg\{\mathsf{E}\bigg[n_{s}^{-1}\sum_{i=1}^{n_{s}}v_{ni}^{s^{4}}\bigg]\bigg\}^{1/2} \\ & = O_{\mathbf{a}.s.}\bigg(\sum_{s\in\mathcal{H}_{n}}\frac{n_{s}^{1/2}}{n}\bigg) \\ & = O_{\mathbf{a}.s.}\bigg(\sum_{s\in\mathcal{H}_{n}}\frac{n_{s}^{1/2}}{n}\bigg) \end{aligned}$$

The first and second inequalities hold by the triangle and Cauchy–Schwarz inequalities coupled with convexity of the Frobenius norm, respectively. The third inequality follows by independence and Cauchy–Schwarz. The first equality is by Assumption 2(c) and the last by

$$n^{-1} \sum_{s \in \mathcal{H}_n} n_s^{1/2} \le n^{-1} \sum_{s=1}^{S_n} n_s^{1/2} \le n^{-1} S_n^{1/2} \left( \sum_{s=1}^{S_n} n_s \right)^{1/2} = n^{-1/2} S_n^{1/2} = o_{\text{a.s.}}(1).$$
(A.29)

By Markov's inequality and (A.28), we obtain

$$\frac{1}{n} \sum_{s \in \mathcal{H}_n} \left\{ \sum_{i=1}^{n_s} X_{ni}^s X_{ni}^{s\prime} \left( n_s^{-1} \sum_{i=1}^{n_s} v_{ni}^{s2} \right) - \sum_{i=1}^{n_s} \mathbb{E} \left[ X_{ni}^s X_{ni}^{s\prime} \right] \left( n_s^{-1} \sum_{i=1}^{n_s} \mathbb{E} \left[ v_{ni}^{s2} \right] \right) \right\} \stackrel{p}{\longrightarrow} 0.$$
(A.30)

To find the limit of the second summand in (A.27), first note that by the triangle inequality

$$\frac{1}{n} \left\| \sum_{s \in \mathcal{H}_{n}} \left\{ n_{s} \bar{X}^{s} \bar{X}^{s'} \left( n_{s}^{-1} \sum_{i=1}^{n_{s}} v_{ni}^{s2} \right) - n_{s} \operatorname{E}[\bar{X}^{s'}] \operatorname{E}[\bar{X}^{s'}] \left( n_{s}^{-1} \sum_{i=1}^{n_{s}} \operatorname{E}[v_{ni}^{s2}] \right) \right\} \right\| \\
\leq \left\| \sum_{s \in \mathcal{H}_{n}} n^{-1} \left\{ n_{s} \bar{X}^{s} \bar{X}^{s'} - n_{s} \operatorname{E}[\bar{X}^{s}] \operatorname{E}[\bar{X}^{s'}] \right\} \left( n_{s}^{-1} \sum_{i=1}^{n_{s}} v_{ni}^{s2} \right) \right\| \\
+ \left\| \sum_{s \in \mathcal{H}_{n}} n^{-1} n_{s} \operatorname{E}[\bar{X}^{s}] \operatorname{E}[\bar{X}^{s'}] \left( n_{s}^{-1} \sum_{i=1}^{n_{s}} (v_{ni}^{s2} - \operatorname{E}[v_{ni}^{s2}]) \right) \right\| \\
\leq \sum_{s \in \mathcal{H}_{n}} n^{-1} \left\| \left( n_{s}^{-1} \sum_{i=1}^{n_{s}} (X_{ni}^{s} - \operatorname{E}[X_{ni}]) \right) \sum_{i=1}^{n_{s}} X_{ni}^{s'} \left( n_{s}^{-1} \sum_{i=1}^{n_{s}} v_{ni}^{s2} \right) \right\| \\
+ \sum_{s \in \mathcal{H}_{n}} n^{-1} \left\| \sum_{i=1}^{n_{s}} \operatorname{E}[X_{ni}^{s}] \left( n_{s}^{-1} \sum_{i=1}^{n_{s}} (X_{ni}^{s} - \operatorname{E}[X_{ni}])' \right) \left( n_{s}^{-1} \sum_{i=1}^{n_{s}} v_{ni}^{s2} \right) \right\| \\
+ \sum_{s \in \mathcal{H}_{n}} n^{-1} \left\| \left( n_{s}^{-1} \sum_{i=1}^{n_{s}} \operatorname{E}[X_{ni}^{s}] \right) \left( \sum_{i=1}^{n_{s}} \operatorname{E}[X_{ni}^{s'}] \right) \left( n_{s}^{-1} \sum_{i=1}^{n_{s}} (v_{ni}^{s2} - \operatorname{E}[v_{ni}^{s2}]) \right) \right\|. \quad (A.31)$$

We bound each summand in (A.31) in turn. First,

$$\begin{split} &\sum_{s \in \mathcal{H}_{n}} n^{-1} \operatorname{E} \left[ \left\| \sum_{i=1}^{n_{s}} (X_{ni}^{s} - \operatorname{E} [X_{ni}^{s}]) \left( n_{s}^{-1} \sum_{i=1}^{n_{s}} X_{ni}^{s\prime} \right) \left( n_{s}^{-1} \sum_{i=1}^{n_{s}} v_{ni}^{s2} \right) \right\| \right] \\ &\leq n^{-1} \sum_{s \in \mathcal{H}_{n}} \left\{ \operatorname{E} \left[ \left\| \sum_{i=1}^{n_{s}} (X_{ni}^{s} - \operatorname{E} [X_{ni}^{s}]) \left( n_{s}^{-1} \sum_{i=1}^{n_{s}} X_{ni}^{s\prime} \right) \right\|^{2} \right] \right\}^{1/2} \left\{ \operatorname{E} \left[ \left( n_{s}^{-1} \sum_{i=1}^{n_{s}} v_{ni}^{s2} \right)^{2} \right] \right\}^{1/2} \\ &\leq n^{-1} \sum_{s \in \mathcal{H}_{n}} \left\{ \operatorname{E} \left[ \left\| \sum_{i=1}^{n_{s}} (X_{ni}^{s} - \operatorname{E} [X_{ni}^{s}]) \right\|^{4} \right] \right\}^{1/4} \left\{ n_{s}^{-1} \sum_{i=1}^{n_{s}} \operatorname{E} \left[ \left\| X_{ni}^{s} \right\|^{4} \right] \right\}^{1/4} \left\{ n_{s}^{-1} \sum_{i=1}^{n_{s}} \operatorname{E} \left[ v_{ni}^{s4} \right] \right\}^{1/2}, \\ &(A.32) \end{split}$$

where the inequalities follow respectively by the Cauchy–Schwarz and Jensen's inequalities. Let  $X_{ni}^s = [X_{ni1}^s, \ldots, X_{nik}^s]'$ . By the Cauchy–Schwarz inequality again,

$$\mathbb{E}\left[\left\|\sum_{i=1}^{n_{s}} \left(X_{ni}^{s} - \mathbb{E}\left[X_{ni}^{s}\right]\right)\right\|^{4}\right] \le k \sum_{l=1}^{k} \mathbb{E}\left[\left\{\sum_{i=1}^{n_{s}} \left(X_{nil}^{s} - \mathbb{E}\left[X_{nil}^{s}\right]\right)\right\}^{4}\right].$$
 (A.33)

Using independence, the Cauchy–Schwarz inequality and the fact  $\sup_{n,s,i} E[(X_{nil}^s - E[X_{nil}^s])^4] < C_0$  for some constant  $C_0 < \infty$ , for l = 1, ..., k,

$$E\left[\left\{\sum_{i=1}^{n_{s}} (X_{nil}^{s} - E[X_{nil}^{s}])\right\}^{4}\right]$$

$$= \sum_{i=1}^{n_{s}} E\left[\left(X_{nil}^{s} - E[X_{nil}^{s}]\right)^{4}\right] + 3\sum_{i\neq j} E\left[\left(X_{nil}^{s} - E[X_{nil}^{s}]\right)^{2}(X_{njl}^{s} - E[X_{njl}^{s}])^{2}\right]$$

$$\leq \sum_{i=1}^{n_{s}} E\left[\left(X_{nil}^{s} - E[X_{nil}^{s}]\right)^{4}\right] + 3\sum_{i\neq j} \left(E\left[\left(X_{nil}^{s} - E[X_{nil}^{s}]\right)^{4}\right]\right)^{1/2} \left(E\left[\left(X_{njl}^{s} - E[X_{njl}^{s}]\right)^{4}\right]\right)^{1/2}$$

$$= O_{a.s.}(n_{s}^{2}). \qquad (A.34)$$

From (A.33) and (A.34), we obtain

$$\mathbf{E}\left[\left\|\sum_{i=1}^{n_{s}} \left(X_{ni}^{s} - \mathbf{E}[X_{ni}^{s}]\right)\right\|^{4}\right] = O_{\text{a.s.}}\left(n_{s}^{2}\right).$$
(A.35)

Combining this with (A.32) and using Assumption 2(c), we obtain

$$\sum_{s \in \mathcal{H}_n} n^{-1} \mathbf{E} \left[ \left\| \sum_{i=1}^{n_s} (X_{ni}^s - \mathbf{E} [X_{ni}^s]) \left( n_s^{-1} \sum_{i=1}^{n_s} X_{ni}^{s\prime} \right) \left( n_s^{-1} \sum_{i=1}^{n_s} v_{ni}^{s2} \right) \right\| \right] = O_{\mathbf{a}.\mathbf{s}.} \left( n^{-1} \sum_{s \in \mathcal{H}_n} n_s^{1/2} \right)$$
$$= o_{\mathbf{a}.\mathbf{s}.}(1).$$
(A.36)

Similarly, the second summand in (A.31) satisfies

$$\sum_{s \in \mathcal{H}_n} n^{-1} \left\| \sum_{i=1}^{n_s} \mathbf{E}[X_{ni}^s] \left( n_s^{-1} \sum_{i=1}^{n_s} (X_{ni}^s - \mathbf{E}[X_{ni}^s])' \right) \left( n_s^{-1} \sum_{i=1}^{n_s} v_{ni}^{s2} \right) \right\| = o_{\mathbf{a}.\mathbf{s}.}(1).$$
(A.37)

Consider the last summand in (A.31). By the triangle and Cauchy-Schwarz inequalities,

$$\sum_{s \in \mathcal{H}_{n}} n^{-1} \mathbf{E} \left[ \left\| \left( n_{s}^{-1} \sum_{i=1}^{n_{s}} \mathbf{E} [X_{ni}^{s}] \right) \left( \sum_{i=1}^{n_{s}} \mathbf{E} [X_{ni}^{s'}] \right) \left( n_{s}^{-1} \sum_{i=1}^{n_{s}} (v_{ni}^{s2} - \mathbf{E} [v_{ni}^{s2}]) \right) \right\| \right] \\ \leq \sum_{s \in \mathcal{H}_{n}} n^{-1} \left( n_{s}^{-1} \sum_{i=1}^{n_{s}} \mathbf{E} [\left\| X_{ni}^{s} \right\|] \right) \left( \sum_{i=1}^{n_{s}} \mathbf{E} [\left\| X_{ni}^{s} \right\|] \right) \mathbf{E} \left[ \left| n_{s}^{-1} \sum_{i=1}^{n_{s}} (v_{ni}^{s2} - \mathbf{E} [v_{ni}^{s2}]) \right| \right] \\ \leq \sum_{s \in \mathcal{H}_{n}} n^{-1} \left( n_{s}^{-1} \sum_{i=1}^{n_{s}} \mathbf{E} [\left\| X_{ni}^{s} \right\|] \right) \left( n_{s}^{-1} \sum_{i=1}^{n_{s}} \mathbf{E} [\left\| X_{ni}^{s} \right\|] \right) \left\{ \mathbf{E} \left[ \sum_{i=1}^{n_{s}} (v_{ni}^{s2} - \mathbf{E} [v_{ni}^{s2}])^{2} \right] \right\}^{1/2} \\ = O_{\mathbf{a}.\mathbf{s}.} \left( n^{-1} \sum_{s \in \mathcal{H}_{n}} n_{s}^{1/2} \right) \\ = o_{\mathbf{a}.\mathbf{s}.}(1). \tag{A.38}$$

Combining (A.31), (A.36), (A.37), and (A.38),

$$\frac{1}{n} \left\| \sum_{s \in \mathcal{H}_n} \left\{ n_s \bar{X}^s \bar{X}^{s\prime} \left( n_s^{-1} \sum_{i=1}^{n_s} v_{ni}^{s2} \right) - n_s \operatorname{E}[\bar{X}^s] \operatorname{E}[\bar{X}^{s\prime}] \left( n_s^{-1} \sum_{i=1}^{n_s} \operatorname{E}[v_{ni}^{s2}] \right) \right\} \right\| \stackrel{p}{\longrightarrow} 0.$$
(A.39)

Consider the last summand in (A.27). Since  $n_s \ge 1$ ,  $n^{-1} \sum_{s=1}^{S_n} n_s^{-1} \le n^{-1} S_n$ . On the other hand, by convexity of  $x \mapsto x^{-1}$ ,  $S_n^{-1} \sum_{s=1}^{S_n} n_s^{-1} \ge \frac{1}{S_n^{-1} \sum_{s=1}^{S_n} n_s} = n^{-1}S_n$ , so  $n^{-1}S_n \ge n^{-1} \sum_{s=1}^{S_n} n_s^{-1} \ge n^{-2}S_n^2$ . Thus,  $n^{-1}S_n \xrightarrow{a.s.} 0$  is equivalent to

$$n^{-1} \sum_{s=1}^{S_n} n_s^{-1} \xrightarrow{\text{a.s.}} 0.$$
 (A.40)

From Assumption 2(c) and the WLLN for triangular array of random variables (see, e.g., Hansen and Lee (2019, Theorem 1)), we have

$$n^{-1} \sum_{i=1}^{n} \|X_{ni}\|^4 - n^{-1} \sum_{i=1}^{n} \mathbb{E}[\|X_{ni}\|^4] \xrightarrow{p} 0.$$
(A.41)

By the triangle and Jensen's inequalities,

$$n^{-1} \sum_{s=1}^{S_n} \sum_{i=1}^{n_s} \|\tilde{X}_{ni}^s\|^4 \le 8n^{-1} \sum_{s=1}^{S_n} \sum_{i=1}^{n_s} \left( \|X_{ni}^s\|^4 + \left\|n_s^{-1} \sum_{i=1}^{n_s} X_{ni}^s\right\|^4 \right)$$
  
$$\le 8n^{-1} \sum_{s=1}^{S_n} \sum_{i=1}^{n_s} \left( \|X_{ni}^s\|^4 + n_s^{-1} \sum_{i=1}^{n_s} \|X_{ni}\|^4 \right)$$
  
$$\le 16n^{-1} \sum_{s=1}^{S_n} \sum_{i=1}^{n_s} \|X_{ni}^s\|^4$$
  
$$= 16n^{-1} \sum_{i=1}^{n} \|X_{ni}\|^4$$
  
$$= O_p(1).$$
(A.42)

where the last equality is due to (A.41). Moreover,

$$E\left[n^{-1}\sum_{s=1}^{S_n}\sum_{i=1}^{n_s}\bar{v}^{s4}\right] = E\left[n^{-1}\sum_{s=1}^{S_n}n_s\bar{v}^{s4}\right]$$
$$= n^{-1}\sum_{s=1}^{S_n}n_s^{-1}E\left[\left(n_s^{-1}\sum_{i=1}^{n_s}v_{ni}^{s2}\right)^2\right]$$
$$\leq n^{-1}\sum_{s=1}^{S_n}n_s^{-1}E\left[n_s^{-1}\sum_{i=1}^{n_s}v_{ni}^{s4}\right]$$

Quantitative Economics 15 (2024)

$$= O_{\text{a.s.}} \left( n^{-1} \sum_{s=1}^{S_n} n_s^{-1} \right)$$
  
$$\xrightarrow{\text{a.s.}} 0, \qquad (A.43)$$

where the second equality is by independence, the first inequality follows by Jensen's inequality, the second equality holds by Assumption 2(c), and the convergence is by (A.40).

Then, by the triangle and Cauchy-Schwarz inequalities,

$$\left\| n^{-1} \sum_{s \in \mathcal{H}_n} \sum_{i=1}^{n_s} \tilde{X}_{ni}^s \tilde{X}_{ni}^{s\prime} \bar{v}^{s2} \right\| \le n^{-1} \sum_{s=1}^{S_n} \sum_{i=1}^{n_s} \|\tilde{X}_{ni}^s\|^2 \bar{v}^{s2}$$

$$\le \left( n^{-1} \sum_{s=1}^{S_n} \sum_{i=1}^{n_s} \|\tilde{X}_{ni}^s\|^4 \right)^{1/2} \left( n^{-1} \sum_{s=1}^{S_n} \sum_{i=1}^{n_s} \bar{v}^{s4} \right)^{1/2}$$

$$= o_p(1),$$
(A.44)

where we used (A.42), (A.43), and Markov's inequality to obtain (A.44). Therefore, by (A.30), (A.39), (A.44), and Markov's inequality, we obtain

$$\left\| \mathbb{E}_{\pi} \left[ \hat{V}_{n\mathcal{H}}^{\pi} \right] - V_{n\mathcal{H}}^{*} \right\| \xrightarrow{p} 0.$$
(A.45)

Hence,  $\|\mathbf{E}_{\pi}[\hat{V}^{\pi}] - V^*\| \stackrel{p}{\longrightarrow} \mathbf{0}.$ 

Substep 2:  $\hat{V}^{\pi} - \mathbb{E}_{\pi}[\hat{V}^{\pi}] \xrightarrow{p} 0$  We will show that the variance of each element of  $\hat{V}_{n\mathcal{H}}^{\pi} \in {\{\hat{V}_{n\mathcal{I}}^{\pi}, \hat{V}_{n\mathcal{J}}^{\pi}\}}$  converges in probability to 0. Using the fact that the permutations are independent across different strata, that  $n_s > 1$  for all *s* and Lemma S.3.4 of DiCiccio and Romano (2017), we have for  $(j, l) \in {\{1, ..., k\}}^2$ ,

$$\begin{aligned} \operatorname{Var}_{\pi} \left[ n^{-1} \sum_{s \in \mathcal{H}_{n}} \sum_{i=1}^{n_{s}} \tilde{X}_{nij}^{s} \tilde{X}_{nil}^{s} \tilde{v}_{n\pi(i)}^{s2} \right] \\ &= \sum_{s \in \mathcal{H}_{n}} \frac{n_{s}^{2}}{n^{2}} \operatorname{Var}_{\pi} \left[ n_{s}^{-1} \sum_{i=1}^{n} \tilde{X}_{nij}^{s} \tilde{X}_{nil}^{s} \tilde{v}_{n\pi(i)}^{s2} \right] \\ &= \sum_{s \in \mathcal{H}_{n}} \frac{n_{s}^{2}}{n^{2}} \frac{1}{n_{s} - 1} \left( n_{s}^{-1} \sum_{i=1}^{n_{s}} \tilde{X}_{nij}^{s2} \tilde{X}_{nil}^{s2} - \left( n_{s}^{-1} \sum_{i=1}^{n_{s}} \tilde{X}_{nij}^{s} \tilde{X}_{nil}^{s} \right)^{2} \right) \\ &\times \left( n_{s}^{-1} \sum_{i=1}^{n_{s}} \tilde{v}_{ni}^{s4} - \left( n_{s}^{-1} \sum_{i=1}^{n_{s}} \tilde{v}_{ni}^{s2} \right)^{2} \right) \\ &\leq \sum_{s \in \mathcal{H}_{n}} \frac{n_{s}^{2}}{n^{2}} \frac{1}{n_{s} - 1} \left( n_{s}^{-1} \sum_{i=1}^{n_{s}} \tilde{X}_{nij}^{s2} \tilde{X}_{nil}^{s2} \right) \left( n_{s}^{-1} \sum_{i=1}^{n_{s}} \tilde{v}_{ni}^{s4} \right) \end{aligned}$$

$$\leq 2 \sum_{s \in \mathcal{H}_{n}} \frac{n_{s}}{n^{2}} \left( n_{s}^{-1} \sum_{i=1}^{n_{s}} \tilde{X}_{nij}^{s2} \tilde{X}_{nil}^{s2} \right) 16 \left( n_{s}^{-1} \sum_{i=1}^{n_{s}} v_{ni}^{s4} \right)$$
  
$$\leq 32 \sum_{s \in \mathcal{H}_{n}} \frac{n_{s}}{n^{2}} \left( n_{s}^{-1} \sum_{i=1}^{n_{s}} \tilde{X}_{nij}^{s2} \tilde{X}_{nil}^{s2} \right) \max_{1 \leq i \leq n_{s}} v_{ni}^{s4}$$
  
$$\leq 32 \left( n^{-1} \sum_{s \in \mathcal{H}_{n}} \sum_{i=1}^{n_{s}} \tilde{X}_{nij}^{s2} \tilde{X}_{nil}^{s2} \right) \left( n^{-1} \max_{1 \leq i \leq n} v_{ni}^{4} \right), \qquad (A.46)$$

where the second inequality is due to  $n_s^{-1} \sum_{i=1}^{n_s} \tilde{v}_{ni}^{s4} \leq 16n_s^{-1} \sum_{i=1}^{n_s} v_{ni}^{s4}$ , which follows by the triangle and Jensen's inequalities, and  $v_{ni} \equiv X'_{ni}(\beta - \beta_0) + u_{ni}$ . Now, since

$$\sup_{n,i} \mathbb{E}[|v_{ni}|^{4+\delta}] < 2^{3+\delta} (\mathbb{E}[|u_{ni}|^{4+\delta}] + \mathbb{E}[||X_{ni}||^{4+\delta}] ||\beta - \beta_0||^{4+\delta}) < \infty$$

for some  $\delta > 0$ , we have

$$n^{-1} \max_{1 \le i \le n} v_{ni}^4 = o_p(1); \tag{A.47}$$

see, for example, Hansen (2022a), Theorem 9.7. Also,

$$n^{-1} \sum_{s \in \mathcal{H}_n} \sum_{i=1}^{n_s} \tilde{X}_{nij}^{s2} \tilde{X}_{nil}^{s2} \le \left( n^{-1} \sum_{s \in \mathcal{H}_n} \sum_{i=1}^{n_s} \tilde{X}_{nij}^{s4} \right)^{1/2} \left( n^{-1} \sum_{s \in \mathcal{H}_n} \sum_{i=1}^{n_s} \tilde{X}_{nil}^{s4} \right)^{1/2} \\ \le \left( n^{-1} \sum_{i=1}^n \tilde{X}_{nij}^4 \right)^{1/2} \left( n^{-1} \sum_{i=1}^n \tilde{X}_{nil}^4 \right)^{1/2} \\ = O_p(1),$$
(A.48)

where the equality holds by (A.42). Combining (A.46)–(A.48) with the Chebyshev's inequality, we obtain

$$\hat{V}_{n\mathcal{H}}^{\pi} - \mathcal{E}_{\pi} [\hat{V}_{n\mathcal{H}}^{\pi}] \xrightarrow{p} 0$$
 in probability; (A.49)

hence,  $\hat{V}^{\pi} - E_{\pi}[\hat{V}^{\pi}] \stackrel{p}{\longrightarrow} 0$  in probability.

Finally, (A.45) and (A.49) together give

$$n^{-1} \sum_{s \in \mathcal{I}_n} \sum_{i=1}^{n_s} \tilde{X}^{s}_{ni} \tilde{X}^{s'}_{ni} \tilde{v}^{s2}_{n\pi(i)} - V^*_{n\mathcal{I}} \stackrel{p}{\longrightarrow} 0,$$

$$n^{-1} \sum_{s \in \mathcal{J}_n} \sum_{i=1}^{n_s} \tilde{X}^{s}_{ni} \tilde{X}^{s'}_{ni} \tilde{v}^{s2}_{n\pi(i)} - V^*_{n\mathcal{J}} \stackrel{p}{\longrightarrow} 0$$
(A.50)

in probability.

Step 4: Asymptotic distribution of  $\mathcal{W}^{\pi}$ ,  $\pi \sim \mathcal{U}(\mathbb{S}_n)$  From (A.7) and (A.20)  $\tilde{V}_{n\mathcal{I}} + \tilde{V}_{n\mathcal{J}} - (V_{n\mathcal{I}}^* + V_{n\mathcal{J}}^*) \xrightarrow{p} 0$  in probability, so by the CMT  $\lambda_{\min}(\tilde{V}_{n\mathcal{I}} + \tilde{V}_{n\mathcal{J}}) - \lambda_{\min}(V_{n\mathcal{I}}^* + V_{n\mathcal{J}}^*) \xrightarrow{p} 0$ 

in probability. Combining the latter with  $\lambda_{\min}(V_{n\mathcal{I}}^* + V_{n\mathcal{J}}^*) \ge \lambda_{\min}(V_{n\mathcal{I}}^*) + \lambda_{\min}(V_{n\mathcal{J}}^*) > \lambda > 0$ , with probability tending to 1,

$$\lambda_{\min}(\tilde{V}_{n\mathcal{I}} + \tilde{V}_{n\mathcal{J}}) > \lambda.$$
(A.51)

To determine the asymptotic distribution of  $\mathcal{W}^{\pi}$ , we will show that

$$A_n \equiv (\tilde{V}_{n\mathcal{I}} + \tilde{V}_{n\mathcal{J}})^{-1/2} n^{-1/2} \sum_{s=1}^{S_n} X^{s'} M_{\mathbf{l}_s} u_\pi^s \xrightarrow{d} \mathcal{N}(0, I_k) \quad \text{in probability.}$$
(A.52)

We will complete the proof by considering the following four cases:

**Case 1:**  $\liminf_{n \to \infty} |\mathcal{I}_n| \ge 1$  a.s. and  $|\mathcal{J}_n| \xrightarrow{\text{a.s.}} \infty$ , **Case 2:**  $\liminf_{n \to \infty} |\mathcal{I}_n| \ge 1$  a.s. and  $\limsup_{n \to \infty} |\mathcal{J}_n| < \infty$  a.s., **Case 3:**  $\liminf_{n \to \infty} |\mathcal{I}_n| \ge 1$  a.s. and  $\limsup_{n \to \infty} |\mathcal{J}_n| = \infty$  a.s., but  $\liminf_{n \to \infty} |\mathcal{J}_n| < \infty$  a.s., **Case 4:**  $\liminf_{n \to \infty} |\mathcal{I}_n| = 0$  a.s.

*Case 1:*  $\liminf_{n\to\infty} |\mathcal{I}_n| \ge 1$  *a.s. and*  $|\mathcal{J}_n| \xrightarrow{\text{a.s.}} \infty$  Set in Lemma 12,

$$t_{n} = \begin{bmatrix} \tilde{V}_{n\mathcal{I}}^{1/2} (\tilde{V}_{n\mathcal{I}} + \tilde{V}_{n\mathcal{J}})^{-1/2} \\ \tilde{V}_{n\mathcal{J}}^{1/2} (\tilde{V}_{n\mathcal{I}} + \tilde{V}_{n\mathcal{J}})^{-1/2} \end{bmatrix}, \qquad X_{n} = \begin{bmatrix} \tilde{V}_{n\mathcal{I}}^{-1/2} n^{-1/2} \sum_{s \in \mathcal{I}_{n}} X^{s'} M_{\mathbf{l}_{s}} u_{\pi}^{s} \\ \tilde{V}_{n\mathcal{J}}^{-1/2} n^{-1/2} \sum_{s \in \mathcal{J}_{n}} X^{s'} M_{\mathbf{l}_{s}} u_{\pi}^{s} \end{bmatrix}.$$

The two components of  $X_n$  are independent as they belong to different strata. (A.52) then follows from (A.2), (A.16), and Lemma 12.

*Case 2:*  $\liminf_{n\to\infty} |\mathcal{I}_n| \ge 1$  *a.s. and*  $\limsup_{n\to\infty} |\mathcal{J}_n| < \infty$  *a.s.* Since

$$n^{-1} \sum_{s \in \mathcal{J}_n} n_s \le n^{-1/2} |\mathcal{J}_n| \xrightarrow{\text{a.s.}} 0,$$
  
$$\|V_{n\mathcal{J}}^*\| \le n^{-1} \sum_{s \in \mathcal{J}_n} n_s \|Q_n^s\| \left( n_s^{-1} \sum_{i=1}^{n_s} \mathbb{E}[v_{ni}^{s2}] \right)$$
$$= O_{\text{a.s.}} \left( n^{-1} \sum_{s \in \mathcal{J}_n} n_s \right)$$
$$= o_{\text{a.s.}}(1).$$
(A.53)

The latter combined with (A.50) gives  $\|\tilde{V}_{n\mathcal{J}}\| \xrightarrow{p} 0$  in probability. By Chebyshev's inequality, for any  $\epsilon > 0$ ,

$$P^{\pi} \left[ \left\| n^{-1/2} \sum_{s \in \mathcal{J}_n} X^{s'} M_{\mathbf{1}_s} v_{\pi}^s \right\| > \epsilon \right] \le \epsilon^{-2} \| \tilde{V}_{n\mathcal{J}} \|$$

$$\xrightarrow{p} 0. \tag{A.54}$$

Moreover, from the fact that  $\|\tilde{V}_{n\mathcal{J}}\| \xrightarrow{p} 0$  in probability and (A.51),

$$\begin{split} \left\| (\tilde{V}_{n\mathcal{I}} + \tilde{V}_{n\mathcal{J}})^{-1/2} \tilde{V}_{n\mathcal{I}}^{1/2} - I_k \right\| &\leq \left\| (\tilde{V}_{n\mathcal{I}} + \tilde{V}_{n\mathcal{J}})^{-1/2} \right\| \left\| \tilde{V}_{n\mathcal{I}}^{1/2} - (\tilde{V}_{n\mathcal{I}} + \tilde{V}_{n\mathcal{J}})^{1/2} \right\| \\ &\leq k^{1/2} \left\{ \lambda_{\min} (\tilde{V}_{n\mathcal{I}} + \tilde{V}_{n\mathcal{J}}) \right\}^{-1/2} \left\{ \operatorname{tr}(\tilde{V}_{n\mathcal{J}}) \right\}^{1/2} \\ &\xrightarrow{p} 0 \quad \text{in probability,} \end{split}$$
(A.55)

where the second inequality uses the inequality  $||B|| \le k^{1/2} \{\lambda_{\min}((B'B)^{-1})\}^{-1/2}$  for  $k \times k$  invertible matrix *B*, and the Powers–Størmer inequality  $||B^{1/2} - C^{1/2}||^2 \le tr\{((B - C)'(B - C))^{1/2}\}$  for  $k \times k$  positive definite matrices *B* and *C*. By Slutsky's lemma, (A.2), (A.54), and (A.55),

$$A_{n} = (\tilde{V}_{n\mathcal{I}} + \tilde{V}_{n\mathcal{J}})^{-1/2} \tilde{V}_{n\mathcal{I}}^{-1/2} \tilde{V}_{n\mathcal{I}}^{-1/2} n^{-1/2} \sum_{s \in \mathcal{I}} X^{s'} M_{\mathbf{l}_{s}} u_{\pi}^{s} + (\tilde{V}_{n\mathcal{I}} + \tilde{V}_{n\mathcal{J}})^{-1/2} \sum_{s \in \mathcal{J}} X^{s'} M_{\mathbf{l}_{s}} u_{\pi}^{s}$$

$$\stackrel{d}{\longrightarrow} \mathcal{N}(0, I_{k}) \quad \text{in probability.} \tag{A.56}$$

(A.52) follows.

*Case 3:*  $\liminf_{n\to\infty} |\mathcal{I}_n| \ge 1$  *a.s. and*  $\limsup_{n\to\infty} |\mathcal{J}_n| = \infty$  *a.s., but*  $\liminf_{n\to\infty} |\mathcal{J}_n| < \infty$  *a.s.* Take a subsequence  $\{n_l\}$ . If  $|\mathcal{J}_{n_l}|$  is bounded, then (A.54) holds for  $\{n_l\}$ . As shown above, this entails (A.52). If the subsequence  $\{n_l\}$  is not bounded, there exists a further subsequence  $n_l(m)$  for which  $|\mathcal{J}_{n_l(m)}| \xrightarrow{\text{a.s.}} \infty$ . Then, as shown above, (A.52) holds along  $\{n_l(m)\}$ . Finally, fix  $t \in \mathbb{R}^k$  and  $\epsilon > 0$ , and consider

$$b_n \equiv P[|U_n(t)| > \epsilon], \qquad U_n(t) \equiv P^{\pi}[A_n \le t] - \Phi_k(t),$$

where the inequality is understood elementwise. We proved that every subsequence  $\{b_{n_l}\}$  of  $\{b_n\}$  admits a further subsequence  $\{b_{n_l(m)}\}$  tending to 0. Hence,  $b_n$  tends to 0 by Urysohn's subsequence principle. (A.52) follows.

*Case 4:*  $\liminf_{n\to\infty} |\mathcal{I}_n| = 0$  *a.s.* Take any subsequence  $\{n_l\}$ . If  $|\mathcal{I}_{n_l}| = 0$  for all l, then  $\tilde{V}_{n_l\mathcal{I}} = 0$  and  $\tilde{V}_{n_l\mathcal{I}} = \tilde{V}_{n_l\mathcal{I}} + \tilde{V}_{n_l\mathcal{J}}$ . Since  $|\mathcal{J}_n| \xrightarrow{a.s.} \infty$  in this case, (A.52) follows from (A.16). If  $|\mathcal{I}_{n_l}| \neq 0$  for some l, there exists a further subsequence  $n_l(m)$  such that  $|\mathcal{I}_{n_l(m)}| \xrightarrow{a.s.} 0$ . Then, since  $n_l(m)^{-1} \sum_{s \in \mathcal{I}_{n_l(m)}} n_s \leq n_l(m)^{-1} n_l(m) |\mathcal{I}_{n_l(m)}| \xrightarrow{a.s.} 0$ , we obtain, as in (A.53),

$$||V_{n_l(m)\mathcal{I}}^*|| = o_{\text{a.s.}}(1).$$

Proceeding as in the second case above, the analogs of (A.54) and (A.55) hold:

$$\| (\tilde{V}_{n_{l}(m)\mathcal{I}} + \tilde{V}_{n_{l}(m)\mathcal{J}})^{-1/2} \tilde{V}_{n_{l}(m)\mathcal{J}}^{1/2} - I_{k} \| \xrightarrow{p} 0 \text{ in probability,}$$
(A.57)  

$$P^{\pi} \Big[ \left\| n_{l}(m)^{-1/2} \sum_{s \in \mathcal{I}_{n_{l}(m)}} X^{s'} M_{\mathbf{1}_{s}} v_{\pi}^{s} \right\| > \epsilon \Big] \leq \epsilon^{-2} \| \tilde{V}_{n_{l}(m)\mathcal{I}} \|$$
$$\xrightarrow{p} 0.$$
(A.58)

As in (A.56), from Slutsky's lemma, (A.16), (A.57), and (A.58),  $A_{n_l(m)} \xrightarrow{d} \mathcal{N}(0, I_k)$  in probability. (A.52) again follows from Urysohn's subsequence principle.

From (A.51) and the consistency of  $\hat{V}^{\pi}$ , we obtain

$$\begin{split} \| (\tilde{V}_{n\mathcal{I}} + \tilde{V}_{n\mathcal{J}})^{-1/2} \hat{V}^{\pi} (\tilde{V}_{n\mathcal{I}} + \tilde{V}_{n\mathcal{J}})^{-1/2} - I_k \| \\ &= \| (\tilde{V}_{n\mathcal{I}} + \tilde{V}_{n\mathcal{J}})^{-1/2} (\hat{V}^{\pi} - \tilde{V}_{n\mathcal{I}} - \tilde{V}_{n\mathcal{J}}) (\tilde{V}_{n\mathcal{I}} + \tilde{V}_{n\mathcal{J}})^{-1/2} \| \\ &\leq \| (\tilde{V}_{n\mathcal{I}} + \tilde{V}_{n\mathcal{J}})^{-1/2} \|^2 \| \hat{V}^{\pi} - \tilde{V}_{n\mathcal{I}} - \tilde{V}_{n\mathcal{J}} \| \\ &= \operatorname{tr} \{ (\tilde{V}_{n\mathcal{I}} + \tilde{V}_{n\mathcal{J}})^{-1} \} \| \hat{V}^{\pi} - \tilde{V}_{n\mathcal{I}} - \tilde{V}_{n\mathcal{J}} \| \\ &\leq k (\lambda_{\min} (\tilde{V}_{n\mathcal{I}} + \tilde{V}_{n\mathcal{J}}))^{-1} \| \hat{V}^{\pi} - \tilde{V}_{n\mathcal{I}} - \tilde{V}_{n\mathcal{J}} \| \\ &\stackrel{P}{\longrightarrow} 0 \quad \text{in probability.} \end{split}$$

Then, by the CMT,

$$\left\| (\tilde{V}_{n\mathcal{I}} + \tilde{V}_{n\mathcal{J}})^{1/2} (\hat{V}^{\pi})^{-1} (\tilde{V}_{n\mathcal{I}} + \tilde{V}_{n\mathcal{J}})^{1/2} - I_k \right\| \stackrel{p}{\longrightarrow} 0 \quad \text{in probability.}$$
(A.59)

By the CMT (e.g., Hansen (2022a), Theorem 10.5), (A.52), and (A.59) for  $\pi \sim \mathcal{U}(\mathbb{S}_n)$ ,

$$\mathcal{W}^{\pi} \xrightarrow{d} \mathcal{W}_{\infty}^{\pi} \sim \chi_{k}^{2}$$
 in probability.

#### A.5 Lemma 4

The proof is divided into two steps. In Step 1, an exchangeable pair is constructed. In Step 2, the asympttic normality is derived by showing that the moment bounds on Wasserstein distance converges in probability to 0.

Step 1: Exchangeable pair Write  $\pi$  as  $(\pi_1, \ldots, \pi_{S_n})$ . Let  $S^e$  be a r.v. in  $\{1, \ldots, S_n\}$ , with  $P(S^e = s) = p_s \equiv (n_s - 1)/(n - S_n)$  and (I, J) be a uniformly chosen transposition from  $n_{S^e}(n_{S^e} - 1)$  distinct pairs of indices  $(i, j), i, j = 1, \ldots, n_s$  in stratum  $S^e$ . Both  $S^e$  and (I, J) are assumed independent of  $\pi$ . Then let  $\pi' = (\pi'_1, \ldots, \pi'_{S_n})$  with  $\pi'_s = \pi_s$  if  $s \neq S^e$  and  $\pi'_{S_e} = \pi_{S^e} \circ (I, J)$ . We first show that  $(\pi, \pi')$  is an exchangeable pair:

$$(\pi, \pi') \stackrel{d}{=} (\pi', \pi).$$
 (A.60)

Let  $\pi^* \equiv \pi \circ (i, j)$ . If  $\pi \sim \mathcal{U}(\mathbb{S}_n)$  and (i, j) is a uniformly chosen transposition from the indices  $i = 1, ..., n_s$  in stratum *s*, then  $\pi^* \sim \mathcal{U}(\mathbb{S}_n)$  and  $\pi \stackrel{d}{=} \pi^*$ . Also,  $\pi = \pi^* \circ (i, j)$  because of the transposition. Then, for all  $(A, B) \in \mathbb{S}_n^2$ ,

$$\begin{split} P(\pi \in A, \pi' \in B) &= \sum_{s=1}^{S_n} P(\pi \in A, \pi' \in B | S^e = s) p_s \\ &= \sum_{s=1}^{S_n} P(\pi \in A, \pi \circ (I, J) \in B | s) p_s \\ &= \sum_{s=1}^{S_n} \frac{1}{n_s(n_s - 1)} \sum_{i, j = 1; i \neq j}^{n_s} P(\pi \in A, \pi \circ (i, j) \in B | s) p_s \\ &= \sum_{s=1}^{S_n} \frac{1}{n_s(n_s - 1)} \sum_{i, j = 1; i \neq j}^{n_s} P(\pi^* \circ (i, j) \in A, \pi^* \in B | s) p_s \\ &= \sum_{s=1}^{S_n} \frac{1}{n_s(n_s - 1)} \sum_{i, j = 1; i \neq j}^{n_s} P(\pi \circ (i, j) \in A, \pi \in B | s) p_s \\ &= \sum_{s=1}^{S_n} P(\pi \circ (I, J) \in A, \pi \in B | s) p_s \\ &= P(\pi \circ (I, J) \in A, \pi \in B), \end{split}$$

where the first equality is by the iterated expectations, the second is by the definition of  $\pi'$ , the third is by the fact that (I, J) is a uniformly chosen transposition, the fourth is by the definition of  $\pi^*$ , the fifth equality is by  $\pi \stackrel{d}{=} \pi^*$  and (i, j) is independent of  $\pi$ , the sixth is again by the fact that (I, J) is a uniformly chosen transposition, and the seventh is by the iterated expectations. Therefore, (A.60) holds.

Step 2: Asymptotic normality Note first that  $\mathbb{E}_{\pi}[T^{\pi}] = 0$  and  $\operatorname{Var}_{\pi}[T^{\pi}] = 1$ . Let  $\pi'$  be as above,  $a_{nij}^s \equiv b_{ni}^s c_{nj}^s$  and  $a_n = (a_{nij}^s)_{s=1,\ldots,S_n,(i,j)\in\{1,\ldots,n_s\}^2}$ . Then  $T^{\pi'} - T^{\pi} = \sigma_n^{-1}(a_{nI\pi(J)}^{S^e} + a_{nJ\pi(I)}^{S^e} - a_{nI\pi(I)}^{S^e} - a_{nJ\pi(J)}^{S^e})$ . Thus, letting  $\sum_{i\neq j}$  denote  $\sum_{i,j=1;i\neq j}^{n_s}$ ,

$$\begin{split} \mathbf{E} \big[ T^{\pi'} - T^{\pi} | \pi, \mathbf{a}_n \big] &= \mathbf{E} \big[ \mathbf{E} \big[ \sigma_n^{-1} \big( a_{nI\pi(J)}^{S^e} + a_{nJ\pi(I)}^{S^e} - a_{nI\pi(I)}^{S^e} - a_{nJ\pi(J)}^{S^e} \big) | S^e, \pi, \mathbf{a}_n \big] | \pi, \mathbf{a}_n \big] \\ &= \sigma_n^{-1} \sum_{s=1}^{S_n} \frac{n_s - 1}{n - S_n} \frac{1}{n_s(n_s - 1)} \sum_{i \neq j} \big( a_{ni\pi(j)}^s + a_{nj\pi(i)}^s - a_{ni\pi(i)}^s - a_{nj\pi(j)}^s \big) \\ &= \sigma_n^{-1} \sum_{s=1}^{S_n} \frac{1}{n_s(n - S_n)} \left( -\sum_{i=1}^{n_s} a_{ni\pi(i)}^s - \sum_{i=1}^{n_s} a_{ni\pi(i)}^s - 2(n_s - 1) \sum_{i=1}^{n_s} a_{ni\pi(i)}^s \right) \end{split}$$

$$= -\frac{2}{n-S_n}\sigma_n^{-1}\sum_{s=1}^{S_n}\sum_{i=1}^{n_s}a_{ni\pi(i)}^s$$
$$= -\lambda T^{\pi},$$

where  $\lambda = 2/(n - S_n)$ . As a result, we also get  $E[T^{\pi'} - T^{\pi}|T^{\pi}, a_n] = -\lambda T^{\pi}$ .

The (conditional) Wasserstein distance between  $T^{\pi}$  and  $Z \sim \mathcal{N}(0, 1)$  is defined as follows (see, e.g., Chen, Goldstein, and Shao (2011, Chapter 4)):

$$d_{\mathrm{W}}(T^{\pi}, Z | \boldsymbol{a}_n) \equiv \sup_{h \in \mathcal{L}} \left| \mathrm{E}_{\pi} \left[ h(T^{\pi}) - h(Z) \right] \right|,$$

where  $\mathcal{L} \equiv \{h : \mathbb{R} \to \mathbb{R} : \forall x, y \in \mathbb{R}, |h(y) - h(x)| \le |y - x|\}$  denotes the collection of Lipschitz functions with Lipschitz constant 1.<sup>19</sup> From Corollary 4.3 of Chen, Goldstein, and Shao (2011),

$$d_{\rm W}(T^{\pi}, Z | \boldsymbol{a}_n) \le \sqrt{\frac{2}{\pi}} \operatorname{Var}_{\pi} \left( \operatorname{E} \left[ \frac{1}{2\lambda} (T^{\pi'} - T^{\pi})^2 | \pi, \boldsymbol{a}_n \right] \right) + \frac{1}{3\lambda} \operatorname{E}_{\pi} \left[ |T^{\pi'} - T^{\pi}|^3 \right].$$
(A.61)

For the second term on the RHS of (A.61),

$$\begin{split} \lambda^{-1} & \mathbf{E} \Big[ \big| T^{\pi'} - T^{\pi} \big|^{3} \big| \pi, \mathbf{a}_{n} \Big] \\ &= \sigma_{n}^{-3} \lambda^{-1} \sum_{s=1}^{S_{n}} \frac{n_{s} - 1}{n - S_{n}} \frac{1}{n_{s}(n_{s} - 1)} \sum_{i \neq j} \big| a_{ni\pi(j)}^{s} + a_{nj\pi(i)}^{s} - a_{ni\pi(i)}^{s} - a_{nj\pi(j)}^{s} \big|^{3} \\ &\leq \sigma_{n}^{-3} \lambda^{-1} \sum_{s=1}^{S_{n}} \frac{16}{n_{s}(n - S_{n})} \sum_{i \neq j} \big( \big| a_{ni\pi(j)}^{s} \big|^{3} + \big| a_{nj\pi(i)}^{s} \big|^{3} + \big| a_{ni\pi(i)}^{s} \big|^{3} + \big| a_{nj\pi(j)}^{s} \big|^{3} \big) \\ &\leq 16 \sigma_{n}^{-3} \sum_{s=1}^{S_{n}} n_{s}^{-1} \sum_{i,j} \big| a_{nij}^{s} \big|^{3}, \end{split}$$

where the first equality is by iterated expectations, the first inequality is by convexity of  $x \mapsto |x|^3$ , and the second inequality uses  $\sum_{i \neq j} |a_{ni\pi(j)}^s|^3 = \sum_{i,j \neq \pi(i)} |a_{nij}^s|^3$ . Hence, by Conditions (b), (c), and the CMT,

$$\lambda^{-1} \operatorname{E}_{\pi} \left[ \left| T^{\pi'} - T^{\pi} \right|^{3} \right] \leq 16\sigma_{n}^{-3} \sum_{s=1}^{S_{n}} n_{s}^{-1} \sum_{i,j} \left| a_{nij}^{s} \right|^{3}$$
$$= 16\sigma_{n}^{-3} \sum_{s=1}^{S_{n}} n_{s}^{-1} \left( \sum_{i=1}^{n_{s}} \left| b_{ni}^{s} \right|^{3} \right) \left( \sum_{i=1}^{n_{s}} \left| c_{ni}^{s} \right|^{3} \right)$$
$$\xrightarrow{P} 0. \tag{A.62}$$

<sup>&</sup>lt;sup>19</sup> We use the Wasserstein distance because of its common usage in the literature on Stein's method (e.g., Chatterjee (2008), Chen, Goldstein, and Shao (2011), Chen (2021)), but we refer to Chapter 6 of Chen, Goldstein, and Shao (2011) for combinatorial CLTs with  $\pi \sim \mathcal{U}(\mathbb{G}_n)$  that uses the Kolmogorov distance.

Next, we will show that  $\operatorname{Var}_{\pi}[\frac{1}{2\lambda} \operatorname{E}[(T^{\pi\prime} - T^{\pi})^2 | \pi, a_n]] \xrightarrow{p} 0$ . Note first that

$$E[(T^{\pi'} - T^{\pi})^{2} | \pi, a_{n}] = \frac{1}{\sigma_{n}^{2}} \sum_{s=1}^{S_{n}} \frac{n_{s} - 1}{n - S_{n}} \frac{1}{n_{s}(n_{s} - 1)} \sum_{i \neq j} (a_{ni\pi(j)}^{s} + a_{nj\pi(i)}^{s} - a_{ni\pi(i)}^{s} - a_{nj\pi(j)}^{s})^{2}.$$
(A.63)

Furthermore,

$$\sum_{i \neq j} \left( a_{ni\pi(j)}^{s} + a_{nj\pi(i)}^{s} - a_{ni\pi(i)}^{s} - a_{nj\pi(j)}^{s} \right)^{2}$$

$$= \sum_{i \neq j} \left( a_{ni\pi(i)}^{s2} + a_{nj\pi(j)}^{s2} + a_{ni\pi(j)}^{s2} + a_{nj\pi(i)}^{s2} + 2a_{ni\pi(i)}^{s} a_{nj\pi(j)}^{s} - 2a_{ni\pi(i)}^{s} a_{ni\pi(j)}^{s} \right)^{2}$$

$$- 2a_{ni\pi(i)}^{s} a_{nj\pi(i)}^{s} - 2a_{nj\pi(j)}^{s} a_{ni\pi(j)}^{s} - 2a_{nj\pi(j)}^{s} a_{nj\pi(i)}^{s} + 2a_{ni\pi(j)}^{s} a_{nj\pi(i)}^{s} + 2a_{ni\pi(j)}^{s} a_{nj\pi(i)}^{s} \right)^{2}$$

$$= 2n_{s} \sum_{i=1}^{n_{s}} a_{ni\pi(i)}^{s} + 2\left(\sum_{i=1}^{n_{s}} a_{ni\pi(i)}^{s}\right)^{2} + 2\sum_{i,j} a_{ni\pi(j)}^{s2} + 2\sum_{i\neq j} a_{ni\pi(j)}^{s} a_{nj\pi(i)}^{s} \right)^{2}$$
(A.64)

where the second equality uses the following identities:

$$\begin{split} \sum_{i \neq j} \left( a_{ni\pi(i)}^{s2} + a_{nj\pi(j)}^{s2} \right) &= 2(n_s - 1) \sum_{i=1}^{n_s} a_{ni\pi(i)}^{s2}, \\ \sum_{i \neq j} a_{ni\pi(j)}^{s2} + \sum_{i \neq j} a_{nj\pi(i)}^{s2} &= 2 \sum_{i \neq j} a_{ni\pi(j)}^{s2}, \\ \sum_{i \neq j} a_{ni\pi(i)}^s a_{nj\pi(j)}^s &= \sum_{j=1}^n a_{nj\pi(j)}^s \left( \sum_{i=1}^n a_{ni\pi(i)}^s - a_{nj\pi(j)}^s \right) = \left( \sum_{i=1}^n a_{ni\pi(i)}^s \right)^2 - \sum_{i=1}^{n_s} a_{ni\pi(i)}^{s2}, \\ \sum_{i \neq j} a_{ni\pi(i)}^s a_{ni\pi(j)}^s &= \sum_{i \neq j} a_{nj\pi(j)}^s a_{nj\pi(i)}^s = \sum_{i=1}^n a_{ni\pi(i)}^s \left( \sum_{j=1}^n a_{ni\pi(j)}^s - a_{ni\pi(i)}^s \right) \\ &= -\sum_{i=1}^n a_{ni\pi(i)}^{s2}, \end{split}$$

$$\sum_{i \neq j} a_{ni\pi(i)}^{s} a_{nj\pi(i)}^{s} = \sum_{i \neq j} a_{nj\pi(j)}^{s} a_{ni\pi(j)}^{s} = -\sum_{i=1}^{n_{s}} a_{ni\pi(i)}^{s2}.$$

From (A.63) and (A.64), we obtain

$$\operatorname{Var}_{\pi}\left[\frac{1}{2\lambda}\operatorname{E}\left[\left(T^{\pi\prime}-T^{\pi}\right)^{2}|\pi,a_{n}\right]\right]$$
$$=\operatorname{Var}_{\pi}\left[\frac{1}{2\lambda}\sum_{s=1}^{S_{n}}\frac{n_{s}-1}{n-|\mathcal{S}_{n}|}\frac{1}{n_{s}(n_{s}-1)}\left(2n_{s}\sum_{i=1}^{n_{s}}a_{ni\pi(i)}^{s}+2\left(\sum_{i=1}^{n_{s}}a_{ni\pi(i)}^{s}\right)^{2}+2\sum_{i,j}a_{ni\pi(j)}^{s2}\right)\right]$$

$$+ 2\sum_{i \neq j} a_{ni\pi(j)}^{s} a_{nj\pi(i)}^{s} \right) \bigg]$$

$$= \operatorname{Var}_{\pi} \bigg[ \frac{1}{2} \sum_{s=1}^{S_{n}} \frac{1}{n_{s}} \bigg( n_{s} \sum_{i=1}^{n_{s}} a_{ni\pi(i)}^{s2} + \bigg( \sum_{i=1}^{n_{s}} a_{ni\pi(i)}^{s} \bigg)^{2} + \sum_{i,j} a_{nij}^{s2} + \sum_{i \neq j} a_{ni\pi(j)}^{s} a_{nj\pi(i)}^{s} \bigg) \bigg]$$

$$\leq \frac{3}{4} \bigg( \sum_{s=1}^{S_{n}} \operatorname{Var}_{\pi} \bigg[ \sum_{i=1}^{n_{s}} a_{ni\pi(i)}^{s2} \bigg] + \sum_{s=1}^{S_{n}} \frac{1}{n_{s}^{2}} \operatorname{Var}_{\pi} \bigg[ \bigg( \sum_{i=1}^{n_{s}} a_{ni\pi(i)}^{s} \bigg)^{2} \bigg]$$

$$+ \sum_{s=1}^{S_{n}} \frac{1}{n_{s}^{2}} \operatorname{Var}_{\pi} \bigg[ \sum_{i \neq j} a_{ni\pi(j)}^{s} a_{nj\pi(i)}^{s} \bigg] \bigg), \qquad (A.65)$$

where the inequality follows by  $\operatorname{Var}[X + Y + Z] \leq 3(\operatorname{Var}[X] + \operatorname{Var}[Y] + \operatorname{Var}[Z])$ . Consider the first summand in (A.65). Let  $\overline{b^{s2}} \equiv n_s^{-1} \sum_{j=1}^{n_s} b_{ni}^{s2}$  and  $\overline{c^{s2}} \equiv n_s^{-1} \sum_{j=1}^{n_s} c_{ni}^{s2}$ . Then we have

$$\begin{split} \sum_{s=1}^{S_n} \operatorname{Var}_{\pi} \left[ \sum_{i=1}^{n_s} a_{ni\pi(i)}^{s2} \right] &= \sum_{s=1}^{S_n} \frac{1}{n_s - 1} \sum_{i,j} \left[ a_{nij}^{s2} - \frac{1}{n_s} \sum_{g=1}^{n_s} a_{ngj}^{s2} - \frac{1}{n_s} \sum_{h=1}^{n_s} a_{nih}^{s2} + \frac{1}{n_s^2} \sum_{g,h}^{n_s} a_{ngh}^{s2} \right]^2 \\ &= \sum_{s=1}^{S_n} \frac{1}{n_s - 1} \sum_{i,j} \left[ (b_i^{s2} - \overline{b^{s2}}) (c_j^{s2} - \overline{c^{s2}}) \right]^2 \\ &\leq \sum_{s=1}^{S_n} \frac{1}{n_s - 1} \sum_{i=1}^{n_s} b_{ni}^{s4} \sum_{i=1}^{n_s} c_{ni}^{s4} \\ &\xrightarrow{P} \mathbf{0}, \end{split}$$
(A.66)

where the first equality is by Theorem 2 of Hoeffding (1951), the second uses  $a_{nij}^s = b_{ni}^s c_{nj}^s$ and some algebra, the first inequality follows using Var(X)  $\leq E(X^2)$ , and the convergence follows from Condition (d).

Next, for the second summand in (A.65),

$$\sum_{s=1}^{S_n} n_s^{-2} \operatorname{Var}_{\pi} \left[ \left( \sum_{i=1}^{n_s} a_{ni\pi(i)}^s \right)^2 \right] \le \sum_{s=1}^{S_n} n_s^{-2} \operatorname{E}_{\pi} \left[ \left( \sum_{i=1}^{n_s} b_{ni}^s c_{n\pi(i)}^s \right)^4 \right]$$
$$\le \sum_{s=1}^{S_n} \frac{M_4}{n_s^2} \left( \sum_{i=1}^{n_s} b_{ni}^{s4} \right) \left( \sum_{i=1}^{n_s} c_{ni}^{s4} \right)$$
$$\xrightarrow{P} 0, \qquad (A.67)$$

where the first inequality follows by  $Var[X] \le E[X^2]$  and the definition of  $a_{ni\pi(i)}^s$ , the second inequality is by Lemma 5 above, and the convergence holds by Condition (d).

Finally, consider the third summand (A.65). Remark that

$$\sum_{i \neq j} a_{ni\pi(j)}^s a_{nj\pi(i)}^s = \left(\sum_{i=1}^{n_s} b_{ni}^s c_{n\pi(i)}^s\right)^2 - \sum_{i=1}^{n_s} b_{ni}^{s2} c_{\pi(i)}^{s2} = \left(\sum_{i=1}^{n_s} a_{ni\pi(i)}^s\right)^2 - \sum_{i=1}^{n_s} a_{ni\pi(i)}^{s2}.$$

As a result,

$$\sum_{s=1}^{S_n} \frac{1}{n_s^2} \operatorname{Var}_{\pi} \left[ \sum_{i \neq j} a_{ni\pi(j)}^s a_{nj\pi(i)}^s \right] \le 2 \sum_{s=1}^{S_n} \frac{1}{n_s^2} \left\{ \operatorname{Var}_{\pi} \left[ \left( \sum_{i=1}^{n_s} a_{ni\pi(i)}^s \right)^2 \right] + \operatorname{Var}_{\pi} \left[ \sum_{i=1}^{n_s} a_{ni\pi(i)}^{s2} \right] \right\} \xrightarrow{p} 0, \tag{A.68}$$

where we used  $Var(X + Y) \le 2(Var(X) + Var(Y))$  and (A.66) and (A.67) to obtain the convergence. Combining (A.65), (A.66), (A.67), (A.68), and CMT, we obtain

$$\operatorname{Var}_{\pi}\left(\operatorname{E}\left[\frac{1}{2\lambda}\left(T^{\pi'}-T^{\pi}\right)^{2}|\pi,a_{n}\right]\right) \xrightarrow{p} 0.$$
(A.69)

Combining (A.61), (A.62), and (A.69), we obtain  $d_W(T^{\pi}, Z|a_n) \xrightarrow{p} 0$ . By Theorem 2.3.2 of Durrett (2010), for any subsequence  $\{n_l\}$ , there exists a further subsequence  $\{n_l(m)\}$  such that  $d_W(T^{\pi}, Z|a_n) \xrightarrow{a.s.} 0$  along  $\{n_l(m)\}$ . Since the Wasserstein distance bounds the bounded Lipschitz distance from above,

$$d_{\mathrm{BL}}(T^{\pi}, Z|\boldsymbol{a}_n) \leq d_{\mathrm{W}}(T^{\pi}, Z|\boldsymbol{a}_n),$$

where

$$d_{\mathrm{BL}}(T^{\pi}, Z | \boldsymbol{a}_n) \equiv \sup_{h \in \mathcal{BL}} |\mathbf{E}_{\pi}[h(T^{\pi}) - h(Z)]|,$$
$$\mathcal{BL} \equiv \left\{ h : \mathbb{R} \to \mathbb{R} : \max\left\{ \sup_{x, y \in \mathbb{R}, x \neq y} \frac{|h(x) - h(y)|}{|x - y|}, \sup_{x \in \mathbb{R}} |f(x)| \right\} \le 1 \right\},$$

 $E_{\pi}[h(T^{\pi}) - h(Z)] \xrightarrow{a.s.} 0$  along  $\{n_l(m)\}$  for any Lipschitz function  $h : \mathbb{R} \to \mathbb{R}$  with Lipschitz constant 1. By the Portmanteau theorem,  $P^{\pi}(T^{\pi} \le t) \xrightarrow{a.s.} \Phi(t)$  along  $\{n_l(m)\}$ . Now using Theorem 2.3.2 of Durrett (2010) in the reverse direction gives  $P^{\pi}(T^{\pi} \le t) \xrightarrow{p} \Phi(t)$  along the full sequence  $\{n\}$ .

# A.6 Lemma 5

Let  $\varepsilon_1, \ldots, \varepsilon_n$  be independent Rademacher variables. Using Lemma 9 with  $a_i = a_i$  and  $\xi_i = b_{\pi(i)}$ , and the  $c_r$  inequality, we obtain

$$E_{\pi} \left[ \left\| \sum_{i=1}^{n} a_{i} b_{\pi(i)} \right\|^{r} \right] \leq E_{\pi} \left[ \max_{1 \leq k \leq n} \left\| \sum_{i=1}^{k} a_{i} b_{\pi(i)} \right\|^{r} \right]$$
$$\leq 2^{r-1} \left\{ \left( \frac{6r^{2}}{(r-1)^{2}} \right)^{r} E_{n} \left[ \left\| \sum_{i=1}^{n} a_{i} b_{\pi(i)} \varepsilon_{i} \right\|^{r} \right] + \left( \frac{8(4r-1)}{(9r-1)(n-1)} \right)^{r} E_{n} \left[ \left\| \sum_{i=1}^{n} b_{\pi(i)} \varepsilon_{i} \right\|^{r} \right] \left( \sum_{i=1}^{n} \|a_{i}\| \right)^{r} \right\}.$$
(A.70)

Consider the term  $\mathbb{E}[\|\sum_{i=1}^{n} a_i b_{\pi(i)} \varepsilon_i\|^r]$ . By Lemma 8,

$$E\left[\left\|\sum_{i=1}^{n} a_{i} b_{\pi(i)} \varepsilon_{i}\right\|^{r}\right] = E_{\pi} \left\{ E_{\varepsilon} \left[\left\|\sum_{i=1}^{n} a_{i} b_{\pi(i)} \varepsilon_{i}\right\|^{r}\right] \right\}$$

$$\leq K_{r} E_{\pi} \left\{ \left(\sum_{i=1}^{n} \|a_{i}\|^{2} b_{\pi(i)}^{2}\right)^{r/2} \right\}$$

$$\leq K_{r} n^{(r/2) \vee 1} E_{\pi} \left[n^{-1} \sum_{i=1}^{n} \|a_{i}\|^{r} |b_{\pi(i)}|^{r}\right]$$

$$= K_{r} n^{(r/2) \vee 1} \left(n^{-1} \sum_{i=1}^{n} \|a_{i}\|^{r}\right) \left(n^{-1} \sum_{i=1}^{n} |b_{i}|^{r}\right). \quad (A.71)$$

where  $E_{\varepsilon}[\cdot]$  denotes the expectation with respect to  $\varepsilon_i$ , i = 1, ..., n conditional on  $\pi$ , the second inequality holds by convexity for  $r \ge 2$  and using  $(x + y)^r \le x^r + y^r$  if r < 2 and the last line holds since  $\pi \sim \mathcal{U}(\mathbb{G}_n)$ . Similarly, by Lemma 8,

$$E\left[\left|\sum_{i=1}^{n} b_{\pi(i)} \varepsilon_{i}\right|^{r}\right] = E_{\pi} \left\{ E_{\varepsilon} \left[\left|\sum_{i=1}^{n} b_{\pi(i)} \varepsilon_{i}\right|^{r}\right] \right\}$$
$$\leq K_{r} E_{\pi} \left\{ \left(\sum_{i=1}^{n} b_{\pi(i)}^{2}\right)^{r/2} \right\}$$
$$= K_{r} \left(\sum_{i=1}^{n} b_{i}^{2}\right)^{r/2}$$
$$\leq K_{r} n^{(r/2) \vee 1} \left(n^{-1} \sum_{i=1}^{n} |b_{i}|^{r}\right).$$
(A.72)

Combining (A.70), (A.71), and (A.72) and noting that  $\frac{n}{n-1} \leq 2$ , we obtain (3.1) with

$$M_r \equiv 2^{r-1} \left\{ \left( \frac{6r^2}{(r-1)^2} \right)^r + \left( \frac{8(4r-1)}{9r-1} \right)^r 2^r \right\} K_r.$$

#### A.7 Theorem 6

We prove the result in three steps. First, we derive the asymptotic distribution of  $n^{-1/2}\tilde{X}'u$  in  $n^{-1/2}\tilde{X}'(y-X\beta_0) = n^{-1/2}\tilde{X}'\tilde{X}(\beta-\beta_0) + n^{-1/2}\tilde{X}'u$ . Then we show the consistency of the covariance matrix estimate. The third step concludes.

*Step 1: Asymptotic distribution of*  $n^{-1/2} \tilde{X}' u$  Rewrite

$$\Omega_n^{-1/2} n^{-1/2} \sum_{s=1}^{S_n} X^s M_{\mathbf{1}_s} u^s$$

$$= \Omega_n^{-1/2} n^{-1/2} \sum_{s=1}^{S_n} \sum_{i=1}^{n_s} \left( X_{ni}^s - \mathbf{E} \left[ n_s^{-1} \sum_{i=1}^{n_s} X_{ni}^s \right] \right) u_{ni}^s$$

$$- \Omega_n^{-1/2} n^{-1/2} \sum_{s=1}^{S_n} n_s^{-1} \sum_{i=1}^{n_s} (X_{ni}^s - \mathbf{E} [X_{ni}^s]) \left( \sum_{i=1}^{n_s} u_{ni}^s \right).$$
(A.73)

Remark that  $\{X^{s'}M_{1_s}u^s\}_{s=1,...,S_n}$  are independent conditional on the  $\sigma$ -field generated by  $Z_{n1}, \ldots, Z_{nn}$ . We first derive the asymptotic normality of the first summand of (A.73).

By Assumption 2(d), (B.6) holds, with  $\Sigma_n = \Omega_n$ . Let  $\lambda_n \equiv \lambda_{\min}(\Omega_n)$ . By Lyapunov and Cauchy–Schwarz inequalities for any  $\varepsilon > 0$ , as  $n \to \infty$ ,

$$\begin{split} &\frac{1}{n\lambda_n}\sum_{s=1}^{S_n}\sum_{i=1}^{n_s} \mathbb{E}\bigg[\left\|X_{ni}^s - n_s^{-1}\sum_{i=1}^{n_s} \mathbb{E}[X_{ni}^s]\right\|^2 u_{ni}^{s2} \mathbf{1}\bigg(\left\|X_{ni}^s - n_s^{-1}\sum_{i=1}^{n_s} \mathbb{E}[X_{ni}^s]\right\|^2 u_{ni}^{s2} > n\varepsilon\bigg)\bigg] \\ &\leq \frac{1}{\varepsilon^{\delta/4}\lambda_n^{1+\delta/4}n^{1+\delta/4}}\sum_{s=1}^{S_n}\sum_{i=1}^{n_s} \mathbb{E}\bigg[\left\|X_{ni}^s - n_s^{-1}\sum_{i=1}^{n_s} \mathbb{E}[X_{ni}^s]\right\|^{2+\delta/2} |u_{ni}^s|^{2+\delta/2}\bigg] \\ &\leq \frac{1}{\varepsilon^{\delta/4}\lambda_n^{1+\delta/4}n^{1+\delta/4}}\sum_{s=1}^{S_n}\sum_{i=1}^{n_s}\bigg(\mathbb{E}\bigg[\left\|X_{ni}^s - n_s^{-1}\sum_{i=1}^{n_s} \mathbb{E}[X_{ni}^s]\right\|^{4+\delta}\bigg]\bigg)^{1/2} \big(\mathbb{E}[|u_{ni}^s|^{4+\delta}]\big)^{1/2} \\ &\stackrel{\text{a.s.}}{\to} 0. \end{split}$$

Hence, (B.7) holds, with  $u_{ni}^s(X_{ni}^s - n_s^{-1}\sum_{i=1}^{n_s} E[X_{ni}^s])$  in place of  $X_{ni}$ . Then Lemma 13 yields

$$\Omega_n^{-1/2} n^{-1/2} \sum_{s=1}^{S_n} \sum_{i=1}^{n_s} \left( X_{ni}^s - \mathbb{E} \left[ n_s^{-1} \sum_{i=1}^{n_s} X_{ni}^s \right] \right) u_{ni}^s \stackrel{d}{\longrightarrow} \mathcal{N}(0, I_k).$$
(A.74)

Consider the second summand of (A.73). We have

$$\begin{aligned} \left\| \operatorname{Var} \left[ n^{-1/2} \sum_{s=1}^{S_n} n_s^{-1} \sum_{i=1}^{n_s} (X_{ni}^s - \operatorname{E}[X_{ni}^s]) \left( \sum_{i=1}^{n_s} u_{ni}^s \right) \right] \right\| \\ &= \left\| n^{-1} \sum_{s=1}^{S_n} n_s^{-2} \sum_{i,j=1}^{n_s} \sum_{k,l=1}^{n_s} \operatorname{E}[(X_{ni}^s - \operatorname{E}[X_{ni}^s]) (X_{nj}^s - \operatorname{E}[X_{nj}^s])' u_{nk}^s u_{nl}^s] \right\| \\ &= \left\| n^{-1} \sum_{s=1}^{S_n} n_s^{-2} \sum_{i=1}^{n_s} \sum_{j=1}^{n_s} \operatorname{E}[(X_{ni}^s - \operatorname{E}[X_{ni}^s]) (X_{ni}^s - \operatorname{E}[X_{ni}^s])' u_{nj}^{s2}] \right\| \\ &\leq n^{-1} \sum_{s=1}^{S_n} n_s^{-2} \sum_{i=1}^{n_s} \sum_{j=1}^{n_s} \operatorname{E}[\|X_{ni}^s - \operatorname{E}[X_{ni}^s]\|^2 u_{nj}^{s2}] \\ &\leq n^{-1} \sum_{s=1}^{S_n} n_s^{-2} \sum_{i=1}^{n_s} \sum_{j=1}^{n_s} (\operatorname{E}[\|X_{ni}^s - \operatorname{E}[X_{ni}^s]\|^4])^{1/2} (\operatorname{E}[u_{nj}^{s4}])^{1/2} \\ &= O_{\mathrm{a.s.}}(n^{-1}S_n) \\ &\stackrel{\mathrm{a.s.}}{\to} 0, \end{aligned}$$

where the first and second equalities hold by independence (Assumption 2(a)) and Assumption 2(b), the first inequality is by Jensen's inequality, the second inequality is by Cauchy–Schwarz, the third inequality is by Assumption 2(c), and the last is by Assumption 2(d). Then, by Chebyshev's inequality,

$$\left\| \Omega_n^{-1/2} n^{-1/2} \sum_{s=1}^{S_n} n_s^{-1} \sum_{i=1}^{n_s} (X_{ni}^s - \mathbf{E}[X_{ni}^s]) \left( \sum_{i=1}^{n_s} u_{ni}^s \right) \right\|$$
  
$$\leq k^{1/2} \lambda_n^{-1/2} \left\| n^{-1/2} \sum_{s=1}^{S_n} n_s^{-1} \sum_{i=1}^{n_s} (X_{ni}^s - \mathbf{E}[X_{ni}^s]) \left( \sum_{i=1}^{n_s} u_{ni}^s \right) \right\|$$
  
$$= o_p(1).$$
 (A.75)

From (A.74), (A.75), and Slutsky's lemma, we obtain

$$\Omega_n^{-1/2} n^{-1/2} \sum_{s=1}^{S_n} X^{s'} M_{\mathbf{1}_s} u^s \stackrel{d}{\longrightarrow} \mathcal{N}(0, I_k).$$
(A.76)

*Step 2: Consistency of the covariance matrix estimator* Let

$$\hat{\Omega}_n \equiv n^{-1} \sum_{s=1}^{S_n} \sum_{i=1}^{n_s} \tilde{X}_{ni}^s \tilde{X}_{ni}^{s'} \tilde{v}_{ni}^{s2}.$$

We prove that  $\hat{\Omega}_n - \Omega_n \stackrel{p}{\longrightarrow} 0$ . Let us define

$$\tilde{\Omega}_n \equiv n^{-1} \sum_{s=1}^{S_n} \sum_{i=1}^{n_s} \left( X_{ni}^s - \mathbf{E} \left[ n_s^{-1} \sum_{i=1}^{n_s} X_{ni}^s \right] \right) \left( X_{ni}^s - \mathbf{E} \left[ n_s^{-1} \sum_{i=1}^{n_s} X_{ni}^s \right] \right)' v_{ni}^{s2}.$$

By the WLLN,  $\tilde{\Omega}_n - \Omega_n \stackrel{p}{\longrightarrow} 0$ . Therefore, it suffices to show that

$$\hat{\Omega}_n - \tilde{\Omega}_n \xrightarrow{p} 0.$$

Note that

$$\hat{\Omega}_n = n^{-1} \sum_{s=1}^{S_n} \sum_{i=1}^{n_s} \tilde{X}_{ni}^s \tilde{X}_{ni}^{s\prime} v_{ni}^{s2} - 2n^{-1} \sum_{s=1}^{S_n} \sum_{i=1}^{n_s} \tilde{X}_{ni}^s \tilde{X}_{ni}^{s\prime} v_{ni}^s \bar{v}^s + n^{-1} \sum_{s=1}^{S_n} \sum_{i=1}^{n_s} \tilde{X}_{ni}^s \tilde{X}_{ni}^{s\prime} \bar{v}^{s2}.$$
 (A.77)

Moreover, by the triangle inequality,

$$\left\| \tilde{\Omega}_{n} - n^{-1} \sum_{s=1}^{S_{n}} \sum_{i=1}^{n_{s}} \tilde{X}_{ni}^{s} \tilde{X}_{ni}^{s\prime} v_{ni}^{s2} \right\| \leq 2n^{-1} \sum_{s=1}^{S_{n}} \sum_{i=1}^{n_{s}} \left\| \bar{X}^{s} - \mathbf{E} [\bar{X}^{s}] \right\| \left\| X_{ni}^{s} \right\| v_{ni}^{s2} + n^{-1} \sum_{s=1}^{S_{n}} \sum_{i=1}^{n_{s}} \left\| \bar{X}^{s} - \mathbf{E} [\bar{X}^{s}] \right\| \left\| \bar{X}^{s} \right\| v_{ni}^{s2} + n^{-1} \sum_{s=1}^{S_{n}} \sum_{i=1}^{n_{s}} \left\| \bar{X}^{s} - \mathbf{E} [\bar{X}^{s}] \right\| \left\| \mathbf{E} [\bar{X}^{s}] \right\| v_{ni}^{s2}.$$
 (A.78)

From (A.35),

$$n^{-1} \sum_{s=1}^{S_n} \sum_{i=1}^{n_s} \mathbf{E}[\|\bar{X}^s - \mathbf{E}[\bar{X}^s]\|^4] = n^{-1} \sum_{s=1}^{S_n} n_s^{-3} \mathbf{E}\left[\left\|\sum_{i=1}^{n_s} (X_{ni}^s - \mathbf{E}[X_{ni}^s])\right\|^4\right]$$
$$= O_{\text{a.s.}}(n^{-1}S_n)$$
$$= o_{\text{a.s.}}(1).$$
(A.79)

By the Cauchy–Schwarz inequality applied twice,

$$n^{-1} \sum_{s=1}^{S_n} \sum_{i=1}^{n_s} \|\bar{X}^s - \mathbb{E}[\bar{X}^s]\| \|X_{ni}^s\| v_{ni}^{s2}$$
  
$$\leq \left(n^{-1} \sum_{i=1}^n \|X_{ni}\|^4\right)^{1/4} \left(n^{-1} \sum_{s=1}^{S_n} \sum_{i=1}^{n_s} \|\bar{X}^s - \mathbb{E}[\bar{X}^s]\|^4\right)^{1/4} \left(n^{-1} \sum_{s=1}^{S_n} \sum_{i=1}^{n_s} \mathbb{E}[v_{ni}^{s4}]\right)^{1/2}.$$

Then, again by the Cauchy-Schwarz inequality and (A.79),

$$n^{-1} \sum_{s=1}^{S_n} \sum_{i=1}^{n_s} \mathbb{E}[\|\bar{X}^s - \mathbb{E}[\bar{X}^s]\| \| X_{ni}^s \| v_{ni}^{s2}]$$

$$\leq \left( n^{-1} \sum_{i=1}^{n} \mathbb{E}[\|X_{ni}\|^4] \right)^{1/4} \left( n^{-1} \sum_{s=1}^{S_n} \sum_{i=1}^{n_s} \mathbb{E}[\|\bar{X}^s - \mathbb{E}[\bar{X}^s]\|^4] \right)^{1/4} \left( n^{-1} \sum_{s=1}^{S_n} \sum_{i=1}^{n_s} \mathbb{E}[v_{ni}^{s4}] \right)^{1/2}$$

$$= o_{\mathbf{a},\mathbf{s}}.(1). \tag{A.80}$$

Similarly,

$$n^{-1} \sum_{s=1}^{S_n} \sum_{i=1}^{n_s} \mathbf{E}[\|\bar{X}^s - \mathbf{E}[\bar{X}^s]\| \|\bar{X}^s\| v_{ni}^{s2}]$$

$$\leq \left(n^{-1} \sum_{i=1}^{S_n} \sum_{i=1}^{n_s} \mathbf{E}[\|\bar{X}^s\|^4]\right)^{1/4} \left(n^{-1} \sum_{s=1}^{S_n} \sum_{i=1}^{n_s} \mathbf{E}[\|\bar{X}^s - \mathbf{E}[\bar{X}^s]\|^4]\right)^{1/4}$$

$$\times \left(n^{-1} \sum_{s=1}^{S_n} \sum_{i=1}^{n_s} \mathbf{E}[v_{ni}^{s4}]\right)^{1/2}$$

$$= o_{\mathbf{a},\mathbf{s}}(1).$$
(A.81)

By Markov's inequality, (A.80), and (A.81), the first and second terms on the RHS of (A.78) are  $o_p(1)$ . By analogous arguments, the third term of (A.78) is also an  $o_p(1)$ . Hence,

$$n^{-1}\sum_{s=1}^{S_n}\sum_{i=1}^{n_s}\tilde{X}_{ni}^s\tilde{X}_{ni}^{s\prime}v_{ni}^{s2}-\Omega_n\stackrel{p}{\longrightarrow}0.$$

Now, we showed in (A.44) that the third term in (A.77) is an  $o_p(1)$ . Finally, consider the second term in (A.77). By the triangle and Cauchy–Schwarz inequalities,

$$\begin{split} \left\| n^{-1} \sum_{s=1}^{S_n} \sum_{i=1}^{n_s} \tilde{X}_{ni}^s \tilde{X}_{ni}^{s\prime} v_{ni}^s \bar{v}^s \right\| &\leq n^{-1} \sum_{s=1}^{S_n} \sum_{i=1}^{n_s} \left\| \tilde{X}_{ni}^s \right\|^2 \left| v_{ni}^s \bar{v}^s \right| \\ &\leq \left( n^{-1} \sum_{s=1}^{S_n} \sum_{i=1}^{n_s} \left\| \tilde{X}_{ni}^s \right\|^4 \right)^{1/2} \left( n^{-1} \sum_{s=1}^{S_n} \sum_{i=1}^{n_s} v_{ni}^{s2} \bar{v}^{s2} \right)^{1/2} \\ &\leq \left( n^{-1} \sum_{i=1}^{n} \left\| \tilde{X}_{ni} \right\|^4 \right)^{1/2} \left( n^{-1} \sum_{s=1}^{S_n} \sum_{i=1}^{n_s} v_{ni}^{s4} \right)^{1/4} \left( n^{-1} \sum_{s=1}^{S_n} \sum_{i=1}^{n_s} \bar{v}^{s4} \right)^{1/4} \\ &\xrightarrow{P} \mathbf{0}, \end{split}$$

where the convergence holds due to (A.42), the fact that  $n^{-1} \sum_{s=1}^{S_n} \sum_{i=1}^{n_s} v_{ni}^{s4} = O_p(1)$ , which holds by the WLLN, and (A.43).

*Step 3: Asymptotic distribution of*  $\mathcal{W}$  We first determine the limit of  $n^{-1}\tilde{X}'\tilde{X}$ . Rewrite

$$n^{-1}\tilde{X}'\tilde{X} = n^{-1}\sum_{s=1}^{S_n}\sum_{i=1}^{n_s}\tilde{X}_{ni}^s\tilde{X}_{ni}^{s\prime} = n^{-1}\sum_{s=1}^{S_n}\sum_{i=1}^{n_s}X_{ni}^sX_{ni}^{s\prime} - n^{-1}\sum_{s=1}^{S_n}n_s\bar{X}^s\bar{X}^{s\prime}.$$
 (A.82)

For the first summand of (A.82), by the WLLN,

$$n^{-1} \sum_{s=1}^{S_n} \sum_{i=1}^{n_s} X_{ni}^s X_{ni}^{s\prime} - n^{-1} \sum_{s=1}^{S_n} \sum_{i=1}^{n_s} \mathbb{E}[X_{ni}^s X_{ni}^{s\prime}] \xrightarrow{p} 0.$$
(A.83)

Consider the second summand of (A.82). By the triangle inequality,

$$n^{-1} \left\| \sum_{s=1}^{S_n} \{ n_s \bar{X}^s \bar{X}^{s'} - n_s \operatorname{E}[\bar{X}^s] \operatorname{E}[\bar{X}^s]' \} \right\|$$
  
$$\leq \sum_{s=1}^{S_n} n^{-1} \left\| \sum_{i=1}^{n_s} (X_{ni}^s - \operatorname{E}[X_{ni}^s]) \bar{X}^{s'} \right\| + \sum_{s=1}^{S_n} n^{-1} \left\| \sum_{i=1}^{n_s} \operatorname{E}[X_{ni}^s] (\bar{X}^s - \operatorname{E}[\bar{X}^s])' \right\|. \quad (A.84)$$

By the Cauchy–Schwarz inequality and convexity of  $x \mapsto ||x||^2$ , the first summand of (A.84) satisfies

$$\sum_{s=1}^{S_n} n^{-1} \mathbf{E} \left[ \left\| \sum_{i=1}^{n_s} (X_{ni}^s - \mathbf{E} [X_{ni}^s]) \left( n_s^{-1} \sum_{i=1}^{n_s} X_{ni}^{s\prime} \right) \right\| \right] \\ \leq n^{-1} \sum_{s=1}^{S_n} \left\{ \mathbf{E} \left[ \left\| \sum_{i=1}^{n_s} (X_{ni}^s - \mathbf{E} [X_{ni}^s]) \right\|^2 \right] \right\}^{1/2} \left\{ n_s^{-1} \sum_{i=1}^{n_s} \mathbf{E} [\left\| X_{ni}^s \right\|^2 \right] \right\}^{1/2} \\ = O_{\mathbf{a}.s.} \left( n^{-1} \sum_{s=1}^{S_n} n_s^{1/2} \right) \\ = o_{\mathbf{a}.s.}(1),$$
(A.85)

where the first equality uses  $E[n_s^{-1} \| \sum_{i=1}^{n_s} (X_{ni}^s - E[X_{ni}^s]) \|^2] = O(1)$ , which holds by the independence assumption and the last equality follows by (A.29). Similarly, for the second summand of (A.84),

$$\sum_{s=1}^{S_n} n^{-1} \left\| \sum_{i=1}^{n_s} \mathbb{E}[X_{ni}^s] \left( n_s^{-1} \sum_{i=1}^{n_s} (X_{ni}^s - \mathbb{E}[X_{ni}^s])' \right) \right\| = o_{\text{a.s.}}(1).$$
(A.86)

Combining (A.85) and (A.86), we obtain

$$n^{-1} \left\| \sum_{s=1}^{S_n} \{ n_s \bar{X}^s \bar{X}^{s\prime} - n_s \operatorname{E}[\bar{X}^s] \operatorname{E}[\bar{X}^s]' \} \right\| \stackrel{p}{\longrightarrow} 0.$$
(A.87)

Quantitative Economics 15 (2024)

Moreover, by the triangle inequality and convexity of  $x \mapsto ||x||^2$ ,

$$\left\| n^{-1} \sum_{s=1}^{S_n} n_s \{ \mathbf{E}[\bar{X}^{s}] \mathbf{E}[\bar{X}^{s'}] - \mathbf{E}[\bar{X}^{s}\bar{X}^{s'}] \} \right\| = \left\| n^{-1} \sum_{s=1}^{S_n} n_s \mathbf{E}[(\bar{X}^{s} - \mathbf{E}[\bar{X}^{s}])(\bar{X}^{s} - \mathbf{E}[\bar{X}^{s}])'] \right\|$$

$$\leq n^{-1} \sum_{s=1}^{S_n} \mathbf{E}\left[ n_s^{-1} \left\| \sum_{i=1}^{n_s} (X_{ni}^s - \mathbf{E}[X_{ni}^s]) \right\|^2 \right]$$

$$= n^{-1} \sum_{s=1}^{S_n} \mathbf{E}\left[ n_s^{-1} \sum_{i=1}^{n_s} \|X_{ni}^s - \mathbf{E}[X_{ni}^s]\|^2 \right]$$

$$= O_{\mathbf{a}.s.}(n^{-1}S_n)$$

$$= o_{\mathbf{a}.s.}(1).$$
(A.88)

(A.87) and (A.88) together yield  $n^{-1} \|\sum_{s=1}^{S_n} \{n_s \bar{X}^s \bar{X}^{s'} - n_s \mathbb{E}[\bar{X}^s \bar{X}^{s'}]\}\| \xrightarrow{p} 0$ . The latter combined with (A.83) gives

$$n^{-1}\tilde{X}'\tilde{X} - \mathbb{E}[n^{-1}\tilde{X}'\tilde{X}] \xrightarrow{p} 0.$$
(A.89)

To determine the asymptotic distribution of W, rewrite

$$\Omega_n^{-1/2} n^{-1/2} \tilde{X}'(y - X\beta_0) = \Omega_n^{-1/2} n^{-1/2} \tilde{X}' \tilde{X}(\beta_n - \beta_0) + \Omega_n^{-1/2} n^{-1/2} \sum_{s=1}^{S_n} X^{s'} M_{\mathbf{1}_s} u^s.$$

Using (A.76), (A.89), and  $G = \lim_{n \to \infty} \Omega_n^{-1/2} \mathbb{E}[n^{-1} \tilde{X}' \tilde{X}]$ , we obtain, if  $\beta_n = \beta_0 + hn^{-1/2}$ ,

$$\Omega_n^{-1/2} n^{-1/2} \tilde{X}'(y - X\beta_0) \stackrel{d}{\longrightarrow} \mathcal{N}(Gh, I_k)$$

By the same argument as in (A.59),  $\Omega_n^{1/2} \hat{\Omega}_n^{-1} \Omega_n^{1/2} \xrightarrow{p} I_k$ . Then, by Slutsky's lemma and the CMT,

$$\mathcal{W} \stackrel{d}{\longrightarrow} \mathcal{W}_{\infty} \sim \chi_k^2 \big( \|Gh\|^2 \big).$$

Under the fixed alternative  $H_1: \beta \neq \beta_0$ , since  $\|\Omega_n^{-1/2} \mathbb{E}[n^{-1}\tilde{X}'\tilde{X}]n^{1/2}(\beta - \beta_0)\| \to \infty$ , we obtain  $\mathcal{W} \stackrel{p}{\longrightarrow} \infty$ .

# A.8 Corollary 7

First, recall that  $\mathbb{S}'_n$  includes  $\pi_1 = \text{Id. Let } (\pi_2, \ldots, \pi_{N_n})$  denote the other permutations in  $\mathbb{S}'_n$ , and  $\pi_{N_n+1}, \ldots, \pi_{|\mathbb{S}_n|}$  be the remaining permutations in  $\mathbb{S}_n$ . By Theorem 3, conditional on the data and with probability tending to one,  $\mathcal{W}^{\pi} \xrightarrow{d} \chi_k^2$ . Hence, for any  $t \in \mathbb{R}$ ,

$$F_n(t) \equiv \left(|\mathbb{S}_n| - 1\right)^{-1} \sum_{i=2}^{|\mathbb{S}_n|} \mathbb{1}\left(\mathcal{W}^{\pi_i} \le t\right) \xrightarrow{p} P[\chi_k^2 \le t].$$
(A.90)

Take any subsequence of  $\{n\}$ . Since  $N_n \xrightarrow{p} \infty$ , there exists a further subsequence  $\{m\}$  such that  $N_m \xrightarrow{\text{a.s.}} \infty$ . From Corollary 4.1 of Romano (1989),  $\sup_{t \in \mathbb{R}} |\frac{1}{N_m - 1} \sum_{i=2}^{N_m} 1(\mathcal{W}^{\pi_i} \le t) - F_n(t)| \xrightarrow{p} 0$ ; hence, by the triangle inequality and (A.90), for any  $t \in \mathbb{R}$ ,

$$\left|\frac{1}{N_m - 1} \sum_{i=2}^{N_m} \mathbb{1}\left(\mathcal{W}^{\pi_i} \le t\right) - P\left[\chi_k^2 \le t\right]\right| \le \sup_{t \in \mathbb{R}} \left|\frac{1}{N_m - 1} \sum_{i=2}^{N_m} \mathbb{1}\left(\mathcal{W}^{\pi_i} \le t\right) - F_n(t) + \left|F_n(t) - P\left[\chi_k^2 \le t\right]\right|$$
$$\xrightarrow{P} \mathbf{0}.$$

As a result, the empirical cdf  $\hat{F}_{N_m}(t)$  of  $\mathcal{W}^{\pi}$  on  $\mathbb{S}'_n$  satisfies

$$\hat{F}_{N_m}(t) = N_m^{-1} \mathbb{1} \big( \mathcal{W}^{\pi_1} \le t \big) + \frac{N_m - 1}{N_m} \frac{1}{N_m - 1} \sum_{i=2}^{N_m} \mathbb{1} \big( \mathcal{W}^{\pi_i} \le t \big) \stackrel{p}{\longrightarrow} P[\chi_k^2 \le t].$$

Since the cdf of  $\chi_k^2$  distribution is continuous and strictly increasing at its  $1 - \alpha$  quantile  $q_{1-\alpha}(\chi_k^2)$ , by Lemma 11.2.1 of Lehmann and Romano (2005), along the subsequence  $\{m\}$ ,

$$\mathcal{W}^{(q)} \xrightarrow{p} q_{1-\alpha}(\chi_k^2). \tag{A.91}$$

By definition,  $E[\phi_{\alpha}] = P[\mathcal{W} > \mathcal{W}^{(q)}] + \frac{N\alpha - N^+}{N^0} P[\mathcal{W} = \mathcal{W}^{(q)}]$ ; hence,

$$P[\mathcal{W} > \mathcal{W}^{(q)}] \le \mathbb{E}[\phi_{\alpha}] \le P[\mathcal{W} \ge \mathcal{W}^{(q)}].$$
(A.92)

Now, suppose first that  $\beta_n = \beta_0 + n^{-1/2}h$ , with either h = 0 or  $h \neq 0$ , fixed. By point 1 of Theorem 6, equation (A.91), and Slutsky's lemma,  $\mathcal{W} - \mathcal{W}^{(q)} \xrightarrow{d} \mathcal{W}_{\infty} - q_{1-\alpha}(\chi_k^2)$ . Then, by continuity of the cdf of the  $\chi_k^2(||Gh||^2)$  distribution at all positive points,

$$\lim_{n \to \infty} P[\mathcal{W} > \mathcal{W}^{(q)}] = \lim_{n \to \infty} P[\mathcal{W} \ge \mathcal{W}^{(q)}] = P[\mathcal{W}_{\infty} > q_{1-\alpha}(\chi_k^2)].$$

Therefore, by the sandwich theorem, along the subsequence  $\{m\}$ ,

$$\lim_{n\to\infty} \mathbb{E}[\phi_{\alpha}] = P[\mathcal{W}_{\infty} > q_{1-\alpha}(\chi_k^2)].$$

By Urysohn's subsequence principle, the convergence above holds along  $\{n\}$ . Points 1 and 2 follow. Now, suppose that  $n^{1/2} \|\beta_n - \beta_0\| \to \infty$ . By point 2 of Theorem 6 and (A.91),  $\mathcal{W} - \mathcal{W}^{(q)} \xrightarrow{p} \infty$  along  $\{m\}$ . Then (A.92) implies that

$$\lim_{n\to\infty} \mathbb{E}[\phi_{\alpha}] = P\left[\infty > q_{1-\alpha}(\chi_k^2)\right] = 1.$$

Again, by Urysohn's subsequence principle, the above result holds along  $\{n\}$ .

### Appendix B: Technical Lemmas

The following lemmas are used in the proof of the permutation version of the Marcinkiewicz–Zygmund inequality.

LEMMA 8 (Kahane–Khintchine Inequality). For all  $r \in [1, \infty)$ , there exists a constant  $K_r$  depending only on r such that for any  $d \times 1$  vectors  $x_1, \ldots, x_n \in \mathbb{R}^d$  and independent Rademacher variables  $\varepsilon_1, \ldots, \varepsilon_n$ ,

$$\mathbf{E}\left[\left\|\sum_{i=1}^{n} x_i \varepsilon_i\right\|^r\right] \leq K_r \left(\sum_{i=1}^{n} \|x_i\|^2\right)^{r/2}.$$

This is a special case of the general Kahane–Khintchine inequality; see Theorem 1.3.1 of de la Peña and Giné (2012). We also use the following lemma, which is a particular case of Theorem 4.1 in Chobanyan and Salehi (2001).

LEMMA 9. Let  $\xi_1, \ldots, \xi_n$  be exchangeable real random variables satisfying  $\sum_{i=1}^n \xi_i = 0$ and let  $a_1, \ldots, a_n$  be vectors in  $\mathbb{R}^d$ . Then, for any  $1 < r < \infty$ , n > 1, and independent Rademacher variables  $\varepsilon_1, \ldots, \varepsilon_n$  that are independent of  $\xi_1, \ldots, \xi_n$ ,

$$\begin{aligned} \left( \mathbf{E} \left[ \max_{1 \le k \le n} \left\| \sum_{i=1}^{k} a_i \xi_i \right\|^r \right] \right)^{1/r} &\leq \frac{6r^2}{(r-1)^2} \left( \mathbf{E} \left[ \left\| \sum_{i=1}^{n} a_i \xi_i \varepsilon_i \right\|^r \right] \right)^{1/r} \\ &+ \frac{8(4r-1)}{(9r-1)(n-1)} \left( \mathbf{E} \left[ \left| \sum_{i=1}^{n} \xi_i \varepsilon_i \right|^r \right] \right)^{1/r} \sum_{i=1}^{n} \|a_i\|. \end{aligned}$$
(B.1)

The first lemma used below is a SLLN for triangular array of rowwise independent random variables, which follows from Theorem 1 and Corollary 1 of Hu, Moricz, and Taylor (1989).

LEMMA 10 (Triangular array SLLN). Let  $\{Y_{ni} : i = 1, ..., n; n = 1, 2, ...\}$  be an array of row-wise independent random vectors that satisfies either

- (a) for some  $\delta > 0 \sup_{n,i} \mathbb{E}[||Y_{ni}||^{2+\delta}] < \infty$ ; or
- (b)  $\{Y_{ni}\}_{i=1}^{n}$  have identical marginal distributions with  $\mathbb{E}[||Y_{ni}||^{2}] < \infty$ .

Then

$$n^{-1}\sum_{i=1}^{n} (Y_{ni} - \mathbb{E}[Y_{ni}]) \xrightarrow{\text{a.s.}} 0.$$

**PROOF.** Let us first suppose that Condition (a) holds. Let  $Y_{nij}$  be the *j*th element of  $Y_{ni}$ . We have

$$\mathbb{E}\left[\left|Y_{nij}-\mathbb{E}[Y_{nij}]\right|^{2+\delta}\right] \leq 2^{1+\delta} \left(\mathbb{E}\left[|Y_{nij}|^{2+\delta}\right] + \mathbb{E}[Y_{nij}]^{2+\delta}\right) < \infty.$$

The result follows by applying Corollary 1 of Hu, Moricz, and Taylor (1989) with p = 1 and  $X_{ni} = Y_{nij} - E[Y_{nij}]$ . Now suppose that Condition (b) holds. Then, as above,  $E[|Y_{nij} - E[Y_{nij}]|^2] < \infty$  and the result follows from Theorem 1 of Hu, Moricz, and Taylor (1989).

The following lemma is useful to establish Lindeberg's condition for the CLT and to control the growth of the maximum of independent random variables.

LEMMA 11. Let  $\{X_{ni} : i = 1, ..., n; n = 1, 2, ...\}$  be an array of rowwise independent random variables that satisfies either

- (a) for some  $\delta > 0 \sup_{n,i} \mathbb{E}[|X_{ni}|^{4+\delta}] < \infty$ ; or
- (b)  $\{X_{ni}\}_{i=1}^{n}$  have identical marginal distributions with  $\sup_{n,i} E[X_{ni}^{4}] < \infty$ .

Let  $\tilde{X}_{ni} \equiv X_{ni} - \bar{X}_n$  with  $\bar{X}_n \equiv n^{-1} \sum_{i=1}^n X_{ni}$ . Then, for any  $\epsilon > 0$ , there exists C > 0 and  $n_1$  such that almost surely, for all  $n \ge n_1$ ,

$$n^{-1} \sum_{i=1}^{n} X_{ni}^{2} \mathbb{1}(|X_{ni}| > C) < \epsilon,$$
(B.2)

$$n^{-1/2} \max_{1 \le i \le n} |X_{ni}| \xrightarrow{\text{a.s.}} 0.$$
(B.3)

**PROOF.** For any C > 0,

$$n^{-1}X_{ni}^{2} = n^{-1}X_{ni}^{2} \mathbb{1}(X_{ni}^{2} \le C^{2}) + n^{-1}X_{ni}^{2}\mathbb{1}(X_{ni}^{2} > C^{2})$$
  

$$\le n^{-1}C^{2} + n^{-1}X_{ni}^{2}\mathbb{1}(X_{ni}^{2} > C^{2})$$
  

$$\le n^{-1}C^{2} + n^{-1}\sum_{j=1}^{n}X_{nj}^{2}\mathbb{1}(X_{nj}^{2} > C^{2}).$$
(B.4)

Since the RHS of the inequality in the last line does not depend on *i*,

$$n^{-1} \max_{1 \le i \le n} X_{ni}^2 \le n^{-1}C^2 + n^{-1} \sum_{i=1}^n X_{ni}^2 \mathbb{1}(X_{ni}^2 > C^2).$$

By Lemma 10,

$$n^{-1}\sum_{i=1}^{n} X_{ni}^{2} \mathbb{1} \left( X_{ni}^{2} > C^{2} \right) - n^{-1} \sum_{i=1}^{n} \mathbb{E} \left[ X_{ni}^{2} \mathbb{1} \left( X_{ni}^{2} > C^{2} \right) \right] \xrightarrow{\text{a.s.}} 0.$$
(B.5)

Fix  $\epsilon > 0$ . By the Cauchy–Schwarz and Markov's inequalities,

$$\begin{split} \mathbb{E}[X_{ni}^{2}1(X_{ni}^{2} > C^{2})] &\leq (\mathbb{E}[X_{ni}^{4}])^{1/2} (\mathbb{E}[1(X_{ni}^{2} > C^{2})])^{1/2} \\ &\leq (\mathbb{E}[X_{ni}^{4}])^{1/2} (\mathbb{E}[X_{ni}^{2}]/C^{2})^{1/2} \\ &< \epsilon/4, \end{split}$$

where the last inequality follows for *C* sufficiently large. Then, in view of (B.5), there exists  $n_0 \in \mathbb{N}$  and  $C_0 > 0$  such that almost surely (a.s.) and for all  $n \ge n_0$ ,

$$n^{-1}\sum_{i=1}^{n} X_{ni}^2 \mathbb{1} (X_{ni}^2 > C_0^2) < \epsilon/2.$$

Next, choose  $n_1$  such that  $n_1^{-1}C_0^2 \le \epsilon/2$ . Then, by (B.4), we have a.s., for any  $n \ge \max(n_0, n_1)$ ,  $n^{-1} \max_{1 \le i \le n} X_{ni}^2 < \epsilon$ . Thus, (B.2) and (B.3) hold.

We will also use the following simple lemma.

LEMMA 12. Let  $X_n = (X_{n1}, ..., X_{nK})'$  be a random vector satisfying  $X_n \xrightarrow{d} \mathcal{N}(0, I_K)$ . Then, for any  $t_n \in \mathbb{R}^{K \times L}$  such that  $t'_n t_n = I_L$  and  $L \leq K$ ,  $t'_n X_n \xrightarrow{d} \mathcal{N}(0, I_L)$ .

**PROOF.** By the Skorokhod representation theorem, there exists  $\tilde{X}_n = (\tilde{X}_{n1}, \dots, \tilde{X}_{nK})$  and  $\tilde{X} = (\tilde{X}_1, \dots, \tilde{X}_K)$  with  $\tilde{X}_n \stackrel{d}{=} X_n$  for all  $n, \tilde{X} \sim \mathcal{N}(0, I_K)$  and such that  $\tilde{X}_n \stackrel{\text{a.s.}}{\longrightarrow} \tilde{X}$ . Let  $t_n$  be as in the lemma. Because

$$\left\|t'_n(\tilde{X}_n-\tilde{X})\right\| \le \|t_n\| \|\tilde{X}_n-\tilde{X}\| = L^{1/2} \|\tilde{X}_n-\tilde{X}\| \xrightarrow{\text{a.s.}} 0,$$

we have  $t'_n \tilde{X}_n = t'_n \tilde{X} + o_p(1)$ . Moreover,  $t'_n \tilde{X} \sim \mathcal{N}(0, I_L)$ . Thus, by Slutsky's lemma,  $t'_n \tilde{X}_n \xrightarrow{d} \mathcal{N}(0, I_L)$ . The result follows since  $t'_n \tilde{X}_n$  has the same distribution as  $t'_n X_n$ .  $\Box$ 

The conditional version of multivariate Lindeberg CLT stated in the next lemma is obtained from Theorem 1 and Corollary 3 of Bulinski (2017).

LEMMA 13. Let  $\{X_{ns} : s = 1, ..., q_n; n \in \mathbb{N}\}$  be a triangular array of  $d \times 1$  random vectors, which are conditionally independent in each row given a  $\sigma$ -field  $\mathcal{A}_n$  for all  $n \in \mathbb{N}$  with  $\mathbb{E}[X_{ns}|\mathcal{A}_n] = 0$  and  $\Sigma_{ns} = \mathbb{E}[X_{ns}X'_{ns}|\mathcal{A}_n]$ . Let  $\overline{\Sigma}_n = \sum_{s=1}^{q_n} \Sigma_{ns}$  and  $\lambda_n = \lambda_{\min}(\overline{\Sigma}_n)$ . Suppose

$$\liminf_{n \to \infty} \lambda_n > 0 \quad a.s., \tag{B.6}$$

$$\forall \epsilon > 0 \quad \frac{1}{\lambda_n} \sum_{s=1}^{q_n} \mathbb{E} \Big[ \|X_{ns}\|^2 \mathbf{1} \big( \|X_{ns}\|^2 > \epsilon \lambda_n \big) |\mathcal{A}_n \Big] \stackrel{p}{\longrightarrow} 0.$$
(B.7)

Then

$$\bar{\Sigma}_n^{-1/2} \sum_{s=1}^{q_n} X_{ns} \stackrel{d}{\longrightarrow} \mathcal{N}(0, I_d).$$
(B.8)

PROOF. Let  $Y_{ns} = t' \bar{\Sigma}_n^{-1/2} X_{ns}$  where  $t \in \mathbb{R}^d$ ,  $t \neq 0$ . We verify the conditions of Theorem 1 of Bulinski (2017) for  $Y_{ns}$ . First,  $(Y_{ns})_{1 \le s \le q_n}$  are independent conditional on  $\mathcal{A}_n$ . Second,  $\operatorname{Var}[Y_{ns}|\mathcal{A}_n] = t' \bar{\Sigma}_n^{-1/2} \Sigma_{ns} \bar{\Sigma}_n^{-1/2} t \le t' \bar{\Sigma}_n^{-1/2} \bar{\Sigma}_n \bar{\Sigma}_n^{-1/2} t = t't < \infty$  a.s. Third,  $\sigma_n^2 \equiv$  Var $[\sum_{s=1}^{q_n} Y_{ns} | A_n] = t't > 0$  a.s. Fourth, on noting that  $E[Y_{ns} | A_n] = 0$  and letting  $\epsilon \equiv \epsilon^2$  for any  $\epsilon > 0$ , we have

$$\begin{split} &\frac{1}{\sigma_n^2} \sum_{s=1}^{q_n} \mathbb{E} \Big[ Y_{ns}^2 \mathbf{1} \big( |Y_{ns}| \ge \varepsilon \sigma_n \big) |\mathcal{A}_n \Big] \\ &\leq \frac{1}{\sigma_n^2} \sum_{s=1}^{q_n} \Big\| t' \bar{\Sigma}_n^{-1/2} \Big\|^2 \, \mathbb{E} \Big[ \|X_{ns}\|^2 \mathbf{1} \big( \|t' \bar{\Sigma}_n^{-1/2} \|^2 \|X_{ns}\|^2 > \varepsilon^2 \sigma_n^2 \big) |\mathcal{A}_n \Big] \\ &\leq \frac{\|t\|^2}{\sigma_n^2 \lambda_n} \sum_{s=1}^{q_n} \mathbb{E} \Big[ \|X_{ns}\|^2 \mathbf{1} \Big( \|X_{ns}\|^2 > \frac{\varepsilon^2 \sigma_n^2 \lambda_n}{\|t\|^2} \Big) \Big| \mathcal{A}_n \Big] \\ &= \frac{1}{\lambda_n} \sum_{s=1}^{q_n} \mathbb{E} \Big[ \|X_{ns}\|^2 \mathbf{1} \big( \|X_{ns}\|^2 > \epsilon \lambda_n \big) |\mathcal{A}_n \Big] \\ &\stackrel{p}{\longrightarrow} \mathbf{0}, \end{split}$$

where the first inequality is by Cauchy–Schwarz, the second is by  $t'\bar{\Sigma}_n^{-1}t \le ||t||^2/\lambda_n$ , the equality uses  $||t||^2 = \sigma_n^2$ , and the convergence uses (B.7). The result then follows from the Cramér–Wold device and Theorem 1 and Corollary 3 of Bulinski (2017).

### Appendix C: Additional results on the project STAR

Test Statistic	Standardized Math Test Scores							
	Kindergarten		Grade 1		Grade 2			
	CI	Length	CI	Length	CI	Length		
SR	[0.01, 0.42]	0.41	[0.25, 0.60]	0.35	[0.07, 0.53]	0.46		
СР	⊇[−4, 4]	$\geq 8$	⊇[−4, 4]	<u>≥</u> 8	$\supseteq [-4, 4]$	$\geq 8$		
PC	[0.03, 0.40]	0.37	[0.27, 0.58]	0.31	[0.10, 0.50]	0.40		
Nonrobust	[0.00, 0.44]	0.44	[0.25, 0.60]	0.35	[0.06, 0.53]	0.47		
Robust HC3	[-0.02, 0.46]	0.48	[0.22, 0.62]	0.40	[0.03, 0.56]	0.53		
Robust HC0 (IR)	[0.03, 0.40]	0.36	[0.27, 0.58]	0.31	[0.10, 0.50]	0.40		
BP, JB, SW pval	0.58, 0.63, 0.80		0.23, 0.63, 0.54		0.84, 0.70, 0.84			
$n, S,  \mathbb{S}_n $	66, 15, $9.47 \times 10^{24}$		109, 25, 1.68 $ imes$ 10 <sup>41</sup>		79, 18, $9.16 \times 10^{29}$			

TABLE C.1. 95% confidence intervals for  $\beta$  with standardized individual student scores.

(Continues)

	Standardized Reading Test Scores							
Test Statistic	Kindergarten		Grade 1		Grade 2			
	CI	Length	CI	Length	CI	Length		
SR	[-0.07, 0.44]	0.51	[0.32, 0.62]	0.30	[0.13, 0.52]	0.39		
CP	⊇[−4, 4]	$\geq 8$	⊇[−4, 4]	$\geq 8$	⊇[−4, 4]	$\geq 8$		
PC	[-0.04, 0.41]	0.45	[0.34, 0.60]	0.26	[0.15, 0.50]	0.35		
Nonrobust	[-0.07, 0.44]	0.50	[0.32, 0.62]	0.30	[0.13, 0.53]	0.40		
Robust HC3	[-0.10, 0.47]	0.58	[0.30, 0.64]	0.34	[0.10, 0.55]	0.45		
Robust HC0 (IR)	[-0.04, 0.40]	0.44	[0.34, 0.60]	0.26	[0.16, 0.50]	0.34		
BP, JB, SW pval	0.28, 0.16, 0.34		0.02, 0.90, 0.91		0.77, 0.24, 0.57			
$n, S,  \mathbb{S}_n $	66, 15, $9.47 \times 10^{24}$		109, 25, $1.68 \times 10^{41}$		79, 18, 9.16 $ imes$ 10 <sup>29</sup>			

TABLE C.1. Continued.

*Note*: This table is similar to Table 4, except that the dependent variable is the class average test scores when individual student scores are normalized to have mean zero and standard deviation one across all the students in the schools with at least 2 regular and 2 small classes.

### References

Abadie, Alberto, Susan Athey, Guido W. Imbens, and Jeffrey M. Wooldridge (2020), "Sampling-based vs. design-based uncertainty in regression analysis." *Econometrica*, 88 (1), 265–296. [29]

Achilles, Charles M., Helen Pate Bain, Fred Bellott, Jayne Boyd-Zaharias, Jeremy Finn, John Folger, John Johnston, and Elizabeth Word (2008), "Tennessee's student teacher achievement ratio (STAR) project." Harvard Dataverse, 1, 2008. https://doi.org/10.7910/ DVN/SIWH9F. [47]

Anderson, Theodore W. and Herman Rubin (1949), "Estimation of the parameters of a single equation in a complete system of stochastic equations." *Annals of Mathematical Statistics*, 20 (1), 46–63. [30]

Bugni, Federico A., Ivan A. Canay, and Azeem M. Shaikh (2018), "Inference under covariate-adaptive randomization." *Journal of the American Statistical Association*, 113 (524), 1784–1796. [29]

Bulinski, Alexander V. (2017), "Conditional central limit theorem." *Theory of Probability* & *Its Applications*, 61 (4), 613–631. [83, 84]

Cameron, Adrian Colin and Pravin K. Trivedi (2009), *Microeconometrics: Methods and Evaluations*. Cambridge University Press. [38]

Chatterjee, Sourav (2008), "A new method of normal approximation." *The Annals of Probability*, 36 (4), 1584–1610. https://doi.org/10.1214/07-AOP370. [69]

Chen, Louis H. Y. (2021), "Stein's method of normal approximation: Some recollections and reflections." *The Annals of Statistics*, 49 (4), 1850–1863. https://doi.org/10.1214/21-AOS2083. [69]

Chen, Louis H. Y., Larry Goldstein, and Qi-Man Shao (2011), *Normal Approximation by Stein's Method*, Vol. 2. Springer. [28, 69]

Chobanyan, Sergo and Hesham Salehi (2001), "Exact maximal inequalities for exchangeable systems of random variables." *Theory of Probability & Its Applications*, 45 (3), 424– 435. [81]

de la Peña, Victor and Evarist Giné (2012), *Decoupling: From Dependence to Independence*. Springer Science & Business Media. [81]

DiCiccio, Cyrus J. and Joseph P. Romano (2017), "Robust permutation tests for correlation and regression coefficients." *Journal of the American Statistical Association*, 112, 1211–1220. [27, 28, 29, 31, 33, 34, 36, 37, 40, 41, 44, 46, 47, 56, 58, 63]

Durrett, Rick (2010), *Probability: Theory and Examples*. Cambridge University Press. [58, 72]

Edgington, Eugene and Patrick Onghena (2007), *Randomization Tests*, fourth edition. Chapman and Hall/CRC. [29]

Edgington, Eugene S. (1983), "The role of permutation groups in randomization tests." *Journal of Educational Statistics*, 8 (2), 121–135. [29]

Freedman, David and David Lane (1983), "A nonstochastic interpretation of reported significance levels." *Journal of Business & Economic Statistics*, 1 (4), 292–298. [28]

Garthwaite, Paul H. (1996), "Confidence intervals from randomization tests." *Biometrics*, 52 (4), 1387–1393. [33]

Good, Phillip (2013), *Permutation Tests: A Practical Guide to Resampling Methods for Testing Hypotheses*. Springer Science & Business Media. [29, 33]

Hansen, Bruce (2022a), Econometrics. Princeton University Press. [56, 64, 67]

Hansen, Bruce (2022b), *Probability and Statistics for Economists*. Princeton University Press. [35, 54]

Hansen, Bruce and Seojeong Lee (2019), "Asymptotic theory for clustered samples." *Journal of Econometrics*, 210 (2), 268–290. [37, 62]

Hoeffding, Wassily (1951), "A combinatorial central limit theorem." *Annals of Mathematical Statistics*, 22 (4), 558–566. [71]

Hu, Tien-Chung, Ferenc Moricz, and Robert L. Taylor (1989), "Strong laws of large numbers for arrays of rowwise independent random variables." *Acta Mathematica Hungarica*, 54, 153–162. [81, 82]

Imbens, Guido W. and Paul R. Rosenbaum (2005), "Robust, accurate confidence intervals with a weak instrument: Quarter of birth and education." *Journal of the Royal Statistical Society: Series A (Statistics in Society)*, 168 (1), 109–126. [29]

Imbens, Guido W. and Donald B. Rubin (2015), *Causal Inference in Statistics, Social, and Biomedical Sciences*. Cambridge University Press. [47, 48, 49]

Lehmann, Erich L. (1975), *Nonparametrics: Statistical Methods Based on Ranks*. Holden-Day. [29] Quantitative Economics 15 (2024)

Lehmann, Erich L. and Joseph P. Romano (2005), *Testing Statistical Hypotheses*, third edition. Springer. [80]

Lei, Lihua and Peter J. Bickel (2021), "An assumption-free exact test for fixed-design linear models with exchangeable errors." *Biometrika*, 108, 397–412. [29, 33, 39, 40, 41, 46, 47]

Long, J. Scott and Laurie H. Ervin (2000), "Using heteroscedasticity consistent standard errors in the linear regression model." *The American Statistician*, 54 (3), 217–224. [40]

MacKinnon, James G. (2013), "Thirty years of heteroskedasticity-robust inference." In *Recent Advances and Future Directions in Causality, Prediction, and Specification Analysis*, 437–461, Springer. [27]

Romano, Joseph P. (1989), "Bootstrap and randomization tests of some nonparametric hypotheses." *The Annals of Statistics*, 17 (1), 141–159. https://doi.org/10.1214/aos/ 1176347007. [80]

Rosenbaum, Paul R. (1984), "Conditional permutation tests and the propensity score in observational studies." *Journal of the American Statistical Association*, 79 (387), 565–574. [30]

Toulis, Panos (2022), "Invariant inference via residual randomization." ArXiv preprint arXiv:1908.04218. [28, 40, 41, 50]

Tuvaandorj, Purevdorj (2021), "Robust permutation tests in linear instrumental variables regression." ArXiv preprint arXiv:2111.13774. [30]

Wang, Yanying and William F. Rosenberger (2020), "Randomization-based interval estimation in randomized clinical trials." *Statistics in Medicine*, 39 (21), 2843–2854. [33]

White, Halbert (1980), "A heteroskedasticity-consistent covariance matrix and a direct test for heteroskedasticity." *Econometrica*, 48 (4), 817–838. [27]

White, Halbert (2001), *Asymptotic Theory for Econometricians*. Emerald Group Publishing Limited. [35]

Wooldridge, Jeffrey M. (2001), "Asymptotic properties of weighted M-estimators for standard stratified samples." *Econometric Theory*, 17 (2), 451–470. [38]

Wooldridge, Jeffrey M. (2015), *Introductory Econometrics: A Modern Approach*. Cengage Learning. [46]

The replication package for this paper is available at https://doi.org/10.5281/zenodo.8422960. The Journal checked the data and codes included in the package for their ability to reproduce the results in the paper and approved online appendices.

Co-editor Stéphane Bonhomme handled this manuscript.

Manuscript received 16 October, 2022; final version accepted 12 October, 2023; available online 16 October, 2023.