

Make Your Publications Visible.

A Service of



Leibniz-Informationszentrum Wirtschaft Leibniz Information Centre

Syah, Tantri Yanuar Rahmat; Olivia, Dora

Article

Enhancing Patronage Intention on Online Fashion Industry in Indonesia: The Role of Value Co-Creation, Brand Image, and E-Service Quality

Cogent Business & Management

Provided in Cooperation with:

Taylor & Francis Group

Suggested Citation: Syah, Tantri Yanuar Rahmat; Olivia, Dora (2022): Enhancing Patronage Intention on Online Fashion Industry in Indonesia: The Role of Value Co-Creation, Brand Image, and E-Service Quality, Cogent Business & Management, ISSN 2331-1975, Taylor & Francis, Abingdon, Vol. 9, Iss. 1, pp. 1-32,

https://doi.org/10.1080/23311975.2022.2065790

This Version is available at: https://hdl.handle.net/10419/288747

Standard-Nutzungsbedingungen:

Die Dokumente auf EconStor dürfen zu eigenen wissenschaftlichen Zwecken und zum Privatgebrauch gespeichert und kopiert werden.

Sie dürfen die Dokumente nicht für öffentliche oder kommerzielle Zwecke vervielfältigen, öffentlich ausstellen, öffentlich zugänglich machen, vertreiben oder anderweitig nutzen.

Sofern die Verfasser die Dokumente unter Open-Content-Lizenzen (insbesondere CC-Lizenzen) zur Verfügung gestellt haben sollten, gelten abweichend von diesen Nutzungsbedingungen die in der dort genannten Lizenz gewährten Nutzungsrechte.



https://creativecommons.org/licenses/by/4.0/

Terms of use:

Documents in EconStor may be saved and copied for your personal and scholarly purposes.

You are not to copy documents for public or commercial purposes, to exhibit the documents publicly, to make them publicly available on the internet, or to distribute or otherwise use the documents in public.

If the documents have been made available under an Open Content Licence (especially Creative Commons Licences), you may exercise further usage rights as specified in the indicated licence.





Cogent Business & Management



ISSN: (Print) (Online) Journal homepage: www.tandfonline.com/journals/oabm20

Enhancing Patronage Intention on Online Fashion Industry in Indonesia: The Role of Value Co-Creation, Brand Image, and E-Service Quality

Tantri Yanuar Rahmat Syah & Dora Olivia

To cite this article: Tantri Yanuar Rahmat Syah & Dora Olivia (2022) Enhancing Patronage Intention on Online Fashion Industry in Indonesia: The Role of Value Co-Creation, Brand Image, and E-Service Quality, Cogent Business & Management, 9:1, 2065790, DOI: 10.1080/23311975.2022.2065790

To link to this article: https://doi.org/10.1080/23311975.2022.2065790

9	© 2022 The Author(s). This open access article is distributed under a Creative Commons Attribution (CC-BY) 4.0 license.
	Published online: 25 Apr 2022.
	Submit your article to this journal 🗹
ılıl	Article views: 7134
Q ^N	View related articles 🗗
CrossMark	View Crossmark data 🗗
2	Citing articles: 4 View citing articles 🗹







Received: 14 December 2021 Accepted: 08 April 2022

*Corresponding author: Tantri Yanuar Rahmat Syah, Magister Management, Universitas Esa Unggul, Indonesia. E-mail: tantri.yanuar@esaunggul.ac.id

Reviewing editor: Teresa Villace, Business. Marketing Area, Universidad Rey Juan Carlos,

SPAIN

Additional information is available at the end of the article

MARKETING | RESEARCH ARTICLE

Enhancing Patronage Intention on Online Fashion Industry in Indonesia: The Role of Value Co-Creation, Brand Image, and E-Service Quality

Tantri Yanuar Rahmat Syah^{1*} and Dora Olivia¹

Abstract: Value co-creation has become an essential strategy in business that encourages customer involvement in creating products that meet customer demands and have superior value. Brand image and e-service auglity are still important factors that influence customer decision making in purchasing products online. The purpose of this study is to identify the role of value co-creation, brand image, and e-service quality toward patronage intentions in the online Muslim fashion industry with a moderating effect of religiosity and mediated by customer perceived value and customer satisfaction. This study was designed using a purposive sampling method involving 301 online customers from several Muslim fashion brands in Indonesia. Data were analyzed utilizing Structural Equation Model (SEM) with SmartPLS 3.0. The main point of our findings in this study is that value co-creation, brand image, and e-service quality have an indirect effect on patronage intentions through customer perceived value and customer satisfaction. In contrast, the moderating effect of religiosity has no significant effect on patronage intentions. This research provides academic contributions and adds value to existing theories where value co-creation can be applied online in non-service sectors such as the fashion industry that is not much analyzed. Furthermore, the managerial implication of this research for industrial practitioners is to implement value cocreation within the company, improve the e-service quality, and develop products that have a strong brand image that can increase sales value, leading to the company's competitive advantage.

ABOUT THE AUTHORS

Tantri Yanuar Rahmat Syah is a senior lecturer and dean of the faculty of economics and business at Esa Unggul University, Indonesia. His research areas include strategic management, marketing, and management research. Dora Olivia is the owner of an online Muslim fashion business in Indonesia that houses several brands and currently studying magister of management at Esa Unggul University, Indonesia. Her research interest is digital marketing.

PUBLIC INTEREST STATEMENT

The largest Muslim population in the world is Indonesia, with 87% of the population being Muslim. Therefore, the need for Muslim fashion products in Indonesia continues to increase. Since the global COVID-19 pandemic, there has been a change in retail, where customers are accustomed to meeting Muslim fashion needs by shopping online. Customers want Muslim fashion products that have superior value in quality and benefits. Meanwhile, marketers want consumers to return to online stores to buy their products. This study accommodates the interests of each party by identifying the role of value co-creation, brand image, and e-service quality that can enhance patronage intentions through customer perceived value and customer satisfaction.







Subjects: Marketing; Consumer Behaviour; Internet / Digital Marketing / e-Marketing; Relationship Marketing; Retail Marketing

Keywords: Value co-creation; Brand Image; E-service quality; religiosity; customer perceived value; customer satisfaction; patronage intention

1. Introduction

One of the primary objectives of a business substance is to obtain a competitive advantage by creating superior customer value through the products or services offered. Companies should build strategic plans to create value according to customer preferences to stay competitive. In contrast to the past, where customers were passive value recipients, today's dynamic market growth has made customers part of value co-creation. Value co-creation has become a significant subject in marketing, where there are numerous actors involved in value creation, including the value recipients themselves, namely customers (Vargo & Lusch, 2016).

The relationship and dynamic process between the involvement of numerous actors, especially customers in the value co-creation framework, has attracted the attention of researchers to be explored. With customer participation in value co-creation, customers will feel a part of the company, thereby creating social and economic value (Thomas et al., 2020). Value co-creation can increase satisfaction for actively participating customers compared to passive customers (Navarro et al., 2016). The significance of value co-creation supported by social media can also encourage the development of new products and services in the fashion industry, which leads to greater corporate profits (Scuotto et al., 2017).

In addition to value co-creation, e-service quality is also one of the crucial elements that can contribute to marketing success in the digital era. Since the global COVID-19 pandemic, the most important thing has resulted in changes in the retail world, where customers are accustomed to new ways of shopping online (Roggeveen & Sethuraman, 2020). When online shopping has become the primary consumption method, the customer demand for e-services quality is increasing. E-services quality, such as information quality and service interaction quality, is a new marketing strategy implemented by e-retailers to increase customer purchase intention online (M. Zhang et al., 2020). By improving the e-services quality, success in online business is easier to obtain (Tsao et al., 2016).

Another crucial factor that strongly influences purchasing decisions is brand image. In online marketing using social media platforms, a positive brand image strengthens emotional bonds with customers, so they are willing to buy the brand and pay a premium price (Barreda et al., 2020). Brand image can also provide relevant information about the brand's position in the market by showing the strength, preference, and uniqueness compared to other brands through the customer perceived value (Gensler et al., 2015). This customer perceived value is an essential component that can drive the success of a business because customer perceived value can affect customer satisfaction which leads to patronage intentions (Kusumawati et al., 2020).

While in the Muslim fashion industry, the level of religiosity owned by customers also has a role in influencing purchasing decisions, so that this variable is also important to study. Religiosity can influence individual attitudes, values, and purchasing decisions (Agarwala et al., 2019). Religiosity strongly correlates with the type of clothing worn by Muslim customers, so marketers can design marketing strategies that suit their target market (Aruan & Wirdania, 2020). The right marketing strategy will increase patronage intentions, which is related to the long-term success of the retail business because it can generate loyal customers (Southworth, 2019).

Previous research on value co-creation, brand image, e-services quality, and religiosity has been done. Where value co-creation increases customer perceived value (González-Mansilla et al., 2019;



Xie et al., 2020) and customer satisfaction (Kim et al., 2019a; Opata et al., 2021). Brand image has a positive influence on customer perceived value (Huang et al., 2019; Lien et al., 2015) and customer satisfaction (Mohammed & Rashid, 2018; Song et al., 2019; Rahi et al., 2020). The e-services quality affects the customer perceived value (Jiang et al., 2016; Li & Shang, 2020) and customer satisfaction (Khan et al., 2019; Rita et al., 2019). Religiosity affects patronage intentions (Jamal & Sharifuddin, 2015; Deb et al., 2020; Kusumawati et al., 2020).

Exploration related to patronage intentions in the Muslim fashion industry has been carried out by Kusumawati et al. (2020). However, the study only looked at religiosity, customer perceived value, and satisfaction. This study added value co-creation, brand image, and e-services quality variables. Value co-creation can be applied to new product development and other types of innovation in the fashion industry (Thomas et al., 2020) that lead to patronage intentions but are still rarely studied. Brand image is added because of its association with customer perceived value, affecting patronage intentions. In contrast, the e-services quality is added based on the recommendations of previous researchers (Kusumawati et al., 2020). In addition, in this study, religiosity is used as a moderator that strengthens the relationship between customer perceived value and patronage intentions and strengthens the relationship between customer satisfaction and patronage intentions. Value Co-creation exploration that has been carried out previously by González-Mansilla et al. (2019) and Xie et al. (2020) has concentrated more on the service sector, such as hospitality and tourism, while in this study it was carried out in the non-service sector, namely the fashion industry.

The purpose of this study is to fill the existing knowledge gap by exploring the effect of value cocreation, brand image, and e-services quality on patronage intentions by mediating customer perceived value and customer satisfaction, also moderation of religiosity. This study contributes to the scientific level of marketing management by developing a better theoretical understanding of value co-creation that can be applied online to the non-service sector. This study holistically offers useful information on how value co-creation, brand image, and e-service quality can empirically increase online patronage intentions.

The structure of the paper proceeds follows: The literature review contains an in-depth definition of the variables used based on the currently available literature, followed by the development of hypotheses and research model. The methodology contains data collection, measurement of each variable, and statistical data analysis methods. The results section presents the statistical results and evaluation of the structural model. Then proceed with a discussion on the obtained research findings. The last section is a conclusion that contains managerial implications, limitations, and suggestions for further research.

2. Literature review and hypotheses development

2.1. Value co-creation

One of the essential premises in the concept of Service-Dominant Logic formulated by Lusch and Vargo (2006) is that the customer is always the co-creator of value. The value co-creation process always involves the participation of the customer. Value co-creation is a collaborative process between customers and companies to create value to improve customer satisfaction and experience (González-Mansilla et al., 2019). Customers are no longer passive recipients of value but act as co-creators in creating benefits for customers.

According to Ranjan and Read (2016), value co-creation can be divided into two main activities: co-production and value in use. In co-production, customers share information and knowledge with the company during the product design stage (Chen et al., 2020). On the other hand, in value in use, customers use the product and inform their evaluation (Vargo & Lusch, 2004). Meanwhile, according to Yi and Gong (2013), value co-creation involves customers as active partners in relational exchanges for the entire chain of value creation through information seeking,



information sharing, and responsible behaviour, as well as feedback, advocacy, helping, and tolerance. The basis of the interactions between customers and companies in the value cocreation are dialogue, access, risk-benefit, and transparency (Prahalad & Ramaswamy, 2004).

2.2. Brand image

According to Keller (2009), brand image is the customer's perception and preference for a brand stored in the customer's memory. Nisar and Whitehead (2016) describe the brand image as the overall image that customers receive from a brand, including identification or differentiation of other brands, brand personality, and the benefits of brand selection. In a competitive business world, a brand image that can give a different impression in the eyes of customers can help companies differentiate themselves from competitors to gain a competitive advantage.

This brand image is a customer response to product characteristics obtained from observations and consumption. Mitra and Jenamani (2020) defines brand image as a perception in the customer's memory formed from the strength and uniqueness of brand associations. While in economic terms, brand image is the utility that customers get from consuming a brand, which reflects an evaluation of brand associations embedded in customers (Hofmann et al., 2019).

2.3. E-Service quality

In their study, Parasuraman et al. (2005) claim that e-service quality broadly covers all phases of customer interaction with online sites, which is described by the extent to which the site facilitates all shopping, purchasing, and delivery activities. The e-services that customers encounter during online shopping consist of information retrieval services, transaction services, fulfilment services, and after-sales services (Xu et al., 2017). The e-service quality describes the level of service that customers get when shopping online from before the purchase, during the purchase, and after the purchase ends.

Blut (2016) conceptualizes e-service quality into 4 main dimensions: online site design, fulfilment, customer service, and customer privacy, which ultimately affect the overall perception of e-service quality. Meanwhile, Rowley (2006) describes e-services as actions or businesses whose delivery is mediated by information technology. In internet-based business, the quality of this e-service is one of the important elements that determine success or failure. Rita et al. (2019) states that the quality of electronic services is an overall advantage or service excellence in an online business, which in turn can create customer satisfaction and trust.

2.4. Customer perceived value

Customer perceived value can be portrayed from financial, quality, benefit, social, and emotional perspectives. According to a financial viewpoint, customer perceived value is the distinction between the most exorbitant cost a customer will pay for a product and the actual cost (Kuo et al., 2009). Meanwhile, from a quality perspective, the customer perceived value can The benefits perspective shows the customer's overall assessment of the product's benefits to be received and what is given or sacrificed (Zeithaml, 1988). From a social perspective, the perceived value lies in the product's ability to enhance self-concept or social image in the community (Sweeney & Soutar, 2001). Meanwhile, the perception of emotional value is obtained from customer interactions with the products offered (Kusumawati et al., 2020).

Mustak (2019) classifies perceived value resulting from customer participation into four distinct, interrelated categories: functional, economic, relational, and strategic. From the customer's perspective, perceived value is the trade-off between what customers get in terms of benefits and quality with what they incur in costs and sacrifices (El-Adly & Eid, 2017). In an online shopping situation, the customer perceived value is obtained at pre-purchase, where the customer explores the perceived benefits with the costs incurred (Chen & Dubinsky, 2003).



2.5. Customer satisfaction

In essence, according to Kotler et al. (2018), customer satisfaction refers to feelings of pleasure or individual satisfaction related to the suitability between product performance and expectations. As an undimensional construct, customer satisfaction is often used to measure overall satisfaction with the store and after purchase through affective and cognitive evaluations (Fuentes-Blasco et al., 2017). Customer satisfaction is a response to the accumulation of shopping and consumption experiences made by customers on a brand.

In the fashion industry, customer satisfaction is closely related to the quality of products and services based on the purchase experience (Wang et al., 2019). In line with that, Baker and Crompton (2000) suggested that customer satisfaction is the emotional and psychological result of the customer experience. So that customer satisfaction is seen as a positive state of mind that tends to affect patronage intentions (Söderlund & Colliander, 2015).

2.6. Religiosity

Religiosity shows the degree to which people are committed to their religion and lessons, with demeanors and practices that reflect the values and standards of the religion they hold (Delener, 1990). Religiosity can influence customer decision making through the cognitive influence and behaviour of individuals who adapt to their religious teachings. Religiosity plays a vital role in customer acceptance of opinions and values per their beliefs, thereby influencing customer attitudes towards religious products and economic shopping behaviour (Agarwala et al., 2019).

According to Aruan and Wirdania (2020), religiosity refers to the level of individual faith/obedience in believing and carrying out the religious teachings they adhere to. This religiosity has two dimensions, namely, religious beliefs and religious practices. These are important social factors that can influence customer behaviour from a religious point of view and religious values that are believed to be (Zamani-Farahani & Musa, 2012). Since religiosity is a factor that can influence individual behaviour (Eid & El-Gohary, 2015), religiosity can be a significant factor related to consumption patterns (Cleveland et al., 2013). Religiosity shapes brand perceptions, influence customer preferences for a product and influence customer consumption status in purchasing behaviour (O'Cass et al., 2013).

2.7. Patronage intention

Patronage intention is defined as a customer's willingness to interact, buy, recommend, and revisit an online store (Baker et al., 2002). This patronage intention is an indicator that determines whether a customer will return to visit a store or move to another store. Mathwick et al. (2001) explain the same thing, where a patronage intention is a form of customer willingness to consider, recommend, or repurchase from the same marketer in the future.

Patronage intentions can strongly predict buying behaviour, whether customers will revisit the store and make repeat purchases. This patronage intention is influenced by previous shopping experiences, store atmosphere, and customer hedonic values (Afaq et al., 2020). The visual design of online sites, the quality of information, entertaining and educational content can also influence patronage intentions (Zhang et al., 2020).

2.8. Hypotheses development

In value co-creation, there is high customer involvement through the exchange of knowledge and information (Opata et al., 2019) so that no value is obtained until customer information and ideas are used (Vargo & Lusch, 2006). The value of co-creation results depends on the situation and the individual who does it (Prebensen & Foss, 2011). Value co-creation will occur in the fashion industry if manufacturers provide a conducive environment for customer participation. Customer perceived value is a cognitive consequence of value co-creation (Yi & Gong, 2013). Chiu et al. (2019), González-Mansilla et al. (2019), and Xie et al. (2020) has proven the effect of value co-creation on customer perceived value. Furthermore, value co-creation will create a final product that



follows customer needs, thereby increasing customer satisfaction with the products offered. Customer satisfaction comes from a feeling of belonging to a co-created product (Hunt et al., 2012). The development of customer behaviour during value co-creation can also increase customer satisfaction (Vega-Vazquez et al., 2013; Assiouras et al., 2019). This is supported by previous research regarding the relationship between value co-creation and customer satisfaction (Grissemann & Stokburger-Sauer, 2012; Navarro et al., 2016; Kim, Tang et al., 2019; and. Yang et al., 2019). Based on the existing arguments and research, the authors formulate the following hypotheses:

H1: Value co-creation has a positive effect on customer perceived value.

H2: There is a positive influence of value co-creation on customer satisfaction.

The brand image formed due to customer interactions with products affects customer attitudes and beliefs that shape customer behaviour. According to (Hsieh et al., 2004), a successful brand image allows customers to recognize their needs in a brand and differentiate the brand from its competitors. Brand image builds product character that encourages a positive mindset when thinking about a brand (Dewi et al., 2020). Brand image affects customer perceived value functionally, hedonic, socially and financially (Kim et al., 2019), where customers match a brand's image with their self-image (Chae et al., 2020). Previous research found that brand image is an antecedent of customer perceived value (Cretu & Brodie, 2007; Lai et al., 2009; Ryu et al., 2012; Lien et al., 2015; Huang et al., 2019). In practice, image captured by customers is not the same depending on the expected impression, experience, and contact with the brand, so the level of satisfaction is also different. Customers believe that a brand with a positive image quarantees product quality so that it does not cause post-purchase disappointment. Knowing product quality through brand image will minimize purchase risk, thereby increasing satisfaction (Pranata et al., 2020). Previous research has proven that brand image influences customer satisfaction (Martenson, 2007; Lai et al., 2009; Mohammed & Rashid, 2018; song et al., 2019; Rahi et al., 2020). Based on the theoretical logic and empirical results above, the following hypothesis is proposed:

H3: Brand image has a positive influence on customer perceived value.

H4: There is a positive influence of Brand Image on Customer Satisfaction.

According to (Tsao & Tseng, 2011), an important aspect in the quality of the e-services is meeting customer needs. E-retailers provide information on products sold, delivery times, and product returns (Tsao et al., 2016). Improving the quality of the e-services by providing complete information will meet customer perceived value. The quality of e-services is judged by the services provided, responses to questions asked, and post-purchase problem solving (Parasuraman et al., 2005). Service quality has a close relationship with customer perceived value in terms of service and product sales (Parasuraman & Grewal, 2000; Hu et al., 2009). Empirical studies have been carried out by several analysts regarding the effect of e-service quality on customer perceived value (Chen & Dubinsky, 2003; Bauer et al., 2006; Kuo et al., 2009; Jiang et al., 2016; Tsao et al., 2016; Li & Shang, 2020). On the other hand, the success of Business to Consumer (B2C) is strongly influenced by customer satisfaction with the services provided by e-retailers (Shin et al., 2013; Khan et al., 2019). Customer satisfaction arises because of the cognitive evaluation of the performance of e-service attributes that can meet customer expectations. The level of customer satisfaction is influenced by the ease of access and speed of e-services, customer experience, frequency of service use, and disconfirmation of the time required to select services (Shankar et al., 2003; Aryati & Syah, 2018). Several researchers have explored the relationship between



e-service quality and customer satisfaction (Chang et al., 2009; Gounaris et al., 2010; Vos et al., 2014; Xiao, 2016; Rita et al., 2019; Zarei et al., 2019). In line with the arguments above, the following hypothesis is established:

H5: E-service quality has a positive effect on customer perceived value.

H6: E-service quality has a positive influence on customer satisfaction.

The customer perceived value is seen from several aspects such as money, quality, benefits, and social psychology (Kuo et al., 2009; Gallarza et al., 2011). Where obtaining value or benefit is a substantial consumption goal to be obtained in a successful purchase transaction (Davis & Hodges, 2012). The value of the products offered is to satisfy customers by meeting their needs. The perceived value is the customer's cognitive response before and after the purchase of the product. At the same time, satisfaction is a follow-up affective response after the purchase or use of the product. So that the customer perceived value is an antecedent of customer satisfaction (El-Adly, 2019). In the service and retail sector, the customer perceived value has been shown to have a positive impact on customer satisfaction (Cronin et al., 2000; Eggert & Ulaga, 2002; Yang & Peterson, 2004; Chen & Tsai, 2008; El-Adly & Eid, 2016; Slack et al., 2020).

The COVID-19 pandemic has affected customer perceived value, customer value co-creation behavior, and purchasing decisions with respect to brand image and e-services quality (Graessley et al., 2019; Meilhan, 2019; Vătămănescu et al., 2021; Watson & Popescu, 2021). Value is reflected through customer consumption behaviour, so perceived value can be used to predict patronage intentions (Chen & Dubinsky, 2003). A study by Drugău-Constantin (2019), Mirica (2019), and Rydell and Kučera (2021) revealed that there is a relationship between consumer preferences, cognitive attitudes, and buying habits. A repurchase is carried out if the perceived value exceeds the expected, including monetary and non-monetary costs incurred (Liu et al., 2009). Previous researchers have proven a correlation between customer perceived value and patronage intentions (Hsin Chang & Wang, 2011; Jamal & Sharifuddin, 2015; Rahman et al., 2016; Mathur & Gupta, 2019; Kusumawati et al., 2020). According to Lin (2019), customer satisfaction can motivate positive behaviour towards a store. Kim (2012) conceptualizes customer satisfaction as a result of expectations of previous use, while repurchase is the implication of satisfaction and benefits derived from previous use. Customers who are satisfied with previous purchases or satisfied with using a product tend to make purchases at the same store and repurchase the same product. Previous research shows similar results where customer satisfaction is directly proportional to patronage intentions (Bae et al., 2018; Nair, 2018; Hu et al., 2019; Deb et al., 2020; Kusumawati et al., 2020). From this study review, the researcher proposes a hypothesis:

H7: There is a positive influence of customer perceived value on customer satisfaction.

H8: Customer perceived value has a positive effect on patronage intention.

H9: Customer satisfaction has a positive effect on patronage intentions.

Shyan Fam et al. (2004) revealed that religiosity influences customer attitudes and behaviour towards products or services. The level of individual religiosity will affect the customer's judgment in receiving product information, which affects the purchasing decision-making process. Religiosity shapes customer attitudes and decisions through ethical judgments provided by customers in the context of consumption (Arli et al., 2020). Customers buy products that have the same characteristics as the values they believe in (Kusumawati et al., 2020) and are in line with their religion (Notodisurjo et al., 2019). Customers with high religiosity will commit to their beliefs by risk-averse

behaviour, so they have a more positive attitude towards religious products (Agarwala et al., 2019). If the product has characteristics and benefits per one's religiosity, a positive feeling will arise in satisfaction with the product, which increases patronage intentions. Religiosity affects the way individuals shop (Choi et al., 2013; Essoo & Dibb, 2004), where customers with high religiosity have greater patronage intentions (Jamal & Sharifuddin, 2015; Rahman et al., 2018; Deb et al., 2020; Kusumawati et al., 2020). With the correlation of the variables mentioned above, the following hypothesis is proposed:

H10: Religiosity strengthens the relationship between customer perceived value and patronage intention.

H11: Religiosity strengthens the relationship between customer satisfaction and patronage intentions.

Based on the theoretical framework above, the research model can be described as shown in Figure 1 below:

3. Methods

3.1. Data collection

Data collection in this study used a survey method by distributing online questionnaires through the Google Form application. The sample of this study was selected using a purposive sampling method on several Muslim fashion online shops with social commerce platforms that implement Value Co-creation in their business, namely Mamanda, Shafeeya, RH, Michan and Falova. The respondent's criteria are customers who have purchased Muslim fashion products at least 2 times during the last 6 months and have participated in providing ideas or input on products to be marketed through the direct chat with the seller. Data were collected for 3 months, from May to July 2021. The sample was obtained from customers of the 5 brands spread throughout Indonesia with sociodemographic characteristics in this study, including gender, residence, age, occupation, education, and allocation of fashion spending in a month.

Figure 1. Research model.

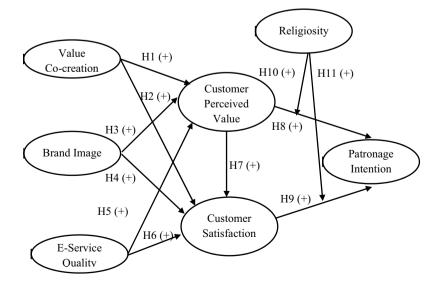




Table 1. Measurement	items and sources		
Variables	Dimension	Items	Sources
Value Co-Creation (VCC)	Information Seeking	VCC1: I asked the seller for information about the product being offered (model, size, material, and price).	Yi and Gong (2013)
		VCC2: I'm looking for information where the location of the seller of this brand.	
		VCC3: I am looking for information on how to use the product properly by paying attention to product videos and product catalogs.	
	Information Sharing	VCC4: I explained to the seller what I wanted from this brand (my expectations of this brand).	
		VCC5: I gave correct information to the seller.	
		VCC6: I provide the necessary information in order to participate in the creation of the product that meets my expectations.	
		VCC7: I answered all the seller's questions regarding the quality of the products from this brand.	
	Responsible Behavior	VCC8: I took the necessary steps (shared information with the seller) in order to get the product I wanted.	
		VCC9: I complete all behavior expected of me, both following the ordering flow and providing feedback and suggestions.	
		VCC10: I fulfill my responsibility for the advancement of this brand by contributing in the form of providing information, ideas and input.	
		VCC11: I followed the instructions given by the seller regarding the technical use and maintenance of the product.	



Variables	Dimension Items Source					
variables			3041003			
	Feedback	VCC12: I let the seller know if I have any useful				
		ideas to improve product				
		quality.				
		VCC13: I comment about				
		the product when				
		I receive a good quality				
		product.				
		VCC14: I notify the seller				
		when I have a problem with a product or service.				
	Advocacy	VCC15: I have said				
		positive things about this brand to others.				
		VCC16: I recommend this brand to others.				
		VCC17: I encourage friends and relatives to				
		use this brand.				
Value Co Creation (VCC)	Holping	VCC10. I belo ather	Vi and Con~ (2012)			
Value Co-Creation (VCC)	Helping	VCC18: I help other customers if they need	Yi and Gong (2013)			
		my help.				
		VCC19: I help other				
		customers if they seem				
		to have a problem with				
		this brand.				
		VCC20: I teach other				
		customers to use the				
		product properly.				
		VCC21: I give advice to other customers.				
	Tolerance	VCC22: I am willing to				
		accept the product if the product provided is not as				
		expected.				
		VCC23: I am willing to be				
		patient if the seller makes				
		a mistake when				
		delivering the product.				
		VCC24: I am willing to				
		wait if I have to receive				
		the product longer than the estimated time				
		I expect.				
Brand Image (BI)		BI1: This brand has good	Ansary and Nik Hashim			
		quality.	(2018)			
		BI2: This brand has better				
		characteristics than its				
		rivals (other brands).				
		BI3: This brand has				
		a personality that				
		distinguishes itself from				
		competitors (other brands).				



Variables	Dimension	Items	Sources
		BI4: This brand does not disappoint its customers.	
		BI5: This brand is one of the best brands in the Muslim fashion category.	
E-Service Quality (ESQ)		ESQ1: Overall, my shopping experience at this online shop is very good.	Rita et al. (2019)
		ESQ2: The quality of service provided by this online shop is overall very good.	
		ESQ3: Overall I feel very satisfied with this online shop.	
Religiousity (REL)	Religious Commitment	REL1: I often read or see news about religion either through books, magazines, television or social media.	Kusumawati et al. (2020)
		REL2: I participate in making financial contributions to religious activities such as infaq and alms.	
		REL3: I actively participate in religious activities.	
		REL4: I am trying to increase my level of faith.	
Religiousity (REL)	Religious Experiential	REL5: I feel sad and dissatisfied when I act against my beliefs.	Kusumawati et al. (2020)
		REL6: I have an obligation to help others.	
		REL7: I have an obligation to respect the rights of others.	
Customer Perceived Value (CPV)		CPV1: The price of this brand's product is in accordance with the quality.	Kusumawati et al. (2020)
		CPV2: When using the products of this brand can enhance my image and status.	
		CPV3: When using a product of this brand it creates positive feelings.	
		CPV4: This brand's product is up to the standard I want.	



Table1. (Continued)			
Variables	Dimension	Items	Sources
		CPV5: By using this brand's product reflects adherence to religion.	
		CPV6: This brand's product is useful to support appearance.	
Customer Satisfaction (CS)		CS1: I love visiting this online shop.	Kusumawati et al. (2020)
		CS2: I am happy with the existence of this online shop.	
		CS3: I prefer this online shop compared to other Muslim fashion online shops.	
		CS4: I feel satisfied when trying products from this online shop.	
Patronage Intention (PI)		PI1: I am willing to revisit this online shop.	Kusumawati et al. (2020)
		PI2: I am willing to repurchase products in this online shop.	
		PI3: I am willing to shop more at this online shop on my next purchase	
		PI4: I am willing to recommend this online shop.	
		PI5: I will consider this online shop to be the first choice in shopping for Muslim clothing.	
		PI6: I will often shop online in the future.	

3.2. Measurements

In this study, measurements related to the variables studied were adopted from previous studies. The value co-creation variable is measured by 24 questions adapted from Yi and Gong (2013). The brand image variable was measured using 6 questions adopted from Ansary and Nik Hashim (2018). The e-service quality variable was adopted from Rita et al. (2019), consisting of 3 questions. The religiosity variable was measured using 11 questions adapted from Kusumawati et al. (2020). The customer perceived value variable was measured using 7 questions adapted from Kusumawati et al. (2020). The customer satisfaction variable was measured using 4 questions from Kusumawati et al. (2020). Finally, the variable of Patronage Intention was measured using 6 questions adapted from Kusumawati et al. (2020). All items were measured employing a Likert scale with 5 scales ranging from 1 (strongly disagree) to 5 (strongly agree).

The researcher conducted a pilot study by sending a questionnaire to 30 respondents of online Muslim fashion. Data processing and analysis using SPSS 26. Researchers tested the validity and

reliability with factor analysis using SPSS. A validity test was carried out by looking at the measurement values of Kaiser-Meyer-Olkin (KMO) and Measure of Sampling Adequacy (MSA). KMO and MSA values above 0.5 indicate that the factor analysis is appropriate (Williams et al., 2010). Reliability test using Cronbach's Alpha measurement. Cronbach's Alpha value close to 1 indicates the reliability test is getting better (J. F. Hair et al., 2014). After analyzing the results of the pilot study, value co-creation, e-service quality, customer satisfaction, and patronage intention are all declared valid. Meanwhile, the brand image variable from 6 questions leaves 5 valid questions. The customer perceived value variable from 7 questions is 6, which is declared valid. The religiosity variable from 11 questions only 7 questions is valid. Thus the number of questions in this study amounted to 55 items. Table 1 shows measurement items and sources.

3.3. Data analysis

This study is a quantitative study using the Structural Equation Model (SEM) method, with data processing and analysis using SmartPLS 3.0 software. Partial Least Squares Structural Equation Modeling (PLS-SEM) was chosen because this study has a second order variable with a reflective-formative relationship. In this study, the value co-creation variable with dimensions of information seeking, information sharing, responsible behavior, feedback, advocacy, helping, and tolerance is a second order construct with a reflective-formative type. The model which is complex and has hierarchical latent variable type 2, which is reflective-formative, is very suitable for using PLS-SEM (Becker et al., 2012). The researcher uses the (extended) repeated indicators approach to evaluate the results of high-level construction in PLS-SEM because it produces the smallest bias compared to the two-stage approach (Sarstedt et al., 2019).

Data analysis in PLS-SEM is carried out in 2 stages, namely the evaluation of the measurement model and the evaluation of the structural model (Hair et al., 2017). The first step is to analyze the measurement model to assess the validity and reliability of the constructs. In the reflective measurement model, convergent validity was tested using Loading Factor (LF), Composite Reliability (CR), and Average Variance Extracted (AVE). According to Hair et al. (2017), the threshold values are LF 0.70, CR 0.70, and AVE 0.50. Meanwhile, discriminant validity was tested using the Fornell-Larcker Criterion method by comparing the square root of the AVE of each variable with other latent variables. Discriminant validity can be accepted if the square root of AVE is higher than the correlation between other constructs (Fornell & Larcker, 1981). Discriminant validity ensures that a given construct differs from the other constructs of a model (Henseler et al., 2015). The evaluation of the formative measurement model is carried out by looking at the size and significance of indicator weights and the indicator multicollinearity test (Hair et al., 2020). According to Garson (2016), if the weight is not significant (p < 0.01) but has a loading factor 0.5, it can still be included in the model.

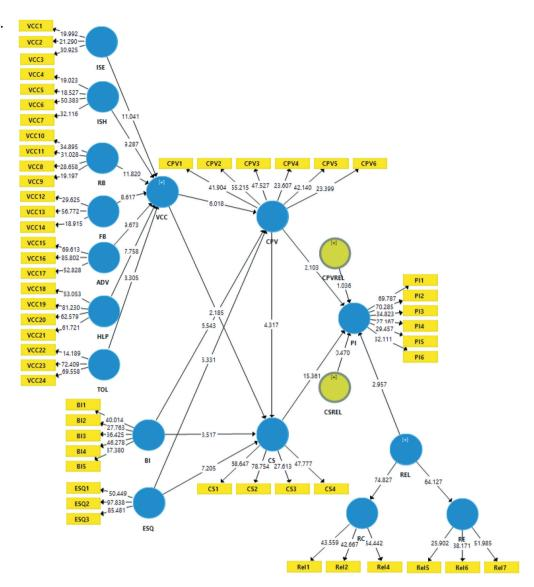
The steps in the assessment of the structural model are evaluating the collinearity of the structural model, examining the size and significance of the path coefficients, and evaluating the quality of the model based on the R-square adjusted. The multicollinearity test on the structural model uses the inner Variance Inflation Factor (VIF) with a threshold value of VIF below 3.3 (Kock, 2017). The bootstrap method is used to test the hypothesis based on the significance of the path coefficients. For a significance level of 5%, the T-statistic value is at least 1.96 for the hypothesis to be supported (Hair et al., 2017). Finally, the researcher evaluated the quality of the model based on the adjusted R-square with a substantial R-square value of 0.67 or higher (Chin, 1998).

4. Result

4.1. Respondent profiles

Respondents of this research are Muslim fashion customers of Mamanda, Shafeeya, RH, Michan, and Falova brands, with a total of 301 respondents. The majority of respondents were women (85.7%), 36–44 years old (48.8%), most of whom resided on the Island of Java (72.1%), with

Figure 2. Path Diagram T-Value.



a housewife occupation (51.8%) and undergraduate education (59.5%). Most of the respondents spent < Rp 500,000 per month (55.5%) for Muslim fashion with a frequency of purchases within 6 months as much as 2x (40.2%). The sociodemographic profile of respondents has been displayed in Table 2.

4.2. Measurement model

The construct validity and reliability test on the reflective measurement model were carried out based on recommendations from Hair et al. (2017), where the loading factor value required in SmartPLS 3.0 is 0.70 and cronbach's alpha is 0.60. The measurement of construct validity in this study can be accepted and declared valid because most indicators in each variable have a loading factor value above 0.70, and only the REL3 indicator has a loading factor of less than 0.70, namely 0.64 (therefore eliminated). The value of Cronbach's alpha obtained in this study ranged from 0.702 to 0.918, which indicates is reliable.

The calculation results of Composite Reliability (CR) and Average Variance Extracted (AVE) in this study can be said to meet the overall requirements. According to Hair et al. (2017), the threshold values are CR 0.70 and AVE 0.50. Calculation results for CR and AVE for information seeking



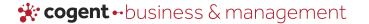
	Freq	%		Freq	%
Gender			Marital Status		
Female	258	85.7	Single	11	3.7
Male	43	14.3	Married	290	96.3
Age Ranges			Purchase in 6 Months		
18-26 years	10	3.3	2x	167	55.5
27-35 years	131	43.5	3x	68	22.6
36-44 years	147	48.8	4x	24	8.0
45-53 years	13	4.3	> 4x	42	14.0
Area of Residence			Latest Education		
Java	218	72.4	Junior High Graduate	4	1.3
Sumatra	27	9.0	Senior High Graduate	42	14.0
Borneo	16	5.3	Associate's degree	46	15.3
Sulawesi	22	7.3	Bachelor's degree	179	59.5
Papua	13	4.3	Master's degree	23	7.6
Nusa Tenggara	5	1.7	Doctoral degree	7	2.3
Occupation			Fashion Shopping Monthly (IDR)		
Student	13	4.3	< 500 K	167	55.5
Private employee	60	19.9	> 500 K— 1,000 K	73	24.3
Civil servant	27	9.0	> 1,000 K— 1,500 K	18	6.0
Self-employed	35	11.6	> 1,500 K— 11 2,000 K		3.7
Housewife	156	51.8	> 2,000 K	32	10.6
Others	10	3.3			

(CR = 0.834; AVE = 0.626), information sharing (CR = 0.857; AVE = 0.602), responsible behavior (CR = 0.855; AVE = 0.597), feedback (CR = 0.843; AVE = 0.643), advocacy (CR = 0.931; AVE = 0.818), helping (CR = 0.942; AVE = 0.802), tolerance (CR = 0.887; AVE = 0.725), brand image (CR = 0.917; AVE = 0.688), e-service quality (CR = 0.941; AVE = 0.841), customer perceived value (CR = 0.927; AVE = 0.681), customer satisfaction (CR = 0.922; AVE = 0.748), religiosity (CR = 0.890; AVE = 0.573), and patronage intention (CR = 0.930; AVE = 0.690). Table 3 shows construct reliability and convergent validity. The Discriminant Validity test using the Fornell-Larcker Criterion method is declared valid because the AVE root of each latent variable is higher than the correlation with other latent variables (Fornell & Larcker, 1981). The results of the discriminant validity test can be seen in Table 4.

In this study, value co-creation is the second-order construct with reflective-formative type. First-order constructs were reflective, and the relationships between value co-creation dimension (first-order constructs) and value co-creation variable (second-order constructs) were formative. Therefore the measurement model was scrutinized through significance weight and



Constructs	Indicator	Loading Factor	Cronbach's Alpha	CR	AVE	
Information	VCC1	0.767	0.702	0.834	0.626	
Seeking (ISE)	VCC2	0.784				
	VCC3	0.821				
Information	VCC4	0.730	0.779	0.857	0.602	
Sharing (ISH)	VCC5	0.705				
	VCC6	0.852				
	VCC7	0.808				
Responsible	VCC8	0.776	0.775	0.855	0.597	
Behavior (RB)	VCC9	0.727				
	VCC10	0.809				
	VCC11	0.777				
Feedback (FB)	VCC12	0.805	0.722	0.843	0.643	
	VCC13	0.866				
	VCC14	0.727				
Advocacy (ADV)	VCC15	0.895	0.888	0.931	0,818	
	VCC16	0.934				
	VCC17	0.883				
Helping (HLP)	VCC18	0.872	0.918	0.942	0.802	
	VCC19	0.920				
	VCC20	0.896				
	VCC21	0.894				
Tolerance (TOL)	VCC22	0.729	0.809	0.887	0.725	
	VCC23	0.909				
	VCC24	0.904				
Brand Image (BI)	BI1	0.829	0.887	0.917	0.688	
(11)	BI2	0.810				
	BI3	0.837				
	BI4	0.847				
	BI5	0.824				
E-Service Quality (ESQ)	ESQ1	0.886	0.905	0.941	0.841	
Quully (ESQ)	ESQ2	0.940				
	ESQ3	0.924				



Constructs	Indicator	Loading Factor	Cronbach's Alpha	CR	AVE
Customer	CPV1	0.823	0.906	0.927	0.681
Perceived Value (CPV)	CPV2	0.872			
	CPV3	0.863			
	CPV4	0.753			
	CPV5	0.847			
	CPV6	0.771			
Constructs	Indicator	Loading Factor	Cronbach's Alpha	CR	AVE
Customer Satisfaction (CS)	CS1	0.903	0.886	0.922	0.748
	CS2	0.906			
	CS3	0.778			
	CS4	0.865			
Religious	REL1	0.860	0.809	0.887	0,723
Commitment (RC)	REL2	0.837			
	REL3	0.640			
	REL4	0.853			
Religious	REL5	0.814	0.804	0.885	0.719
Experiential (RE)	REL6	0.845			
	REL7	0.883			
Patronage	PI1	0.873	0.910	0.930	0.690
Intention (PI)	PI2	0.888			
	PI3	0.822			
	PI4	0.784			
	PI5	0.801			
	PI6	0.810			

multicollinearity test. The weights were significant (p < 0.01) except for VCC16, VCC19, and VCC20. According to Garson (2016), if the weight is not significant but has a loading factor \geq 0.5, it can still be included in the model. Value co-creation as a formative model is declared valid because there is no multicollinearity between indicators (VIF<5). Table 5 shows formative measurement model evaluation.

4.3. Structural model evaluation

After the measurement model test is declared valid and reliable, the structural model evaluation is carried out to test the proposed hypothesis. First, we perform a multicollinearity test to ensure no Common Method Bias (CMB) in PLS-SEM. The multicollinearity test on the structural model uses the inner Variance Inflation Factor (VIF) with a tolerance value of VIF below 3.3 (Kock, 2017). VIF values range from 1.701 to 3.050, so there is no problem with multicollinearity (Table 6).

Hypothesis testing using the bootstrap method based on the significance of the path coefficient (Figure 2). For the 5% significance level, the T-statistic value should be 1.96 or higher so that the

Table	e 4. Dis	crimin	ant va	lidity((Fornel	ll-Larc	ker Cri	terion)						
	ADV	BI	CPV	cs	ESQ	FB	HLP	ISE	ISH	ΡI	RB	RC	RE	TOL
ADV	0.904													
BI	0.518	0.829												
CPV	0.522	0.765	0.825											
CS	0.448	0.733	0.746	0.865										
ESQ	0.380	0.664	0.661	0.738	0.917									
FB	0.563	0.537	0.531	0.474	0.446	0.802								
HLP	0.707	0.433	0.453	0.392	0.256	0.495	0.895							
ISE	0.484	0.542	0.519	0.503	0.392	0.455	0.404	0.791						
ISH	0.477	0.504	0.486	0.455	0.340	0.524	0.502	0.609	0.776					
PI	0.410	0.679	0.700	0.842	0.676	0.449	0.343	0.485	0.414	0.831				
RB	0.543	0.527	0.582	0.512	0.449	0.678	0.540	0.495	0.655	0.502	0.773			
RC	0.339	0.467	0.506	0.443	0.381	0.449	0.268	0.362	0.409	0.502	0.403	0.850		
RE	0.356	0.455	0.506	0.441	0.511	0.410	0.210	0.417	0.310	0.465	0.434	0.592	0.848	
TOL	0.355	0.383	0.391	0.365	0.314	0.278	0.410	0.124	0.232	0.360	0.295	0.297	0.181	0.852

ADV: Advocacy, BI: Brand Image, CPV: Customer Perceived Value, CS: Customer Satisfaction, ESQ: E-Service Quality, FB: Feedback, HLP: Helping, ISE: Information Seeking, ISH: Information Sharing, PI: Patronage Intention, RB: Responsible Behavior, RC: Religious Commitment, RE: Religious Experiential, TOL: Tolerance.

hypothesis is supported (Hair et al., 2017). Based on the hypothesis test, nine hypotheses (H1-H9) were supported, while two hypotheses (H10 and H11) were below the threshold of 1.96 is rejected. The results show significant positive influence of value co-creation on customer perceived value (t = 6.018, p < 0.05), value co-creation on customer satisfaction (t = 2.185, p < 0.05), brand image on customer perceived value (t = 6.543, p < 0.05), brand image on customer satisfaction (t = 3.517, p < 0.05), e-service quality on customer perceived value (t = 5.331, p < 0.05), e-service quality on customer satisfaction (t = 7.205, p < 0.05), customer perceived value on customer satisfaction (t = 4.317, p < 0.05), customer perceived value on patronage intention (t = 2.103, p < 0.05), and customer satisfaction on patronage intention (t = 15.361, p < 0.05). Meanwhile, the results showed that religiosity did not have a significant effect as a moderating relationship between customer perceived value on patronage intentions (t = 1.036, p > 0.05)and moderating the relationship between customer satisfaction on patronage intentions (t = 0.470, p > 0.05). Table 7 shows the results of hypothesis testing.

Evaluation of model quality based on R-square adjusted. The value of R^2 adjusted shows how much the independent variable can explain the dependent variable. According to Chin (1998), a substantial R^2 value is 0.67 or higher. Customer Perceived Value (CPV) has an R^2 value of 0.672. Thus it can be interpreted that 67.2% of the variance of Customer Perceived Value (CPV) can be explained by Value Co-Creation (VCC), Brand Image (BI), and E-Service Quality (ESQ). In comparison, the remaining 32.8% can be explained by other variables not included in this study. The adjusted R^2 value obtained from the customer perceived value is substantial. Similarly, 2 dependent variables shows R-square substantial: Customer Satisfaction (CS) 0.692 and patronage intention (PI) 0.736. Table 8 shows the test of R-square.

5. Discussion

This study explores and empirically examines the effect of value co-creation, brand image, and e-service quality on patronage intentions, with the mediation of customer perceived value and customer satisfaction moderated by religiosity. The relationship between value co-creation that

Formative Construct	Reflective Constructs	Weights	Loading Factor	VIF
'alue Co-Creation	VCC1	0.078***	0.515	1.556
(VCC)	VCC2	0.105***	0.536	1.585
	VCC3	0.094***	0.634	1.775
	VCC4	0.050***	0.521	1.800
	VCC5	0.067***	0.516	1.788
	VCC6	0.056***	0.633	2.243
	VCC7	0.057***	0.702	2.254
	VCC8	0.039**	0.621	1.952
	VCC9	0.107***	0.582	1.702
	VCC10	0.077***	0.696	2.459
	VCC11	0.088***	0.662	1.875
	VCC12	0.064***	0.627	2.114
	VCC13	0.097***	0.721	2.241
	VCC14	0.085***	0.513	1.697
	VCC15	0.084***	0.725	3.010
	VCC16	0.034	0.747	4.051
	VCC17	0.097***	0.679	3.185
	VCC18	0.050**	0.686	3.346
	VCC19	0.044	0.696	4.401
	VCC20	0.035	0.657	3.839
	VCC21	0.052**	0.683	3.488
	VCC22	0.052***	0.310	1.635
	VCC23	0.059***	0.462	2.769
	VCC24	0.081***	0.456	2.739

^{*}p < 0.10, **p < 0 .05, ***p < 0.01.

positively affects customer perceived value is examined more deeply through this study. Several previous studies have shown that customer participation in the value co-creation process will make customers part of the company so that in addition to adding value to the company, it also provides benefits for customers in the form of value and experience gained during the value co-creation process (Vega-Vazquez et al., 2013; Chiu et al., 2015). The collaborative process of value co-creation in the Muslim fashion industry will prompt additional value that customers will get in item quality and item details that take after customer wishes. When customers exchange information, provide ideas and input to the company, the suitability of the perceived value obtained will be better because the customer has a clear reference value regarding the Muslim fashion product created. The higher the involvement of customers in value co-creation, the higher the customer perceived value in terms of the compatibility between the quality of the product received and the price paid. The results of this study have validated that value co-creation has a positive effect on customer perceived value. This is consistent with the study conducted by Chiu et al. (2019) which explains that when customers benefit from value co-creation, customers will get a higher perceived value.




Table 6. Construct Co	Table 6. Construct Collinearity Evaluation (Inner VIF)							
Constructs	CPV	CS	PI					
VCC	1.873	2.129						
BI	2.451	2.967						
ESQ	1.815	1.988						
CPV		3.050	2.787					
CS			2.462					
REL			1.701					

This study also found a positive effect of value co-creation on customer satisfaction. When customers provide ideas and information about Muslim fashion products that match their needs and desires, satisfaction will arise in themselves when customers get these products. Satisfaction occurs because the customer is part of the creation of the product, thus creating a feeling of pride and satisfaction in the customer for using Muslim fashion products that come from their ideas. This is in line with Grissemann and Stokburger-Sauer (2012) statement where more customers are satisfied with the results of their value co-creation compared to customers who are dissatisfied with their creations. These findings are also supported by several previous researchers where customer participation in value co-creation positively and significantly affect customer satisfaction (Navarro et al., 2016; Kim et al., 2019; Opata et al., 2019; Yang et al., 2019).

The next result found in this exploration is that brand image positively influences customer perceived value. A better brand image with its strength and uniqueness will increase the customer perceived value of Muslim fashion products. Significantly when the Muslim fashion business grows rapidly, products that only follow trends are not enough. Fashion products with unique characteristics will be more attractive to customers because they give a deep impression. This brand image plays an essential role in influencing the customer's mindset, including assessing whether the attributes in Muslim fashion products follow the existing values in customer perceptions. Muslim fashion customers view the brand image more towards functionality or utilitarian value, not an egocentric image that can show their identity or hedonic value. According to Lien et al. (2015) and Afriani et al. (2019), brands with an attractive image can increase customer trust and perceptions of products that will encourage purchase intentions. The finding that brand image has a significant effect on customer perceived value contributes to corroborating several similar (Abu Elsamen, 2015; Kim et al., 2017; Huang et al., 2019).

The brand image also has a positive effect on customer satisfaction. Where brand image affects customer decision making through cognitive influence, if customers make purchases based on decisions based on the belief that the products purchased are of high quality and have advantages, the customers will feel satisfied. Differences in perceptions and preferences of customers towards a Muslim fashion brand will make a difference in the level of satisfaction received. Customers who see a brand as having a good image and according to their preferences will like the product. If the product received turns out to be less attractive, customer satisfaction would be reduced. These findings can provide scientific contributions and strengthen previous findings that brand image has a positive correlation with customer satisfaction (Song et al., 2019; Jung et al., 2020; Rahi et al., 2020).

This study also found that the e-services quality has a positive relationship with the customer perceived value. E-services play an essential role in shaping customer perceptions, especially in providing information about the product to be purchased. The better the quality of e-services owned by the online store, the more competent it will be to facilitate information search activities



Hypothesis	Path	T-Statistics	p values	Result
	Main Paths			
H1	Value Co-Creation → Customer Perceived Value	6.018	0.000	Supported
H2	Value Co-Creation → Customer Satisfaction	2.185	0.029	Supported
H3	Brand Image → Customer Perceived Value	6.543	0.000	Supported
H4	Brand Image → Customer Satisfaction	3.517	0.000	Supported
H5	E-Service Quality → Customer Perceived Value	5.331	0.000	Supported
H6	E-Service Quality → Customer Satisfaction	7.205	0.000	Supported
H7	Customer Perceived Value → Customer Satisfaction	4.317	0.000	Supported
H8	Customer Perceived Value → Patronage Intention	2.103	0.036	Supported
H9	Customer Satisfaction → Patronage Intention	15.361	0.000	Supported
	Moderation Effect			
H10	Customer Perceived Value* Religiousity → Patronage Intention	1.036	0.301	Not Supported
H11	Customer Satisfaction* Religiousity → Patronage Intention	0.470	0.638	Not Supported

and purchase transactions. With the complete fulfilment of the information needed by the customer, the customer will get a better perception of the value of Muslim fashion products being marketed. This will affect customer decisions in buying Muslim fashion products online, often based on good quality e-services that can meet customer perceived product value in terms of economy, benefits, and quality. These findings follow the study conducted by Jiang et al. (2016), Tsao et al. (2016), and Rodríguez et al. (2020) regarding the positive influence of e-service quality on customer perceived value.

The e-services quality also has a positive influence on customer satisfaction. With the e-services quality provided by e-retailers in the form of easy access for customers to obtain product information, a pleasant online shopping experience, and ease of transaction will provide a positive emotional response in the form of satisfaction in the customer. The frequency of customers visiting Muslim fashion online shops and the customer's shopping experience while interacting online will



Table 8. Test of R-Square		
Dependent Variable	Independent Variable	R ² Adjusted
Customer Perceived Value (CPV)	Value Co-Creation (VCC)	0.672
	Brand Image (BI)	
	E-Service Quality (ESQ)	
Customer Satisfaction (CS)	Value Co-Creation (VCC)	0.692
	Brand Image (BI)	
	E-Service Quality (ESQ)	
	Customer Perceived Value (CPV)	
Patronage Intention (PI)	Customer Perceived Value (CPV)	0.736
	Customer Satisfaction (CS)	
	Religiousity (REL)	

affect the level of satisfaction obtained by customers. The level of customer satisfaction will be different from one another. According to Rita et al. (2019), the online store must have a visually attractive design, easy to understand and provide relevant information about the product to provide satisfaction for customers who visit it. The results of this study strengthen empirical studies that have also been carried out by several analysts regarding the effect of e-service quality on customer satisfaction (Kundu & Datta, 2015; Kim, 2019; Zarei et al., 2019).

The results of this study offer a scientific contribution to the positive influence of customer perceived value on customer satisfaction. This is because providing functional value to customers in the form of benefits and good quality Muslim fashion products can lead to satisfaction in customers. Because basically, the key to customer satisfaction lies in the way marketers identify and market products that match what customers need (Karani et al., 2019). So retailers need to provide superior value in their products to produce customer satisfaction (Kesari & Atulkar, 2016). In addition, the customer perceived value is a cognitive evaluation, while customer satisfaction is a form of emotional response. The majority of cognitive evaluation precedes emotional response, this is evidenced in this study where the customer perceived value is a positive antecedent of customer satisfaction. This finding reinforces previous research on the positive impact of customer perceived value on customer satisfaction (Yang & Peterson, 2004; Chen & Tsai, 2008; El-Adly & Eid, 2016; Slack et al., 2020).

Another thing explored in this study is that the customer perceived value positively affects patronage intentions. The perceived value of each customer will be different depending on the information obtained when evaluating a product. The desire to repurchase will also be different for each individual. When Muslim fashion products have a positive value in terms of quality and benefits, customers will be willing to buy products, visit stores, and recommend products to others. Customers will tend to repurchase in the future if the customer's perception exceeds what is expected (Liu et al., 2009), in addition to the convenience and trust of customers in the store (Punuindoong & Anindita, 2020). The findings in this study corroborate what several researchers have done in providing similar evidence, namely that there is a correlation between customer perceived value and patronage intentions (Jamal & Sharifuddin, 2015; Rahman et al., 2016; Mathur & Gupta, 2019; Kusumawati et al., 2020).

On the other hand, customer satisfaction also positively influences patronage intentions. Customers who are satisfied with previous purchases or satisfied with using a Muslim fashion product tend to repurchase at the same online store and make purchases of the same product or different products with the same brand. Even customers who are satisfied with the product's



performance, apart from buying and revisiting the store, will be willing to recommend the product to others (Elizar et al., 2020). Store and product attributes also influence customer satisfaction, which will affect patronage intentions (Nair, 2018). This study corroborates the similar results obtained by previous researchers where customer satisfaction is directly proportional to patronage intentions (Hu et al., 2019; Deb et al., 2020; Kusumawati et al., 2020).

In the context of religiosity as moderation, it was found that religiosity did not significantly strengthen the relationship between customer perceived value and patronage intentions. This is because Muslim fashion is no longer synonymous with fulfilling the need for clothing per Islamic law but shifting to fulfilling the need to look trendy and stylish. According to Blommaert and Varis (2015), the phenomenon of "hijabistas", or the use of Muslim fashion, has become the identity and lifestyle of Muslims by following existing fashion trends. So that religious and non-religious customers will use Muslim fashion products as part of their lifestyle.

In Indonesia, where 87% of the population is Muslim, fashion companies have designed their products according to the provisions of Islamic law. Religious customers no longer base purchasing decisions on the Shari'a provisions but the benefits and quality of Muslim fashion products. Likewise, customers who are not religious will revisit online stores to buy Muslim fashion products based on product designs that follow trends and product advantages that match their perceived value. This is in accordance with the discoveries of Kusumawati et al. (2019), which observed that the level of customer religiosity did not influence patronage intention. Customers who already have a high perception of value for Muslim fashion products will continue to buy products and visit online stores without being influenced by customer religiosity.

Another result of this study shows that religiosity does not strengthen the relationship between customer satisfaction and patronage intentions. In Indonesia, the increasing number of Muslim fashion users is influenced by modern fashion and design in products, and religiosity is no longer the primary determinant of purchasing decisions for Muslim fashion products (Arifah et al., 2017). Modern designs that follow growing fashion trends make Muslim fashion products can be used by anyone, young or old, religious or not, and used in various events. The majority of Muslim fashion companies in Indonesia currently provide a variety of Muslim fashion choices that can facilitate customers who have different preferences.

Customers with a high level of religiosity like Muslim fashion products with simple designs, dark colours, and emphasize functionality. Meanwhile, customers with a low level of religiosity like Muslim fashion products with fashionable designs, bright colors, and various motifs that can support their appearance and follow existing trends. The availability of a choice of Muslim fashion models according to customer preferences makes customers who are satisfied with the products purchased return to visit the online store without any influence from the level of religiosity owned by the customer. This interesting finding supports previous research conducted by Farrag and Hassan (2015), where religiosity does not have a significant effect on patronage intentions on Muslim fashion products.

6. Conclusion

The majority of the hypotheses developed in this study have been successfully proven, where value co-creation, brand image, and e-service quality indirectly affect patronage intentions mediated by customer perceived value and customer satisfaction. The higher the participation of Muslim fashion customers in value co-creation, the higher the customer perceived value and customer satisfaction that will encourage patronage intentions. Customers will repurchase Muslim fashion products at the same online store if the manufacturer succeeds in providing unique and different attributes to their products and improving the quality of their e-services. On the other hand, the level of patronage intention is not influenced by the level of religiosity owned by Muslim fashion customers. Meanwhile, religiosity does not have a significant effect in strengthening the



relationship between customer perceived value and patronage intentions and the relationship between customer satisfaction and patronage intentions.

6.1. Theoretical implications

Value co-creation emerged as an important subject in marketing since the development of the concept of Service-Dominant Logic. Vargo and Lusch (2016) develop the basic premise in value co-creation, where value is created jointly by many factors, including customers as beneficiaries of the value itself. This study enriches the marketing literature by showing how customers in online platforms actively participate during the value co-creation process by considering customer perceived value and customer satisfaction. Understanding of value co-creation through online social platforms is still limited due to changes in customer shopping behavior from visiting stores to online shopping since the COVID-19 pandemic. This research is empirical evidence of the modified Service-Dominant Logic concept where customers can offer a value proposition and engage in the value creation process (Vargo & Lusch, 2016). Our research delves deeper into the value co-creation that drives the development of new products in the fashion industry so as to increase customer patronage intentions. Our findings can expand the value co-creation literature, which has been mostly researched in the service sector and has not focused much on the non-service sector such as the fashion industry.

This research has vast theoretical implications. This study also increases knowledge about online patronage intentions by identifying factors that influence it such as value co-creation, brand image, and e-services quality. Holistically, these three factors play an important role in increasing customer patronage intentions through the perception of customer value and customer satisfaction which has been proven in our findings. In a previous limited study, researchers explored how the COVID-19 pandemic is changing purchasing decisions and habits including purchasing patterns related to customer cognitive attitudes (Rydell & Kučera, 2021; Watson & Popescu, 2021). This study has succeeded in identifying parameters of the quality of electronic services such as information retrieval services, transaction services, fulfillment services, and after-sales services that can affect customers' cognitive attitudes in deciding to purchase online during this pandemic. This point confirms Xu et al. (2017) statement that e-service offerings in the form of accessibility, convenience, and availability of information are sources of customer satisfaction in online shopping that affect customer buying behavior. The empirical findings in this study also show that customer satisfaction has a greater influence on online patronage intentions than customer value perceptions. According to Mitra and Jenamani (2020) online brand image through strength, uniqueness, and brand preference can be used as a benchmark for customer perception. Furthermore, our findings support the use of brand image through the characteristics of fashion products that can be distinguished from other brands, have brand personality, and have benefits for customers that are proven to increase customer value perceptions.

6.2. Managerial implications

This study provides several managerial implications. First, value co-creation can be applied to the non-service sector industry, which in this study is represented by the Muslim fashion industry, where customers are involved in creating and innovating Muslim fashion products that can generate more value and benefits for customers. Companies need to provide a conducive environment to feel comfortable sharing information, ideas, and input about the products to be created. The value co-creation process must also be supported by a good information system where customers can access information regarding the types and specifications of raw materials to be used. Transparency and communication are needed during the value co-creation process to maximize the exchange of information between the company and customers regarding the Muslim fashion products that will be created. Customers' ideas and creativity will be integrated with the company's resources to produce Muslim fashion products with superior value. Companies that implement value co-creation will have a sustainable competitive advantage compared to companies that still use a company-centric or product-centric paradigm. The company will have



more ideas regarding the design of Muslim fashion products and can strengthen marketing relationships with customers.

Second, e-services play an important role in the digital marketing era. Companies need to create applications or websites, or other types of e-services that are easily accessible to customers. So that customers can easily find information and share information that can increase customer perceptions of product value and increase customer intentions to purchase Muslim fashion products online. The information provided by the company regarding Muslim fashion products must be complete, accurate, and updated, as well as provide room for customers to give reviews of the products offered. So that customers can make purchasing decisions through the Zero Moment of Truth that customers get when interacting with e-services owned by online stores. Apart from product information, the e-services quality provides a pleasant shopping experience for Muslim fashion customers by providing aesthetic value to the website in the form of typography, placement and selection of product images, as well as providing easy-to-access menu navigation for customers. A good e-service must also be able to provide information about the stages of purchasing, the delivery process, handling problems, and returning Muslim fashion products if they are damaged during shipping.

The third managerial implication is that this research can be input for Muslim fashion designers or entrepreneurs to produce fashion products that look at trends and consider quality and benefits that can improve product image in customer perception. Because Muslim fashion customers see products from utilitarian values, product designs must have functionality that follows customers' needs. The need for early identification of customer needs for Muslim fashion products in order to create quality products that can satisfy customers and have a better image than competitors.

6.3. Limitations and future research

This research still has several limitations that require to be improved. First, this research was conducted in the Muslim fashion industry, which does not necessarily describe the condition of the non-service industry as a whole. So that future research can be focused on different non-service industries to gain a broader insight into customer participation in value co-creation for the nonservice sector. Second, this study only looks at customer participation in value co-creation without considering its antecedents. Therefore, future research can enrich this literature by adding antecedents to value co-creation. Third, this research stops at the intention of patronage, which is the ultimate goal of the study. Furthermore, the researcher recommends further research by adding the consequences of patronage intentions such as customer loyalty. Fourth, the research was conducted by involving customers without classifying the customers involved. So that future research can add moderating variables such as fashion involvement for high-involvement and lowinvolvement customers. In this study, religiosity was measured using measurements that were generally not specific to Islam. In the future, the Islamic religiosity measurement scale can be used if the respondents involved are Muslims. The final suggestion for further researchers is that the measurement of religiosity is not only seen from the questionnaire, which only reflects the level of individual obedience to their religion, but also looks at the preferences of Muslim fashion products that customers buy, which can reflect customer behavior towards religious products.

Acknowledgements

The authors show appreciation our respondents, to be specific online Muslim fashion customers in Indonesia who have participated in this research.

Funding

The authors received no direct funding for this research.

Author details

Tantri Yanuar Rahmat Syah¹ E-mail: tantri.yanuar@esaunggul.ac.id ORCID ID: http://orcid.org/0000-0003-2127-7036 Dora Olivia¹

Teresa Villace

¹ Esa Unggul University, Jakarta, Indonesia.

Disclosure statement

No potential conflict of interest was reported by the author(s).

Citation information

Cite this article as: Enhancing Patronage Intention on Online Fashion Industry in Indonesia: The Role of Value Co-Creation, Brand Image, and E-Service Quality, Tantri Yanuar Rahmat Syah & Dora Olivia, Cogent Business & Management (2022), 9: 2065790.

References

- Abu Elsamen, A. A. (2015). Online service quality and brand equity: The mediational roles of perceived value and customer satisfaction. *Journal of Internet Commerce*, 14(4), 509–530. https://doi.org/10.1080/15332861.2015.1109987
- Afaq, Z., Gulzar, A., & Aziz, S. (2020). The effect of atmospheric harmony on re-patronage intention among mall consumers: The mediating role of hedonic value and the moderating role of past experience. *Journal of Consumer Marketing*, 37(5), 547–557. https://doi.org/10.1108/JCM-09-2018-2847
- Afriani, R., Indradewa, R., & Syah, T. Y. R. (2019). Brand communications effect, brand images, and brand trust over loyalty brand building at PT Sanko material Indonesia. *Journal of Multidisciplinary Academic*, 3(3), 44–50 https://www.kemalapublisher.com/index.php/ JoMA/article/view/386.
- Agarwala, R., Mishra, P., & Singh, R. (2019). Religiosity and consumer behavior: A summarizing review. *Journal of Management, Spirituality and Religion*, 16(1), 32–54. https://doi.org/10.1080/14766086.2018.1495098
- Ansary, A., & Nik Hashim, N. M. H. (2018). Brand image and equity: The mediating role of brand equity drivers and moderating effects of product type and word of mouth. Review of Managerial Science, 12(4), 969–1002. https://doi.org/10.1007/s11846-017-0235-2
- Arifah, L., Sobari, N., & Usman, H. (2017). Hijab phenomenon in Indonesia: Does religiosity matter? In Competition and cooperation in economics and business (1st ed., pp. 179–186). Routledge.
- Arli, D., Septianto, F., & Chowdhury, R. M. M. I. (2020). Religious but not ethical: the effects of extrinsic religiosity, ethnocentrism and self-righteousness on consumers' ethical judgments. *Journal of Business Ethics*, 171(3), 295–316 https://doi.org/10.1007/s10551-019-04414-2.
- Aruan, D. T. H., & Wirdania, I. (2020). You are what you wear: Examining the multidimensionality of religiosity and its influence on attitudes and intention to buy Muslim fashion clothing. *Journal of Fashion Marketing and Management*, 24(1), 121–136. https://doi.org/10.1108/JFMM-04-2019-0069
- Aryati, T. E., & Syah, T. Y. R. (2018). The effect of service quality on patient loyalty mediated by patient satisfaction (a case study on health clinic in Indonesia). IOSR Journal of Business and Management, 20(7), 1–8. https://doi.org/10.9790/487X-2007010108
- Assiouras, I., Skourtis, G., Giannopoulos, A., Buhalis, D., & Koniordos, M. (2019). Value co-creation and customer citizenship behavior. *Annals of Tourism Research* 78, 102742. https://doi.org/10.1016/j.annals.2019.
- Bae, S., Slevitch, L., & Tomas, S. (2018). The effects of restaurant attributes on satisfaction and return patronage intentions: Evidence from solo diners' experiences in the United States. Cogent Business and Management, 5(1), 1493903. https://doi.org/10. 1080/23311975.2018.1493903
- Baker, D. A., & Crompton, J. L. (2000). Quality, satisfaction and behavioral intentions. *Annals of Tourism Research*, 27(3), 785–804. https://doi.org/10.1016/ \$0160-7383(99)00108-5
- Baker, J., Parasuraman, A., Grewal, D., & Voss, G. B. (2002). The influence of multiple store environment cues on perceived merchandise value and patronage

- intentions. *Journal of Marketing*, 66(2), 120–141. https://doi.org/10.1509/jmkg.66.2.120.18470
- Barreda, A. A., Nusair, K., Wang, Y., Okumus, F., & Bilgihan, A. (2020). The impact of social media activities on brand image and emotional attachment: A case in the travel context. *Journal of Hospitality and Tourism Technology*, 11(1), 109–135. https://doi.org/10.1108/JHTT-02-2018-0016
- Bauer, H. H., Falk, T., & Hammerschmidt, M. (2006). eTransQual: A transaction process-based approach for capturing service quality in online shopping. Journal of Business Research, 59(7), 866–875. https:// doi.org/10.1016/j.jbusres.2006.01.021
- Becker, J., Klein, K., & Wetzels, M. (2012). Hierarchical latent variable models in PLS-SEM: guidelines for using reflective-formative type models. *Long Range Planning*, 45(5–6), 359–394 https://doi.org/10.1016/j.lrp.2012.10.001.
- Blommaert, J., & Varis, P. (2015). Culture as accent: The cultural logic of hijabistas. *Semiotica*, 2015(203), 153–177. https://doi.org/10.1515/sem-2014-0067
- Blut, M. (2016). E-Service Quality: Development of a hierarchical model. *Journal of Retailing*, 92(4), 500–517. https://doi.org/10.1016/j.jretai.2016.09.002
- Chae, H., Kim, S., Lee, J., & Park, K. (2020). Impact of product characteristics of limited edition shoes on perceived value, brand trust, and purchase intention; focused on the scarcity message frequency. *Journal* of Business Research, 120 November 2020, 398–406. 2018. https://doi.org/10.1016/j.jbusres.2019.11.040
- Chang, H. H., Wang, Y. H., & Yang, W. Y. (2009). The impact of e-service quality, customer satisfaction and loyalty on e-marketing: Moderating effect of perceived value. Total Quality Management and Business Excellence, 20(4), 423–443 https://doi.org/ 10.1080/14783360902781923.
- Chen, Y., Cottam, E., & Lin, Z. (December 2020). The effect of resident-tourist value co-creation on residents' well-being. *Journal of Hospitality and Tourism Management*, 44 September 2020 , 2019. 30–37. https://doi.org/10.1016/j.jhtm.2020.05.009
- Chen, Z., & Dubinsky, A. J. (2003). A conceptual model of perceived customer value in E-Commerce: A Preliminary Investigation. *Psychology and Marketing*, 20(4), 323–347. https://doi.org/10.1002/mar.10076
- Chen, C. F., & Tsai, M. H. (2008). Perceived value, satisfaction, and loyalty of TV travel product shopping: Involvement as a moderator. *Tourism Management*, 29(6), 1166–1171. https://doi.org/10.1016/j.tourman. 2008.02.019
- Chin, W. W. (1998 The partial least squares approach for structural equation modeling Marcoulides, G. A.). . Modern Methods for Business Research (Mahwah, New Jersey: Lawrence Erlbaum Associates) , 295–336.
- Chiu, W., Kwag, M. S., & Bae, J. S. (2015). Customers as partial employees: The influences of satisfaction and commitment on customer citizenship behavior in fitness centers. *Journal of Physical Education and Sport*, 15(4), 627–633. https://doi.org/10.7752/jpes.2015. 04095
- Chiu, W., Won, D., & Bae, J. S. (2019). Customer value cocreation behaviour in fitness centres: How does it influence customers' value, satisfaction, and repatronage intention? Managing Sport and Leisure, 24(1–3), 32–44 https://doi.org/10.1080/23750472.2019.1579666.
- Choi, Y., Paulraj, A., & Shin, J. (2013). Religion or religiosity: which is the culprit for consumer switching behavior?

 Journal of International Consumer Marketing, 25(4),



- 262-280. https://doi.org/10.1080/08961530.2013.
- Cleveland, M., Laroche, M., & Hallab, R. (2013).
 Globalization, culture, religion, and values:
 Comparing consumption patterns of Lebanese
 Muslims and Christians. *Journal of Business Research*,
 66(8), 958–967. https://doi.org/10.1016/j.jbusres.
 2011.12.018
- Cretu, A. E., & Brodie, R. J. (2007). The influence of brand image and company reputation where manufacturers market to small firms: A customer value perspective. *Industrial Marketing Management*, 36(2), 230–240. https://doi.org/10.1016/j.indmarman.2005. 08.013
- Cronin, J. J., Brady, M. K., & Hult, G. T. M. (2000). Assessing the effects of quality, value, and customer satisfaction on consumer behavioral intentions in service environments. *Journal of Retailing*, 76(2), 193–218. https://doi.org/10.1016/S0022-4359(00)00028-2
- Davis, L., & Hodges, N. (2012). Consumer shopping value: An investigation of shopping trip value, in-store shopping value and retail format. *Journal of Retailing* and Consumer Services, 19(2), 229–239. https://doi. org/10.1016/j.jretconser.2012.01.004
- Deb, M., Sharma, V. K., & Amawate, V. (2020). CRM, Skepticism and Patronage Intention—the mediating and moderating role of satisfaction and religiosity. Journal of Strategic Marketing, 29(4), 316–336 https:// doi.org/10.1080/0965254X.2020.1733048.
- Delener, N. (1990). The effects of religious factors on perceived risk in durable goods purchase decisions. Journal of Consumer Marketing, 7(3), 27–38. https://doi.org/10.1108/EUM0000000002580
- Dewi, A. C., Syah, T. Y. R., & Kusumapradja, R. (2020). The impact of social media brand communication and word-of-mouth over brand image and brand equity. Journal of Multidisciplinary Academic, 4(5), 276–282 https://www.kemalapublisher.com/index.php/JoMA/ article/view/488.
- Drugău-Constantin, A. L. (2019). Is consumer cognition reducible to neurophysiological functioning? *Economics, Management, and Financial Markets*, 14 (1), 9–15. https://doi.org/10.22381/EMFM14120191
- Eggert, A., & Ulaga, W. (2002). Customer perceived value: A substitute for satisfaction in business markets? Journal of Business & Industrial Marketing, 17(2–3), 107–118 https://doi.org/10.1108/ 08858620210419754.
- Eid, R., & El-Gohary, H. (2015). The role of Islamic religiosity on the relationship between perceived value and tourist satisfaction. *Tourism Management*, 46 February 2015, 477–488. https://doi.org/10.1016/j.tourman.2014.08.003
- El-Adly, M. I. (2019). Modelling the relationship between hotel perceived value, customer satisfaction, and customer loyalty. *Journal of Retailing and Consumer Services*, 50 September 2019, 322–332. https://doi. org/10.1016/j.jretconser.2018.07.007
- El-Adly, M. I., & Eid, R. (2016). An empirical study of the relationship between shopping environment, customer perceived value, satisfaction, and loyalty in the UAE malls context. *Journal of Retailing and Consumer Services*, 31 July 2016, 217–227. https://doi.org/10.1016/j.jretconser.2016.04.002
- El-Adly, M. I., & Eid, R. (2017). Dimensions of the perceived value of malls: Muslim shoppers' perspective. International Journal of Retail and Distribution Management, 45(1), 40–56. https://doi.org/10.1108/ IJRDM-12-2015-0188
- Elizar, C., Indrawati, R., & Syah, T. Y. R. (2020). Service quality, customer satisfaction, customer trust, and

- customer loyalty in the service of pediatric polyclinic (case study at private h hospital of East Jakarta, Indonesia). *Journal of Multidisciplinary Academic*, 4 (2), 105–111 https://www.kemalapublisher.com/index.php/JoMA/article/view/442.
- Essoo, N., & Dibb, S. (2004). Religious influences on shopping behaviour: An exploratory study. *Journal of Marketing Management*, 20(7–8), 683–712. https://doi.org/10.1362/0267257041838728
- Farrag, D. A., & Hassan, M. (2015). The influence of religiosity on Egyptian Muslim youths' attitude towards fashion. *Journal of Islamic Marketing*, 6 (1), 95–108. https://doi.org/10.1108/JIMA-04-2014-0030
- Fornell, C., & Larcker, D. F. (1981). Structural equation models with unobservable variables and measurement error: algebra and statistics. *Journal of Marketing Research*, 18(3), 382–388. https://doi.org/ 10.1177/002224378101800313
- Fuentes-Blasco, M., Moliner-Velázquez, B., & Gil-Saura, I. (2017). Analyzing heterogeneity on the value, satisfaction, word-of-mouth relationship in retailing. Management Decision, 55(7), 1558–1577. https://doi.org/10.1108/MD-03-2016-0138
- Gallarza, M. G., Gil-Saura, I., & Holbrook, M. B. (2011). The value of value: Further excursions on the meaning and role of customer value. *Journal of Consumer Behaviour*, 10(4), 179–191. https://doi.org/10.1002/ cb.328
- Garson, G. D. (2016). Partial Least squares: regression and structural equation models. Statistical Associates Publishers.
- Gensler, S., Völckner, F., Egger, M., Fischbach, K., & Schoder, D. (2015). Listen to your customers: Insights into brand image using online consumer-generated product reviews. *International Journal of Electronic Commerce*, 20(1), 112–141. https://doi.org/10.1080/ 10864415.2016.1061792
- González-Mansilla, Ó., Berenguer-Contrí, G., & Serra-Cantallops, A. (2019). The impact of value co-creation on hotel brand equity and customer satisfaction. *Tourism Management*, 75 December 2019, 51–65. https://doi.org/10.1016/j.tourman. 2019.04.024
- Gounaris, S., Dimitriadis, S., & Stathakopoulos, V. (2010). An examination of the effects of service quality and satisfaction on customers' behavioral intentions in e-shopping. *Journal of Services Marketing*, 24(2), 142– 156 https://doi.org/10.1108/08876041011031118.
- Graessley, S., Horák, J., Kováčová, M., Valášková, K., & Poliak, M. (2019). Consumer attitudes and behaviors in the technology-driven sharing economy: motivations for participating in collaborative consumption. Journal of Self-Governance and Management Economics, 7(1), 25–30. https://doi.org/10.22381/ JSME7120194
- Grissemann, U. S., & Stokburger-Sauer, N. E. (2012). Customer co-creation of travel services: The role of company support and customer satisfaction with the co-creation performance. *Tourism Management*, 33 (6), 1483–1492. https://doi.org/10.1016/j.tourman. 2012.02.002
- Hair, J. F., Black, W. C., Babin, B. J., & Anderson, R. E. 2014. Multivariate Data Analysis. Pearson New International Edition, 7th. Pearson Education Limited 89–149
- Hair, J. F., Howard, M. C., & Nitzl, C. (2020). Assessing measurement model quality in PLS-SEM using confirmatory composite analysis. *Journal of Business Research*, 109(August 2019), 101–110 https://doi.org/ 10.1016/j.jbusres.2019.11.069.

- Hair, J. F., Hult, G. T. M., Ringle, C. M., & Sarstedt, M. (2017).
 A primer on partial least squares structural equation modeling (PLS-SEM) (2nd ed.). SAGE Publications, Inc.
- Henseler, J., Ringle, C. M., & Sarstedt, M. (2015). A new criterion for assessing discriminant validity in variance-based structural equation modeling. Journal of the Academy of Marketing Science, 43(1), 115-135. https://doi.org/10.1007/s11747-014-0403-8
- Hofmann, J., Schnittka, O., Johnen, M., & Kottemann, P. (2019). Talent or popularity: What drives market value and brand image for human brands? *Journal of Business Research*, 124 January 2021, 748–758 https://doi.org/10.1016/j.jbusres.2019.03.045.
- Hsieh, M., Pan, S., & Setiono, R. (2004). Product-, corporate-, and country-image dimensions and purchase behavior: A multicountry analysis. *Journal of the Academy of Marketing Science*, 32(3), 251–270. https://doi.org/10.1177/0092070304264262
- Hsin Chang, H., & Wang, H. W. (2011). The moderating effect of customer perceived value on online shopping behaviour. *Online Information Review*, 35 3 333–359 . https://doi.org/10.1108/1468452111115141
- Hu, H. H., Kandampully, J., & Juwaheer, D. D. (2009). Relationships and impacts of service quality, perceived value, customer satisfaction, and image: An empirical study. Service Industries Journal, 29(2), 111–125 https://doi.org/10.1080/02642060802292932.
- Hu, F., Teichert, T., Liu, Y., Li, H., & Gundyreva, E. (2019). Evolving customer expectations of hospitality services: Differences in attribute effects on satisfaction and Re-Patronage. *Tourism Management*, 74 October 2019, 345–357. https://doi.org/10.1016/j.tourman. 2019.04.010
- Huang, L. C., Gao, M., & Hsu, P. F. (2019). A study on the effect of brand image on perceived value and repurchase intention in ecotourism industry. Ekoloji, 28(107), 283–287 http://www.ekolojidergisi.com/arti cle/a-study-on-the-effect-of-brand-image-on-per ceived-value-and-repurchase-intention-in-ecotour ism-5654.
- Hunt, D. M., Geiger-Oneto, S., & Varca, P. E. (2012). Satisfaction in the context of customer co-production: A behavioral involvement perspective. Journal of Consumer Behaviour, 11(5), 347–356. https://doi.org/10.1002/cb.1370
- Jamal, A., & Sharifuddin, J. (2015). Perceived value and perceived usefulness of halal labeling: The role of religion and culture. *Journal of Business Research*, 68 (5), 933–941. https://doi.org/10.1016/j.jbusres.2014. 09.020
- Jiang, L., Jun, M., & Yang, Z. (2016). Customer-perceived value and loyalty: How do key service quality dimensions matter in the context of B2C e-commerce? Service Business, 10(2), 301–317. https://doi.org/10.1007/s11628-015-0269-y
- Jung, J., Kim, S. J., & Kim, K. H. (2020). Sustainable marketing activities of traditional fashion market and brand loyalty. *Journal of Business Research*, 120 November 2020, 294–301. https://doi.org/10.1016/j.ibusres.2020.04.019
- Karani, L. M., Syah, T. Y. R., & Anindita, R. (2019). Influence of service quality and customer satisfaction on customer loyalty in restaurants of the tangerang area. Russian Journal of Agricultural and Socio-Economic Sciences, 92(8), 142–147. https://doi.org/10.18551/ rjoas.2019-08.15
- Keller, K. L. (2009). Building strong brands in a modern marketing communications environment. *Journal of*

- Marketing Communications, 15(2–3), 139–155. https://doi.org/10.1080/13527260902757530
- Kesari, B., & Atulkar, S. (2016). Satisfaction of mall shoppers: A study on perceived utilitarian and hedonic shopping values. *Journal of Retailing and Consumer Services*, 31 July 2016, 22–31. https://doi.org/10.1016/j.jretconser.2016.03.005
- Khan, M. A., Zubair, S. S., & Malik, M. (2019). An assessment of e-service quality, e-satisfaction and e-loyalty: Case of online shopping in Pakistan. South Asian Journal of Business Studies, 8(3), 283–302. https://doi.org/10.1108/SAJBS-01-2019-0016
- Kim, D. J. (2012). An investigation of the effect of online consumer trust on expectation, satisfaction, and post-expectation. *Information Systems and E-Business Management*, 10(2), 219–240. https://doi. org/10.1007/s10257-010-0136-2
- Kim, J. H. (2019b). Imperative challenge for luxury brands: Generation Y consumers' perceptions of luxury fashion brands' e-commerce sites. International Journal of Retail and Distribution Management, 47(2), 220–244
- Kim, N., Chun, E., & Ko, E. (2017). Country of origin effects on brand image, brand evaluation, and purchase intention: A closer look at Seoul, New York, and Paris fashion collection. *International Marketing Review*, 34 (2), 254–271. https://doi.org/10.1108/IMR-03-2015-0071
- Kim, S., Ham, S., Moon, H., Chua, B. L., & Han, H. (2019). Experience, brand prestige, perceived value (functional, hedonic, social, and financial), and loyalty among GROCERANT customers. *International Journal of Hospitality Management*, 77(March), 169–177 https://doi.org/10.1016/j.ijhm.2018.06.026.
- Kim, E., Tang, L., Rebecca, & Bosselman, R. (2019a). Customer perceptions of innovativeness: an accelerator for value co-creation. *Journal of Hospitality and Tourism Research*, 43(6), 807–838 https://doi.org/10.1177/1096348019836273.
- Kock, N. (2017). Common method bias: a full collinearity assessment Method for PLS-SEM. In *Partial Least* Squares Path Modeling (pp. 245–257). Springer. https://doi.org/DOI:10.1007/978-3-319-64069-3
- Kotler, P., Armstrong, G., & Opresnik, M. O. (2018). Principles of Marketing (17th ed.). Pearson.
- Kundu, S., & Datta, S. K. (2015). Impact of trust on the relationship of e-service quality and customer satisfaction. EuroMed Journal of Business, 10(1), 21–46. https://doi.org/10.1108/EMJB-10-2013-0053
- Kuo, Y. F., Wu, C. M., & Deng, W. J. (2009). The relationships among service quality, perceived value, customer satisfaction, and post-purchase intention in mobile value-added services. Computers in Human Behavior, 25(4), 887–896 https://doi.org/10.1016/j. chb.2009.03.003.
- Kusumawati, A., Listyorini, S., Suharyono, & Yulianto, E. (2019). The impact of religiosity on fashion knowledge, consumer-perceived value and patronage intention. Research Journal of Textile and Apparel, 23 (4), 269–290 https://doi.org/10.1108/RJTA-04-2019-0014.
- Kusumawati, A., Listyorini, S., Suharyono, & Yulianto, E. (2020). The Role of religiosity on fashion store patronage intention of Muslim consumers in Indonesia. SAGE Open, 10(2), 215824402092703. https://doi.org/10.1177/2158244020927035
- Lai, F., Griffin, M., & Babin, B. J. (2009). How quality, value, image, and satisfaction create loyalty at a Chinese telecom. *Journal of Business Research*, 62(10), 980–986. https://doi.org/10.1016/j.jbusres.2008.10.015

- Li, Y., & Shang, H. (2020). Service quality, perceived value, and citizens' continuous-use intention regarding e-government: Empirical evidence from China. *Information and Management*, 57(3), 103197. https://doi.org/10.1016/j.im.2019.103197
- Lien, C. H., Wen, M. J., Huang, L. C., & Wu, K. L. (2015).
 Online hotel booking: The effects of brand image, price, trust and value on purchase intentions. *Asia Pacific Management Review*, 20(4), 210–218 https://doi.org/10.1016/j.apmrv.2015.03.005.
- Lin, C. Y. (2019). How does perceived retail service innovativeness affect retail patronage intentions? Creativity and Innovation Management, 28(4), 519–532 https://doi.org/10.1111/caim.12333.
- Liu, Y., Jang, S. C., & Shawn. (2009). Perceptions of Chinese restaurants in the U.S.: What affects customer satisfaction and behavioral intentions? International Journal of Hospitality Management, 28 (3), 338–348 https://doi.org/10.1016/j.ijhm.2008.10. 008.
- Lusch, R. F., & Vargo, S. L. (2006). Service-dominant logic: Reactions, reflections and refinements. Marketing Theory, 6(3), 281–288. https://doi.org/10.1177/ 1470593106066781
- Martenson, R. (2007). Corporate brand image, satisfaction and store loyalty: A study of the store as a brand, store brands and manufacturer brands. *International Journal of Retail and Distribution Management*, 35(7), 544–555 https://doi.org/10.1108/09590550710755921.
- Mathur, T., & Gupta, A. (2019). The impact of dining atmospherics and perceived food quality on customers' re-patronage intention in fast casual restaurants. *Tourism and Hospitality Management*, 25(1), 95–119. https://doi.org/10.20867/thm.25.1.6
- Mathwick, C., Malhotra, N., & Rigdon, E. (2001).

 Experiential value: Conceptualization, measurement and application in the catalog and Internet shopping environment. *Journal of Retailing*, 77(1), 39–56 https://doi.org/10.1016/S0022-4359(00)00045-2.
- Meilhan, D. (2019). Customer value co-creation behavior in the online platform economy. *Journal of Self-Governance and Management Economics*, 7(1), 19–24. https://doi.org/10.22381/JSME7120193
- Mirica, C.-O. (2019). The behavioral economics of decision making: explaining consumer choice in terms of neural events. *Economics, Management, and Financial Markets*, 14(1), 16–22. https://doi.org/10. 22381/EMFM14120192
- Mitra, S., & Jenamani, M. (2020). OBIM: A computational model to estimate brand image from online consumer review. *Journal of Business Research*, 114 June 2020, 213–226. https://doi.org/10.1016/j.jbusres. 2020.04.003
- Mohammed, A., & Rashid, B. (2018). A conceptual model of corporate social responsibility dimensions, brand image, and customer satisfaction in Malaysian hotel industry. Kasetsart Journal of Social Sciences, 39(2), 358–364. https://doi.org/10.1016/j. kiss.2018.04.001
- Mustak, M. (2019). Customer participation in knowledge intensive business services: Perceived value outcomes from a dyadic perspective. *Industrial Marketing Management*, 78 April 2019, 76–87. https://doi.org/10.1016/j.indmarman.2017.09.017
- Nair, S. R. (2018). Analyzing the relationship between store attributes, satisfaction, patronage-intention and lifestyle in food and grocery store choice behavior. International Journal of Retail and Distribution Management, 46(1), 70–89. https://doi. org/10.1108/IJRDM-06-2016-0102

- Navarro, S., Llinares, C., & Garzon, D. (2016). Exploring the relationship between co-creation and satisfaction using QCA. *Journal of Business Research*, 69(4), 1336–1339. https://doi.org/10.1016/j.jbusres.2015. 10.103
- Nisar, T. M., & Whitehead, C. (2016). Brand interactions and social media: Enhancing user loyalty through social networking sites. Computers in Human Behavior, 62(2016), 743–753. https://doi.org/10.1016/ j.chb.2016.04.042
- Notodisurjo, P. S., Syah, T. Y. R., & Anindita, R. (2019). the effect of religiosity moderation to halal logo on increasing Muslim purchase intention in jakarta. Russian Journal of Agricultural and Socio-Economic Sciences, 89(5), 140–147. https://doi.org/10.18551/ rjoas.2019-05.17
- O'Cass, A., Lee, W. J., & Siahtiri, V. (2013). Can Islam and status consumption live together in the house of fashion clothing? *Journal of Fashion Marketing and Management*, 17(4), 440–459 https://doi.org/10.1108/JFMM-03-2013-0023.
- Opata, C. N., Xiao, W., Nusenu, A. A., Tetteh, S., & Asante Boadi, E. (2021). The impact of value co-creation on satisfaction and loyalty: The moderating effect of price fairness (empirical study of automobile customers in Ghana). *Total Quality Management and Business Excellence*, 32(11–12), 1167–1181. https:// doi.org/10.1080/14783363.2019.1684189
- Opata, C. N., Xiao, W., Nusenu, A. A., Tetteh, S., & Opata, E. S. (2019). Customer willingness to participate in value co-creation: The moderating effect of social ties (empirical study of automobile customers in Ghana). Cogent Business and Management, 6(1 1573868 https://doi.org/10.1080/23311975.2019. 1573868).
- Parasuraman, A., & Grewal, D. (2000). The impact of technology on the quality-value-loyalty chain:
 A research agenda. *Journal of the Academy of Marketing Science*, 28(1), 168–174. https://doi.org/10.1177/0092070300281015
- Parasuraman, A., Zeithaml, V. A., & Malhotra, A. (2005). E-S-QUAL a multiple-item scale for assessing electronic service quality. *Journal of Service Research*, 7 (3), 213–233. https://doi.org/10.1177/1094670504271156
- Prahalad, C. K., & Ramaswamy, V. (2004). Co-creation experiences: The next practice in value creation. *Journal of Interactive Marketing*, 18(3), 5–14. https://doi.org/10.1002/dir.20015
- Pranata, A., Syah, T. Y. R., & Anindita, R. (2020). Interpersonal trust impact on moderate customer satisfaction by product quality and brand image. Journal of Multidisciplinary Academic, 4(1 https://www.kemalapublisher.com/index.php/JoMA/article/view/427).
- Prebensen, N. K., & Foss, L. (2011). Coping and co-creating in tourist experiences. *International Journal of Tourism Research*, 13(1), 54–67. https://doi.org/10. 1002/jtr.799
- Punuindoong, S., & Anindita. (2020). Affecting Factors over Repurchase Shop Intention at E-Commerce Industry. *Journal of Multidisciplinary Academic*, 4(2), 77–81 https://www.kemalapublisher.com/index.php/ JoMA/article/view/434.
- Rahi, S., Ghani, M. A., & Ngah, A. H. (2020). Factors propelling the adoption of internet banking: The role of e-customer service, website design, brand image and customer satisfaction. *International Journal of Business Information Systems*, 33(4), 549–569. https://doi.org/10.1504/IJBIS.2020. 105870

- Rahman, M. S., Abdel Fattah, F. A. M., Zaman, M., & Hassan, H. (2018). Customer's patronage decision toward health insurance products: Mediation and multi-group moderation analysis. *Asia Pacific Journal of Marketing and Logistics*, 30(1), 62–83. https://doi.org/10.1108/APJML-12-2016-0248
- Rahman, O., Kwong-Kay Wong, K., & Yu, H. (2016). The effects of mall personality and fashion orientation on shopping value and mall patronage intension.

 Journal of Retailing and Consumer Services, 28

 January 2016, 155–164. https://doi.org/10.1016/j.jretconser.2015.09.008
- Ranjan, K. R., & Read, S. (2016). Value co-creation: Concept and measurement. *Journal of the Academy of Marketing Science*, 44(3), 290–315. https://doi.org/10.1007/s11747-014-0397-2
- Rita, P., Oliveira, T., & Farisa, A. (2019). The impact of e-service quality and customer satisfaction on customer behavior in online shopping. *Heliyon* 5 10, e02690. https://doi.org/10.1016/j.heliyon.2019.
- Rodríguez, P. G., Villarreal, R., Valiño, P. C., & Blozis, S. (2020). A PLS-SEM approach to understanding E-SQ, E-Satisfaction and E-Loyalty for fashion E-Retailers in Spain. *Journal of Retailing and Consumer Services* 57 November 2020, 102201. https://doi.org/10.1016/j.iretconser.2020.102201
- Roggeveen, A. L., & Sethuraman, R. (2020). How the COVID-19 pandemic may change the world of retailing. *Journal of Retailing*, *96*(2), 169–171. https://doi.org/10.1016/j.jretai.2020.04.002
- Rowley, J. (2006). An analysis of the e-service literature: Towards a research agenda. *Internet Research*, 16(3), 339–359. https://doi.org/10.1108/ 10662240610673736
- Rydell, L., & Kučera, J. (2021). Cognitive attitudes, behavioral choices, and purchasing habits during the COVID-19 pandemic. *Journal of Self-Governance and Management Economics*, 9(4), 35–47. https://doi.org/10.22381/jsme9420213
- Ryu, K., Lee, H. R., & Kim, W. G. (2012). The influence of the quality of the physical environment, food, and service on restaurant image, customer perceived value, customer satisfaction, and behavioral intentions. *International Journal of Contemporary Hospitality Management*, 24(2), 200–223 https://doi. org/10.1108/09596111211206141.
- Sarstedt, M., Jr, Cheah, J. F. H., Jun-hwa, C., Becker, J., & Ringle, C. M. (2019). How to specify, estimate, and validate higher-order constructs in PLS-SEM. Australasian Marketing Journal, 27(3), 197–211 https://doi.org/10.1016/j.ausmj.2019.05.003.
- Scuotto, V., Del Giudice, M., Perutadella, M. R., & Tarba, S. (2017). The performance implications of leveraging internal innovation through social media networks: An empirical verification of the smart fashion industry. Technological Forecasting and Social Change, 120 July 2017, 184–194. https://doi.org/10.1016/j.techfore.2017.03.021
- Shankar, V., Smith, A. K., & Rangaswamy, A. (2003). Customer satisfaction and loyalty in online and offline environments. *International Journal of Research* in Marketing, 20(2), 153–175. https://doi.org/10.1016/ S0167-8116(03)00016-8
- Shin, J. I., Chung, K. H., Oh, J. S., & Lee, C. W. (2013). The effect of site quality on repurchase intention in Internet shopping through mediating variables: The case of university students in South Korea. International Journal of Information Management, 33 (3), 453–463. https://doi.org/10.1016/j.ijinfomgt. 2013.02.003

- Shyan Fam, K., Waller, D. S., & Zafer Erdogan, B. (2004).
 The influence of religion on attitudes towards the advertising of controversial products. *European Journal of Marketing*, 38(5/6), 537–555. https://doi.org/10.1108/03090560410529204
- Slack, N., Singh, G., & Sharma, S. (2020). Impact of perceived value on the satisfaction of supermarket customers: Developing country perspective. International Journal of Retail and Distribution Management, 48(11), 1235–1254. https://doi.org/10.1108/IJRDM-03-2019-0099
- Söderlund, M., & Colliander, J. (2015). Loyalty program rewards and their impact on perceived justice, customer satisfaction, and repatronize intentions. *Journal of Retailing and Consumer Services*, 25 July 2015, 47–57. https://doi.org/10.1016/j.jretconser.2015.03.005
- Song, H. J., Wang, J. H., & Han, H. (2019). Effect of image, satisfaction, trust, love, and respect on loyalty formation for name-brand coffee shops. *International Journal of Hospitality Management*, 79 (December 2018), 50–59. https://doi.org/10.1016/j. ijhm.2018.12.011
- Southworth, S. S. (2019). U.S. consumers' perception of Asian Brands' cultural authenticity and its impact on perceived quality, trust, and patronage intention. Journal of International Consumer Marketing, 31(4), 287–301. https://doi.org/10.1080/08961530.2018. 1544528
- Sweeney, J. C., & Soutar, G. N. (2001). Consumer perceived value: The development of a multiple item scale.

 Journal of Retailing, 77(2), 203–220. https://doi.org/10.1016/S0022-4359(01)00041-0
- Thomas, L. J., Brooks, S., & McGouran, C. (2020).

 Antecedents of value co-creation activities for online fashion brands. *Journal of Strategic Marketing*, 28(5), 384–398. https://doi.org/10.1080/0965254X.2018. 1477823
- Tsao, W. C., Hsieh, M. T., & Lin, T. M. Y. (2016). Intensifying online loyalty! The power of website quality and the perceived value of consumer/seller relationship. Industrial Management and Data Systems, 116(9), 1987–2010 https://doi.org/10.1108/IMDS-07-2015-0393
- Tsao, W. C., & Tseng, Y. L. (2011). The impact of electronic-service quality on online shopping behaviour. *Total Quality Management and Business Excellence*, 22(9), 1007–1024 https://doi.org/10.1080/14783363.2011.593869.
- Vargo, S. L., & Lusch, R. F. (2004). Evolving to a new dominant logic of markteing. *Journal of Marketing*, 68 (1), 1–17. https://doi.org/10.1509/jmkg.68.1.1.24036
- Vargo, S. L., & Lusch, R. (2006 Service-dominant logic: What it is, What it is not, What it might be). . The Service Dominant Logic of Marketing: Dialog Debate and Directions 1, (New York: Routledge)), 43–56 9781315699035 https://doi.org/10.4324/ 9781315699035.
- Vargo, S. L., & Lusch, R. F. (2016). Institutions and axioms: An extension and update of service-dominant logic. Journal of the Academy of Marketing Science, 44(1), 5–23. https://doi.org/10.1007/s11747-015-0456-3
- Vătămănescu, E. M., Dabija, D. C., Gazzola, P., Cegarro-Navarro, J. G., & Buzzi, T. (2021). Before and after the outbreak of Covid-19: Linking fashion companies' corporate social responsibility approach to consumers' demand for sustainable products. *Journal of Cleaner Production*, 321 October 2021, 128945 https://doi.org/10.1016/j.jclepro.2021.128945.
- Vega-Vazquez, M., Revilla-Camacho, M. Á., & Cossío-Silva, F. J. (2013). The value co-creation process as a determinant of customer satisfaction.



- Management Decision, 51(10), 1945–1953. https://doi.org/10.1108/MD-04-2013-0227
- Vos, A., Eberhagen, N., Trivellas, P., Skourlas, C., & Giannakopoulos, G. (2014). Electronic service quality in online shopping and risk reduction strategies. *Journal* of Systems and Information Technology, 16(3), 170–186. https://doi.org/10.1108/JSIT-01-2014-0008
- Wang, H., Liu, H., Kim, S. J., & Kim, K. H. (2019). Sustainable fashion index model and its implication. *Journal of Business Research*, 99 (December 2017), 430–437. https://doi.org/10.1016/ j.jbusres.2017.12.027
- Watson, R., & Popescu, G. H. (2021). Will the COVID-19 Pandemic Lead to Long-Term Consumer Perceptions, Behavioral Intentions, and Acquisition Decisions? Economics, Management, and Financial Markets, 16 (4), 70–83. https://doi.org/10.22381/emfm16420215
- Williams, B., Onsman, A., & Brown, T. (2010). Exploratory factor analysis: A five-step guide for novices. *Journal of Emergency Primary Health Care*, 8(3), 1–13. https://doi.org/10.33151/ajp.8.3.93
- Xiao, Q. (2016). Managing E-commerce platform quality and its performance implication: A Multiple-group structural model comparison. *Journal of Internet Commerce*, 15(2), 142–162. https://doi.org/10.1080/ 15332861.2016.1143214
- Xie, J., Tkaczynski, A., & Prebensen, N. K. (2020). Human value co-creation behavior in tourism: Insight from an Australian whale watching experience. *Tourism Management Perspectives*, 184(2020), 231–244. https://doi.org/10.1016/j.tmp.2020.100709
- Xu, X., Munson, C. L., & Zeng, S. (2017). The impact of e-service offerings on the demand of online customers. *International Journal of Production Economics*, 184(2017), 231–244. https://doi.org/10. 1016/j.ijpe.2016.11.012
- Yang, A. J. F., Huang, Y. C., & Chen, Y. J. (2019). The importance of customer participation for high-contact services: Evidence from a real estate agency. Total Quality Management and Business

- Excellence, 30(7-8), 831-847 https://doi.org/10.1080/14783363.2017.1341814.
- Yang, Z., & Peterson, R. T. (2004). Customer perceived value, satisfaction, and loyalty: The role of switching costs. *Psychology and Marketing*, 21(10), 799–822. https://doi.org/10.1002/mar.20030
- Yi, Y., & Gong, T. (2013). Customer value co-creation behavior: Scale development and validation. *Journal* of Business Research, 66(9), 1279–1284. https://doi. org/10.1016/j.jbusres.2012.02.026
- Zamani-Farahani, H., & Musa, G. (2012). The relationship between Islamic religiosity and residents' perceptions of socio-cultural impacts of tourism in Iran: Case studies of Sare'in and Masooleh.

 Tourism Management, 33(4), 802–814. https://doi.org/10.1016/j.tourman.2011.09.003
- Zarei, G., Asgarnezhad Nuri, B., & Noroozi, N. (2019). The effect of Internet service quality on consumers' purchase behavior: The role of satisfaction, attitude, and purchase intention. *Journal of Internet Commerce*, 18(2), 197–220. https://doi.org/10.1080/15332861.2019.1585724
- Zeithaml, V. A. (1988). Consumer perceptions of price, quality, and value: A means-end model and synthesis ofEvidence. *Journal of Marketing*, 52(3), 2–22. https://doi.org/10.1177/002224298805200302
- Zhang, Y., Fiore, A. M., Zhang, L., & Liu, X. (2020). Impact of website design features on experiential value and patronage intention toward online mass customization sites. *Journal of Fashion Marketing and Management*, 25(2), 205–223 https://doi.org/10.1108/JFMM-11-2019-0261.
- Zhang, M., Sun, L., Qin, F., & Wang, G. A. (2020).
 E-service quality on live streaming platforms: Swift guanxi perspective. *Journal of Services Marketing*, 35(3), 312–324 https://doi.org/10.1108/JSM-01-2020-0009.



@ 2022 The Author(s). This open access article is distributed under a Creative Commons Attribution (CC-BY) 4.0 license.

You are free to:

Share — copy and redistribute the material in any medium or format.

Adapt — remix, transform, and build upon the material for any purpose, even commercially.

The licensor cannot revoke these freedoms as long as you follow the license terms.

Under the following terms:



Attribution — You must give appropriate credit, provide a link to the license, and indicate if changes were made. You may do so in any reasonable manner, but not in any way that suggests the licensor endorses you or your use. No additional restrictions

You may not apply legal terms or technological measures that legally restrict others from doing anything the license permits.

Cogent Business & Management (ISSN: 2331-1975) is published by Cogent OA, part of Taylor & Francis Group. Publishing with Cogent OA ensures:

- Immediate, universal access to your article on publication
- · High visibility and discoverability via the Cogent OA website as well as Taylor & Francis Online
- Download and citation statistics for your article
- · Rapid online publication
- Input from, and dialog with, expert editors and editorial boards
- · Retention of full copyright of your article
- Guaranteed legacy preservation of your article
- · Discounts and waivers for authors in developing regions

Submit your manuscript to a Cogent OA journal at www.CogentOA.com

