

More or less aggressive? Robust monetary policy in a New Keynesian model with financial distress

Rafael Gerke (Deutsche Bundesbank)

Felix Hammermann (Deutsche Bundesbank)

Vivien Levvis (Ghent University and Banque Nationale de Belgique)

Discussion Paper Series 1: Economic Studies No 23/2009

Discussion Papers represent the authors' personal opinions and do not necessarily reflect the views of the Deutsche Bundesbank or its staff.

Editorial Board:

Heinz Herrmann Thilo Liebig Karl-Heinz Tödter

Deutsche Bundesbank, Wilhelm-Epstein-Strasse 14, 60431 Frankfurt am Main, Postfach 10 06 02, 60006 Frankfurt am Main

Tel +49 69 9566-0 Telex within Germany 41227, telex from abroad 414431

Please address all orders in writing to: Deutsche Bundesbank, Press and Public Relations Division, at the above address or via fax +49 69 9566-3077

Internet http://www.bundesbank.de

Reproduction permitted only if source is stated.

ISBN 978-3-86558-549-3 (Printversion) ISBN 978-3-86558-550-9 (Internetversion)

Abstract:

This paper investigates the optimal monetary policy response to a shock to collateral when policymakers act under discretion and face model uncertainty. The analysis is based on a New Keynesian model where banks supply loans to transaction constrained consumers. Our results confirm the literature on model uncertainty with respect to a cost-push shock. Insuring against model misspecification leads to a more aggressive policy response. The same is true for a shock to collateral. A preference for robustness leads to a more aggressive policy. Increasing the weight attached to interest rate smoothing raises the degree of aggressiveness. Our results indicate that a preference for robustness crucially depends on the way different types of disturbances affect the economy: in the case of a shock to collateral the policymaker does not need to be as much worried about model misspecification as in the case of a conventional cost-push shock.

Keywords: optimal monetary policy, discretion, model uncertainty, banking, collateral

JEL-Classification: E44, E58, E32

Non technical summary

The recent financial turmoil has shown that shocks to collateral have serious effects on the economy. In this paper we investigate the optimal monetary policy response to such a shock when policymakers act under discretion and face model uncertainty. We use a New Keynesian model where banks supply loans to transaction constrained consumers and explore whether the robust optimal monetary policy becomes more or less aggressive when the economy is exposed to financial distress. Specifically, we analyse in which way the optimal monetary policy under model uncertainty deviates from the optimal monetary policy under full information if in addition to a conventional costpush shock a shock to collateral hits the economy.

To analyse the implications of model uncertainty, we apply the robust control approach along the lines of Hansen and Sargent (2008). We assume that the true model of the private sector lies in the neighbourhood around a reference model and that the policymaker is not able to formulate a probability distribution over plausible models. One main feature of this approach is that it allows the policymaker to recognise that data may not be generated by the reference model of the economy but by an unknown model in the neighbourhood of the reference model. Robust control then provides a way for the policymaker to find a policy that performs well in the worst possible outcome of a pre-specified set of models.

Our results can be summarised as follows: A preference for robustness leads to a more aggressive policy response to all the shocks considered here. Increasing the weight attached to interest rate smoothing raises the degree of aggressiveness. Yet, our results also indicate that a preference for robustness crucially depends on the way different types of disturbances affect the economy: in the case of a shock to collateral, the policymaker does not need not to be as much worried about model misspecification as in the case of a conventional cost-push shock. Intuitively, the financial shock pushes inflation and the output gap in the same direction and the policymaker, aiming at minimising the volatility of inflation, output gap and smoothing its policy rate, does not have to be very concerned about the trade-off between inflation and the output gap.

Nicht technische Zusammenfassung

Die jüngste Finanzkrise hat gezeigt, dass unvorhergesehene Schocks, die den Wert von Kreditsicherheiten (Kollateral) mindern, beträchtliche Folgen für die gesamte Ökonomie nach sich ziehen. Im vorliegenden Papier untersuchen wir die optimale Reaktion auf einen solchen Schock unter der Annahme diskretionärer Geldpolitik und Modellunsicherheit. Wir verwenden ein neu-keynesianisches Modell, in welchem Geschäftsbanken Kredite an transaktionsbeschränkte Konsumenten vergeben, und analysieren, ob robuste optimale Geldpolitik mehr oder weniger aggressiv auf eine schockartige Veränderung des Kollaterals reagiert. Im Besonderen untersuchen wir, in welcher Art und Weise robuste Geldpolitik bei Modellunsicherheit von optimaler Geldpolitik bei vollständiger Information abweicht, wenn über einen konventionellen Inflationsschock hinaus auch ein unvorhergesehener Schock, der den Wert des Kollaterals verändert, auf die gesamte Ökonomie trifft.

Zur Analyse der Implikationen von Modellunsicherheit verwenden wir den von Hansen und Sargent (2008) entwickelten Ansatz zur robusten Kontrolle. Wir unterstellen dabei, dass sich das wahre Modell des privaten Sektors in der Nähe eines Referenzmodells befindet und dass der Zentralbanker nicht in der Lage ist, eine Wahrscheinlichkeitsverteilung hinsichtlich plausibler Modelle zu formulieren. Im Rahmen dieses Ansatzes ist sich der Zentralbanker bewusst, dass die gesamtwirtschaftlichen Daten möglicherweise nicht vom Referenzmodell erzeugt wurden, sondern von einem ihm nicht bekannten Modell, das sich in der Umgebung des Referenzmodells befindet. Der Ansatz zur robusten Kontrolle ermöglicht dem Zentralbanker eine Politik zu wählen, die für die denkbar ungünstigsten Auswirkungen eines Schocks im Rahmen einer gegebenen Menge von Modellen die gesamtwirtschaftliche Entwicklung vergleichsweise gut stabilisiert.

Unsere Ergebnisse lassen sich wie folgt zusammenfassen: Eine Präferenz für Robustheit (also die Absicherung gegen Unsicherheit) führt zu einer aggressiveren geldpolitischen Reaktion auf alle der hier betrachteten Schocks. Erhöht man die Bedeutung, die der Entscheidungsträger der Glättung des geldpolitischen Instruments beimisst, steigt der Grad der Aggressivität. Unsere Ergebnisse deuten darauf hin, dass eine Präferenz für Robustheit wesentlich von der Art und Weise abhängt, mit der unterschiedliche Schocks auf die Ökonomie treffen. Im Fall eines Kollateralschocks muss der Zentralbanker sich dabei weniger sorgen als im Fall eines konventionellen Inflationsschocks. Intuitiv lässt sich dies damit begründen, dass der Schock auf das Kollateral sowohl die Inflation als auch die die Produktionslücke in dieselbe Richtung lenkt. Der Zentralbanker, der darauf abzielt, Schwankungen der Inflation und der Produktionslücke – bei Vermeidung allzu großer Zinsschwankungen – zu minimieren, ist daher weniger beunruhigt hinsichtlich eines möglichen Zielkonflikts zwischen Inflation und Produktionslücke.

Contents

1 Introduction					
2	Mod	el	3		
	2.1	A bird's eye view	3		
	2.2	Households	3		
	2.3	Firms	5		
	2.4	Banks	5		
	2.5	Interest rates	7		
	2.6	Steady state and calibration	10		
	2.7	Linearised model	10		
3	Taki	ng into account model uncertainty: Robust control	11		
4	Cost	-push shock	13		
	4.1	Optimal discretion	13		
	4.2	Optimal discretion under model uncertainty	16		
5	Finaı	ncial distress	17		
	5.1	Optimal discretion	17		
	5.2	Optimal discretion under model uncertainty	19		
6	Conc	clusions	23		
	Appendix				
References					

Lists of Tables and Figures

Table 1	Calibration of parameters	10
Table 2	Losses with $\lambda_{\Delta i} = 0.1$	16
Table 3	Parameters of optimal instrument rules for a loss function with $\lambda_{\Delta i} = 0.1$	17
Table 4	Parameters of optimal instrument rules for a loss function with $\lambda_{\Delta i} = 1$	23
Table 5	Losses with $\lambda_{\Delta i} = 1$	23
Table 1a	Increases of aggressiveness in percent for different weights of $\lambda_{\Delta i}$	25
Table 2a	Parameters of optimal instrument rules for different weights of $\lambda_{\Delta i}$	25
Table 3a	Losses for different weights of $\lambda_{\Delta i}$	25
Figure 1	Responses to cost-push shock for $\lambda_{\Delta i} = 0.1$	15
Figure 2	Responses to shock to collateral for $\lambda_{\Delta i} = 0.1$	18
Figure 3	Increases of aggressiveness in percent for different weights of $\lambda_{\Delta i}$	20
Figure 4	Absolute changes in aggressiveness for different weights of $\lambda_{\Delta i}$	21
Figure 5	Responses to shock to collateral for $\lambda_{\Delta i} = 1$	22

"Central banks generally recognise the need to cut the interbank rate in response to widespread financial distress." Marvin Goodfriend and Bennett T. McCallum (2007, p. 1503)

More or less aggressive? Robust monetary policy in a New Keynesian model with financial distress¹

1 Introduction

Thus far, there is no consensus about whether model uncertainty should lead to more aggressive or more cautious policy behaviour relative to the benchmark rational expectations (RE) case. Some economists, following the pioneering work of Brainard (1967), have argued that increased uncertainty about an economic model should lead to more cautious policy behaviour (e.g., Blinder, 1998). In contrast, Craine (1979) and Söderström (2002) have found among others that this result does not necessarily hold in general. Recently, the debate regarding model uncertainty has been analysed applying the robust control approach (Hansen and Sargent, 2008). Several authors have shown that an increased preference for robustness leads to a more aggressive policy (e.g., Giannoni, 2002). These authors rely on numerical methods to solve for the optimal robust policy in the canonical New Keynesian model.² Using an open economy version of the New Keynesian model, Leitemo and Söderström (2008) demonstrate that depending on the source of misspecification and the type of disturbance that affects the economy, the optimal robust policy can be either more or less aggressive. Thus, taking model uncertainty into account cannot be handled by a simple rule of thumb such as "if you are concerned about model misspecification just be more aggressive".

¹ Rafael Gerke and Felix Hammermann, Deutsche Bundesbank, Economics Department, Wilhelm-Epstein-Str. 14, 60431 Frankfurt, Germany, email: firstname.lastname@bundesbank.de; Vivien Lewis, Ghent University and National Bank of Belgium, email: firstname.lastname@ugent.be. The views expressed in this paper are not necessarily those of the Deutsche Bundesbank, the National Bank of Belgium or the Eurosystem. We appreciate helpful comments and suggestions by Christina Gerberding, Marvin Goodfriend, Heinz Herrmann, Thomas Laubach, Peter Tillmann, Harald Uhlig and Andreas Worms as well as participants at the SMYE in Istanbul and the Society for Computational Economics Conference in Sydney. We are indebted to Paolo Giordani, Paul Söderlind and Ulf Söderström for making their programme codes available to us. All remaining errors and shortcomings are of course our own.

² In this context robust policy means that policy takes model uncertainty into account.

We extend the existing literature on model uncertainty as we focus on a shock to collateral, which has played a prominent role since the beginning of the recent financial turmoil. In order to be able to analyse the detrimental effects of this shock, we use a New Keynesian model where banks supply loans to transaction constrained consumers following Goodfriend and McCallum (2007). The motivation in choosing this model is to explore whether the robust optimal monetary policy becomes more or less aggressive when the economy is exposed to financial distress. Specifically, we analyse in which way the robust monetary policy deviates from the optimal monetary policy under rational expectations if in addition to a conventional cost-push shock a shock to collateral hits the economy.

We apply the robust control approach following the seminal work of Hansen and Sargent (2008) and Giordani and Söderlind (2004). Accordingly, we assume that the true model of the private sector lies in the neighbourhood around a reference model and that the policymaker is not able to formulate a probability distribution over plausible models. One main feature of this approach is that it allows the policymaker to recognise that data may not be generated by the reference model of the economy but by an unknown model in the neighbourhood of the reference model. Robust control then provides a way for the policymaker to find a policy that performs well in the worst possible outcome of a pre-specified set of models.

Our results confirm the recent literature on model uncertainty with respect to a cost-push shock. Insuring against model misspecification leads to a more aggressive policy response. The same is true for the case of the shock to collateral: a preference for robustness leads to a more aggressive policy. Increasing the weight attached to interest rate smoothing raises the degree of aggressiveness. Yet, our results also indicate that a preference for robustness crucially depends on the way different types of disturbances affect the economy: in the case of a shock to collateral the policymaker does not need to be as much worried about model misspecification as in the case of a conventional costpush shock. Intuitively, the financial shock pushes inflation and the output gap in the same direction and the policymaker, aiming at minimising the volatility of inflation, output gap and smoothing its policy rate, does not have to be very concerned about the trade-off between inflation and the output gap. Given our results there is no doubt about the introductory quote of Goodfriend and McCallum (2007): when taking model

uncertainty into account and being concerned about interest rate smoothing the policymaker reacts (nevertheless) quite aggressively.

The remainder of the paper is organised as follows. In Section 2 we present the New Keynesian model with a banking sector, introduce the various short-term interest rates and the external finance premium. Then, we describe the steady state, the calibration and the linearised model. In Section 3 we give a short review of the robust control approach. Section 4 corroborates the results found in the literature with respect to a cost-push shock. In Section 5 we analyse the implications of model uncertainty in case of a shock to collateral. Finally, Section 6 concludes.

2 Model

2.1 A bird's eye view

Our analysis is based on the model proposed by Goodfriend and McCallum (2007) which features a goods producing sector and a banking sector. Goods are produced with capital and work effort as in a standard model. The banking sector, supplying loans to transaction constrained consumers, produces loans according to a production function with monitoring effort (i.e. labour) and collateral as inputs. Collateral consists of government bonds and capital. Loans and deposits are costly to produce, in the sense that they require work effort, while collateral services allow for an economisation of that effort. The rates of return on government bonds, deposits, collateralised loans and uncollateralised loans differ and are also different from the return on physical capital. In addition, a nominal (fictitious) security is introduced to provide a benchmark interest rate (for uncollateralised loans). In contrast to bonds, this security does not provide any collateral. We deviate from the exposition in Goodfriend and McCallum (2007), in which one agent simultaneously acts as household, firm and bank, and present a decentralised version of the economy. This makes explicit the interdependencies between the diverse agents of this economy.

2.2 Households

The representative household supplies labour to the goods sector n_t^s and to the banking sector m_t^s . It owns the aggregate capital stock K_t and provides collateral to the banking

sector used for loan production. The collateral consists of government bonds B_{t+1} and the capital stock K_{t+1} . Furthermore, the household invests capital following the usual law of motion

$$I_{t} = K_{t+1} - (1 - \delta) K_{t}.$$
 (1)

The household maximises its life-time utility

$$E_0 \sum_{t=0}^{\infty} \beta^t \left[\phi \log\left(c_t^A\right) + \left(1 - \phi\right) \log\left(1 - n_t^s - m_t^s\right) \right]$$
⁽²⁾

depending on a Dixit-Stiglitz consumption bundle c_t^A and leisure, discounted with a subjective factor β . The household faces two constraints. First, the budget constraint

$$c_{t}^{A} + tax_{t} + \frac{B_{t+1}}{P_{t}^{A} \left(1 + R_{t}^{B}\right)} + \frac{H_{t}}{P_{t}^{A}} + \frac{R_{t}^{T}L_{t}}{P_{t}^{A}} + q_{t}I_{t}$$

$$= w_{t} \left(n_{t}^{s} + m_{t}^{s}\right) + \frac{B_{t}}{P_{t}^{A}} + \frac{H_{t-1}}{P_{t}^{A}} + \frac{R_{t}^{D}D_{t}}{P_{t}^{A}} + \frac{R_{t}^{D}D_{t}}{P_{t}^{A}}$$

$$+ \frac{\tilde{R}_{t}^{B}B_{t+1}}{P_{t}^{A} \left(1 + R_{t}^{B}\right)} + \tilde{q}_{t}q_{t}K_{t+1} + \tilde{q}_{t}q_{t}K_{t} + \Psi_{t},$$
(3)

where tax_t represents real lump-sum tax payments, B_{t+1} are nominal discount bonds held at the end of period t and H_t represents nominal holdings of base money at the end of period t. The household pays interest on (collateralised) loans $R_t^T L_t$, but earns interest on deposits $R_t^D D_t$. Further, the household receives real wage income $w_t (n_t^s + m_t^s)$ and payments from the bank of $\tilde{R}_t^B B_{t+1} / [P_t^A (1+R_t^B)]$ on government bonds and $\tilde{q}_t q_t K_{t+1}$ on capital both used as collateral in the loan production. In addition, the household gets a rent on the capital used by the firm $\tilde{q}_t q_t K_t$.³ The real price of capital is denoted by q_t . The shares of the goods producing firm are owned by the household, which therefore receives real profits Ψ_t .

³ Regarding the timing of the variables we follow Goodfriend and McCallum (2007).

Second, the household is subject to a transaction constraint, that is, it is required to pay for consumption spending during period t with deposits held in that period. The transaction constraint is

$$D_t = \frac{P_t^A}{V} c_t^A,\tag{4}$$

where deposits D_t equal the aggregate price level P_t^A over velocity V times aggregate consumption c_t^A .

2.3 Firms

Firms produce and sell a differentiated non-storable good c_t by means of a standard production function

$$c_t = K_t^{\eta} \left(A \mathbf{l}_t n_t \right)^{1-\eta}, \tag{5}$$

where each firm demands (in a competitive market) labour n_t and uses capital K_t . The variable Al_t represents a shock to productivity in goods production. In addition, the firm faces a conventional demand function of the Dixit-Stiglitz type

$$c_t = \left(\frac{P_t}{P_t^A}\right)^{-\sigma} c_t^A,\tag{6}$$

where P_t is the price of the differentiated good. Each firm maximises its profits in real terms, i.e. real revenues minus real factor costs

$$\Psi_t = \frac{profit_t}{P_t^A} = \frac{P_t}{P_t^A} c_t - w_t n_t - \tilde{q}_t q_t K_t.$$
(7)

2.4 Banks

Fully competitive banks enable households to conduct transactions in consumption and therefore provide liquidity services. Each bank's balance sheet consists of high-powered (base) money H_t and loans to households L_t as assets and households' deposits D_t as liabilities

$$H_t + L_t = D_t. ag{8}$$

The bank's ratio of reserves over deposits is assumed to be constant:

$$rr \equiv \frac{H_t}{D_t},\tag{9}$$

which allows us to rewrite the bank's balance sheet as

$$D_t = \frac{L_t}{1 - rr}.$$
(10)

The bank's production of loans in real terms is constrained by the following technology

$$\frac{L_t}{P_t^A} = \mathcal{F}\left(b_{t+1} + A3_t k q_t K_{t+1}\right)^{\alpha} \left(A2_t m_t\right)^{1-\alpha}$$
(11)

with \mathcal{F} being a productivity coefficient and k a parameter determining the relative efficiency of capital as collateral. Factor inputs are labour for monitoring m_t and collateral $b_{t+1} + A3_t kq_t K_{t+1}$ with $b_{t+1} = B_{t+1} / \left[P_t^A \left(1 + R_t^B \right) \right]$. The variable $A2_t$ represents a shock to productivity in the banking sector. The variable $A3_t$ captures the consequences of financial distress by affecting the value of capital as collateral in loan production. The production function determines loan supply.

The bank maximises its net interest rate income (consisting of interest received on loans $R_t^T L_t$ minus interest paid on deposits $R_t^D D_t$) minus costs spent on labour for monitoring loans $w_t m_t$, and costs for capital and bonds used as collateral, $\tilde{q}_t q_t K_{t+1}$ and $\tilde{R}_t^B B_{t+1} / [P_t^A (1+R_t^B)]$. The bank's profit function is

$$\frac{bankprofit_{t}}{P_{t}^{A}} = \frac{R_{t}^{T}L_{t}}{P_{t}^{A}} + \frac{S_{t}}{P_{t}^{A}} - \frac{R_{t}^{D}D_{t}}{P_{t}^{A}} - w_{t}m_{t} - \tilde{q}_{t}q_{t}K_{t+1} - \frac{\tilde{R}_{t}^{B}B_{t+1}}{P_{t}^{A}\left(1 + R_{t}^{B}\right)} - \frac{S_{t+1}}{P_{t}^{A}\left(1 + R_{t}^{T}\right)}, (12)$$

where S_t is a (fictitious) one-period default-free security.⁴ Because of the no-arbitrage condition that is imposed the bank lends to the household at (gross) rate R_t^T . As the bank pays for the collateral provided by the household $\tilde{q}_t q_t K_{t+1}$ and $\tilde{R}_t^B B_{t+1} / \left[P_t^A \left(1 + R_t^B \right) \right]$ the difference between those rates implies a (net) lending rate R_t^L .

2.5 Interest rates

Thus far we have not explored in which way the bond rate R_t^B relates to the rate of the nominal security R_t^T . The interest rate differential between these two rates can be obtained by substituting the Euler equation for the nominal security in the Euler equation for bonds

$$\frac{1+R_t^B}{1+R_t^T} = 1 - \left(\phi \frac{1}{c_t \lambda_t} - 1\right) \Omega_t$$
(13)

with

$$\Omega_t = \frac{\alpha c_t}{\frac{B_{t+1}}{P_t \left(1+R_t^B\right)} + A_{t}^3 k q_t K_{t+1}}$$
(14)

as the marginal value of collateral. Only if $\Omega_t = 0$ and/or $(\phi/(c_t\lambda_t)-1)=0$, these two rates are equal. As $\Omega_t \ge 0$ can be interpreted as the partial derivative of transaction constraint (4) with respect to collateral, the two rates differ as long as collateral services are valued at the margin. Goodfriend and McCallum (2007) note that with a production function (11) and $0 < \alpha < 1$, both Ω_t and $(\phi/(c_t\lambda_t)-1)$ will be positive in all periods. Thus we can interpret $(\phi/(c_t\lambda_t)-1)\Omega_t$ as the liquidity service yield on bonds, LSY_t^B . The liquidity services are high when either the value of collateral is high or when the marginal utility is high relative to the household's value of internal funds (Gilchrist, 2007). Approximately the liquidity service yield on bonds is $LSY_t^B \approx R_t^T - R_t^B$. Capital

⁴ This security allows us to introduce the benchmark rate R_t^T that represents a pure intertemporal

will have the same risk properties as bonds in steady state. However, capital is less effective as collateral than bonds and therefore the liquidity service yield on capital is smaller, namely $LSY_t^K = k \cdot LSY_t^B$.

Monetary policy has not yet been introduced in the model and therefore there is no interest rate for monetary policy. We assume that banks can obtain funds directly from the central bank at a rate R_t^{IB} (or equivalently from the interbank market). Banks loan these funds to households at the rate R_t^T as the nominal security pays the same benchmark interest, reflecting a no-arbitrage condition between loan and asset markets. However, loan production requires monitoring as well as collateral provided by the households as factor inputs.⁵ At the cost-minimising optimum the real marginal cost of loan production equals the factor price divided by that factor's marginal product (for each factor of production).⁶ Thus, marginal cost can be calculated by dividing the real wage by the partial derivative of L_t/P_t with respect to m_t . However, as loans are collateralised in equilibrium and since $(1-\alpha)$ is the factor share for monitoring, the marginal costs of collateralised loans are

$$(1-\alpha) \cdot \frac{w_t}{(1-\alpha)(L_t/P_t)/m_t} = \frac{w_t}{(L_t/P_t)/m_t} = \frac{Vm_t w_t}{(1-rr)c_t}.$$
(15)

Profit maximisation by banks implies then

$$\left(1+R_t^{IB}\right)\left(1+\frac{Vm_tw_t}{\left(1-rr\right)c_t}\right) = \left(1+R_t^L\right).$$
(16)

If banks could also provide uncollateralised loans, the marginal costs for these loans would be higher. Specifically, full marginal costs would then be

$$\frac{1}{(1-\alpha)} \cdot \frac{Vm_t w_t}{(1-rr)c_t}.$$
(17)

interest rate.

⁵ The fact that households provide collateral to the bank affects their optimal decision regarding B_{t+1} and K_{t+1} .

⁶ The marginal costs of loan management can be obtained by choosing the optimal mixture of factor inputs.

Because of the no-arbitrage condition between the loan market and the asset market (banks can also invest in the nominal security) banks would provide uncollateralised loans to households at the rate R_t^T , implying a differential between the policy rate R_t^{IB} and the benchmark rate R_t^T given by

$$\left(1+R_t^{IB}\right)\left(1+\frac{Vm_tw_t}{\left(1-\alpha\right)\left(1-rr\right)c_t}\right) = \left(1+R_t^T\right).$$
(18)

Finally, as banks pay households a rate R_t^D on their deposits and given that a fraction *rr* of interest-bearing deposits cannot be loaned implies

$$R_t^D = R_t^{IB} \left(1 - rr \right). \tag{19}$$

To shed further light upon the links between the various interest rates, we follow Goodfriend and McCallum (2007) and identify the external finance premium (EFP) with the real marginal costs of loan production, since these costs reflect the cost of external finance emphasised by Bernanke, Gertler and Gilchrist (1999) among others. Households pay a loan rate that covers the real marginal cost to the policy (interbank) rate, which equals the deposit rate except for a small discrepancy due to the non-zero reserve ratio. Hence, the real marginal cost of loan production is an EFP from the household's perspective.

It is possible to distinguish between a collateralised and an uncollateralised EFP. On the one hand, the EFP on a collateralised loan would be $R_t^L - R_t^{IB}$ as this interest rate spread covers the portion of real marginal cost due to the monitoring effort, given that the household provides the requisite collateral. In effect, households who demand a collateralised loan get a deduction on the loan rate equal to the share α of collateral in loan costs. On the other hand, the uncollateralised EFP given by the spread between the uncollateralised loan rate and the interbank rate is $R_t^T - R_t^{IB}$, because this interest rate spread reflects the full marginal cost of loan production.

2.6 Steady state and calibration

The steady state is characterised by zero inflation and all variables growing (or shrinking) along a deterministic growth path. Specifically, the shock terms Al_t and $A2_t$ in the production function for goods and loans grow at rate γ . Therefore, in the absence of any stochastic shock, the deterministic expressions for these two variables can be written as $Al_t = A_{10} (1+\gamma)^t$ and $A2_t = A_{20} (1+\gamma)^t$ with $A_{10} = A_{20} = 1$. The Lagrange multiplier λ_t of the household's optimisation problem shrinks at the rate γ . The aggregate capital stock K_t is kept constant over time at its endogenously determined steady-state value. The relative price of capital equals 1 as the model abstracts from any capital adjustment costs. The calibration of the model and its steady state are identical to Goodfriend and McCallum (2007) to which we refer for details. The steady state is calculated numerically starting with bonds over capital calibrated to 0.56. Table 1 gives a summary of the calibrated parameters.

Table 1:	Calibration	of parameters
----------	-------------	---------------

α	β	γ	δ	η	К	ϕ	σ	${\cal F}$	k	rr	V
0.65	0.99	0.005	0.025	0.36	0.05	0.4	11	9	0.2	0.005	0.31

2.7 Linearised model

Assuming that prices are adjusted according to the Calvo (1983) mechanism, we get the following Phillips curve in log-linear terms

$$\Delta \hat{p}_t = \beta E_t \Delta \hat{p}_{t+1} + \kappa \widehat{mc_t} + u_t \tag{20}$$

where $\kappa > 0$ and u_t is a cost-push shock. Here $\hat{p}_t = \log P_t = \log P_t^A$ such that $\Delta \hat{p}_t$ denotes the inflation rate, while \widehat{mc}_t is the log-deviation of the real marginal cost of goods production from its steady state. With Calvo pricing marginal costs depend on the ratio of the Lagrange multiplier of the goods market clearing condition ξ_t over the household's Lagrange multiplier λ_t

$$mc_t = \frac{\xi_t}{\lambda_t}.$$
(21)

We specify the cost-push shock u_t in the Phillips curve (20) and the collateral shock a_{t}^{3} in the banking sector as exogenous first-order autoregressive processes with $\rho^{u} = \rho^{a_{t}^{3}} = 0.6$.⁷ In linearised form we get

$$u_t = \rho^u u_{t-1} + \varepsilon_t^u \tag{22}$$

$$a_{t}^{3} = \rho^{a_{3}}a_{t-1}^{3} + \varepsilon_{t}^{a_{3}}.$$
(23)

The collateral shock a_{t_t} affects the parameter k in the loan production function (11) and can be interpreted as financial distress.

Except for the introduction of a cost-push shock, the linearised model derived so far is virtually identical to the one in Goodfriend and McCallum (2007, p. 1494-96). In the following sections, we extend the analysis of Goodfriend and McCallum (2007) to derive the optimal monetary policy response to shocks under model uncertainty. Specifically, we assume that the central bank sets the interbank interest rate R_t^{IB} according to the optimal solution under discretion, where the policymaker re-optimises every period by taking the process by which private agents form their expectations as given (see Söderlind, 1999 for a formal exposition). While optimal monetary policy under commitment may be interpreted as a "first best solution" we focus on optimal monetary policy rule numerically following Söderlind (1999) and Giordani and Söderlind (2004).

3 Taking into account model uncertainty: Robust control

Up to now we have assumed that the economic agents of the model know the true model of the economy with certainty. Uncertainty is implemented merely by additive errors such that certainty equivalence holds, that is, the actions of the agents depend solely on their expectations of future variables but not on the uncertainty surrounding those expectations.⁸

In the following we describe formally the general uncertainty surrounding the reference model along the lines of Hansen and Sargent (2008).⁹ We follow the standard approach from the robust control literature and augment the so-called reference model with a vector of misspecification terms η_{t+1} . In state-space form the model including the potential misspecification terms can be described as

$$A_{0}\begin{bmatrix} x_{1,t+1} \\ E_{t}x_{2,t+1} \end{bmatrix} = A_{1}\begin{bmatrix} x_{1,t} \\ x_{2,t} \end{bmatrix} + Bu_{t} + C(\eta_{t+1} + \xi_{t+1}),$$
(24)

where A_0 , A_1 and B are matrices of model parameters, C is a vector that scales the impact of the vector of error terms ξ_{t+1} , $x_{1,t}$ is the vector of predetermined variables with $x_{1,0}$ given, $x_{2,t}$ is a vector of forward-looking variables and u_t is a vector of policy instruments.

The misspecification is assumed to be bounded as

$$E_{0}\sum_{t=0}^{\infty}\beta'\eta_{t+1}'\eta_{t+1} \leq \eta_{0},$$
(25)

where η_0 reflects the size of the potential misspecification.

The policymaker assumes that misspecifications are of the worst kind and maximises a loss function L_t subject to the constraint (25). Hansen and Sargent (2008) and Giordani and Söderlind (2004) show that this problem can be formulated as

$$\min_{u_{t}} \max_{\eta_{t}} E_{0} \sum_{t=0}^{\infty} \beta^{t} \left(L_{t} - \theta \, \eta_{t+1}^{'} \eta_{t+1} \right)$$
(26)

⁷ Shocks are implemented as unit shocks and uncorrelated with each other. However, in the following dynamic analysis we drop the productivity shocks in the goods production sector al_t and in the banking sector $a2_t$, as well as a shock on government bonds b_t .

⁸ If error terms enter differently, certainty equivalence will not hold anymore (Walsh, 2003).

⁹ This exposition closely follows Kilponen and Leitemo (2008).

subject to (24). The parameter θ summarises the central bank's attitude towards model misspecification in setting its policy. In particular, $\theta > 0$ is related to η_0 such that in the case of no misspecification allowed $\lim_{\eta_0 \to 0} \theta = \infty$, while a smaller value of θ implies greater misspecification.

The equilibrium in the worst-case model can be described by substituting the solution in (24) and then solving for the reduced form in the usual way. The resulting system describes the worst-case model the central bank and the private sector wants to guard against. The approximating equilibrium can be obtained by assuming that there are no misspecification errors, but retaining the robust policy and expectation formation under the worst-case model. This gives the equilibrium dynamics under robust decision making by the central bank and the private sector.

In order to calibrate the parameter θ the concept of a detection error probability is adopted. The detection error probability is the probability of making the wrong choice between the approximating model and the worst-case model. Smaller values of θ allow for greater specification error, which make it easier for the econometrician to statistically distinguish between the two possible equilibriums. Hence, a smaller θ reduces the detection error probability.

4 Cost-push shock

4.1 Optimal discretion

We start by focussing on a cost-push shock because the presence of u_t in the Phillips curve (20) does not only generate a conflict between a policy designed to maintain inflation and the output gap (here: marginal costs) equal to zero but also illustrates in which ways the introduction of model uncertainty has an impact on the optimal policy response.¹⁰ In the canonical New Keynesian model, uncertainty gives rise to a more aggressive policy response (e.g., Giannoni, 2002 and Giordani and Söderlind, 2004).¹¹

In the following, we assume a loss function of the form

¹⁰ Much of the recent literature has focused on a change of the optimal policy response in the presence of a cost-push shock.

¹¹ A more aggressive policy allows the central bank to stabilise inflation and the output gap around their target values more effectively (see, e.g. Giannoni, 2002).

$$L_{t} = E_{t} \sum_{i=0}^{\infty} \beta^{i} \left(\Delta \hat{p}_{t+i}^{2} + \lambda_{mc} \widehat{mc}_{t+i}^{2} + \lambda_{\Delta i} \left(\Delta \widehat{R_{t+i}^{IB}} \right)^{2} \right)$$
(27)

such that the central bank not only worries about the volatility of inflation and the output gap but also tries smoothing its own interest rate path. Our model's core is identical to the canonical New Keynesian model and we therefore follow Woodford (2003, p. 400) by setting $\lambda_{mc} = \kappa/\theta = 0.0045$. For the weight on interest rate smoothing we are agnostic and assume a range of $\lambda_{\Delta i} = [0.1, 1.0]$. This loss function is obviously not derived from a social welfare function related to household's preferences over consumption and leisure. Instead, we assume that society has delegated a concern for financial conditions to the central bank. Recent theoretical contributions such as Kobayashi (2008) and Teranishi (2008) show that in economies in which the financial variable. More specifically, these authors derive a micro-founded loss function that entails interest rate smoothing.¹² We further assume that the central bank operates with discretion, that is, it does not bind itself to future policy and therefore is not able to affect the private sector's expectations about future inflation.

The blue (solid) lines in Figure 1 show the respective responses for the rational expectations (RE) equilibrium under optimal discretion. Although incorporating a banking sector, the model features qualitatively the same dynamics as the canonical New Keynesian model: The cost-push shock in the Phillips curve drives inflation up and the central bank reacts by increasing its policy instrument R_t^{IB} . Interest rate smoothing generates a hump-shaped response, which is also reflected in most other variables. Because of the persistence of the inflationary shock, the central bank increases its policy instrument for a prolonged period of time in order to keep the output gap (i.e. marginal costs) below its steady-state value for more than just one period. Tighter monetary conditions also dampen consumption, wages and employment in the goods producing as

¹² In practice, central banks devote considerable effort analysing the financial conditions of households and firms. An array of estimated monetary policy rules suggests that central banks are concerned with respect to the evolution of financial market conditions as, for instance, too volatile interest rates may decrease potential output as the cost of capital increases due to a higher term premium stemming from agents having observed a large variance in the past (Tinsley, 1999). Therefore, interest rate changes may come at a cost in terms of welfare and central banks tend to smooth interest rates (Goodfriend, 1991).

well as the banking sector. These changes in turn lead to a decline of the external finance premium such that it moves procyclically. Remarkably, the pronounced rise in the policy rate is not mirrored by similarly sized increases in the interest rates R_t^B and R_t^T . Consequently, a central bank unaware of possibly varying effects on interest rate spreads would err in expecting all interest rates to behave like the benchmark rate R_t^T . Therefore, the benchmark rate R_t^T would be little helpful as an indicator regarding the stance of monetary policy. If the central bank would set the policy rate according to R_t^T it would not stabilise appropriately the economy in response to a purely transitory cost-push shock.

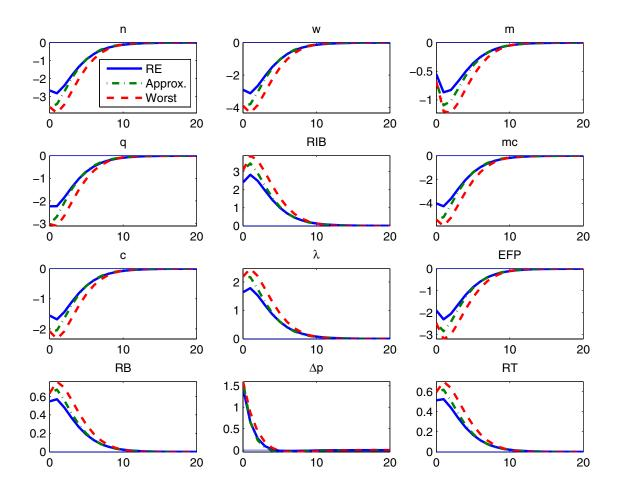


Figure 1: Responses to cost-push shock for $\lambda_{\Delta i} = 0.1$

4.2 Optimal discretion under model uncertainty

We now allow for model uncertainty. As shown in Figure 1, the impulse responses for the worst-case equilibrium (red, dashed lines) and the approximating equilibrium (green, dash-dotted lines) deviate substantially from the standard RE equilibrium. Most variables react stronger than in the RE equilibrium and return more slowly after some quarters to their steady-state values. Exactly these more volatile responses imply higher variances and therefore a greater loss for the risk-averse policymaker (Table 2). It is worthwhile to highlight the differences between the worst-case equilibrium and the approximating equilibrium. Evidently, the insurance against model misspecification already gives rise to more persistent responses in comparison to the RE equilibrium. In the worst-case equilibrium, where the model is indeed misspecified, the corresponding responses become even more persistent. Accordingly, the loss in the worst case turns out to be higher. The difference between the loss of the approximating equilibrium and the loss of the RE equilibrium over the difference between the worst-case equilibrium and the RE equilibrium gives an insurance premium of roughly 56%.

Table 2: Losses with $\lambda_{\Delta i} = 0.1$, $\theta = 33.84$, $p(\theta) = 0.25$

RE equilibrium	Worst-case equilibrium	Approximating equilibrium	Insurance premium in %
3.62	5.37	4.61	56.45

Note: Differences due to rounding errors.

Taking model uncertainty into account, the robust policymaker reacts more aggressive as the response of R_t^{IB} is more pronounced in both the worst-case and the approximating equilibrium compared to the RE equilibrium. The robust policy is reflected in the coefficients of the optimal instrument rule of Table 3, where the response to the cost-push shock increases from 2.41 to 3.08.¹³

¹³ In other words, monetary policy becomes more aggressive when taking into account uncertainty surrounding the Phillips curve. Being more aggressive is not a unique result for the model at hand, as others (e.g., Giannoni, 2002) have also concluded that robustness leads to more aggressive policies. However, this result is not general as the outcome will depend both on the model and on the loss function (Hansen and Sargent, 2008 and Leitemo and Söderström, 2008).

	<i>a</i> 3 _{<i>t</i>}	<i>u</i> _t	P_{t-1}	R_{t-1}^{IB}
RE rule	0.27	2.41	0.00	0.57
Robust rule	0.30	3.08	0.00	0.53

Table 3: Parameters of optimal instrument rules for a loss function with $\lambda_{\Lambda i} = 0.1$, $\theta = 33.84$, $p(\theta) = 0.25$

Two remarks are in order. First, a central bank using the benchmark rate R_t^T as an indicator for stabilising the economy would move its policy rate not appropriately in response to a transitory cost-push shock. Thus, a central bank ignoring or being unaware of possibly varying effects on interest rate spreads would err in expecting all interest rates to behave like the benchmark rate R_t^T . Second, model uncertainty comes at a cost by increasing the volatility of key variables. Similar to the canonical New Keynesian model, the central bank's reaction becomes more aggressive.

5 Financial distress

5.1 Optimal discretion

Now we turn to a shock to collateral a_{t}^{3} that emanates from the banking sector itself. This shock makes capital less productive in securing and producing loans and thereby captures the consequences of financial distress. Formally, financial distress is modelled as a shock to k in the loan production function (11). As illustrated in Figure 2, optimal monetary policy under discretion (blue, solid lines) does not fully stabilise inflation and real marginal costs. The central bank avoids large changes of its policy rate R_{t}^{IB} following the aim of interest rate smoothing.

The transmission of the shock works as follows. The household does not provide enough additional collateral to compensate the fall in k leading to a lower value of household's collateral and thereby inducing a decline in consumption. Lower consumption decreases employment in the goods production sector n_t . Following the transaction constraint (4) there is less need to hold deposits. As therefore the demand for loans decreases the bank only partly compensates the decline in effective collateral by increasing hours worked in banking m_t . This rise of employment in the banking sector is, however, dominated by the decline of employment in the larger goods production sector such that the total effect on wages w_t is negative. By reducing consumption the shock to the efficiency of collateral reduces marginal costs and thereby inflation. The central bank cuts its policy rate R_t^{IB} . This decrease together with the increase in R_t^T triggers an increase of the external finance premium. In contrast to the cost-push shock, the shock to collateral induces the external finance premium to move countercyclically.

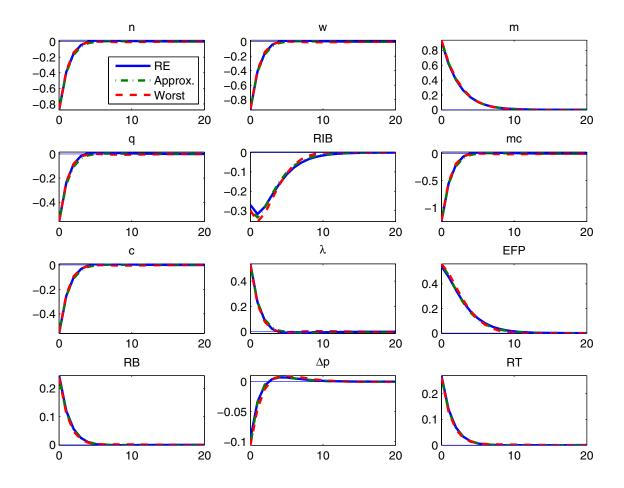


Figure 2: Responses to shock to collateral for $\lambda_{\Delta i} = 0.1$

As the interest rates responses differ from each other, financial market conditions cannot be summarised in a single variable. The benchmark rate would not be an appropriate indicator for the monetary policy stance. As emphasised in our introductory quote by Goodfriend and McCallum (2007) the central bank fully aware of the financial shock would recognise the need to decrease their policy rates substantially. Yet, given the absence of banking in the canonical New Keynesian model, there would be no direct way to judge by how much the policy rate had to be cut. Our results indicate that a 1% decline in effective collateral requires a sizeable cut of the policy rate of annualised 1.2 percentage points.

5.2 Optimal discretion under model uncertainty

For the shock to collateral, the impulse response functions of the worst-case equilibrium (red, dashed lines) in Figure 2 almost coincide with the RE equilibrium. The robust policy (green, dash-dotted lines) only slightly differs to the policy without concern for misspecification. This result also holds for lower values of the robustness parameter θ until the degree of misspecification becomes so large that the model collapses due to instable solutions. As already mentioned, model uncertainty comes at a cost. Yet, as the impulse responses of the three equilibriums are close to each other, the loss associated with model uncertainty in Table 2 can be attributed largely to the uncertainty surrounding the cost-push shock.

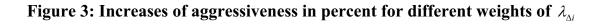
Relative to the coefficient associated with the cost-push shock, Table 3 shows that the coefficient of financial distress a_{t} changes by less when moving to the robust policy rule. Thus, the shock to collateral does not induce an as great concern for model misspecification as the cost-push shock. The policymaker can be quite confident that decreasing the policy rate in response to financial distress is an appropriate policy response.

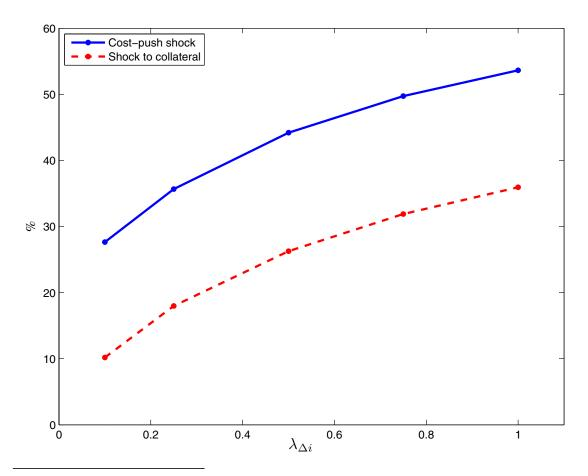
Our results were based on a fairly small weight given to interest rate smoothing in the loss function. This choice was motivated by the academic literature, which sets a weight ranging between 0.1 and 0.5 (e.g., Rudebusch, 2006). Yet, we are agnostic whether our chosen weight of $\lambda_{Ai} = 0.1$ is adequate for our model.

In the following we therefore vary the weight on interest rate smoothing. This allows us to investigate whether two of our main results remain valid. First, does model uncertainty induce a more aggressive policy response to both shocks? Second, has the policymaker to be less concerned about the uncertainty surrounding the shock to collateral? We illustrate how the aggressiveness of the robust policy rule increases by

raising the weight $\lambda_{\Delta i}$ from 0.1 to 1.0.¹⁴ More precisely, we show the percentage increase of the coefficient of the robust rule compared to the respective coefficient of the RE rule, for example $(a3^{Robust} - a3^{RE})/a3^{RE}$. In order to be able to compare the influence of varying $\lambda_{\Delta i}$ we keep the size of the potential misspecification constant implying a detection error probability $p(\theta)$ of 0.25.

The blue (solid) line in Figure 3 corresponds to the cost-push shock, whereas the red (dashed) line corresponds to the shock to collateral. As might be expected, for the cost-push shock the degree of aggressiveness increases with a higher $\lambda_{\Delta i}$. Perhaps less expected, the same holds for the shock to collateral. Interestingly, the degree of aggressiveness is always higher for the cost-push shock. In short, the result of being more aggressive does not hinge on the underlying weight for interest rate smoothing.

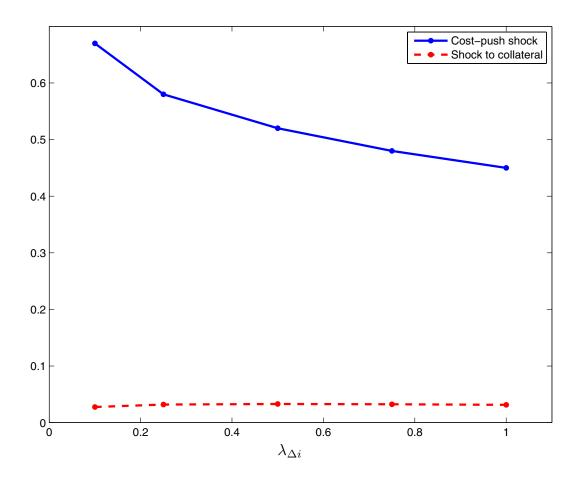




¹⁴ Appendix Tables 1a to 3a provide detailed results.

Three remarks are in order. First, when focussing on the absolute difference between the coefficient of the robust rule and the RE rule, for example $a3^{Robust} - a3^{RE}$, we find that aggressiveness decreases in the case of a cost-push shock but remains roughly constant at 0.03 for the shock to collateral (Figure 4). Second, for a value of $\lambda_{\Delta i} = 0$ (not shown) a shock to collateral does not induce the policymaker to become more aggressive. Instead, the impulse responses for all three equilibriums coincide. This is not true for the respective responses to a cost-push shock. Third, if the central bank does not penalise changes in the policy rate but deviations of the policy rate from its steady state (e.g., Woodford, 2003, p. 429) our results carry over. However, the degree of aggressiveness remains largely unchanged if the weight on the policy rate is increased.

Figure 4: Absolute changes in aggressiveness for different weights of λ_{Ai}



With respect to our second question, it is sufficient to present a snapshot for $\lambda_{\Delta i} = 1$. Figure 5 shows that increasing the weight does change the transmission of the shock to collateral. As expected the higher weight on interest rate smoothing gives rise for a more muted policy response compared to Figure 2. Consequently, the economy as a whole is less stabilised in the sense that the initial deviations from steady state are more pronounced and the impulse responses are somewhat more persistent.

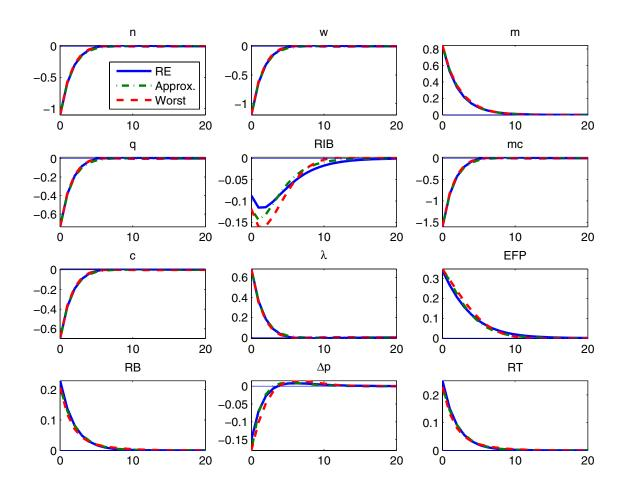


Figure 5: Responses to shock to collateral for $\lambda_{\Delta i} = 1$

The worst-case and the approximate equilibrium deviate only slightly from the RE equilibrium with one exception.¹⁵ The policy rate R_t^{IB} decreases visibly by more than in the RE case. Accordingly, the robust policy response is more aggressive in both the

¹⁵ The close correspondence of the three equilibriums also holds for much higher weights on interest rate smoothing.

worst-case and the approximating equilibrium (Table 4). In the present model, the more aggressive policy associated with the increase of $\lambda_{\Delta i} = 0.1$ to $\lambda_{\Delta i} = 1$ comes at a cost: the insurance premium raises from 56% to 62% (Table 5).

Table 4: Parameters of optimal instrument rules for a loss function with $\lambda_{\Delta i} = 1, \ \theta = 57.75, \ p(\theta) = 0.25$

	$a3_t$	u_t	P_{t-1}	R_{t-1}^{IB}
RE rule	0.09	0.84	0.00	0.72
Robust rule	0.12	1.28	0.00	0.61

Table 5: Losses with $\lambda_{\Delta i} = 1$, $\theta = 57.75$, $p(\theta) = 0.25$

RE equilibrium	Worst-case equilibrium	Approximating equilibrium	Insurance premium in %
5.58	9.89	8.23	61.63

Note: Differences due to rounding errors.

6 Conclusions

Financial distress challenges central banks with respect to at least two questions: First, should a central bank react to a shock in the financial sector and how? Second, given that the central bank faces model uncertainty, should its response to a shock to collateral be different from the appropriate response in the RE model?

Regarding the first question we corroborate the findings of Goodfriend and McCallum (2007) by letting monetary policy operate optimally under discretion. The central bank should reduce its policy rate substantially when faced with financial distress. A financial shock, modelled as a decline in the effectiveness of collateral, introduces a spread between the intertemporal interest rate and the policy rate. Ignoring this spread leads to poor stabilisation.

In this paper we focus on the second question and look for robust responses of the central bank to potential model misspecification using a New Keynesian model that is extended by a banking sector. We apply the robust control approach to derive the robust rules under optimal discretion. These robust rules turn out to be more aggressive than the rule under rational expectations both with respect to a cost-push shock and a shock to collateral. Thereby, we confirm those proponents that have argued in favour of a more aggressive policy in light of model uncertainty.

This basic insight does not critically depend on the specification of the loss function as an increase in the weight attached to interest rate smoothing does not change the results. Yet, although model uncertainty does induce a policymaker to cut interest rates more aggressively the responses of other macroeconomic variables do not show a notable deviation from the RE equilibrium.

Our findings are related to other extensions of the New Keynesian model (Leitemo and Söderström, 2008 and Dennis, Leitemo and Söderström, 2009). In that strand of the literature, the presence of the exchange rate leads to an additional trade-off and thereby an additional source for model misspecification. As we have assumed that society is reluctant to volatility of the policy rate, a shock to collateral gives rise to a trade-off between inflation and marginal costs on the one hand and interest rate smoothing on the other. Precisely because of this additional trade-off insuring against model uncertainty leads the policymaker to be more aggressive than in the RE equilibrium.

Appendix

$\lambda_{_{\Delta i}}$	0.10	0.25	0.50	0.75	1.00
Cost-push shock	27.65	35.67	44.19	49.73	53.63
Shock to collateral	10.18	17.98	26.26	31.89	35.93

Table 1a: Increases of aggressiveness in percent for different weights of λ_{Ai}

Table 2a: Parameters of optimal instrument rules for different weights of $\lambda_{\!\scriptscriptstyle\Delta\!i}$

$\lambda_{_{\Delta i}}$	θ	Policy rule	$a3_t$	<i>u</i> _t	P_{t-1}	R_{t-1}^{IB}
0.25	42.90	RE rule	0.18	1.62	0.00	0.64
		Robust rule	0.21	2.20	0.00	0.57
0.50	50.00	RE rule	0.13	1.18	0.00	0.68
		Robust rule	0.16	1.70	0.00	0.60
0.75	54.42	RE rule	0.10	0.97	0.00	0.71
		Robust rule	0.13	1.45	0.00	0.61
1.00	57.75	RE rule	0.09	0.84	0.00	0.72
		Robust rule	0.12	1.28	0.00	0.61

Table 3a: Losses for different weights of $\lambda_{\Delta i}$

$\lambda_{_{\Delta i}}$	θ	RE equilibrium	Worst-case equilibrium	Approximating equilibrium	Insurance premium in %
0.25	42.90	4.33	6.76	5.79	60.31
0.50	50.00	4.94	8.23	6.96	61.36
0.75	54.42	5.31	9.20	7.70	61.58
1.00	57.75	5.58	9.89	8.23	61.63

Note: Differences due to rounding errors.

References

- Bernanke, Ben S., Mark Gertler and Simon Gilchrist (1999), The Financial Accelerator in a Quantitative Business Cycle Framework, in *Handbook of Macroeconomics*, edited by John B. Taylor and Michael Woodford, Elsevier, Amsterdam, Netherlands, p. 1341-1393.
- Blinder, Alan S. (1998), *Central Banking in Theory and Practice*, MIT Press, Cambridge, MA.
- Brainard, William C. (1967), Uncertainty and the Effectiveness of Policy, American Economic Review 57 (2), 411-425.
- Calvo, Guillermo A. (1983), Staggered Prices in a Utility-Maximizing Framework. Journal of Monetary Economics 12 (3), 383-398.
- Craine, Roger (1979), Optimal Monetary Policy with Uncertainty, *Journal of Economic Dynamics and Control* 1 (1), 59-83.
- Dennis, Richard, Kai Leitemo and Ulf Söderström (2009), Monetary Policy in a Small Open Economy with a Preference for Robustness, Mimeo, Norwegian School of Management, Oslo, Norway.
- Giannoni, Marc P. (2002), Does Model Uncertainty Justify Caution? Robust Optimal Monetary Policy in a Forward-looking Model, *Macroeconomic Dynamics* 6 (1), 111-144.
- Giordani, Paolo and Paul Söderlind (2004), Solution of Macromodels with Hansen-Sargent Robust Policies: Some Extensions, *Journal of Economic Dynamics and Control* 28 (12), 2367-2397.
- Goodfriend, Marvin (1991), Interest Rates and the Conduct of Monetary Policy. Carnegie-Rochester Conference Series on Public Policy 34, 7-30.
- Goodfriend, Marvin and Bennett T. McCallum (2007), Banking and Interest Rates in Monetary Policy Analysis: A Quantitative Exploration, *Journal of Monetary Economics* 54 (5), 1480-1507.
- Hansen, Lars Peter and Thomas J. Sargent (2008), *Robustness*, Princeton University Press, Princeton, NJ.
- Kilponen, Juha and Kai Leitemo (2008), Model Uncertainty and Delegation: A Case for Friedman's k-Percent Money Growth Rule?, Journal of Money, Credit and Banking 40 (2-3), 547-556.
- Kobayashi, Teruyoshi (2008), Incomplete Interest Rate Pass-Through and Optimal Monetary Policy, *International Journal of Central Banking* 4 (3), 77-118.
- Leitemo, Kai and Ulf Söderström (2008), Robust Monetary Policy in a Small Open Economy, *Journal of Economic Dynamics and Control* 32 (10), 3218-3252.
- Söderlind, Paul (1999), Solution and Estimation of RE Macromodels with Optimal Policy, *European Economic Review* 43 (4-6), 813-823.
- Söderström, Ulf (2002), Monetary Policy with Uncertain Parameters, *Scandinavian Journal of Economics* 104 (1), 125-145.

- Rudebusch, Glenn D. (2006), Monetary Policy Inertia: Fact or Fiction?, *International Journal of Central Banking* 2 (4), 85-135.
- Teranishi, Yuki (2008), Optimal Monetary Policy under Staggered Loan Contracts, BIMES Discussion Paper Series No. 2008-E-8, Bank of Japan.
- Tinsley, Peter A. (1999), Short Rate Expectations, Term Premiums, and Central Bank Use of Derivates to Reduce Policy Uncertainty, Finance and Economics Discussion Series 1999-14, Board of Governors of the Federal Reserve System, Washington, DC.
- Walsh, Carl E. (2003), *Monetary Theory and Policy*, second edition, MIT Press, Cambridge, MA.
- Woodford, Michael (2003), Interest and Prices: Foundations of a Theory of Monetary Policy, Princeton University Press, Princeton, NJ.

The following Discussion Papers have been published since 2008:

Series 1: Economic Studies

01	2008	Can capacity constraints explain asymmetries of the business cycle?	Malte Knüppel
02	2008	Communication, decision-making and the optimal degree of transparency of monetary policy committees	Anke Weber
03	2008	The impact of thin-capitalization rules on multinationals' financing and investment decisions	Buettner, Overesch Schreiber, Wamser
04	2008	Comparing the DSGE model with the factor model: an out-of-sample forecasting experiment	Mu-Chun Wang
05	2008	Financial markets and the current account – emerging Europe versus emerging Asia	Sabine Herrmann Adalbert Winkler
06	2008	The German sub-national government bond market: evolution, yields and liquidity	Alexander Schulz Guntram B. Wolff
07	2008	Integration of financial markets and national price levels: the role of exchange rate volatility	Mathias Hoffmann Peter Tillmann
08	2008	Business cycle evidence on firm entry	Vivien Lewis
09	2008	Panel estimation of state dependent adjustment when the target is unobserved	Ulf von Kalckreuth
10	2008	Nonlinear oil price dynamics – a tale of heterogeneous speculators?	Stefan Reitz Ulf Slopek
11	2008	Financing constraints, firm level adjustment of capital and aggregate implications	Ulf von Kalckreuth

12	2008	Sovereign bond market integration:	Alexander Schulz
		the euro, trading platforms and globalization	Guntram B. Wolff
13	2008	Great moderation at the firm level?	Claudia M. Buch
15	2000	Unconditional versus conditional output	Jörg Döpke
		volatility	Kerstin Stahn
		volutility	
14	2008	How informative are macroeconomic	
		risk forecasts? An examination of the	Malte Knüppel
		Bank of England's inflation forecasts	Guido Schultefrankenfeld
15	2008	Foreign (in)direct investment and	
		corporate taxation	Georg Wamser
16	2008	The global dimension of inflation – evidence	Sandra Eickmeier
		from factor-augmented Phillips curves	Katharina Moll
17	2008	Global business cycles:	M. Ayhan Kose
		convergence or decoupling?	Christopher Otrok, Ewar Prasad
18	2008	Restrictive immigration policy	Gabriel Felbermayr
		in Germany: pains and gains	Wido Geis
		foregone?	Wilhelm Kohler
		C .	
19	2008	International portfolios, capital	Nicolas Coeurdacier
		accumulation and foreign assets	Robert Kollmann
		dynamics	Philippe Martin
20	2008	Financial globalization and	Michael B. Devereux
		monetary policy	Alan Sutherland
21	2008	Banking globalization, monetary	Nicola Cetorelli
		transmission and the lending channel	Linda S. Goldberg
		Č	č
22	2008	Financial exchange rates and international	Philip R. Lane
		currency exposures	Jay C. Shambaugh

23	2008	Financial integration, specialization and systemic risk	F. Fecht, H. P. Grüner P. Hartmann
24	2008	Sectoral differences in wage freezes and wage cuts: evidence from a new firm survey	Daniel Radowski Holger Bonin
25	2008	Liquidity and the dynamic pattern of price adjustment: a global view	Ansgar Belke Walter Orth, Ralph Setzer
26	2008	Employment protection and temporary work agencies	Florian Baumann Mario Mechtel, Nikolai Stähler
27	2008	International financial markets' influence on the welfare performance of alternative exchange rate regimes	Mathias Hoffmann
28	2008	Does regional redistribution spur growth?	M. Koetter, M. Wedow
29	2008	International financial competitiveness and incentives to foreign direct investment	Axel Jochem
30	2008	The price of liquidity: bank characteristics and market conditions	Falko Fecht Kjell G. Nyborg, Jörg Rocholl
01	2009	Spillover effects of minimum wages in a two-sector search model	Christoph Moser Nikolai Stähler
02	2009	Who is afraid of political risk? Multinational firms and their choice of capital structure	Iris Kesternich Monika Schnitzer
03	2009	Pooling versus model selection for nowcasting with many predictors: an application to German GDP	Vladimir Kuzin Massimiliano Marcellino Christian Schumacher

04	2009	Fiscal sustainability and policy implications for the euro area	Balassone, Cunha, Langenus Manzke, Pavot, Prammer Tommasino
05	2009	Testing for structural breaks in dynamic factor models	Jörg Breitung Sandra Eickmeier
06	2009	Price convergence in the EMU? Evidence from micro data	Christoph Fischer
07	2009	MIDAS versus mixed-frequency VAR: nowcasting GDP in the euro area	V. Kuzin, M. Marcellino C. Schumacher
08	2009	Time-dependent pricing and New Keynesian Phillips curve	Fang Yao
09	2009	Knowledge sourcing: legitimacy deficits for MNC subsidiaries?	Tobias Schmidt Wolfgang Sofka
10	2009	Factor forecasting using international targeted predictors: the case of German GDP	Christian Schumacher
11	2009	Forecasting national activity using lots of international predictors: an application to New Zealand	Sandra Eickmeier Tim Ng
12	2009	Opting out of the great inflation: German monetary policy after the breakdown of Bretton Woods	Andreas Beyer, Vitor Gaspar Christina Gerberding Otmar Issing
13	2009	Financial intermediation and the role of price discrimination in a two-tier market	Stefan Reitz Markus A. Schmidt, Mark P. Taylor
14	2009	Changes in import pricing behaviour: the case of Germany	Kerstin Stahn

15	2009	Firm-specific productivity risk over the business cycle: facts and aggregate implications	Ruediger Bachmann Christian Bayer
16	2009	The effects of knowledge management on innovative success – an empirical analysis of German firms	Uwe Cantner Kristin Joel Tobias Schmidt
17	2009	The cross-section of firms over the business cycle: new facts and a DSGE exploration	Ruediger Bachmann Christian Bayer
18	2009	Money and monetary policy transmission in the euro area: evidence from FAVAR- and VAR approaches	Barno Blaes
19	2009	Does lowering dividend tax rates increase dividends repatriated? Evidence of intra-firm cross-border dividend repatriation policies by German multinational enterprises	Christian Bellak Markus Leibrecht Michael Wild
20	2009	Export-supporting FDI	Sebastian Krautheim
21	2009	Transmission of nominal exchange rate changes to export prices and trade flows and implications for exchange rate policy	Mathias Hoffmann Oliver Holtemöller
22	2009	Do we really know that flexible exchange rates facilitate current account adjustment? Some new empirical evidence for CEE countries	Sabine Herrmann
23	2009	More or less aggressive? Robust monetary policy in a New Keynesian model with financial distress	Rafael Gerke Felix Hammermann Vivien Lewis

Series 2: Banking and Financial Studies

01	2008	Analyzing the interest rate risk of banks using time series of accounting-based data: evidence from Germany	O. Entrop, C. Memmel M. Wilkens, A. Zeisler
02	2008	Bank mergers and the dynamics of deposit interest rates	Ben R. Craig Valeriya Dinger
03	2008	Monetary policy and bank distress: an integrated micro-macro approach	F. de Graeve T. Kick, M. Koetter
04	2008	Estimating asset correlations from stock prices or default rates – which method is superior?	K. Düllmann J. Küll, M. Kunisch
05	2008	Rollover risk in commercial paper markets and firms' debt maturity choice	Felix Thierfelder
06	2008	The success of bank mergers revisited – an assessment based on a matching strategy	Andreas Behr Frank Heid
07	2008	Which interest rate scenario is the worst one for a bank? Evidence from a tracking bank approach for German savings and cooperative banks	Christoph Memmel
08	2008	Market conditions, default risk and credit spreads	Dragon Yongjun Tang Hong Yan
09	2008	The pricing of correlated default risk: evidence from the credit derivatives market	Nikola Tarashev Haibin Zhu
10	2008	Determinants of European banks' engagement in loan securitization	Christina E. Bannier Dennis N. Hänsel
11	2008	Interaction of market and credit risk: an analysis of inter-risk correlation and risk aggregation	Klaus Böcker Martin Hillebrand

12	2008	A value at risk analysis of credit default swaps	B. Raunig, M. Scheicher
13	2008	Systemic bank risk in Brazil: an assessment of correlated market, credit, sovereign and inter- bank risk in an environment with stochastic volatilities and correlations	Theodore M. Barnhill, Jr. Marcos Rietti Souto
14	2008	Regulatory capital for market and credit risk inter- action: is current regulation always conservative?	T. Breuer, M. Jandačka K. Rheinberger, M. Summer
15	2008	The implications of latent technology regimes for competition and efficiency in banking	Michael Koetter Tigran Poghosyan
16	2008	The impact of downward rating momentum on credit portfolio risk	André Güttler Peter Raupach
17	2008	Stress testing of real credit portfolios	F. Mager, C. Schmieder
18	2008	Real estate markets and bank distress	M. Koetter, T. Poghosyan
19	2008	Stochastic frontier analysis by means of maxi- mum likelihood and the method of moments	Andreas Behr Sebastian Tente
20	2008	Sturm und Drang in money market funds: when money market funds cease to be narrow	Stehpan Jank Michael Wedow
01	2009	Dominating estimators for the global minimum variance portfolio	Gabriel Frahm Christoph Memmel
02	2009	Stress testing German banks in a downturn in the automobile industry	Klaus Düllmann Martin Erdelmeier
03	2009	The effects of privatization and consolidation on bank productivity: comparative evidence from Italy and Germany	E. Fiorentino A. De Vincenzo, F. Heid A. Karmann, M. Koetter

04	2009	Shocks at large banks and banking sector distress: the Banking Granular Residual	Sven Blank, Claudia M. Buch Katja Neugebauer
05	2009	Why do savings banks transform sight deposits into illiquid assets less intensively than the regulation allows?	Dorothee Holl Andrea Schertler
06	2009	Does banks' size distort market prices? Evidence for too-big-to-fail in the CDS market	Manja Völz Michael Wedow
07	2009	Time dynamic and hierarchical dependence modelling of an aggregated portfolio of trading books – a multivariate nonparametric approach	Sandra Gaisser Christoph Memmel Rafael Schmidt Carsten Wehn
08	2009	Financial markets' appetite for risk – and the challenge of assessing its evolution by risk appetite indicators	Birgit Uhlenbrock
09	2009	Income diversification in the German banking industry	Ramona Busch Thomas Kick

Visiting researcher at the Deutsche Bundesbank

The Deutsche Bundesbank in Frankfurt is looking for a visiting researcher. Among others under certain conditions visiting researchers have access to a wide range of data in the Bundesbank. They include micro data on firms and banks not available in the public. Visitors should prepare a research project during their stay at the Bundesbank. Candidates must hold a PhD and be engaged in the field of either macroeconomics and monetary economics, financial markets or international economics. Proposed research projects should be from these fields. The visiting term will be from 3 to 6 months. Salary is commensurate with experience.

Applicants are requested to send a CV, copies of recent papers, letters of reference and a proposal for a research project to:

Deutsche Bundesbank Personalabteilung Wilhelm-Epstein-Str. 14

60431 Frankfurt GERMANY