

A Service of



Leibniz-Informationszentrum Wirtschaft Leibniz Information Centre

Cancino, Christian A.; Merigo, Jose Maria; Torres-Martínez, Juan Pablo; Díaz, David

# **Article**

A bibliometric analysis of venture capital research

Journal of Economics, Finance and Administrative Science

# **Provided in Cooperation with:**

Universidad ESAN, Lima

Suggested Citation: Cancino, Christian A.; Merigo, Jose Maria; Torres-Martínez, Juan Pablo; Díaz, David (2018): A bibliometric analysis of venture capital research, Journal of Economics, Finance and Administrative Science, ISSN 2218-0648, Emerald Publishing Limited, Bingley, Vol. 23, Iss. 45, pp. 182-185.

https://doi.org/10.1108/JEFAS-01-2018-0016

This Version is available at: https://hdl.handle.net/10419/253756

# Standard-Nutzungsbedingungen:

Die Dokumente auf EconStor dürfen zu eigenen wissenschaftlichen Zwecken und zum Privatgebrauch gespeichert und kopiert werden.

Sie dürfen die Dokumente nicht für öffentliche oder kommerzielle Zwecke vervielfältigen, öffentlich ausstellen, öffentlich zugänglich machen, vertreiben oder anderweitig nutzen.

Sofern die Verfasser die Dokumente unter Open-Content-Lizenzen (insbesondere CC-Lizenzen) zur Verfügung gestellt haben sollten, gelten abweichend von diesen Nutzungsbedingungen die in der dort genannten Lizenz gewährten Nutzungsrechte.



https://creativecommons.org/licenses/by/4.0/

## Terms of use:

Documents in EconStor may be saved and copied for your personal and scholarly purposes.

You are not to copy documents for public or commercial purposes, to exhibit the documents publicly, to make them publicly available on the internet, or to distribute or otherwise use the documents in public.

If the documents have been made available under an Open Content Licence (especially Creative Commons Licences), you may exercise further usage rights as specified in the indicated licence.



JEFAS 23,45

# A bibliometric analysis of venture capital research

Christian A. Cancino and Jose M. Merigo

Department of Management Control and Information Systems, Faculty of Economics and Business, Universidad de Chile, Santiago, Chile, and

# Juan P. Torres and David Diaz

Department of Business, Faculty of Economics and Business, Universidad de Chile, Santiago, Chile

182

Received 5 January 2017 Revised 22 January 2017 4 June 2017 Accepted 31 January 2018

#### **Abstract**

Purpose — The purpose of this study is to present the evolution of academic research in venture capital (VC) research between 1990 and 2014.

**Design/methodology/approach** – The study analyzes the most influential journals in VC research by analyzing papers, which were published on the Web of Science database.

**Findings** – Results show a steady increasing rate of VC research during the past 25 years. The paper reports the 40 academic journals that permanently publish articles about VC research.

**Originality/value** – The main contribution of this work is to develop a general overview of the leading journals in VC research, which leads to the development of a future research agenda for bibliometric analysis, such as the review of the most productive and influential authors, universities and countries in VC research.

Keywords Web of science, Journals, Bibliometrics, Venture capital

Paper type Research paper

## Introduction

There are different instruments, both public and private, which support the development and growth of new enterprises through the provision of financial resources. Venture capital (VC) is included among these instruments, which not only provides financial support for business growth but also offers business expertise, customer networks and good management practices (Gompers and Lerner, 2006; Gompers *et al.*, 2008; Dushnitsky and Lenox, 2006; Hochberg *et al.*, 2010). According to Cornelius and Persson (2006), venture capitalists are financial intermediaries who collect excess capital from those who have it and provide it to those who require it for the development of a business venture. Although a considerable amount of literature has been published on specific topics about VC in the past ten years (Jääskeläinen, 2012), there are few studies that have analyzed VC research from a bibliometric analysis perspective (Cornelius and Persson, 2006). In this decade, there are no new papers that present the evolution of VC research. This is the aim of our paper.



Journal of Economics, Finance and Administrative Science Vol. 23 No. 45, 2018 pp. 182-195 Emerald Publishing Limited 2077-1886 DOI 10.1108/IEFAS-01-2018-0016 © Christian A. Cancino, Jose M. Merigo, Juan P. Torres and David Diaz. Published in *Journal of Economics, Finance and Administrative Science*. Published by Emerald Publishing Limited. This article is published under the Creative Commons Attribution (CC BY 4.0) licence. Anyone may reproduce, distribute, translate and create derivative works of this article (for both commercial and non-commercial purposes), subject to full attribution to the original publication and authors. The full terms of this licence may be seen at http://creativecommons.org/licenses/by/4.0/legalcode

This work found a practical way to analyze VC research over a period of 25 years by using bibliometric indicators. Bibliometrics is the field that quantitatively studies bibliographic material (Broadus, 1987). Bibliometric studies are becoming very popular in the scientific literature, strongly motivated by the access to bibliographic information. Many authors have developed bibliometric analysis in a wide range of fields including management (Podsakoff *et al.*, 2008), economics (Coupé, 2003), entrepreneurship (Landström *et al.*, 2012), accounting (Merigó and Yang, 2016), pricing research (Leone *et al.*, 2012), health economics (Wagstaff and Culyer, 2012) and innovation (Merigó *et al.*, 2016).

In general, VC research has grown considerably compared to other disciplines. The citation structure identifies the citation level that this field has obtained, being able to see the location of the most cited papers over the past 25 years. Additionally, it shows the number of papers with lower levels of citations including those that have not received any citations yet. The article also develops a journal analysis identifying the leading ones in the field. In particular, this work describes that there are certain specialized journals that publish more in VC research with respect to other journals, for example, *Journal of Business Venturing, Entrepreneurship Theory and Practice* and *Small Business Economics*. It also highlights other journals for having a high number of citations, even if they publish a large number of articles in VC research, such as the *Journal of Finance, Journal of Financial Economics, Research Policy, Strategic Management Journal, Academy of Management Journal, Administrative Science Quarterly, among others.* Moreover, a temporal analysis is developed to see which journals have been the most influential ones throughout time.

This paper continues as follows: Section 2 develops the literature review regarding VC research. Section 3 describes the research method by describing the bibliometric study and its cluster analysis. Section 4 presents the results of our bibliometric analysis. Finally, Section 5 offers a discussion with concluding remarks.

#### Literature review

Gompers and Lerner (2006) define VC as the process which starts with raising a venture fund; proceeds with investing in, monitoring and adding value to firms; continues as the venture capitalist exits successful deals and returns capital to their investors; and renews itself with the venture capitalist raising additional funds. Hence, VC research explores several processes, which involve the pre-investment phase of VC, the management of VC and the exit strategies of VC. In the pre-investment phase, VC research explores how changes in public market signals affected VC (Gompers et al., 2008) or the conditions to facilitate the creation of greater firm value after receiving VC (Dushnitsky and Lenox, 2006). Research in this stage also analyses the process of creating relationships between venture capitalists and entrepreneurs (Hochberg et al., 2010). Research in the management stage focused its attention on companies when they receive VC. For example, researchers have explored the links between the influence and control of VC firms (Bottazzi et al., 2008) and the management skills and expertise of entrepreneurs and new ventures, such as entrepreneurial orientation (Stam and Elfring, 2008). Finally, research in the exit stage reviews how firms can develop either their initial public offering (IPO) or their buyout. Nahata (2008) suggests that companies backed by more reputable VCs by IPO capitalization share are more likely to exit successfully, access public markets faster and have higher asset productivity at IPOs.

Even though VC research has three stages of analysis, VC research encompasses wide range of academic areas, without a particular discipline leading scientific research in this field. Academics from disciplines such as Finance, General Management, Innovation, Law, Public Policy, Sociology and Economics present a wide range of research on venture capital, which is very valuable because it brings different perspectives to analyze the problem of financing new businesses. For example, from a Finance perspective, Berger and Udell (1998) explain that firms are viewed through a financial growth cycle paradigm in which different capital structures are optimal at different points in the cycle. They show the sources of small business finance, and how capital structure varies with firm size and age. From a psychology perspective, Krueger et al. (2000) argue that promoting entrepreneurial intentions by promoting public perceptions of feasibility and desirability is not just desirable; but also thoroughly feasible. From a sociology perspective, Podolny (2001) draws an analytical distinction between two types of market uncertainty: egocentric, which refers to a focal actor's uncertainty regarding the best way to convert a set of inputs to an output desired by a potential exchange partner, and altercentric, which denotes the uncertainty confronted by a focal actor's exchange partners regarding the quality of the output that the focal actor brings to the market. From a public policies perspective, Di Gregorio and Shane (2003) provide insight into why some universities generate more new companies to exploit their intellectual property than do others. The above examples show that the analysis of VC research is varied and can derive from different disciplines. On the one hand, it could be positive to have different perspectives to try to understand the problem. On the other hand, analysis from different disciplines could be negative, especially if we want to know the specific group of authors in VC research who have more influence and productivity.

## Research methodology

Bibliometric research is a field that quantitatively studies bibliographic material (Broadus, 1987) providing a general overview of a research field according to a wide range of indicators. There are different ways of ranking material in a bibliometric analysis. The most common approaches use the total number of articles or the total number of citations. Another useful indicator is the h-index (Hirsch, 2005) that combines articles with citations indicating the number of studies X that have received X or more citations. The general assumption is that the number of articles shows the productivity while the total cites reflect the influence of a set of articles. Note that this study follows the methodology developed by Merigó *et al.* (2015) and Cancino *et al.* (2017a, 2017b).

To search for articles that have focused on VC research, the study uses the keywords "venture capital\*" or "business venturing" or "corporate venturing" in the title, abstract and keywords of any work available in WoS[1] between 1990 and 2014, to capture as many possible combinations of terms related to venture capital. This search finds 2,086 articles that have become 1,820 studies by only considering articles, reviews, letters and notes. The search was developed in October 2015 and January 2016.

#### Results

This section presents the results of the paper. First, the study analyzes the publication evolution of VC research during the past 25 years. Next, the work analyzes the citation structure indicating the number of articles that reach a specific citation threshold. Finally,

Evolution of publications in venture capital research

Over the past 25 years, 1,820 articles have been published in VC research. Figure 1 presents the evolution of the number of papers published annually.

In general, the growth of VC research over the past 25 years is higher than the growth of science worldwide. This growth is usually between 5 and 10 per cent, and achieved over 20 per cent in 1991, 1998, 2000 and 2008.

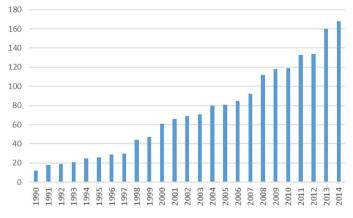
# Citation structure in venture capital research

Table I presents the number of articles that reach a certain citation threshold to see the citation level that VC articles obtain. The analysis was developed between 1990 and 2014 and considers the citation thresholds of 200, 100, 50, 20, 10, 5 and 1. The total number of cites obtained by papers published each year is also included.

As we can see, most of the highly cited studies in VC were published in the late 1990s and beginning of the new millennium. The number of articles published in VC increases every year so the number of highly cited works also tends to increase. In general, only 2 per cent of the articles have received more than 200 and more than half of the articles received at least five citations. Only 20 per cent of the work did not receive any citations. Among the most cited papers it is possible to identify the following articles in VC research: Stuart *et al.* (1999), Zucker *et al.* (1998), Sahlman (1990), Megginson and Weiss (1991), Powell *et al.* (2005), Krueger *et al.* (2000), Berger and Udell (1998), Lee *et al.* (2001), Sorenson and Stuart (2001), McDougall *et al.* (1994), Shane and Stuart (2002), Kaplan and Stromberg (2003) and Podolny (2001).

#### Leading journals in venture capital research

There are many journals in the scientific community that publish material related to VC research. Table II presents a list of the 20 journals with the highest *h*-index in VC research (HV). This article performed the ranking analysis by identifying the rank (R), the total number of publications in VC research (TPV), the total number of citations in



Source: Own elaboration

Figure 1.
Annual number of studies in venture capital

JEFAS 23,45	Year	≥200	≥100	≥50	≥20	≥10	≥5	≥1	ТС	TP
-, -	1990	2	2	3	5	7	7	7	1,041	12
	1991	1	1	1	5	7	7	11	718	18
	1992	0	1	7	12	12	14	16	782	19
	1993	0	1	4	6	7	9	15	439	21
100	1994	3	7	10	16	18	19	23	1,926	25
186	1995	2	2	7	13	14	17	20	1,118	26
	1996	1	6	7	10	14	17	24	1,146	29
	1997	0	1	7	15	20	21	25	860	30
	1998	4	10	15	22	27	31	41	3,281	44
	1999	3	5	10	17	17	21	26	2,104	47
	2000	3	7	13	20	23	29	41	2,362	61
	2001	4	7	14	27	32	36	46	3,005	66
	2002	4	7	18	31	37	44	54	3,010	69
	2003	5	13	30	42	51	56	69	4,320	71
	2004	2	11	21	35	42	50	56	2,951	80
	2005	1	7	17	49	58	63	73	3,095	81
	2006	0	2	17	38	55	63	78	2,223	85
	2007	1	4	11	47	70	89	103	2,712	92
	2008	0	0	15	31	47	64	75	1,929	112
	2009	0	0	7	31	59	79	106	1,818	118
	2010	0	0	5	26	48	78	106	1,546	119
	2011	0	1	2	22	49	73	110	1,397	133
	2012	0	1	2	9	35	61	107	1,063	134
	2013	0	0	0	2	13	45	119	575	160
	2014	0	0	1	3	10	19	99	414	168
T-1-1- I	Total	36	96	244	534	772	1,012	1,450	45,835	1,820
Table I.	%	2	5	13	29	42	56	80		
Citation structure of venture capital	Source	: Own elabo	oration							

VC research (TCV), the total number of citations over the total number of publications in VC research (C/P1), the total number of publication of the journal (TP), the total number of citation of the journal (TC), the global h-index (H), the total number of citations over the total number of publications (C/P2) and the total number of publications in VC research over the total number of publications in any discipline (per cent PV).

It is seen that only the first journal publishes about 20 per cent of its total articles on venture capital, only one publishes about 10 per cent, three publish about 5 per cent and the rest does not publish more than 2 per cent. However, these have high numbers of citations, which explains the results of the h-index. Clearly, scientific analysis on VC comes from many disciplines, and it is not possible to identify a specific group of journals leading the discipline. This is evident if the group of the twenty most cited papers in VC research is analyzed. For this group it is possible to identify 12 different journals: Administrative Science Quarterly, American Economic Review, American Journal of Sociology, Journal of Banking & Finance, Journal of Business Venturing, Journal of Finance, Journal of Financial Economics, Management Science, Rand Journal of Economics, Research Policy, Review of Economic Studies and Strategic Management Journal. Among this group, three journals (Journal of Financial Economics, Journal of Finance and American Journal of Sociology) present three articles each on the list of the 20 most cited papers in VC research.

		enture			mp	Globa		0.000	0/777	Venture capital
R Journal	TPV	TCV	HV	C/P1	TP	TC	Н	C/P2	%PV	research
1 Journal of Business Venturing	164	6,976	48	42,5	836	36,562	98	43,7	19.6	research
2 Journal of Finance						1,70,112		86,3	1.2	
3 Journal of Financial Economics		2,884				1,06,449		59,4	2.0	
4 Entrepreneurship Theory and Practice	49	1,070	21	21,8	515			29,8	9.5	
5 Research Policy		1,609		43,5	2,059	87,374	141	42,4	1.8	187
6 Small Business Economics	67	833	16	12,4	1,252	21,557	63	17,2	5.4	
7 Strategic Management Journal	25	1,477	15	59,1	1,726	1,79,035	202	103,7	1.4	
8 Journal of Management Studies	23	624	14	27,1	1,252	47,442	101	37,9	1.8	
9 Journal of Banking Finance	25	1,024	13	41,0	3,561	49,728	78	14,0	0.7	
10 Journal of Corporate Finance	35	569	13	16,3	723	8,678	43	12,0	4.8	
11 Technovation	30	396	13	13,2	1,538	24,024	59	15,6	2.0	
12 Academy of Management Journal	19	916	11	48,2	1,490	1,80,389	218	121,1	1.3	
13 Review of Financial Studies	26	763	10	29,3	1,377	60,715	116	44,1	1.9	
14 Harvard Business Review	26	634	10	24,4	4,847	65,716	113	13,6	0.5	
15 Management Science	14	966	9	69,0		1,51,121	166	46,5	0.4	
16 Entrepreneurship and Regional Development	18	300	9	16,7	381			14,5	4.7	
17 Administrative Science Quarterly	8	1,050	8			1,02,142			1.6	
18 Organization Science	16	613	8		1,301	1,13,095			1.2	
19 Financial Management	14	494	8	35,3	832			12,8	1.7	
20 Journal of International Business Studies	11	260	8		1,162			52,9	0.9	
21 RD Management	13	231	8	17,8	781	13,961	54	. , -	1.7	
22 Journal of Financial Intermediation	13	185	8	14,2	395	7,486		19,0	3.3	
23 Journal of Small Business Management	17	184	8	10,8	622		47	16,7	2.7	
24 Regional Studies	10	311	7		1,805		68	16,6	0.6	
25 Journal of Financial and Quantitative Analysis	11	182	7	16,5	958		73	23,4	1.1	
26 European Planning Studies	16	148	7	9,3	1,174		36	7,5	1.4	
27 European Financial Management	10	104	7	10,4	340	,	24	8,0	2.9	
28 California Management Review	10	260	6	26,0	730	,	86	42,3	1.4	
29 Journal of Business Finance Accounting	12	135	6	11,3	533		24	6,5	2.3	
30 International Journal of Technology Management		131	6	,	1,810	,	33	5,2	1.8	
31 Strategic Entrepreneurship Journal	17	126	6	7,4	155	,	26	16,1		
32 Journal of Technology Transfer	13	118	6	9,1	322		22	7,1	4.0	
33 Journal of Business Research	14	99	6		3,214		87	16,7	0.4	
34 Industrial and Corporate Change	10	95	6	9,5	598			20,2	1.7	
35 Health Affairs	8	56	6	,	5,495	92,245		16,8	0.1	
36 Journal of Management	7	484	5		1,100	,		73,5	0.6	
37 Journal of Economics Management Strategy	13	200	5	15,4	672	10,496	51	15,6	1.9	
38 Accounting Review	6	150	5		1,167	34,321	82		0.5	Table II.
39 International Small Business Journal	12	119	5	9,9	371	4,090	28		3.2	Most influential
40 Corporate Governance an International Review	11	62	5	5,6	606	6,798	34	11,2	1.8	
0 0 11 0										journals in venture
Source: Own elaboration										capital

Leading journals in venture capital by periods of time

In this section, let us focus on the evolution of leading journals in innovation research throughout time. To do this, the study considers five-year periods between 1990 and 2014. In each period, a list with the journals that have published the highest number of articles in VC is presented. The analysis uses similar indicators to Table II. Tables III, IV, V and VI present the results (period 2000-2004 was omitted in this version of the paper).

Journal of Business Venturing and Journal of Financial Economics have been the main leaders during the last twenty-five years. In the 1990s, there were few specialized journals in

	2 3 4 5 6 7 8 9 10 11	Journal of Business Venturing Journal of Financial Economics Financial Management Harvard Business Review Technovation Journal of Finance Academy of Management Journal Strategic Management Journal Long Range Planning Organization Science	29 3 3 3 3 2 2 2	1.543 1.091 418 72 30 703 286	20 3 3 2 2 2 2	53,2 363,7 139,3 24,0 10,0 351,5	154 254 900	8.551 18.034 3.661 19.538 1.400	55 65 30 63	57,4 117,1 14,4 21,7
	2 3 4 5 6 7 8 9 10 11	Journal of Financial Economics Financial Management Harvard Business Review Technovation Journal of Finance Academy of Management Journal Strategic Management Journal Long Range Planning	3 3 2 2 2	418 72 30 703 286	3 2 2 2	139,3 24,0 10,0 351,5	254 900 180	3.661 19.538 1.400	30 63	117,1 14,4
	3 4 5 6 7 8 9 10 11	Financial Management Harvard Business Review Technovation Journal of Finance Academy of Management Journal Strategic Management Journal Long Range Planning	3 3 2 2 2	72 30 703 286	2 2 2	24,0 10,0 351,5	900 180	19.538 1.400	63	
	5 6 7 8 9 10 11	Technovation Journal of Finance Academy of Management Journal Strategic Management Journal Long Range Planning	3 2 2 2	30 703 286	2 2	10,0 351,5	180	1.400		21 7
	6 7 8 9 10 11	Journal of Finance Academy of Management Journal Strategic Management Journal Long Range Planning	2 2 2	703 286	2	351,5		1.400	4.0	41,1
	7 8 9 10 11	Academy of Management Journal Strategic Management Journal Long Range Planning	2 2	286			417		19	7,8
	8 9 10 11	Strategic Management Journal Long Range Planning	2 2		0			42.723	104	102,5
	9 10 11	Long Range Planning	2			143,0	268	42.520	119	158,7
	10 11			162	2	81,0	300	45.300	114	151,0
	11	Organization Science	2	42	1	21,0	397	3.295	29	8,3
		Organization Science	1	96	1	96,0	141	31.823	70	225,7
	10	Management Science	1	45	1	45,0	575	35.956	99	62,5
	12	Journal of Management Studies	1	19	1	19,0	175	8.395	49	48,0
	13	California Management Review	1	15	1	15,0	152	6.339	38	41,7
	14	Health Affairs	1	4	1	4,0	549	6.947	37	12,7
	15	Journal of Portfolio Management	1	0	0	0,0	259	1.940	19	7,5
	16	Administrative Science Quarterly	0	0	0	0,0	113	40.473	90	358,2
		Journal of Management	0	0	0	0,0	196	23.883	85	121,9
	18	Review of Financial Studies	0	0	0	0,0	142	14.424	67	101,6
	19	Journal of International Business Studies	0	0	0	0,0	167	12.182	62	72,9
		Research Policy	0	0	0	0,0	174	8.379	46	48,2
	21	Accounting Review	0	0	0	0,0	235	6.256	46	26,6
	22	Journal of Product Innovation Management	0	0	0	0,0	120	6.059	45	50,5
	23	Journal of Financial and Quantitative Analysis	0	0	0	0,0	177	5.155	42	29,1
	24	Journal of Law & Economics	0	0	0	0,0	121	5.081	39	42,0
	25	Journal of Business Research	0	0	0	0,0	257	5.535	38	21,5
		Journal of Banking Finance	0	0	0	0,0	315	5.533	38	17,6
	27		0	0	0	0,0	276	4.650	34	16,8
	28	Chimia	0	0	0	0,0	450	3.406	28	7,6
	29	Ieee Transactions on Engineering Management	0	0	0	0,0	197	2.688	26	13,6
	30	R D Management	0	0	0	0,0	126	2.312	26	18,3
	31	Small Business Economics	0	0	0	0,0	90	1.417	20	15,7
	32	Journal of Economics Management Strategy	0	0	0	0,0	68	1.200	17	17,6
		Research Technology Management	0	0	0	0,0	238	1.155	17	4,9
	34	International Journal of Technology Management	0	0	0	0,0	56	306	9	5,5
	35	Technology Analysis Strategic Management	0	0	0	0,0	30	160	6	5,3
	36	Journal of Technology Transfer	0	0	0	0,0	6	2	1	0,3
		Entrepreneurship Theory and Practice	0	0	0	0,0	0	0	0	0,0
7D 11 TIT		Journal of Corporate Finance	0	0	0	0,0	0	0	0	0,0
Table III.	39		0	0	0	0,0	0	0	0	0,0
Leading journals in VC between		Journal of Financial Intermediation	0	0	0	0,0	Ő	Ö	0	0,0

VC indexed in WoS. Since 2005, journals with the highest proportion of VC items over total publications have appeared.

In the first five-year period analyzed it is possible to see that academic papers in VC research are published mainly in journals of General Management and Finance. In the second quinquennial, in addition to journals of General Management and Finance, several papers were published in specialized journals in Innovation and Entrepreneurship research. In the last quinquennial (Table VI), it is possible to see that there are several journals, from a wide spectrum of disciplines, publishing papers in VC research.

R	Journal	TPV	TCV	HV	C/P1	TP	TC	Н	C/P2	Venture capital
1	Journal of Business Venturing	24	1.481	20	61,7	131	8.107	51	61,9	research
	Small Business Economics	10	228	8		215	5.116	36	23,8	researen
	Journal of Banking Finance	8	752	6	94,0		9.011	48	23,0	
4	Journal of Management Studies	6	139	5	23,2	188	6.691	47	35,6	
5	Technovation	6	109	5	18,2		3.643	41	14,2	
6	Harvard Business Review	5	253	5	50,6	688	20.775	70	30,2	189
7	Journal of Financial Economics	3	653	3	217,7	249	26.749	90	107,4	
8	Journal of Finance	3	568	3	189,3	371	49.983	122	134,7	
	Journal of Law & Economics	2	168	2	84.0		4.075	39	34,0	
	Research Policy	2	61	2	30.5	279	16.886	70	60.5	
	International Journal of Technology Management	4	4	1		530	3.183	23	6,0	
	Long Range Planning	2	9	1		368	4.881	32	13,3	
	Administrative Science Quarterly	1	730		730,0		35.632		287,4	
	Academy of Management Journal	1	133		133.0		53.250			
	Management Science	1	130		130,0		39.825		60,7	
	Review of Financial Studies	1	117		117.0		11.199	59	64.0	
	RD Management	1	113		113,0		2.293	26	17,4	
	California Management Review	1	72	1	,	155	13.695	57	88,4	
	Regional Studies	1	37	1	37,0		6.884	40	20,2	
	Health Affairs	1	18	1	,	708	14.189	57	20,0	
	Journal of Business Research	1	10	1	10,0		9.294	92	27,3	
	Journal of Small Business Management	1	2	1	,	171	3.128	33	18,3	
	Advances in Strategic Management A Research Annual	1	$\frac{2}{2}$	1	, -	23		9	9,2	
	Journal of Portfolio Management	1	1	1		235	1.702	20	7,2	
	Strategic Management Journal	0	0	0		310	55.319			
	Organization Science	0	0	0	,	218	28.238		129,5	
	Journal of International Business Studies	0	0	0	,	195	14.909	71	76,5	
	Journal of Management	0	0	0		189	15.815	70	83,7	
	Journal of Product Innovation Management	0	0	0		141	8.608	52	61,0	
	Journal of Financial and Quantitative Analysis	0	0	0		135	5.385	43	39,9	
	Accounting Review	0	0	0		130	7.589	39	58,4	
	Ieee Transactions on Engineering Management	0	0	0		187	3.997	35	21,4	
	Chimia	0	0	0		504	4.550	32	9,0	
	Journal of Economics Management Strategy	0	0	0		120	2.903	30	24,2	
	Financial Management	0	0	0		150	2.303	27	14,2	
	Trianciai Managemeni Technology Analysis Strategic Management	0	0	0		141	2.137	25	18,4	
	Journal of Financial Intermediation	0	0	0		70	1.744	24	24,9	
	Research Technology Management	0	0	0		210	1.744	22	9,3	
	Economic Development Quarterly	0	0	0		145	1.423	20		Table IV.
	Economic Development Quarterty  Entrepreneurship Theory and Practice	0	0	0	0,0		1.425	20	9,8 0,0	Leading journals in
40	Emrepreneurship Theory and Fractice	U	U	U	0,0	U	U	U	0,0	VC between
0	ource: Own elaboration									1995-1999

Mapping journals in venture capital research with VOS viewer software

A further interesting issue to consider is mapping the leading journals to visualize their publication and citation structure. To do so, this work uses VOS viewer software (Van Eck and Waltman, 2010). VOS viewer is very useful for collecting bibliographical material providing visualizations of the bibliographic connections of documents, journals, authors and universities by using a wide range of techniques including bibliographic coupling (Kessler, 1963) and co-citation (Small, 1973).

First, this work studied bibliographic coupling between journals in VC research. Recall that bibliographic coupling (Kessler, 1963) occurs when two documents cite the same third document.

JEFAS 23,45	R Journal	TPV	TCV	HV	C/P1	TP	ТС	H C/P2
20,10	1 Journal of Business Venturing	44	1.530	25	34,8	185	7.896	51 42,7
	2 Entrepreneurship Theory and Practice	32	973	20	30,4	234	10.276	
	3 Research Policy	14	753	13	53,8	550	23.611	
	4 Journal of Financial Economics	12	535	10	44,6	458	24.741	
100	5 Small Business Economics	17	210	9	12,4	282		44 24,0
190	6 Journal of Corporate Finance	11	286	8	26,0			35 20,6
	7 Technovation	12	174	7	14,5	458	10.467	
	8 Journal of Financial Intermediation	7	162	7	23,1	112		23 15,7
	9 Entrepreneurship and Regional Development	7	157	6	22,4	122		26 17,9
	10 Journal of Business Finance Accounting	7	121	6	17,3	297	2.756	
	11 Strategic Management Journal	6	326	6	54,3	336	23.028	,
	12 Journal of Management Studies	6	262	6	43.7	313	13.248	
	13 Journal of Banking Finance	6	141	6	23,5	913	16.012	
	14 Journal of Technology Transfer	6	107	6	17,8	107		19 12,0
	15 European Planning Studies	11	78	5	7,1	369		27 10,0
	16 Journal of Finance	5	523	5	104,6	332	21.160	
	17 Academy of Management Journal	5	370	5	74,0	298	28.004	
	18 Organization Science	5	206	5	41,2	265	16.307	
	19 Review of Financial Studies	5	165	5	33,0	366	16.744	
	20 Accounting Review	5	151	5	30,2	255		46 30,1
	21 Management Science	5	133	5	26,6	700	25.463	
	22 Strategic Entrepreneurship Journal	5	92	5	18,4	56	1.792	
	23 International Journal of Technology Management	13	69	4	5,3	439	2.127	
	24 Journal of Small Business Management	5	47	4	9,4	145		33 21,2
	25 Administrative Science Quarterly	4	227	4	56,8	89		49 82,8
	26 Journal of International Business Studies	4	139	4	34,8	313	15.442	,
	27 Financial Management	4	57	4	14,3	132		17 12,0
	28 Management Decision	6	21	3	3,5	276	2.228	
	29 Research Technology Management	5	14	3	2,8	175	1.080	
	30 RD Management	4	53	3	13,3	175	4.173	
	31 Advances in Strategic Management A Research Annual	4	26	3	6,5			10 4,9
	32 Health Affairs	4	21	3		1431	29.033	- ,-
	33 Journal of Economics Management Strategy	3	58	3	19,3	180		26 16.0
	34 European Financial Management	3	47	3	15,7	162		22 12,9
	35 Journal of Business Research	4	51	2	12,8	789	17.616	
	36 Harvard Business Review	3	86	2		1072	9.235	
	37 Industrial and Corporate Change	3	61	2	20,3	200		34 22,4
	38 Long Range Planning	3	12	2	4,0	128		26 16,8
Table V.	39 Journal of Management	2	119	2	59,5	214	13.710	,
Leading journals in VC between	40 Ieee Transactions on Engineering Management	2	31	2	15,5	227		33 17,9
2005-2009	Source: Own elaboration							

Figure 2 shows the results. Note that the figure considers journals with at least X documents in VC and the one hundred most representative connections in the bibliographic network.

The *Journal of Business Venturing* is at the core of the field confirming the results seen in the previous tables. It is worth noting that some leading management and financial journals also have a significant position in the field publishing a significant number of articles.

Next, let us analyze co-citation between journals in venture capital. Recall that co-citation (Small, 1973) occurs when two documents receive a citation from the same third document. Figure 3 presents the map considering a minimum threshold of X citations and the one hundred most representative connections.

R Journal	TPV	TCV	HV	C/P1	TP	тс	Н	C/P2	Venture capital
1 Journal of Business Venturing	38	578	14	15,2	217	3.088	31	14,2	research
2 Small Business Economics	30	153	8	5,1	421	2.126	20	5,0	1 CDCCCI CII
3 Strategic Management Journal	12	170	8	14,2	436	5.480	36	12,6	
4 Review of Financial Studies	17	212	7	12,5	498	6.124	67	12,3	
5 Entrepreneurship Theory and Practice	16	102	7	6,38	254	3.038	27	12,0	
6 Research Policy	14	143	7	10,2	628	6.986	34	11,1	191
7 Journal of Financial Economics	10	144	6	14,4	615	7.989	39	13,0	
8 International Entrepreneurship and Management Journal	13	69	5	5,31	165	1.003	18	6,1	
9 Strategic Entrepreneurship Journal	12	58	5	4,83	99	710	16	7,2	
10 Academy of Management Journal	10	85	5	8,5	323	6.947	45	21,5	
11 Journal of Financial and Quantitative Analysis	8	87	5			1.699	21	6,0	
12 Journal of Management Studies	8	76	5	9,5	293	4.456	32	15,2	
13 Journal of International Business Studies	7	147	5		288	3.772	29	13,1	
14 Industrial and Corporate Change	7	43	5	6,14	276	1.636		5,9	
15 Journal of Corporate Finance	19	72	4	3,79	413	1.648	18	4,0	
16 Review of Finance	9	40		4,44		813	14	,	
17 Corporate Governance an International Review	8	39		4,88		887	12		
18 Journal of Banking Finance	8	30		3,75	1.450		27	4,8	
19 European Financial Management	7	73		10,4		614	12	,	
20 Organization Science	7	45		6,43		6.255			
21 Journal of Financial Intermediation	6	38		6,33		1.275			
22 Asia Pacific Journal of Management	6	32		5,33		1.374		6,1	
23 Journal of Finance	5	117		23,4		5.508			
24 International Small Business Journal	9	27	3		200	995	13	5,0	
25 Journal of Business Research	8	25		3,13	1.30			4,6	
26 Journal of Economics Management Strategy	8	16	3		189	610	11	3,2	
27 Financial Management	7	39		5,57		713	11	3,7	
28 Entrepreneurship and Regional Development	6	33	3	5.5	177	973	15	5,5	
29 Harvard Business Review	6	11	3		1.36			1,5	
30 California Management Review	5	27	3		135	760	14		
31 Journal of Business Finance Accounting	5	23	3		236	690	11	2,9	
32 Journal of Product Innovation Management	5	20	3		430	2.699		6,3	
33 Technovation	5	16	3		283	2.573		9,1	
34 Regional Studies	4	25		6,25		2.373		4,9	
35 RD Management	4	23	2	5,75	164	994	15	6,1	
36 Journal of Technology Transfer	7	26 26	ა ე	3,71	200	1.014		4,9	
	6	13	2	2,17	209	475	8	,	
37 International Review of Financial Analysis		30	2					1,5	
38 Management Science	5				747	5.678		7,6	Table VI.
39 Journal of Small Business Management	4	21		5,25		904	15		Leading journals in
40 Journal of Management	3	19	2	6,33	291	6.286	41	21,2	VC between
Source: Own elaboration									2010-2014

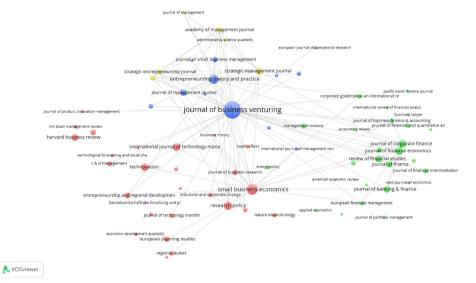
The Journal of Business Venturing is the most influential journal, although the Journal of Finance and the Journal of Financial Economics also receive numerous citations. Moreover, several management journals are also very influential in the field including the Strategic Management Journal and the Academy of Management Journal.

## **Conclusions**

This work presents a general overview of the leading journals in VC research between 1990 and 2014. Different analyses were performed, both at a general level for the described period, and also at the quinquennial level.

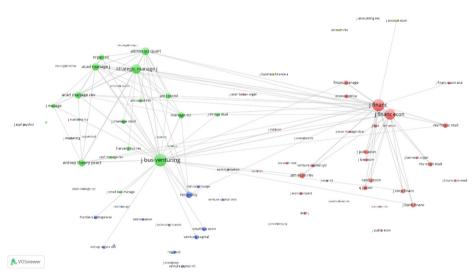
JEFAS 23,45

192



**Figure 2.** Bibliographic coupling of journals

Source: Own elaboration



**Figure 3.** Co-citation of journals in venture capital

Source: Own elaboration

First, the analysis focused on studying a ranking of 40 leading journals that present a greater h-index in the discipline. In this ranking, it is possible to observe an interesting discussion that reveals that the most productive journals, i.e. those who have a greater quantity of published work, are not necessarily the most influential, i.e. those who have a greater number of citations by the scientific community. Only one case, *Journal of* 

Business Venturing which is the most productive, is also the most influential journal. Evidently, this is the only specialized journal in VC research. Interestingly, some cases, such as Journal of Finance, Strategic Management Journal and Journal of Banking & Finance, present an important number of citations (more than 1,000) in less than 25 papers. These three journals, despite not being specialized in VC research, publish very influential papers. The work also develops a graphical visualization of the publication and citation structure between journals by using VOS viewer software with bibliographic coupling and co-citation.

A quinquennial analysis, five periods of five years each, allowed us to recognize the transition among journals which focus on VC research. Specifically, in the first quinquennials analyzed, less than 15 journals published papers on venture capital, and the journals that accepted these articles come from a Finance and General Management perspective. Currently, this situation is very different. The last quinquennials analyzed show that more than 40 journals normally accept and publish papers on venture capital. This group of journals does not come from a few disciplines; in fact, a wide range of perspectives that include psychology, law, innovation and sociology, among others, represents it.

Clearly, VC research will continue growing, and it is necessary to deepen the analysis of the authors, countries and universities that lead research in this discipline, who are not only the most productive players but also the most influential actors.

#### Note

 Web of Science (WoS) is one of the most popular databases for classifying scientific research worldwide. The assumption is that it only includes those journals that are evaluated with the highest quality.

#### References

- Berger, A. and Udell, G. (1998), "The economics of small business finance: the roles of private equity and debt markets in financial growth cycle", *Journal of Banking & Finance*, Vol. 22 Nos 6/8, pp. 613-673.
- Bottazzi, L., Da Rin, M. and Hellmann, T. (2008), "Who are the active investors?: evidence from venture Capital", *Journal of Financial Economics*, Vol. 89 No. 3, pp. 488-512.
- Broadus, R.N. (1987), "Toward a definition of bibliometrics", Scientometrics, Vol. 12 Nos 5/6, pp. 373-379.
- Cancino, C., Merigó, J.M. and Coronado, F. (2017a), "Big names in innovation research: a bibliometric overview", *Current Science*, Vol. 113 No. 8, pp. 1507-1518.
- Cancino, C., Merigó, J.M., Coronado, F., Dessouky, Y. and Dessouky, M. (2017b), "Forty years of computers & industrial engineering: a bibliometric analysis", Computers & Industrial Engineering, Vol. 113 No. 11, pp. 614-629.
- Cornelius, B. and Persson, O. (2006), "Who's who in venture Capital research", Technovation, Vol. 26 No. 2, pp. 142-150.
- Coupé, T. (2003), "Revealed performances: worldwide rankings of economists and economics departments, 1990-2000", Journal of the European Economic Association, Vol. 1 No. 6, pp. 1309-1345.
- Di Gregorio, D. and Shane, S. (2003), "Why do some universities generate more start-ups than others?", Research Policy, Vol. 32 No. 2, pp. 209-227.
- Dushnitsky, G. and Lenox, M.J. (2006), "When does corporate venture Capital investment create firm value?", *Journal of Business Venturing*, Vol. 21 No. 6, pp. 753-772.

- Gompers, P., Kovner, A., Lerner, J. and Scharfstein, D. (2008), "Venture capital investment cycles: the impact of public markets", *Journal of Financial Economics*, Vol. 87 No. 1, pp. 1-23.
- Gompers, P. and Lerner, J. (2006), The Venture Capital Cycle, 2nd ed., MIT Press, Cambridge MA.
- Hirsch, J. (2005), "An index to quantify an individual's scientific research output", *Proceedings of the National Academy of Sciences of the USA*, Vol. 102 No. 46, pp. 16569-16572.
- Hochberg, Y., Ljungqvist, A. and Lu, Y. (2010), "Networking as a barrier to entry and the competitive supply of venture Capital", *The Journal of Finance*, Vol. 65 No. 3, pp. 829-859.
- Jääskeläinen, M. (2012), "Venture capital syndication: synthesis and future directions", *International Journal of Management Reviews*, Vol. 14 No. 4, pp. 444-463.
- Kaplan, S. and Stromberg, P. (2003), "Financial contracting theory meets the real world: an empirical analysis of venture capital contracts", *Review of Economic Studies*, Vol. 70 No. 2, pp. 281-315.
- Kessler, M.M. (1963), "Bibliographic coupling between scientific papers", American Documentation, Vol. 14 No. 1, pp. 10-25.
- Krueger, N., Reilly, M. and Carsrud, A. (2000), "Competing models of entrepreneurial intentions", Journal of Business Venturing, Vol. 15 Nos 5/6, pp. 411-432.
- Landström, H., Harirchi, G. and Aström, F. (2012), "Entrepreneurship: exploring the knowledge base", Research Policy, Vol. 41 No. 7, pp. 1154-1181.
- Lee, C., Lee, K. and Pennings, J. (2001), "Internal capabilities, external networks, and performance: a study on technology-based ventures", Strategic Management Journal, Vol. 22 Nos 6/7, pp. 615-640.
- Leone, R., Robinson, L., Bragge, J. and Somervuori, O. (2012), "A citation and profiling analysis of pricing research from 1980 to 2010", *Journal of Business Research*, Vol. 65 No. 7, pp. 1010-1024.
- McDougall, P., Shane, S. and Oviatt, B. (1994), "Explaining the formation of international new ventures: limits of theories from international business research", *Journal of Business Venturing*, Vol. 9 No. 6, pp. 469-487.
- Megginson, W. and Weiss, K. (1991), "Venture capitalist certification in initial public offerings", *Journal of Finance*, Vol. 46 No. 3, pp. 879-903.
- Merigó, J.M., Gil-Lafuente, A.M. and Yager, R.R. (2015), "An overview of fuzzy research with bibliometric indicators", *Applied Soft Computing*, Vol. 27, pp. 420-433.
- Merigó, J.M. and Yang, J.B. (2016), "Accounting research: a bibliometric analysis", *Australian Accounting Review*, doi: 10.1111/auar.12109.
- Merigó, J.M., Cancino, C., Coronado, F. and Urbano, D. (2016), "Academic research in innovation: a country analysis", *Scientometrics*, Vol. 108 No. 2, pp. 559-593.
- Nahata, R. (2008), "Venture Capital reputation and investment performance", *Journal of Financial Economics*, Vol. 90 No. 2, pp. 127-151.
- Podolny, J.M. (2001), "Networks as the pipes and prisms of the market", *American Journal of Sociology*, Vol. 107 No. 1, pp. 33-60.
- Podsakoff, P.M., MacKenzie, S.B., Podsakoff, N.P. and Bachrach, D.G. (2008), "Scholarly influence in the field of management: a bibliometric analysis of the determinants of university and author impact in the management literature in the past quarter century", *Journal of Management*, Vol. 34 No. 4, pp. 641-720.
- Powell, W., White, D., Koput, K. and Owen, J. (2005), "Network dynamics and field evolution: the growth of international collaboration in life sciences", *American Journal of Sociology*, Vol. 110 No. 4, pp. 1132-1205.
- Sahlman, W. (1990), "The structure and governance of venture-capital organizations", *Journal of Financial Economics*, Vol. 27 No. 2, pp. 473-521.
- Shane, S. and Stuart, T. (2002), "Organizational endowments and the performance of university start-ups", Management Science, Vol. 48 No. 1, pp. 154-170.

Small, H. (1973), "Co-citation in the scientific literature: a new measure of the relationship between two documents", Journal of the American Society for Information Science, Vol. 24 No. 4, pp. 265-269.

- Sorenson, O. and Stuart, T.E. (2001), "Syndication networks and the spatial distribution of venture capital investments", *American Journal of Sociology*, Vol. 106 No. 6, pp. 1546-1588.
- Stam, W. and Elfring, T. (2008), "Entrepreneurial orientation and new venture performance: the moderating role of intra-and extraindustry social capital", Academy of Management Journal, Vol. 51 No. 1, pp. 97-111.
- Stuart, T., Hoang, H. and Hybels, R. (1999), "Interorganizational endorsements and the performance of entrepreneurial ventures", Administrative Science Quarterly, Vol. 44 No. 2, pp. 315-349.
- Van Eck, N.J. and Waltman, L. (2010), "Software survey: VOS viewer, a computer program for bibliometric mapping", Scientometrics, Vol. 84 No. 2, pp. 523-538.
- Wagstaff, A. and Culyer, A. (2012), "Four decades of health economics through a bibliometric lens", *Journal of Health Economics*, Vol. 31 No. 2, pp. 406-439.
- Zucker, L., Darby, M. and Brewer, M. (1998), "Intellectual human capital and the birth of US biotechnology enterprises", American Economic Review, Vol. 88 No. 1, pp. 290-306.

#### Corresponding author

Christian A. Cancino can be contacted at: cancino@fen.uchile.cl

Venture capital research

195