

Make Your Publications Visible.

A Service of



Leibniz-Informationszentrum Wirtschaft Leibniz Information Centre

Zeug, Walther; Kluson, Forrest Rafael; Mittelstädt, Nora; Bezama, Alberto; Thrän, Daniela

## **Working Paper**

Results from a stakeholder survey on bioeconomy monitoring and perceptions on bioeconomy in Germany

UFZ Discussion Paper, No. 8/2021

## **Provided in Cooperation with:**

Helmholtz Centre for Environmental Research (UFZ)

Suggested Citation: Zeug, Walther; Kluson, Forrest Rafael; Mittelstädt, Nora; Bezama, Alberto; Thrän, Daniela (2021): Results from a stakeholder survey on bioeconomy monitoring and perceptions on bioeconomy in Germany, UFZ Discussion Paper, No. 8/2021, Helmholtz-Zentrum für Umweltforschung (UFZ), Leipzig

This Version is available at: https://hdl.handle.net/10419/248425

## Standard-Nutzungsbedingungen:

Die Dokumente auf EconStor dürfen zu eigenen wissenschaftlichen Zwecken und zum Privatgebrauch gespeichert und kopiert werden.

Sie dürfen die Dokumente nicht für öffentliche oder kommerzielle Zwecke vervielfältigen, öffentlich ausstellen, öffentlich zugänglich machen, vertreiben oder anderweitig nutzen.

Sofern die Verfasser die Dokumente unter Open-Content-Lizenzen (insbesondere CC-Lizenzen) zur Verfügung gestellt haben sollten, gelten abweichend von diesen Nutzungsbedingungen die in der dort genannten Lizenz gewährten Nutzungsrechte.

### Terms of use:

Documents in EconStor may be saved and copied for your personal and scholarly purposes.

You are not to copy documents for public or commercial purposes, to exhibit the documents publicly, to make them publicly available on the internet, or to distribute or otherwise use the documents in public.

If the documents have been made available under an Open Content Licence (especially Creative Commons Licences), you may exercise further usage rights as specified in the indicated licence.





# **UFZ Discussion Papers**

Department of Bioenergy 8/2021

# Results from a Stakeholder Survey on Bioeconomy Monitoring and Perceptions on Bioeconomy in Germany

Walther Zeug, Forrest Rafael Kluson, Nora Mittelstädt, Alberto Bezama, Daniela Thrän

November 2021



## **Discussion Paper**

# Results from a Stakeholder Survey on Bioeconomy Monitoring and Perceptions on Bioeconomy in Germany

Walther Zeug 1,\*, Forrest Rafael Kluson1, Nora Mittelstädt1, Alberto Bezama 1, Daniela Thrän 1,2

- <sup>1</sup> Department of Bioenergy, Helmholtz-Centre for Environmental Research (UFZ), 04318 Leipzig, Germany
- <sup>2</sup> Bioenergy Systems Department, Deutsches Biomasseforschungszentrum (DBFZ), 04318 Leipzig, Germany
- \* Correspondence: walther.zeug@ufz.de; Tel.: +49-341-235-4775

#### Abstract:

Our current economic systems are transgressing planetary boundaries globally and yet societal needs are not sufficiently and equally fulfilled. Fostering the bioeconomy as an economy based on renewable resources can be a transformation towards a sustainable future, to fulfill societal needs within planetary boundaries. However, sustainability is not intrinsic to the bioeconomy and consequently advanced and comprehensive monitoring systems on a national scale are needed. In the systemic modeling and monitoring of the German bioeconomy (SYMOBIO) a comprehensive national monitoring framework in the context of global dynamics was developed, and a first pilot report of monitoring results was published and presented to the public in June 2020. Stakeholder participation plays a role in informing monitoring from the beginning. Consequently, in this study we aim at evaluating the pilot report and monitoring as well as the general perception of the bioeconomy by an open survey. We collected approximately 100 responses, mainly from the stakeholder group "science". Most stakeholders are moderately satisfied with the monitoring and reporting. However, social aspects of the bioeconomy like hunger, poverty and inequalities are considered to be underrepresented, and the socio-economic perspective is viewed as too narrow. Future monitoring efforts should be oriented more on international agreed frameworks like the SDGs and be comparable to other monitoring systems and levels. Regarding general perceptions of the bioeconomy, a majority of stakeholders have a vision of a socio-ecological transformation, in contrast to German and European strategies which are seen as business-as-usual capitalism using additional renewable resources. Even though most stakeholders see the current development of bioeconomy critically, they consider the future development as open and encourage a sustainable bioeconomy that creates sustainable consumption and production patterns, global responsibility and compliance with planetary boundaries, as well as economic and ecological justice and participation shaping the overall economy. Our analysis underpins previous perspectives from stakeholder workshops and is embedded in increasingly polarizing societal mentalities of transformations.

**Keywords:** bioeconomy; sustainability; monitoring; stakeholder participation;



## Content

1. Introduction	1
2. Methods	3
3. Results	4
3.1 Evaluation of the Pilot Report on Bioeconomy Monitoring	4
3.2 Future Monitoring and Reports	7
3.3 Perceptions of Bioeconomy	9
4. Discussion & Conclusions	14
References	16
Appendix A, Online Stakeholder Survey	18



## 1 Introduction

The increasing and complex ecological, social and economic challenges can be characterized as a need of double decoupling: a decoupling of increasing satisfaction of societal needs from an otherwise ever greater production of material goods, as well as a decoupling of production of goods from growing negative ecological, social and economic effects (Zeug et al., 2021). On this background various expectations are associated with possible alternatives like a bio-based economy. In the dominant discourse, on one hand, the unsustainable use of fossil fuel raw materials is to be reduced in the interests of climate protection. On the other hand, national economies, rural areas and investors hope for an economic strengthening and the economic sectors, from agriculture and forestry to chemical industry, hope for "green growth". Although an absolute decoupling of economic growth and ecological impacts seems to be implausible even with bioeconomy (Parrique T., 2019) (Ward et al., 2016). At the same time, it has become clear in recent years that increasing demand for renewable raw materials cannot be met from within Germany alone (Budzinski et al., 2017) and that Germany's imports in the regions of origin can contribute to exacerbating environmental as well as social problems (Backhouse et al., 2021). The production and consumption of food and feed, as well as bioenergy and renewable raw materials, determines the security of biomass supply, further structural change and the degree of sustainability achieved with regard to resource use and climate change. Therefore, the federal government has initiated a comprehensive bioeconomy monitoring (SYMOBIO), which has the task of observing, measuring and evaluating the transformation process towards a sustainable, bio-based and natural cycle-oriented economy (Bringezu et al., 2020).

Stakeholder participation has been incorporated as a part of the SYMOBIO project from the beginning, with stakeholder expectations of a bioeconomy monitoring being recorded in stakeholder workshops in 2017 (Zeug et al., 2019). The first main results revealed that nearly all SDGs and dimensions of sustainability are important to consider, i.e. considerations stretch far beyond local ecological concerns. The awareness of global shifts and big societal challenges (hunger, poverty, and inequality) is rising. In the public discourse around bioeconomy there is a strong influence of narratives affecting policy processes and public opinions. Specifically, different and partly opposed interests of stakeholders, e.g. universal interests of science and society, particular interests of business stakeholders, maintain a decisive, influential role. Overall, the relationships between social, economic and ecological aspects (synergies, trade-offs, contradictions) characterize not only the interpretation of sustainability in general, but are also very relevant towards monitoring and further discussion regarding the development of the bioeconomy. Participation becomes particularly important when, as in Germany and the bioeconomy discourse in recent years, socio-ecological conflicts intensify and discussions, attitudes and mentalities become increasingly polarized (Eversberg, 2020).

During the last months of the SYMOBIO project, the established monitoring system was presented to stakeholders from the fields of business, science and society and opened for discussion. In January 2020, a further stakeholder workshop served to develop and underline the conceptual framework of the BÖM and its indicators or to question it. The aim of the workshop was to enable bioeconomy stakeholders in Germany to participate in the further development and design of the federal government's bioeconomy monitoring. The majority of the stakeholders were in favor of the bioeconomy monitoring being used primarily in politics, business, science and in public discourse. The monitoring serves as the basis for the discussion of conflicting goals and environmental problems. Within politics, the monitoring primarily should fulfill the function of evaluating the national bioeconomy strategy and its implementation. In addition, the monitoring can be used for comparisons at European and international level. Within science, monitoring can help to forecast the future of bioeconomy, to record trends and to create scenarios. However, only with an informed public discourse the development of the bioeconomy can lead to a societal change that favors the achievement of a sustainable bioeconomy. Throughout all workshop sections, the participants advised that bioeconomy monitoring must be holistically oriented by illuminating systematic interrelationships instead of focusing on specific sectors. In other words, the limits of the bioeconomy should be shown by means of the monitoring. In several places, the desire for accessible and transparent data as well as the need for comparable and harmonized indicators were emphasized. It



remains to be seen on which points the national bioeconomy monitoring will agree with that of the EU. According to the participant stakeholders, the bioeconomy monitoring should be continuous and contribute to developing possible future images of the bioeconomy. Developing future visions and narratives of a sustainable bioeconomy, knowledge transfer and discourse towards societal change was evaluated as major challenges in the future. We cluster additional feedbacks from the workshop of 2020 (Figure 1), as we use them to derive further considerations and questions relevant for this study.

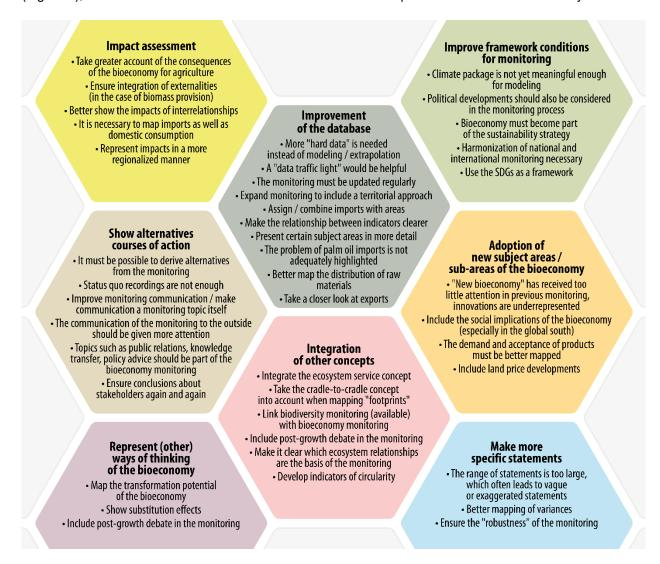


Figure 1, Clustered feedback from stakeholders in the SYMOBIO workshop 2020

In June 2020, the pilot report on bioeconomy monitoring "Pilotbericht zum Monitoring der deutschen Bioökonomie" (Bringezu et al., 2020) was presented to the public and is available online (https://kobra.uni-kassel.de/handle/123456789/11591). The pilot report shows the first aggregated results of the monitoring on material flows of the German bioeconomy, socioeconomic developments, trends and drivers, as well as ecological footprints of the German bioeconomy. The final task of Working Package 5.1 "Stakeholderbefragung zum Pilotbericht" was therefore to evaluate how the report was understood and received, to what extent important questions could be adequately answered and whether important questions remained open. In this regard, this report presents the results of an online survey carried out within the activities of WP5.1. The aim of the stakeholder survey for the pilot report was to systematically record, analyze and structure the different perceptions of the pilot report by the stakeholders and to additionally evaluate the aspects given by the stakeholder's feedback.



#### 2 Methods

The online survey was conducted using soscisurvey.de and structured in a way that qualitative questions and data were collected and processed, although subsequent quantification for better interpretation and presentation of the results is afterwards possible. It was not possible to aim for representativeness, as the relationships between the population and the sample is unknown. The results of the second stakeholder workshop of 2020 serve as the content basis for the implicit hypotheses of the questions in section of the more explorative questionnaire (for original questionnaire see Appendix A). All other questions are derived from the project objectives and internal discussions in the project network. The online survey was divided into the following headings (Table 1). Each section is subdivided into thematic questions with a specific question type. Depending on the question type, different selection options must be defined for answering the questions. We used only nominal and ordinal scales which were quantified by a rating scale (see chapter 3) and consequentially no statistical methods can be applied to the results. The definitions of terms were explained in the questionnaire and the survey was entirely held in German. In the following presentations of results, we show aggregated quantitative results for all stakeholder groups and present and discuss qualitative answers, comments and additions from stakeholders.

Table 1. Structure and headings of the online survey

Position	Label	Section Headings
1	SPR	Structure of the pilot report for monitoring of the German bioeconomy
2	CPR	Contents of the pilot report and the monitoring of the German bioeconomy
3	СВМ	Challenges in the bioeconomy and monitoring
4	CMR	Communication of the monitoring reports and results
5	СТМ	Context of the monitoring

The survey distribution relied solely on email communications in order for potential participants to access the survey online. Bioeconomy stakeholder email contact information was collected from online public sources, and requests were sent to relevant bioeconomy-related email newsletters to distribute the survey to newsletter recipients. The collected stakeholder contact information was categorized into five categories within the bioeconomy, i.e., science, business, government, NGO, and citizens; and all stakeholders were contacted with a request to participate in the survey, as well as an introductory text briefly describing the context of the survey and the SYMOBIO research project. Email distribution of the survey occurred in three waves, in which over 400 bioeconomy stakeholders were contacted directly and three bioeconomy-related email newsletters were used to reach stakeholders. We did not collect and store any person-specific data.

<sup>1</sup> Overview of question types and corresponding methodology https://www.soscisurvey.de/help/doku.php/de:create:questions



## 3 Results

From about 400 stakeholders we addressed through the distribution of the survey, we gained in total 105 responses, which are valid cases in terms of answering a minimum of questions in a sufficient manner (Figure 2). As the largest share, 53 % of them assigned themselves to the stakeholder group science, followed by 7.62 % from NGOs, 6.67 % from business and some minor shares from government citizens. Moreover, 23.81 % of the respondents did not assign themselves to a specific group.

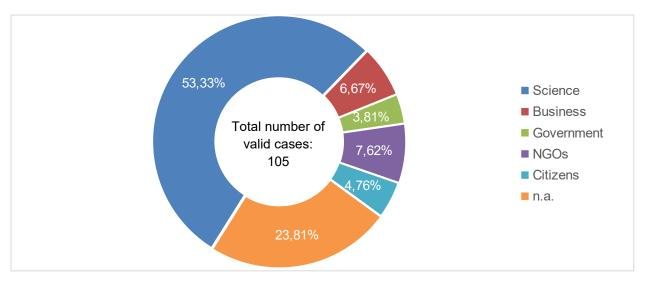


Figure 2, Share of Stakeholder groups in % and total number of valid cases of the online survey

Consequently, the overall response-rate is comparably good. However, this study and its results should not be misinterpreted as representative for the population, mainly because of the number of total cases and the unequal share of stakeholder-groups. The survey was online for three months from May till July 2021 and we directly invited specific stakeholder and interest groups to participate, and we took it offline when the desired number of approximately 100 answers was reached and not significant amount of further responses could be expected. In the following, we present the average results among all stakeholder groups, but give additional information if differences between groups are significant. We do not discuss each of the questions and results from the tables, but rather the ones with high significance and/or very good or bad scores. All suggestions in the following chapters for improving SYMOBIO from the perspective of stakeholders have to be taken seriously, but also need to be discussed internally on if and how they can be implemented in a practical monitoring.

## 3.1 Evaluation of the Pilot Report on Bioeconomy Monitoring

Most of the respondents heard about the pilot report in June and July 2020, shortly after its publication, and then read it promptly. In the first section, SPR, and second section, CPR, we asked about the general satisfaction with the pilot report and bioeconomy monitoring, with an overall average score of 3.23 on a scale from 1 (very unsatisfied) to 5 (very satisfied) (Table 2). The pilot report specific sections of the survey were almost only answered by stakeholders from sciences.

Table 2, Average results amongst all stakeholder groups from the "Structure of the pilot report for monitoring of the German bioeconomy" section of the survey, very good or bad scores marked respectively in green and orange

Label	Question	Answer Supplement to the Question	Response Option Scale	Ø Results
SPR02_01	In general, how	General satisfaction	1 - very dissatisfied	3.38
SPR02_02	satisfied are you	Comprehensibility	5 - very satisfied	3.71
SPR02_03	with the pilot report on	Transparency		3.57
SPR02_04	136311311	Accuracy		3.57



SPR02_05		Precision		3.38
SPR02_06		Scope		3.52
	monitoring the	<u>'</u>		
SPR02_07	German	Factual orientation		3.85
SPR03_01	Which bullet	Executive Summary		3.81
SPR03_02	points of the pilot	Introduction		3.25
SPR03_03	report on	Biogenic material flows	4	4.19
SPR03_04	monitoring the German	Socio-economic development	1 - irrelevant 5 - relevant	4.24
SPR03_05	bioeconomy are	Development of trends and drivers	o relevant	4.24
SPR03_06	particularly	The ecological footprint		4.19
SPR03_07	relevant to you?	Conclusion		3.81
SPR04_01	Are the indicators of the pilot report for monitoring the	Quantitative indicators and data	1 - Indicators not shown at all     2 - Indicators present but no data     3 - Indicators present but     insufficient data	3.40
SPR04_02	German bioeconomy broken down and presented in sufficient detail?	Qualitative indicators, data and analyses	4 - Indicators present and sufficient data 5 - Indicators present but too much data	3.11
SPR05_01	Can you extract essential information from the summary of the pilot report for monitoring of the German bioeconomy and draw appropriate conclusions for yourself?		1 - no conclusions possible 5 - sufficient conclusions possible	3.55

According to the large share of readers from science, introductions and conclusions are relevant, but presenting data in the actual chapters of results with sufficient detail is of high relevance for the readers (SPR03, SPR04). All aspects of the general structure of the pilot report are sufficient, but have room for improvement (SPR02, SPR05).

This presentation structure is also the case when it comes to the alignment of the content (Table 3) of the pilot report and monitoring with frameworks like the SDGs or strategies like DNS and the New European Green Deal (CPR01). In terms of content, it has to be emphasized that structural insufficiencies exist for the field of social and socio-economic aspects and indicators like poverty, inequalities, working conditions, hunger, health, education, gender equality, clean water and sanitation as well as sustainable cities and communities (CPR04, CPR08). Those aspects are relevant for most of the respondents, but are missing in the report and not part of the quite narrow socio-economic view. Some respondents suggested that a global view for social problems should be taken for environmental footprints, since imports of biomass can externalize and/or induce negative social and economic impacts in other countries. Further suggestions are to expand the economic perspective and measurements beyond (neo-)classical approaches and to implement indicators for sufficiency, working conditions and inequalities.

Ecological impacts and their measurement are considered as mostly sufficient (CPR06), excluding the case of biodiversity, which is insufficiently represented (CPR06\_05). In this regard, stakeholders suggested to make more use of the concept of planetary boundaries, which considers biodiversity, and to include measures to preserve or increase biodiversity, agricultural land with a high natural value, urban greenery, awareness of biodiversity and climate change, ecosystem services, soil properties and air pollution. Stakeholders seem to miss innovative ideas in the report, also regarding measurements, which leads to less alternative courses of action that should be able to be concluded from the monitoring (CPR11). From a stakeholder perspective, besides presenting the status quo, future monitoring should also address historical trends and (alternative) future scenarios (CPR12).



Table 3, Average results amongst all stakeholder groups from the "Contents of the pilot report and the monitoring of the German bioeconomy" section of the survey, very good or bad scores marked respectively in green and orange

CPR01_02   Is the pilot report for monitoring the German bioeconomy do you consider to be sufficiently represented in the pilot report for monitoring of the Bioeconomy do you consider to be sufficiently represented in the pilot report for monitoring of the German bioeconomy of you consider to be sufficiently represented in the pilot report for monitoring of the German bioeconomy of you consider to be sufficiently represented in the pilot report for monitoring of the German bioeconomy of you consider to be sufficiently represented in the pilot report for monitoring of the German bioeconomy of you consider to be sufficiently represented in the pilot report for monitoring of the German bioeconomy of you consider to be sufficiently represented in the pilot report for monitoring of the German bioeconomy of you consider to be sufficiently represented in the pilot report for monitoring of the German bioeconomy of you consider to be sufficiently represented in the pilot report for monitoring of the German bioeconomy of you consider to be sufficiently represented in the pilot report for monitoring of the German bioeconomy of you consider to be sufficiently represented in the pilot report for monitoring of the German bioeconomy of you consider to be sufficiently represented in the pilot report for monitoring of the German bioeconomy of you consider to be sufficiently represented in the pilot report for monitoring of the German bioeconomy of you consider to be sufficiently represented in the pilot report for monitoring of the German bioeconomy of you consider to be sufficiently represented in the pilot report for monitoring of the German bioeconomy of you consider to be sufficiently represented in the pilot report for monitoring of the German bioeconomy of you consider to be sufficiently represented in the pilot report for monitoring of the German bioeconomy of you consider to be sufficiently represented in the pilot report for monitoring of the German bioeconomy of you consider to be sufficiently represented in the pil					
Second Properties   Seco	Label	Question	· · · · · · · · · · · · · · · · · · ·		
CPR01_04   monitoring the German bioeconomy sufficiently strongly aligned with frameworks that are relevant to you?   monitoring the German bioeconomy sufficiently represented in the pilot report for monitoring of the German bioeconomy do you still see potential for expansion?   CPR06_03   CPR06_05   CPR06_06   CPR06_07   CPR06_07   CPR06_07   CPR06_07   CPR06_07   CPR06_07   CPR06_07   CPR06_07   CPR06_09   CPR06_09   CPR06_09   CPR06_09   CPR06_09   CPR06_09   CPR06_09   CPR06_00   CPR0	CPR01_02	Is the pilot report for			3.11
CPR01_08   Frameworks that are relevant to you?   Social aspects in general Geren New Deal	CPR01_04	monitoring the German bioeconomy sufficiently,	_	1 - insufficient	3.00
CPR04_01 CPR04_02 CPR04_03 CPR04_04 CPR04_05 CPR04_06 CPR04_06 CPR04_07 CPR04_07 CPR04_08 CPR04_09 CPR04_09 CPR06_01 CPR06_01 CPR06_02 CPR06_03 CPR06_03 CPR06_03 CPR06_05 CPR06_05 CPR06_05 CPR06_05 CPR06_05 CPR06_05 CPR06_05 CPR06_06 CPR06_05 CPR06_07 CPR06_07 CPR08_08 CPR08_09 CPR08_00 CPR	CPR01_06	frameworks that are		5 - sufficient	3.47
CPR04_03   CPR04_04   CPR04_05   CPR04_06   CPR04_06   CPR04_06   CPR04_06   CPR04_07   CPR04_08   CPR04_08   CPR04_09   CPR04_09   CPR04_09   CPR06_01   CPR06_01   CPR06_02   CPR06_03   CPR06_03   CPR06_06   CPR06_08   CPR08_00	CPR01_08	relevant to you?	· · · · · · · · · · · · · · · · · · ·		2.76
CPR04_04   CPR04_05   CPR04_06   CPR04_06   CPR04_07   CPR04_07   CPR04_07   CPR04_09	CPR04_01		Social aspects in general		2.44
CPR04_04   CPR04_05   CPR04_06   CPR04_06   CPR04_07   CPR04_07   CPR04_08   CPR04_09   CPR04_09   CPR06_02   CPR06_02   CPR06_05   CPR06_05   CPR06_05   CPR08_06   CPR08_07   CPR08_08   CPR08_08   CPR08_09   CPR08_00	CPR04_02	bioeconomy do you consider to be sufficiently represented in the pilot report for monitoring of the German bioeconomy, or where do you still see	Poverty		2.17
CPR04_05 CPR04_06 CPR04_07 CPR04_07 CPR04_09 CPR04_09 CPR04_09 CPR04_09 CPR04_09 CPR04_09 CPR06_01 CPR06_01 CPR06_02 CPR06_02 CPR06_03 CPR06_04 CPR06_05 CPR06_05 CPR08_06 CPR08_01 CPR08_01 CPR08_01 CPR08_02 CPR08_01 CPR08_02 CPR08_02 CPR08_01 CPR08_02 CPR08_02 CPR08_02 CPR08_03 CPR08_04 CPR08_05 CPR08_06 CPR08_06 CPR08_07 CPR08_07 CPR08_08 CPR08_08 CPR08_09 CPR08_09 CPR08_09 CPR08_09 CPR08_09 CPR08_001 CPR08_002 CPR08_003 CPR08_003 CPR08_004 CPR08_005 CPR08_005 CPR08_006 CPR08_006 CPR08_007 CPR08_007 CPR08_007 CPR08_008 CPR08_008 CPR08_009	CPR04_03		Hunger		2.22
CPR04_05   CPR04_06   CPR04_07   CPR04_08   CPR04_09   CPR04_09   CPR04_09   CPR04_09   CPR04_09   CPR04_09   CPR06_01   CPR06_01   CPR06_02   CPR06_001   CPR06_005   CPR06_005   CPR06_005   CPR06_006   CPR06_005   CPR06_005   CPR06_006   CPR06_005   CPR06_006   CPR06_005   CPR06_005   CPR06_006   CPR08_005   CPR08_005   CPR08_005   CPR08_005   CPR08_005   CPR08_006   CPR08	CPR04_04		Health	1 - insufficiently	2.17
CPR04_07   CPR04_08   CPR04_08   CPR04_09   CPR04_09   CPR04_09   CPR04_09   CPR04_09   CPR06_01   CPR06_02   CPR06_03   CPR06_04   CPR06_05   CPR06_06	CPR04_05		Education	represented	2.61
CPR04_08         where do you still see potential for expansion?         Clean water and sanitation         2.69           CPR04_09         where do you still see potential for expansion?         Sustainable cities and communities         3.00           CPR06_01         Which ecological topics of the bioeconomy do you consider to be sufficiently represented in the pilot report for monitoring of the CPR06_05         Ecological aspects in general         1 - insufficiently represented in the pilot report for monitoring of the report for monitoring of the report for monitoring of the potential for expansion?         Terrestrial ecosystems         1 - insufficiently represented 5 - sufficiently represented 5 - sufficiently represented 5 - sufficiently represented 7 - sufficiently represented 8 - sufficiently represented 8 - sufficiently represented 9 - sufficiently represented	CPR04_06		Gender equality		2.18
CPR04_08         potential for expansion?         Sustainable cities and communities         222           CPR04_09         Vour own addition: Which indicators would you like to use?         3.00           CPR06_01         Which ecological topics of the bioeconomy do you consider to be sufficiently represented in the pilot report for monitoring of the GPR06_04         Ecological aspects in general         1 - insufficiently represented 5 - sufficiently represented 5 - suffi	CPR04_07		Clean water and sanitation	represented	2.69
CPR04_09	CPR04_08		Sustainable cities and communities		2.22
the bioeconomy do you consider to be sufficiently represented in the pilot report for monitoring of the deconomy, or where do you still see potential for expansion?  CPR08_01 CPR08_02 CPR08_03 CPR08_04 CPR08_05 CPR08_06 CPR08_07 CPR08_07 CPR08_08 CPR08_09	CPR04_09				3.00
CPR06_02 CPR06_03 CPR06_04 CPR06_05 CPR06_06 CPR06_06 CPR06_06         the bioeconomy do you consider to be sufficiently represented in the pilot report for monitoring of the German bioeconomy, or where do you still see potential for expansion?         Aquatic ecosystems         1 - insufficiently represented 5 - sufficiently represented 5 -	CPR06_01	Which ecological topics of	Ecological aspects in general		3.26
represented in the pilot report for monitoring of the bioeconomy, or Where do you still see pot for monitoring of the bioeconomy, or Where do you still see pot for monitoring of the bioeconomy, or Where do you still see potential for expansion?   Terrestrial ecosystems   Terrestrial folosy of like to use?   Terrestrial ecosystems   Terrestria	CPR06_02	<del>-</del> -	Climate impact	represented 5 - sufficiently	3.47
CPR06_04         report for monitoring of the German bioeconomy, or where do you still see potential for expansion?         Terrestrial ecosystems         5 - sufficiently represented         3.32           CPR06_06         German bioeconomy, or where do you still see potential for expansion?         Your own addition: Which indicators would you like to use?         3.00           CPR08_01         Economic aspects in general         2.84           CPR08_03         Which economic topics of the bioeconomy do you consider to be sufficiently represented in the pilot report for monitoring of the German bioeconomy, or where do you still see potential for expansion?         Innovations All Innovations and production patterns         1 - insufficiently represented         1.85           CPR08_08         Sustainable consumption and production patterns         Sustainable consumption and production patterns         5 - sufficiently represented         2.47           CPR08_09         Global cooperation, partnerships, institutions         Global cooperation, partnerships, institutions         2.21           CPR10_01         Are the central statements of the pilot report for monitoring of the German bioeconomy sufficiently concrete for you?         Material flows of the bioeconomy Value creation and jobs in the bioeconomy bioeconomy sufficiently concrete for you?         2 - statement very general and jobs in the bioeconomy dependent out possible conclusions         2 - statement without possible conclusions         3.74	CPR06_03	represented in the pilot report for monitoring of the German bioeconomy, or	Aquatic ecosystems		3.21
CPR06_05 German bioeconomy, or where do you still see potential for expansion?  CPR08_01 CPR08_02 CPR08_03 CPR08_05 CPR08_06 CPR08_06 CPR08_07 CPR08_07 CPR08_08 CPR08_07 CPR08_08 CPR08_08 CPR08_09 CPR0	CPR06_04		Terrestrial ecosystems		3.32
CPR08_01 CPR08_02 CPR08_03 CPR08_05 CPR08_06 CPR08_06 CPR08_07 CPR08_08 CPR08_09 CPR08_09 CPR08_09 CPR10_01 Are the central statements of the pilot report for monitoring of the German bioeconomy sufficiently concrete for you? CPR10_02 CPR10_03 CPR10_04 CPR10_05 CPR10_05 CPR10_06 CPR10_06 CPR08_06 CPR08_07 CPR10_06 CPR10_07 CP	CPR06_05		Biodiversity		2.32
CPR08_03 CPR08_04 CPR08_05 CPR08_06 CPR08_06 CPR08_07 CPR08_07 CPR08_08 CPR08_09 CPR08_09 CPR10_01 CPR10_02 CPR10_03 CPR10_03 CPR10_04 CPR10_05 CPR10_05 CPR10_05 CPR10_06 CPR08_08 CPR08_08 CPR10_06 CPR08_08 CPR10_06 CPR10_06 CPR10_06 CPR10_06 CPR10_06 CPR08_08 CPR08_09 CPR10_06 CPR08_09 CPR10_00 CPR	CPR06_06	-			3.00
CPR08_03 CPR08_04 CPR08_05 CPR08_06 CPR08_07 CPR08_07 CPR08_08 CPR08_07 CPR08_08 CPR08_09 CPR08_09 CPR10_01 CPR10_02 CPR10_03 CPR10_04 CPR10_05 CPR10_05 CPR08_06 CPR08_07 CPR08_08 CPR08_08 CPR10_06 CPR08_08 CPR10_06 CPR10_06 CPR10_06 CPR10_06 CPR10_06 CPR10_06 CPR08_09 CPR10_06 CPR08_09 CPR10_06 CPR08_09 CPR10_06 CPR08_09 CPR	CPR08_01		Economic aspects in general		3.05
CPR08_05 CPR08_06 CPR08_07 CPR08_08 CPR08_08 CPR08_09 CPR08_09 CPR08_09 CPR10_01 CPR10_02 CPR10_02 CPR10_03 CPR10_04 CPR10_05 CPR10_05 CPR10_06 CPR08_08 CPR08_09 CPR10_08 CPR10_09 CPR	CPR08_02		Energy		2.84
CPR08_04the bioeconomy do you consider to be sufficiently represented in the pilot report for monitoring of the German bioeconomy, or where do you still see potential for expansion?Economic growth1 - insufficiently represented 1.85CPR08_08German bioeconomy, or where do you still see potential for expansion?Sustainable consumption and production patterns5 - sufficiently representedCPR08_09Global cooperation, partnerships, institutions2.21CPR10_01Are the central statements of the pilot report for monitoring of the German bioeconomy sufficiently concrete for you?Material flows of the bioeconomy Value creation and jobs in the bioeconomy1 - no statement recognizably pointed out3.53CPR10_03CPR10_04Agricultural drivers 	CPR08_03	\ \\\\\\\\\\\\\\\\\\\\\\\\\\\\\\\\\\\\	Working conditions		2.15
CPR08_05 CPR08_06 CPR08_07 CPR08_07 CPR08_08 CPR08_08 CPR08_09 CPR08_09 CPR10_01 CPR10_02 CPR10_02 CPR10_03 CPR10_03 CPR10_04 CPR10_05 CPR10_05 CPR10_06 CPR08_06 CPR08_06 CPR08_06 CPR08_06 CPR08_07 CPR10_06 CPR10_06 CPR10_06 CPR10_06 CPR10_06 CPR08_08 CPR08_08 CPR08_08 CPR08_09 CPR	CPR08_04		Economic growth		2.79
report for monitoring of the German bioeconomy, or where do you still see potential for expansion?  CPR08_08  CPR08_09  CPR10_01  CPR10_02  CPR10_03  CPR10_03  CPR10_04  CPR10_05  CPR10_06  Teport for monitoring of the German bioeconomy, or where do you still see potential for expansion?  Sustainable consumption and production patterns  Global cooperation, partnerships, institutions  Your own addition: Which indicators would you like to use?  Material flows of the bioeconomy  Value creation and jobs in the bioeconomy  Value creation and jobs in the bioeconomy  Agricultural drivers  Consumer behavior  Food waste  CPR10_06  Tenergy use  5 - sufficiently represented  2.47  2.21  1 - no statement recognizably pointed out  2 - statement very general  3 - statement without possible conclusion  4 - statement and possible conclusions	CPR08_05	1	Innovations & Infrastructure	1 - insufficiently	3.00
CPR08_07 CPR08_08 CPR08_09 CPR08_09 CPR10_01 CPR10_02 CPR10_03 CPR10_04 CPR10_05 CPR10_05 CPR10_06 CPR10_06 CPR08_07 CPR08_08 CPR08_08 CPR08_09 CPR10_06 CPR08_09 CPR10_05 CPR10_06 CPR08_09 CPR	CPR08_06	1	Inequalities	•	1.85
CPR08_09 Potential for expansion? Global cooperation, partnerships, institutions  Your own addition: Which indicators would you like to use?  CPR10_01 Are the central statements of the pilot report for monitoring of the German bioeconomy sufficiently concrete for you?  CPR10_03 CPR10_04 CPR10_05 CPR10_05 CPR10_06  CPR10_06 Global cooperation, partnerships, institutions  Your own addition: Which indicators would you like to use?  Material flows of the bioeconomy Value creation and jobs in the bioeconomy Agricultural drivers Consumer behavior  Food waste Energy use  2.21  2.20  1 - no statement recognizably pointed out 2 - statement very general 3.39 3.39 3.16 4 - statement and possible conclusion 4 - statement and possible conclusions	CPR08_07	German bioeconomy, or		•	2.47
CPR10_01 Are the central statements of the pilot report for monitoring of the German bioeconomy sufficiently concrete for you?  CPR10_03 CPR10_04 CPR10_05 CPR10_05 CPR10_06  CPR10_06 indicators would you like to use?  Material flows of the bioeconomy of the bioeconomy Value creation and jobs in the bioeconomy  Value creation and jobs in the bioeconomy  Agricultural drivers  Consumer behavior  Food waste  Energy use  1 - no statement recognizably pointed out 2 - statement very general 3 - statement without possible conclusion 4 - statement and possible conclusions	CPR08_08	-			2.21
CPR10_02 CPR10_03 CPR10_04 CPR10_05 CPR10_05 CPR10_06  of the pilot report for monitoring of the German bioeconomy sufficiently concrete for you?  Value creation and jobs in the bioeconomy Agricultural drivers Consumer behavior Food waste Energy use  Value creation and jobs in the bioeconomy 2 - statement very general 3 - statement without possible conclusion 4 - statement and possible conclusions	CPR08_09				2.00
CPR10_03 CPR10_04 CPR10_05 CPR10_06  monitoring of the German bioeconomy sufficiently concrete for you?  Monitoring of the German bioeconomy sufficiently concrete for you?  Agricultural drivers general 3 - statement without possible conclusion 4 - statement and possible conclusions  Energy use  Agricultural drivers general 3 - statement without possible conclusion 4 - statement and possible conclusions	CPR10_01		Material flows of the bioeconomy	1 - no statement	3.53
CPR10_03 concrete for you? Agricultural drivers general 3.39  CPR10_04 CPR10_05 Food waste possible conclusion 4 - statement and possible conclusions 3.74	CPR10_02	monitoring of the German	-	out	2.89
CPR10_04 Consumer behavior 3 - statement without possible conclusion 3.16  CPR10_05 Food waste possible conclusion 3.11  CPR10_06 Energy use 3 - statement without possible conclusions 3.11	CPR10_03		Agricultural drivers	-	3.39
CPR10_05  CPR10_06  Food waste possible conclusion 3.11  4 - statement and possible conclusions 3.74	CPR10_04	. Contracte for you!	Consumer behavior		3.16
possible conclusions 5.74	CPR10_05		Food waste		3.11
CPR10_07 Material use possible conclusions 3.84	CPR10_06		Energy use		3.74
	CPR10_07		Material use	possible conclusions	3.84



	T		•	
CPR10_08		Technological development		3.28
CPR10_09		Material footprint		3.89
CPR10_10		Forest footprint		3.74
CPR10_11		Agricultural footprint	too complex	3.74
CPR10_12		Water footprint	5 - statement well	3.79
CPR10_13		Climate footprint	elaborated and conclusion possible	3.84
CPR11_01	Does the pilot report for monitoring of the German	directly from the pilot report	1 - not recognizable	2.42
CPR11_02	bioeconomy reveal alternative courses of action?	bioeconomy reveal alternative courses of on the basis of the pilot report		3.11
CPR12_01	Political decision makers  Business community			3.67
CPR12_02				3.06
CPR12_03		Public and social discussion		3.79
CPR12_04		Science		3.89
CPR12_05	How do you consider the use of the pilot report for	NGOs		4.00
CPR12_06	monitoring of the German	Citizens	1 - not useful 5 - useful	3.11
CPR12_07	bioeconomy useful, and for which actors?	Monitoring should assess business-as-usual trends (ex ante)	o - useiui	3.78
CPR12_08		Monitoring should evaluate alternative scenarios (ex ante)		4.00
CPR12_09		Monitoring should assess historical trends (ex post)		4.06

## 3.2 Future Monitoring and Reports

All of the following sections were answered by all stakeholder groups and we present the results for the most important ones: science, business and NGOs. Future monitoring and reporting on the German bioeconomy (Table 4) should be done in a long term and reported annually (CMR02, CMR03). This report then should be published as a standalone nation-wide report, but be additionally integrated in a European bioeconomy monitoring (CMR04).

Table 4, Average results amongst all stakeholder groups from the "Communication of the monitoring reports and results" section of the survey (Sci – Science, Bus– Business, NGO – Non Governmental Organizations)

Label	Question	Answer Supplement to the Question	Response Option Scale	Ø Results	Sci	Bus	NGO
CMR02_ 01	For how long should bioeconomy monitoring reports be published?		1 - one-time 2 - until 2022 3 - until 2025 4 - until 2030 5 - long-term monitoring	4.62	4.75	4.14	4.83
CMR03_ 01	At what interval should bioeconomy monitoring reports be published?		1 - Every 5 years 2 - Every 2 years 3 - Annually 4 - Semiannually 5 - Real time	2.62	2.53	2.57	2.83
CMR04_ 01	In what framework should	Stand-alone nationwide report as in pilot report	1 - not applicable 5 - applicable	4.28	4.25	4.14	4.33
CMR04_ 02	bioeconomy monitoring reporting take place?	Nationwide (for each federal state)		3.13	3.04	1.67	4.00
CMR04_ 03		In the progress reports on the national sustainability		3.60	3.60	3.29	3.50



	strategy				
CMR04_ 04	Monitoring of the 2030 Agenda (SDGs) by the Federal Statistical Office	3.63	3.61	3.33	3.67
CMR04_ 05	At European level	4.13	4.13	4.00	3.83
CMR04_ 06	United Nations	3.48	3.57	3.67	3.17

The alignment and comparability of the German bioeconomy monitoring with other monitoring systems and political strategies is of high importance for all stakeholder groups (Table 5), especially the SDGs and DNS (CTM09). Intersections with other monitoring systems should receive manifold attention with a focus on biodiversity and raw material flows (CTM01).

Table 5, Average results amongst all stakeholder groups from the "Context of the monitoring" section of the survey, (Sci – Science, Bus– Business, NGO – Non Governmental Organizations)

Label	Question	Answer Supplement to the Question	Response Option Scale	Ø Results	Sci	Bus	NGO
CTM09_ 01	Should	Bioeconomy monitoring: alignment and frameworks: should be aligned with the Sustainable Development Goals (SDGs)		4.36	4.40	4.14	4.57
CTM09_ 03	aspects of bioeconomy monitoring be aligned with	Bioeconomy monitoring: Alignment and Frameworks: should be aligned with the German Sustainability Strategy (DNS)	1 - should not be aligned	4.15	4.24	3.57	4.50
CTM09_ 05	sustainability policies that are relevant to you?	Bioeconomy monitoring: Alignment and Frameworks: should be aligned with the German Bioeconomy Strategy (DNS)	5 - should be aligned	4.06	4.04	4.43	4.17
CTM09_ 07		Bioeconomy Monitoring: Alignment and Frameworks: should be aligned with the European Green New Deal		3.81	3.76	4.00	4.67
CTM01_ 01	Which of the following	Raw Materials Monitoring	1 - not applicable	4.39	4.42	4.17	4.33
CTM01_ 02	national monitoring	Country Initiative Core Indicators	5 - applicable	3.34	3.35	2.67	3.83
CTM01_ 03	systems should receive	Energy transition monitoring ("Energy of the future")		4.18	4.32	2.60	4.33
CTM01_ 04	attention in bioeconomy	Ecosystem monitoring (Biodiversity monitoring)		4.23	4.38	3.33	4.67
CTM01_ 05	monitoring due to content- related intersections	Monitoring of agricultural areas with high nature value (High Nature Value Farmland-Indicator)		3.74	3.78	2.83	4.33
CTM01_ 06		Bird monitoring, report according to Birds Directive, monitoring of common breeding birds		3.40	3.40	3.00	3.50
CTM01_ 07		Monitoring according to the Fauna- Flora-Habitat (FFH) Directive		3.45	3.47	3.00	3.83
CTM01_ 08		Monitoring of genetically modified organisms		3.43	3.46	2.83	3.67



CTM01_ 09	National monitoring of biodiversity in agricultural landscapes	3.97	4.08	3.17	4.50
CTM01_ 10	Monitoring of soil organisms	3.75	3.87	2.83	4.17
CTM01_ 11	Monitoring of small water bodies (under construction)	3.24	3.33	2.67	4.00
CTM01_ 12	Vegetation monitoring (under construction)	3.28	3.38	2.83	4.17
CTM01_ 13	Monitoring of urban green spaces (under construction)	3.08	3.25	2.83	3.33
CTM01_ 14	Soil permanent monitoring	3.85	4.12	2.67	4.17

## 3.3 Perceptions of Bioeconomy

In order to grasp and map the stakeholders perceptions of bioeconomy and corresponding narratives and visions, we adopted the widely known techno-political option space of the bioeconomy (Hausknost et al., 2017). The respondents mapped their own vision of a desirable bioeconomy and where they see the German and European bioeconomy strategy in four quadrants (Figure 3):

- A "Green" capitalism (technology-driven transition to a (global) bioeconomy and the continuation of capitalist growth as continuous expansion and accumulation of (natural) capital, business as usual)
- B Ecological growth (simultaneous agro-ecological practices and growth-based capitalist economy, visions of ecological entrepreneurship, agro-ecological innovation, smallholder practices and a regional instead of global focus)
- C Ecocentric degrowth (agro-ecological practices geared towards socio-economic sufficiency, comprehensive socio-ecological transition to "near-natural" production without large-scale industrial technologies)
- D Socio-ecological transformation (industrial biotechnology and sufficiency through coordinated state action, comprehensive socio-economic change towards a sufficiency perspective that satisfies human needs within planetary boundaries using advanced & large-scale industrial technologies)

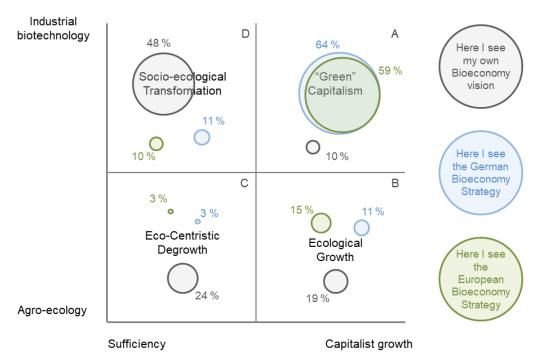


Figure 3. Shares of responses the questions "Where do you see your own bioeconomy vision?", "Where do you see the German Bioeconomy Strategy?", "Where do you see the European Bioeconomy Strategy?" (question label CBM01, Sci – Science, Bus– Business, NGO – Non Governmental Organizations)



As results, a majority of stakeholders see their own bioeconomy vision in a socio-ecological transformation, followed by an eco-centric vision of degrowth. In contrast, the German and European bioeconomy strategies are mostly seen as narratives of a "green" capitalism. Having a look at the own visions of different stakeholder groups (Table 6), it is noticeable that the stakeholder group "business" tends more towards A than all other groups, whereas "NGOs" preferences are balanced across all quadrants. Moreover, "science", "government" and citizens tend mostly towards a socio-ecological transformation.

Table 6, Shares of responses the questions "Where do you see your own bioeconomy vision?", "Where do you see the German Bioeconomy Strategy?", "Where do you see the European Bioeconomy Strategy?" across all stakeholder groups in % (dominant share in bold, Sci – Science, Bus– Business, Gov – Government, NGOs – Non-Governmental Organizations, Cit - Citizens)

Label	Question	Answer Supplement to the Question	Ø	Sci	Bus	Gov	NGOs	Cit
	Here I see	A - "Green" capitalism	10	6	40	25	13	0
	my own	B - Ecological growth	19	20	20	0	25	25
	Bioeconomy vision	C – Eco-centrist degrowth	24	22	0	25	38	25
	VISIOII	D – Socio-ecological Transformation	48	53	40	50	25	50
	Here I see the German Bioeconomy	A - "Green" capitalism	64	67	20	75	75	50
CBM01		B - Ecological growth	11	10	40	0	0	25
CBIVIOT		C – Eco-centrist degrowth	3	2	20	0	0	0
	Strategy	D – Socio-ecological Transformation	11	12	20	25	0	25
	Here I see	A - "Green" capitalism	59	63	40	75	63	50
	the European	B - Ecological growth	15	14	20	0	0	25
	Bioeconomy	C – Eco-centrist degrowth	3	2	0	0	0	25
	Strategy	D – Socio-ecological Transformation	10	12	20	25	0	0

When it comes to the societal discussion on bioeconomy (Table 7), from the perspective of stakeholders bioeconomy is oriented mostly on previous goals, reproducing existing structures and determined by only a few actors, but most stakeholders see future discussions as relatively open (CBM02). This perspective gets underpinned by assessing the development of the bioeconomy as a continuation of the structural status quo: only individual sectors are changing, and corporations and industry induce mainly a technological change driven by growth and competition (CBM03). However, global value chains may tend to get more regional (CBM03\_05). According to the openness of the discussion and in contrast to the past development of the bioeconomy, most stakeholders prefer a rather economy and society overarching societal transformation, in which environmental and social changes are main drivers and small and medium enterprises play a bigger role (CBM04). In this sense, most stakeholder groups strongly encourage a sustainable future bioeconomy to entail sustainable consumption and production patterns, global responsibility and compliance with planetary boundaries, substitution of fossil fuel materials by a sufficient and efficient circular economy with the use of residual and waste materials, more sustainable agriculture that integrates ecosystem services, as well as economic and ecological justice and participation that shapes the overall economy (CBM06).

Table 7, Average results amongst all stakeholder groups from the "Challenges in the bioeconomy and monitoring" section of the survey (Sci – Science, Bus– Business, NGO – Non Governmental Organizations)

Label	Quest ion	Answer Supplement to the Question	Response Option Scale	Ø Results	Sci	Bus	NGO
CBM02_ 01		do you assess the status of the I discussion on the bioeconomy?	1 - closed 5 - relatively open	4.33	4.43	4.00	4.67
CBM02_			1 - reproducing existing	2.69	2.71	2.50	2.00



	I					Γ	
02			structures				
02			5 - promoting new structures				
			1 - determined by a few				
CBM02_			actors	2.33	2.36	2.00	1.83
03			5 - including many actors	2.55	2.50	2.00	1.03
			1 - oriented to previous				
CBM02_			goals	2.70	2.82	2.57	2.00
04			5 - oriented to new goals	2.70	2.02	2.07	2.00
			1 - continuous				
CBM02_			development	2.98	2.98	3.00	2.20
05			5 - dynamic development			0.00	
0.000			1 - individual sectors				
CBM03_			5 - economy & society	2.72	2.63	3.86	2.43
01			overarching				
CBM03_			1 - regional	0.00	2.00	4.44	0.40
05			5 - global	3.22	3.20	4.14	3.43
CDMO2	^	din to	1 - corporations & industry				
CBM03_ 06		ling to your assessment, how do nk the bioeconomy will develop?	5 - small and medium	2.65	2.75	2.29	2.29
	you till	The procedulatily will develop?	enterprises		L		
CBM03_			1 - technological change	2.41	2.41	2.86	1.86
07			5 - social transformation	2.41	2.41	2.00	1.00
			1 - growth & competition				
CBM03_			as drivers	2.72	2.77	3.14	2.57
08			5 - environmental and	2.12	2.11	3.14	2.51
			social changes as drivers				
CBM04_			1 - individual sectors				
01			5 - economy & society	4.52	4.63	4.00	4.63
			overarching				
CBM04_			1 - regional	3.55	3.68	3.71	3.14
05			5 - global	0.00	0.00	0.7 1	0.11
CBM04_	Acco	rding to your expectations, how	1 - corporations & industry				
06		uld the bioeconomy develop?	5 - small and medium	3.04	3.13	2.43	3.29
			enterprises				
CBM04_			1 - technological change	3.75	3.82	3.14	4.14
07			5 - social transformation				
001404			1 - growth & competition				
CBM04_			as drivers	3.88	4.00	2.50	4.29
08			5 - environmental and				
CDMCC	\\ \/ \  - +	ouotoimakla aamannatia	social changes as drivers				
CBM06_	What	sustainable consumption	1 - not required	4.43	4.54	3.57	4.50
01 CBM06	do you	patterns	3 - neutral 5 - required				
CBM06_ 02	think	sustainable production patterns	J - required	4.62	4.73	4.00	4.63
CBM06	is	Germany's global					
03	neede	responsibility		4.25	4.36	3.71	4.50
CBM06	d for a	compliance with planetary	}				
04	sustai	boundaries		4.53	4.59	4.33	4.88
CBM06	nable	Substitution of fossil raw					
05	bioec	materials		4.35	4.48	4.14	3.88
CBM06_	onom	Circular economy and			<del>                                     </del>		
09	y?	cascade use		4.75	4.80	4.33	4.63
CBM06		the use of residual and waste		. = -	<b> </b>		
06		materials		4.70	4.75	4.29	4.63
		an agricultural turnaround					
CBM06_		towards sustainable		4.45	4.66	3.43	4.38
07		agriculture		-			
CBM06_		the integration of ecosystem		4.07	4.15	3.43	4.25
08		services					
	ı		1		I	L	I



CBM06_ 12	coherent and assertive policies	4.45	4.43	4.14	4.75
CBM06_ 10	sufficiency	3.98	3.98	3.43	4.25
CBM06_ 11	subsistence	3.54	3.42	3.50	3.88
CBM06_ 13	resource efficiency	4.61	4.59	4.71	4.63
CBM06_ 14	economic and ecological justice	4.29	4.34	3.57	4.63
CBM06_ 15	transdisciplinarity	4.25	4.20	4.43	4.50
CBM06_ 16	participation/citizen science	3.92	3.91	3.43	4.38
CBM06_ 17	Inclusion of art and culture	3.07	3.07	2.57	3.25
CBM06_ 18	strong differentiation between bioeconomy and overall economy	2.05	1.96	2.00	2.29

Finally, some respondents commented at the end of the survey on general aspects of bioeconomy. It was suggested that the term bioeconomy should be clearer and more tangible, and that is unclear why a large part of "gastronomy" is counted in the bioeconomy. When it comes to defining the term, there is an impression that industry is in the lead, but linking with politics and society would be urgently needed for success and a positive perception of bioeconomy. In terms of methodologies, life-cycle-oriented assessments should be taken more into account, and a better transparency of data was requested for in order to able to make assumptions of if and how the Paris climate goals can be meet through bioeconomy development. Furthermore, the results of the bioeconomy monitoring should be put more into context and be compared to general economic reports, climate data, monitoring of circular economy and monitoring of forestry and agriculture. For a future online implementation, it was suggested to adopt EU bioeconomy monitoring and its dashboard. Additionally, stakeholders suggested political measures which should be considered, e.g. an absolute limitation of inputs of fossil fuel, mineral and biogenic raw materials for the economy; stronger international framework conditions, e.g. due diligence; more democratic and inclusive decision-making processes about economic course-setting; a comprehensive catalog of measures which continuously records development status; checking the consistency of the various strategies to avoid opposing orientations and fields of action and the insurance of policy consistency as well as congruence of measures.



## 4 Discussion & Conclusions

We state from the results that the pilot report and the German bioeconomy monitoring in general is perceived as meaningful and valuable for most of the stakeholders. However, when SYMOBIO is continued, implemented and steadied, certain aspects should be revised and further developed. In line with the results from our workshops in 2017 and 2020, social implications of the bioeconomy are of high and equal importance for the stakeholders and still underrepresented in the current monitoring framework. Still, there is a predominant socio-economic perspective in monitoring, which narrows societal well-being to growth and job creation and assumes that further positive social impacts correlate and will "trickle down" from them. Despite that this can be questioned in general (Fanning and O'Neill, 2019) (Postone, 1993), stakeholders like to know explicitly of implications of the bioeconomy on social aspects like poverty, hunger, health, gender equality and economic inequalities, as well as working conditions, especially when it comes to global effects and externalization of negative impacts (cf. (Backhouse et al., 2021)). Taking up additional indicators and systemic quantitative and qualitative analyses, which are oriented on internationally agreed and comparable frameworks like the SDGs (Zeug et al., 2019) (Zeug et al., 2020), can not only improve the monitoring itself, but also offer clarification to the conflicting discourses around bioeconomy. A developing monitoring system such as SYMOBIO should also stay flexible to integrate aspects which are partly hard to monitor at the moment, but where significant progress can be expected in the near future, e.g., biodiversity monitoring. Since bioeconomy is and will be mainly restricted by sustainably available renewable resources within planetary boundaries (Lindqvist et al., 2019), absolute sustainability assessments (O'Neill et al., 2018) (Sala et al., 2020) can complement national bioeconomy monitoring efforts by creating absolute rather than relative statements on achieving sustainability.

Although bioeconomy monitoring should aim for informing an interested public, this pilot report and the monitoring itself is mainly received by scientists, which is also represented by the shares of stakeholder groups that responded to this survey. To address the different needs of different stakeholders on information, SYMOBIO should on the one hand provide more research data on an additional website (as it is already foreseen), and on the other hand strengthen its endeavors to build up a more comprehensive and inclusive science, politics and public knowledge transfer. Besides the actual monitoring reports and conclusions which are drawn in science, politics and industry, the perceptions and public opinions are very likely to significantly shape the future of the bioeconomy.

The most significant bias of our survey may not be its inability to address all stakeholder groups equally, regarding our categorization of stakeholder groups, but rather its inability to reach people who actually do not have any contact to bioeconomy discourses or those people who reject or disagree with such kinds of transformations in general. In this regard, even though our study is one of the most comprehensive bioeconomy specific surveys carried out thus far, it still cannot be considered as representative of the German population.

Discussing our results on perceptions, visions and narratives of bioeconomy in the context of representative studies on societal mentalities on sustainability transformations and the bioeconomy (Eversberg, 2020) is therefore useful. The German and European strategies like most bioeconomy strategies in general correspond to "green capitalism" or "sustainable capital" (Hausknost et al., 2017), and most respondents categorized them likewise. The preference of business stakeholders for this vision was as well the case in our previous workshops and coincides with liberal growth-oriented mentalities of rather socially privileged men, which make up about 27% of the German population (Eversberg, 2020). In these perceptions of bioeconomy the idea of permanent unlimited growth on a bio-based basis seems plausible, and at least rhetorically by means of permanent innovation within planetary boundaries (ibid.). In contrast, there are no significant empirically cases of "socio-ecological transformations", combining sufficiency and innovative technologies to fulfill societal needs within planetary boundaries guided by deliberative and democratic state-driven transformations (Hausknost et al., 2017). It was suspected that such a vision would be primarily



encouraged from tendentially more educated groups of an eco-social-active middle class, with support for far-reaching changes and more universalistic than narrow interest-oriented viewpoints, which make up about 25 % of the German population (Eversberg, 2020). On the basis of our results we can confirm this assumption, most respondents from the stakeholder group science encourage this vision, disagree with current developments, but as active carriers and advocates of ongoing social change hope for a more social and ecological sustainable bioeconomy and societal transformation. We conclude that according to most of the respondents, for a bioeconomy to be socially assertive and a successful sustainability transformation, it needs to go beyond business-asusual and claim a global responsibility to provide a good life for all within planetary boundaries (Zeug et al., 2020) (O'Neill et al., 2018). Even though this will lead to inevitable conflicts with a regressiveauthoritarian social camp making up 17 % of the German population (Eversberg, 2020), which will probably resist any progressive transformation and doubt about climate change in order to be able to maintain certain identities and lifestyles. However, it is important to note that for the actual environmental impacts of peoples consumption and lifestyles, not primarily their mentalities, but their income is most significant (ibid) (Eversberg and Holz, 2020). And even consumption and lifestyles have a limited impact, since capitalism can be understood primarily as a societal relation of production and subsequentially of consumption (Postone, 1993).

We recommend to adapt the future German modeling and monitoring of the bioeconomy according to the suggestions which stakeholders gave in this study, respectively to include difficult to implement aspects at least in qualitative discussions. A therefore even more generally accepted and valued monitoring can contribute towards informing the upcoming societal discourse as well as enabling the development of advanced political strategies and measures for a sustainable developing bioeconomy.



### References

- BACKHOUSE, M., LEHMANN, R., LORENZEN, K., LÜHMANN, M., PUDER, J., RODRÍGUEZ, F. & TITTOR, A. 2021. *Bioeconomy and Global Inequalities*, Springer Nature.
- BRINGEZU, S., et al. 2020. Pilotbericht zum Monitoring der deutschen Bioökonomie. Kassel: Center for Environmental Systems Research (CESR).
- BUDZINSKI, M., BEZAMA, A. & THRAN, D. 2017. Monitoring the progress towards bioeconomy using multi-regional input-output analysis: The example of wood use in Germany. *Journal of Cleaner Production*, 161, 1-11.
- EVERSBERG, D. 2020. Bioökonomie als Einsatz polarisierter sozialer Konflikte? Zur Verteilung sozialökologischer Mentalitäten in der deutschen Bevölkerung 2018 und möglichen Unterstützungsund Widerstandspotentialen gegenüber bio-basierten Transformationen. Working Paper #1 der BMBF-Nachwuchsgruppe "Mentalitäten im Fluss" (flumen).
- EVERSBERG, D. & HOLZ, J. 2020. Empty Promises of Growth: The Bioeconomy and Its Multiple Reality Checks. Working Paper #2 of the BMBF Junior Research Group "Mentalitites in Flux" (flumen), Jena, Friedrich-Schiller-Universität Jena.
- FANNING, A. L. & O'NEILL, D. W. 2019. The Wellbeing–Consumption paradox: Happiness, health, income, and carbon emissions in growing versus non-growing economies. *Journal of Cleaner Production*, 212, 810-821.
- HAUSKNOST, D., SCHRIEFL, E., LAUK, C. & KALT, G. 2017. A Transition to Which Bioeconomy? An Exploration of Diverging Techno-Political Choices. *Sustainability*, 9, 669.
- LINDQVIST, A. N., BROBERG, S., TUFVESSON, L., KHALIL, S. & PRADE, T. 2019. Bio-Based Production Systems: Why Environmental Assessment Needs to Include Supporting Systems. *Sustainability*, 11, 4678.
- O'NEILL, D. W., FANNING, A. L., LAMB, W. F. & STEINBERGER, J. K. 2018. A good life for all within planetary boundaries. *Nature Sustainability*, 1, 88-95.
- PARRIQUE T., B. J., BRIENS F., C. KERSCHNER, KRAUS-POLK A., KUOKKANEN A., SPANGENBERG J.H. 2019. Decoupling Debunked Evidence and arguments against green growth as a sole strategy for sustainability. Brussels: The European Environmental Bureau.
- POSTONE, M. 1993. Time, labor, and social domination, New York, Cambridge University Press.
- SALA, S., CRENNA, E., SECCHI, M. & SANYE-MENGUAL, E. 2020. Environmental sustainability of European production and consumption assessed against planetary boundaries. *J Environ Manage*, 269, 110686.
- WARD, J. D., SUTTON, P. C., WERNER, A. D., COSTANZA, R., MOHR, S. H. & SIMMONS, C. T. 2016. Is Decoupling GDP Growth from Environmental Impact Possible? *PLOS ONE,* 11, e0164733.
- ZEUG, W., BEZAMA, A., MOESENFECHTEL, U., JÄHKEL, A. & THRÄN, D. 2019. Stakeholders' Interests and Perceptions of Bioeconomy Monitoring Using a Sustainable Development Goal Framework. *Sustainability*, 11, 1511.
- ZEUG, W., BEZAMA, A. & THRÄN, D. 2020. Towards a Holistic and Integrated Life Cycle Sustainability Assessment of the Bioeconomy Background on Concepts, Visions and Measurements. *UFZ Discussion Papers*. Leipzig: Helmholtz-Centre for Environmental Research (UFZ).
- ZEUG, W., BEZAMA, A. & THRAN, D. 2021. A framework for implementing holistic and integrated life cycle sustainability assessment of regional bioeconomy. *International Journal of Life Cycle Assessment*.





## Stakeholderbefragung zum Pilotbericht von SYMOBIO

Liebe Teilnehmende,

das vom Bundesministerium für Bildung und Forschung (BMBF) geförderte Forschungsprojekt SYMOBIO (Systematisches Monitoring und Modellierung der Bioökonomie) soll im Rahmen des Konzepts "Bioökonomie als gesellschaftlicher Wandel" die wissenschaftlichen Grundlagen für ein systemisches Monitoring und Modellierung der Bioökonomie in Deutschland unter Berücksichtigung nationaler und internationaler Aspekte erarbeiten. Im Juni 2020 wurde ein Pilotbericht zum Monitoring der deutschen Bioökonomie veröffentlicht, welcher einen ersten Überblick über wesentliche Merkmale und Trends der deutschen "biobasierten Ökonomie" im nationalen und internationalen Kontext gibt. Um die zukünftige Berichterstattung zum Monitoring der Bioökonomie zu optimieren und ihre Wahrnehmungen der Bioökonomie zu erfassen, bitten wir Sie sich 15 Minuten Zeit zu nehmen und den nachfolgenden Fragebogen vollständig zu beantworten.

Alle erhobenen Daten werden vollständig anonymisiert und im Einklang mit der DSGVO verarbeitet. Mit ihrer Teilnahme stimmen Sie der anonymisierten Auswertung und Veröffentlichung der Ergebnisse zu. Bitte sehen Sie aus datenschutzrechtlichen Erwägungen von der Angabe personenbezogener Daten in jeglicher Form ab.

Wir bitten Sie den Fragebogen auch an weitere interessierte Menschen weiterzuleiten und zu verbreiten. Ein lernendes und optimiertes Monitoring der Bioökonomie kann als Datengrundlage wesentlich dazu beitragen, die gesellschaftlichen Diskussion und zukünftige Entscheidungen im Sinne eines nachhaltigen gesellschaftlichen Wandels hin zu einer zukunftsfähigen Wirtschaft voranzutreiben.

Vielen Dank für Ihre Teilnahme im Voraus

Haben Sie den o.g. Pilotbericht zum Monitoring der deutschen Bioökonomie bereits gelesen?

O Gelesen

Nicht gelesen







## 1. Aufbau des Pilotberichts zum Monitoring der deutschen Bioökonomie

Wann haben Sie das erste Mal vom Pilotberi Pilotbericht das erste Mal gelesen?	chi zum Womtorm	g der deutschen	i biookonomie en	anren und w	alli	ı ııa	ben	0.0 0.0
Das erste Mal habe ich vom Pilotbericht erfahren	am	(MM.YYYY)						
Das erste Mal habe ich den Pilotbericht gelesen a	am	(MM.YYYY)						
2. Wie zufrieden sind Sie ganz allgemein mit de	em Pilotbericht zu	n Monitoring de	r deutschen Bioö	konomie? sehr unzufried	len			sehr ıfrieden
Allgemeine Zufriedenheit				0	0	0	0	0
Verständlichkeit						0		0
Nachvollziehbarkeit						0	0	0
Richtigkeit				0	0	0	0	0
Präzision				0	0	0	0	0
Umfang				0	0	0	0	0
Sachorientiertheit				0	0	0	0	0
3. Welche Gliederungspunkte des Pilotberichts	zum montoring t	iei dedischen D	iookononiie sina	idi Ole besol	iiuc	1310	31C V	anc:
				irreleva	ant		ı	relevant
Executive Summary				irreleva	ant O	0		relevant
Executive Summary Einleitung							0	
				0	0	0	0	0
Einleitung				0	0	0	0	0
Einleitung Biogene Stoffströme				0	0	0	0	0
Einleitung  Biogene Stoffströme  Sozioökonomische Entwicklung				0	0 0 0	0	0 0	<ul><li>0</li><li>0</li><li>0</li><li>0</li><li>0</li></ul>
Einleitung  Biogene Stoffströme  Sozioökonomische Entwicklung  Entwicklung von Trends und Treibern				0 0 0	0 0 0	0	0 0 0	<ul><li>0</li><li>0</li><li>0</li><li>0</li><li>0</li><li>0</li></ul>
Einleitung  Biogene Stoffströme  Sozioökonomische Entwicklung  Entwicklung von Trends und Treibern  Der öklogische Fußabdruck	lonitoring der deu		Indikatoren vorhanden aber	o o o l ausführlich	0 0 0 0	o o o o o o o o o o o o o o o o o o o	o o o	o o o
Einleitung  Biogene Stoffströme  Sozioökonomische Entwicklung  Entwicklung von Trends und Treibern  Der öklogische Fußabdruck  Fazit  4. Sind die Indikatoren des Pilotberichts zum Nund dargestellt?	lonitoring der deu Indikatoren gar nicht aufgezeigt	tschen Bioökone Indikatoren vorhanden aber keine Daten	Indikatoren	o o o	o o o o aut	o o o o o o o o o o o o o o o o o o o	o o o o o o o o o o o o o o o o o o o	0 0 0 0 0 0 0
Einleitung  Biogene Stoffströme  Sozioökonomische Entwicklung  Entwicklung von Trends und Treibern  Der öklogische Fußabdruck  Fazit  4. Sind die Indikatoren des Pilotberichts zum N	Indikatoren gar	Indikatoren vorhanden aber	Indikatoren vorhanden aber nur unzureichende	Indikatoren vorhanden un ausreichende	o o o o aut	o o o o o o o o o o o o o o o o o o o	chlii	o o o o o o o o o o o o o o o o o o o

5. Können Sie der Zusammenfassung vom Pilotbericht zum Monitoring der deutschen Bioökonomie	
keine	ausreichend
Schlussfolgerungen	Schlussfolgerungen
möglich	möglich

möglich möglich

... wesentliche Informationen entnehmen und entsprechende Schlussfolgerungen für sich ziehen?



Eigene Ergänzung



## 2. Inhalte des Pilotberichts und des Monitorings der deutschen Bioökonomie

6. Ist der Pilotbericht zum Monitoring der deutschen Bioökonomie ausreichend stark an für Sie releausgerichtet?	vanten Fra	ımev	worl	ks	
Pilotbericht von SYMOBIO					
	unzureicl	nend		aus	reichend
ist an den Sustainable Development Goals (SDGs) ausgerichtet	0	0	0	0	0
ist an der Deutschen Nachhaltigkeitsstrategie (DNS) ausgerichtet	0	0	0	0	0
ist an der Deutschen Bioökonomiestrategie ausgerichtet	0	0	0	0	0
ist am Europäischen Green New Deal ausgerichtet	0	0	0	0	0
7. Welche sozialen Themenfelder der Bioökonomie sind für Sie im Pilotbericht zum Monitoring der ausreichend dargestellt bzw. wo sehen Sie noch Ausbaupotenzial?					
	unzureicl dargest				reichend rgestellt
Soziale Aspekte allgemein	0	0	0	0	0
Armut	0	0	0	0	0
Hunger	0	0	0	0	0
Gesundheit	0	0	0	0	0
Bildung	0	0	0	0	0
Geschlechtergleichstellung	0	0	0	0	0
Sauberes Wasser und Sanitärversorgung	0	0	0	0	0
Nachhaltige Städte und Gemeinden	0	0	0	0	0
Eigene Ergänzung: Welche Indikatoren würden Sie gerne verwenden?	0	0	0	0	0
Eigene Ergänzung					
8. Welche ökologischen Themenfelder der Bioökonomie sind für Sie im Pilotbericht zum Monitorin ausreichend dargestellt bzw. wo sehen Sie noch Ausbaupotenzial?	g der deuts unzureici				onomie reichend
	dargest				rgestellt
Ökologische Aspekte allgemein	0	0	0	0	0
Klimabelastung	0	0	0	0	0
Aquatische Ökosysteme	0	0	0	0	0
Terrestrische Ökosysteme	0	0	0	0	0
Biodiversität	0	0	0	0	0
Figene Fraënzung: Welche Indikatoren würden Sie gerne verwenden?	0	0	0	0	0

## 9. Welche ökonomischen Themenfelder der Bioökonomie sind für Sie im Pilotbericht zum Monitoring der deutschen Bioökonomie ausreichend dargestellt bzw. wo sehen Sie noch Ausbaupotenzial?

	unzureichend dargestellt	ausreichend dargestellt
Ökonomische Aspekte allgemein	0 0 0	0 0
Energie	0 0 0	0 0
Arbeitsbedingungen	0 0 0	0 0
Wirtschaftswachstum	0 0 0	0 0
Innovationen & Infrastruktur	0 0 0	0 0
Ungleichheiten	0 0 0	0 0
Nachhaltige Konsum- und Produktionsmuster	0 0 0	0 0
Globale Kooperation, Partnerschaften, Institutionen	0 0 0	0 0
Eigene Ergänzung: Welche Indikatoren würden Sie gerne verwenden?	0 0 0	0 0
Eigene Ergänzung		

## 10. Sind die zentralen Aussagen des Pilotbericht zum Monitoring der deutschen Bioökonomie für Sie ausreichend konkret herausgearbeitet?

	keine Aussage erkennbar	Aussage sehr allgemein	Aussage ohne mögliche Schlussfolgerung	Aussage und mögliche Schlussfolgerungen zu komplex	Aussage gut herausgearbeitet und Schlussfolgerung möglich
Stoffströme der Bioökonomie	0	0	0	0	0
Wertschöpfung und Arbeitsplätze in der Bioökonomie	0	0	0	0	0
Landwirtschaftliche Treiber	0	0	0	0	0
Konsumverhalten	0	0	0	0	0
Nahrungsmittelabfälle	0	0	0	0	0
Energetische Nutzung	0	0	0	0	0
Stoffliche Nutzung	0	0	0	0	0
Technologische Entwicklung	0	0	0	0	0
Materialfußabdruck	0	0	0	0	0
Forstfußabdruck	0	0	0	0	0
Agrarfußabdruck	0	0	0	0	0
Wasserfußabdruck	0	0	0	0	0
Klimafußabdruck	0	0	0	0	0

11. Werden Handlungsalternativen durch den Pilotbericht zum Monitoring der deutschen Bioökonomie erkennbar?

Handlungsalternativen ...

... direkt aus dem Pilotbericht

richt
erkennbar

... auf Basis des Pilotberichts

nicht
erkennbar

## 12. Für welche Akteure und wie erachten Sie die Verwendung des Pilotbericht zum Monitoring der deutschen Bioökonomie als nützlich?

	nicht nützlich	nützlich
Politische Entscheidungsträger_innen	0 0 0	0 0
Wirtschaft	0 0 0	0 0
Öffentliche und gesellschaftliche Diskussion	0 0 0	0 0
Wissenschaft	0 0 0	0 0
NGOs	0 0 0	0 0
Bürger_innen	0 0 0	0 0
Das Monitoring sollte business-as-usual Trends bewerten (ex ante)	0 0 0	0 0
Das Monitoring sollte alternative Szenarien bewerten (ex ante)	0 0 0	0 0
Das Monitoring sollte historische Trends bewerten (ex post)	0 0 0	0 0





Kapitalistisches Wachstum

## 3. Herausforderungen in der Bioökonomie und dem Monitoring

#### 13. Wo verorten Sie diverse Bioökonomieverständnisse bzw. Visionen?

- A "Grüner" Kapitalismus: technologiegeleiteter Übergang zu einer (globalen) Bioökonomie und die Fortsetzung kapitalistischen Wachstums als kontinuierliche Expansion und Akkumulation von (Natur-)Kapital; Business as Usual
- B Ökologisches Wachstum: gleichzeitige agro-ökologische Praktiken und wachstumsbasierte kapitalistische Wirtschaft; Visionen von ökologischem Unternehmertum, agro-ökologischer Innovation, kleinbäuerlichen Praktiken und einem regionalen statt globalen Fokus
- C Ökozentristische Postwachstumsgesellschaft: agrar-ökologische Praktiken mit Ausrichtung an sozioökonomischen Suffizienz; umfassender sozio-ökologischer Übergang zu einer "naturnahen" Produktion ohne industrielle Großtechnologien
- D Sozial-ökologische Transformation: Industrielle Biotechnologie und Suffizienz durch koordiniertes staatliches Handeln; umfassender sozio-ökonomischer Wandel hin zu einer Suffizienzperspektive, die menschliche Bedürfnisse innerhalb der planetaren Grenzen unter Einsatz fortschrittlicher & großindustrieller Technologien befriedigt

nach Hausknost et al. 2017. A Transition to Which Bioeconomy? An Exploration of Diverging Techno-Political Choices. Sustainability, 9, 669.

https://www.mdpi.com/2071-1050/9/4/669

Industrielle Biotechnologie	D	А
	Sozial-ökologische Transformation	"Grüner" Kapitalismus
	С	В
	Ökozentristische Postwachstums- gesellschaft	Ökologisches Wachstum
Agrarökologisch		

Suffizienz

Hier sehe ich meine eigene Bioökonomievision

Hier sehe ich die Deutsche Bioökonomiestrategie

Hier sehe ich die Europäische Bioökonomiestrategie

abgeschlossen	0 0 0 0 0	relativ offen
vorhandene Strukturen reproduzierend	0 0 0 0 0	neue Strukturen fördernd
von wenigen Akteuren bestimmt	0 0 0 0 0	viele Akteure einschließend
an bisherigen Zielen orientiert	0 0 0 0 0	an neuen Ziele orientiert

14. Wie bewerten Sie den Stand der gesellschaftlichen Diskussion zur Bioökonomie?

## kontinuierliche Entwicklung dynamische Entwicklung 15. Wie wird sich die Bioökonomie nach Ihrer Einschätzung entwickeln? einzelne Sektoren Wirtschaft & Gesellschaft übergreifend regional 0 0 0 0 0 global kleinere und mittlere Unternehmen Konzerne & Industrie technologische Veränderungen gesellschaftliche Transformation 0 0 0 0 0 Wachstum & Wettbewerb als Treiber 0 0 0 0 0 ökologische und soziale Veränderungen als Treiber 16. Wie sollte sich die Bioökonomie nach Ihrer Erwartung entwickeln? einzelne Sektoren Wirtschaft & Gesellschaft übergreifend regional 0 0 0 0 0 global Konzerne & Industrie kleinere und mittlere Unternehmen technologische Veränderungen gesellschaftliche Transformation 0 0 0 0 0 Wachstum & Wettbewerb als Treiber ökologische und soziale Veränderungen als Treiber

## 17. Was ist für eine nachhaltige Bioökonomie Ihrer Meinung nach erforderlich?

	nicht erforderlich		neutral		erforderlich
nachhaltige Konsummuster	0	0	0	0	0
nachhaltige Produktionsmuster	0	0	0	0	0
globale Verantwortung Deutschlands	0	0	0	0	0
Einhaltung planetarer Grenzen	0	0	0	0	0
Substitution fossiler Rohstoffe	0	0	0	0	0
Kreislaufwirtschaft und Kaskadennutzung	0	0	0	0	0
die Nutzung von Rest- und Abfallstoffen	0	0	0	0	0
eine Agrarwende hin zu einer nachhaltigen Landwirtschaft	0	0	0	0	0
die Integration von Ökosystemdienstleistungen	0	0	0	0	0
kohärente und durchsetzungsstarke politische Maßnahmen	0	0	0	0	0
Suffizienz	0	0	0	0	0
Subsistenz	0	0	0	0	0
Ressourceneffizienz	0	0	0	0	0
ökonomische und ökologische Gerechtigkeit	0	0	0	0	0
Transdisziplinarität	0	0	0	0	0
Partizipation/Bürger_innenwissenschaften	0	0	0	0	0
Einbezug von Kunst und Kultur	0	0	0	0	0
starke Differenzierung zwischen Bioökonomie und Gesamtwirtschaft	0	0	0	0	0







## 4. Kommunikation der Monitoringberichte und Ergebnisse

18. Fur welche Dauer sollten							
	einmalig	bis 2022	bis 2025	bis	2030		_angzeit- lonitoring
die Bioökonomiemonitoringberichte veröffentlicht werden?	0	0	0		0		0
19. In welchem Intervall soliten	aller 5 Jahre	aller 2 Jahre	Jährlich	Halb	jährlid	ch	Echtzeit
die Bioökonomiemonitoringberichte veröffentlicht werden?	0	0	0		0		0
20. In welchem Rahmen sollte die Berichterstattung des Bioökonomiemonitoring	g erfolgen?	<b>,</b>	nich zutreffe			zui	treffend
Eigenständiger bundesweiter Bericht wie im Pilotbericht			0	0	0	0	0
landesweit (für jedes Bundesland)			0	0	0	0	0
In den Fortschrittsberichten zur Nationalen Nachhaltigkeitsstrategie			0	0	0	0	0
Monitoring der Agenda 2030 (SDGs) durch das Statistische Bundesamt			0	0	0	0	0
Auf Europäischer Ebene			0	0	0	0	0
Vereinte Nationen			0	0	0	0	0



Eigene Ergänzung





## 5. Kontexte des Monitorings

21. Sollten A	Aspekte des l	Bioökonomie	monitorings a	n für Sie relevante	n Nachhaltigkeits	politiken ausg	erichtet sein?
Das Bioökono	omiemonitorii	ng					

	sollte nicht danach ausgerichtet sein			te danach sgerichtet sein
sollte an den Sustainable Development Goals (SDGs) ausgerichtet sein	0 0	0	0	0
sollte an der Deutschen Nachhaltigkeitsstrategie (DNS) ausgerichtet sein	0 0	0	0	0
sollte an der Deutschen Bioökonomiestrategie ausgerichtet sein	0 0	0	0	0
sollte am Europäischen Green New Deal ausgerichtet sein	0 0	0	0	0

# 22. Welche der folgenden nationalen Monitoring-Systeme sollten aufgrund von inhaltlichen Schnittstellen im Bioökonomiemonitoring Beachtung finden?

	irrelevant	relevant
Rohstoffmonitoring	0 0 0	0 0 0
Länderinitiative Kernindikatoren – LIKI	0 0 0	000
Energiewende-Monitoring ("Energie der Zukunft")	0 0 0	0 0 0
Ökosystem-Monitoring (Biodiversitätsmonitoring)	0 0 0	0 0 0
Monitoring von Landwirtschaftsflächen mit hohem Naturwert (High Nature Value Farmland-Indikator)	0 0 0	000
Vogelmonitoring, Bericht nach Vogelschutz-Richtlinie, Monitoring häufiger Brutvögel	0 0 0	0 0 0
Monitoring nach Fauna-Flora-Habitat-(FFH)-Richtlinie	0 0 0	0 0 0
Monitoring gentechnisch veränderter Organismen	0 0 0	0 0 0
Nationales Monitoring der biologischen Vielfalt in Agrarlandschaften	0 0 0	0 0 0
Monitoring der Bodenorganismen	0 0 0	0 0 0
Kleingewässer-Monitoring (im Aufbau)	0 0 0	000
Vegetationsmonitoring (im Aufbau)	0 0 0	0 0 0
Monitoring des Stadtgrüns (im Aufbau)	0 0 0	000
Boden-Dauerbeobachtung		000
Eigene Ergänzung		







## 6. Abschluss

23. Weicher Stakeholdergruppe der Blookonomie ordnen Sie Sich zu?
[Bitte auswählen]
24. Haben Sie noch weitere Kommentare und Anmerkungen zum Bioökonomiemonitoring?

## Vielen Dank für Ihre Teilnahme!

#### Treten Sie gerne mit uns in Kontakt

Walther Zeug Department Bioenergie/Bioenergy Helmholtz-Zentrum für Umweltforschung GmbH - UFZ Helmholtz Centre for Environmental Research GmbH - UFZ Permoserstraße 15, 04318 Leipzig, Germany Phone +49 341 235 4775 walther.zeug@ufz.de, https://www.ufz.de/index.php?de=44191

#### Herausgeber

Helmholtz-Zentrum für Umweltforschung GmbH - UFZ Permoserstr. 15 04318 Leipzig info@ufz.de Tel.: (0341) 235-0 www.ufz.de

#### Rechtsform

Das Helmholtz-Zentrum für Umweltforschung GmbH - UFZ ist eine Gesellschaft mit beschränkter Haftung. Das UFZ ist Mitglied der Hermann von Helmholtz-Gemeinschaft Deutscher Forschungszentren e.V..

Registergericht: Amtsgericht Leipzig

Registernummer: HRB 4703

Umsatzsteuer-Identifikationsnummer: DE 141507065

Vertretungsberechtigte Personen Prof. Dr. Georg Teutsch, Wissenschaftlicher Geschäftsführer Dr. Sabine König, Administrative Geschäftsführerin

Aufsichtsratsvorsitzende MinDirig'in Oda Keppler

Redaktionelle Verantwortung Walther Zeug

Redaktion Walther Zeug, Forrest Kluson

Walther Zeug, Department Bioenergie, Helmholtz-Zentrum für Umweltforschung GmbH - UFZ, Permoserstr. 15, 04318 Leipzig, www.ufz.de/

Der Pilotbericht zum Monitoring der deutschen Bioökonomie wurde erstellt vom Center for Environmental Systems Research (CESR) der Universität Kassel und dem Johann Heinrich von Thünen-Institut (TI), Bundesforschungsinstitut für Ländliche Räume, Wald und Fischerei mit den Fachinstituten für Marktanalyse (TI-MA), für Internationale Waldwirtschaft und Forstökonomie (TI-WF) und für Seefischerei (TI-SF), zusammen mit Kooperationspartnern des SYMOBIO-Projekts (siehe Liste der beteiligten Wissenschaftlerinnen und Wissenschaftler). Gesamtkoordination: Prof. Dr. Stefan Bringezu (CESR) in Kooperation mit Prof. Dr. Martin Banse (TI). Herausgeber: Center for Environmental Systems Research (CESR), Universität Kassel. Der Bericht kann wie folgt zitiert werden:

S. Bringezu, M. Banse, L. Ahmann, N. A. Bezama, E. Billig, R. Bischof, C. Blanke, A. Brosowski, S. Brüning, M. Borchers, M. Budzinski, K.-F. Cyffka, M. Distelkamp, V. Egenolf, M. Flaute, N. Geng, L. Gieseking, R. Graß, K. Hennenberg, T. Hering, S. lost, D. Jochem, T. Krause, C. Lutz, A. Machmüller, B. Mahro, S. Majer, U. Mantau, K. Meisel, U. Moesenfechtel, A. Noke, T. Raussen, F. Richter, R. Schaldach, J. Schweinle, D. Thrän, M. Uglik, H. Weimar, F. Wimmer, S. Wydra, W. Zeug (2020): Pilotbericht zum Monitoring der deutschen Bioökonomie. Hrsg. vom Center for Environmental Systems Research (CESR), Universität Kassel, Kassel, doi:10.17170/kobra-

Die Erstellung wurde gefördert im Rahmen des Projekts SYMOBIO vom Bundesministerium für Bildung und Forschung. Die Arbeiten des Thünen-Instituts wurden gefördert durch das Bundesministerium für Ernährung und Landwirtschaft über die Fachagentur Nachwachsende Rohstoffe (FNR). Die Arbeiten von FhG-ISI basieren auf der Forschungsstudie "Ermittlung wirtschaftlicher Kennzahlen und Indikatoren für ein Monitoring des Voranschreitens der Bioökonomie" die vom Bundesministerium für Wirtschaft und Energie in Auftrag gegeben wurde (Konsortium unter Leitung des ifo-Instituts). Begleitet wurde die Erstellung von der Steuerungsgruppe zum Monitoring der Bioökonomie, in der die drei genannten Ministerien vertreten waren.