

Make Your Publications Visible.

A Service of



Leibniz-Informationszentrum Wirtschaft Leibniz Information Centre

Muchandiona, Charity; Kakava, Nicholas Zivengwa; Makanyeza, Charles

#### **Article**

The effect of consumer ethnocentrism on the acceptance of imported grocery products in Harare, Zimbabwe

Cogent Business & Management

#### **Provided in Cooperation with:**

**Taylor & Francis Group** 

Suggested Citation: Muchandiona, Charity; Kakava, Nicholas Zivengwa; Makanyeza, Charles (2021): The effect of consumer ethnocentrism on the acceptance of imported grocery products in Harare, Zimbabwe, Cogent Business & Management, ISSN 2331-1975, Taylor & Francis, Abingdon, Vol. 8, Iss. 1, pp. 1-19,

https://doi.org/10.1080/23311975.2021.1963167

This Version is available at: https://hdl.handle.net/10419/245109

#### Standard-Nutzungsbedingungen:

Die Dokumente auf EconStor dürfen zu eigenen wissenschaftlichen Zwecken und zum Privatgebrauch gespeichert und kopiert werden.

Sie dürfen die Dokumente nicht für öffentliche oder kommerzielle Zwecke vervielfältigen, öffentlich ausstellen, öffentlich zugänglich machen, vertreiben oder anderweitig nutzen.

Sofern die Verfasser die Dokumente unter Open-Content-Lizenzen (insbesondere CC-Lizenzen) zur Verfügung gestellt haben sollten, gelten abweichend von diesen Nutzungsbedingungen die in der dort genannten Lizenz gewährten Nutzungsrechte.



https://creativecommons.org/licenses/by/4.0/

#### Terms of use:

Documents in EconStor may be saved and copied for your personal and scholarly purposes.

You are not to copy documents for public or commercial purposes, to exhibit the documents publicly, to make them publicly available on the internet, or to distribute or otherwise use the documents in public.

If the documents have been made available under an Open Content Licence (especially Creative Commons Licences), you may exercise further usage rights as specified in the indicated licence.





### **Cogent Business & Management**



ISSN: (Print) (Online) Journal homepage: <a href="https://www.tandfonline.com/loi/oabm20">https://www.tandfonline.com/loi/oabm20</a>

# The effect of consumer ethnocentrism on the acceptance of imported grocery products in Harare, Zimbabwe

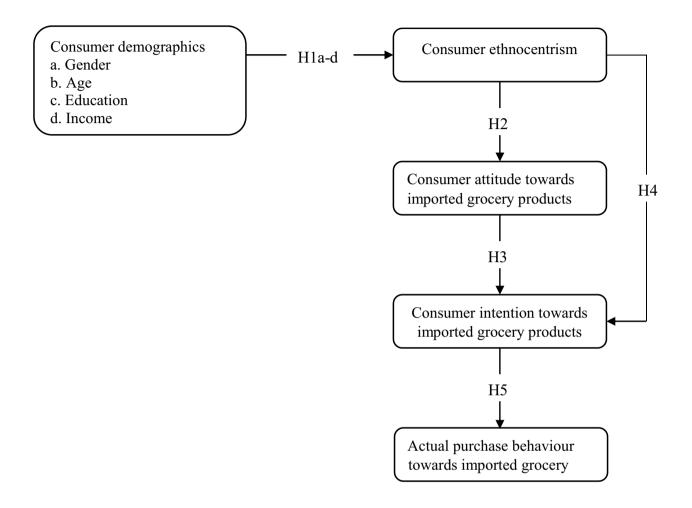
Charity Muchandiona, Nicholas Z. Kakava & Charles Makanyeza |

**To cite this article:** Charity Muchandiona, Nicholas Z. Kakava & Charles Makanyeza | (2021) The effect of consumer ethnocentrism on the acceptance of imported grocery products in Harare, Zimbabwe, Cogent Business & Management, 8:1, 1963167, DOI: 10.1080/23311975.2021.1963167

To link to this article: <a href="https://doi.org/10.1080/23311975.2021.1963167">https://doi.org/10.1080/23311975.2021.1963167</a>

9	© 2021 The Author(s). This open access article is distributed under a Creative Commons Attribution (CC-BY) 4.0 license.
	Published online: 23 Aug 2021.
	Submit your article to this journal 🗗
dil	Article views: 497
Q	View related articles 🗗
CrossMark	View Crossmark data 🗹





## The effect of consumer ethnocentrism on the acceptance of imported grocery products in Harare, Zimbabwe

Charity Muchandiona, Nicholas Z. Kakava and Charles Makanyeza

Cogent Business & Management (2021), 8: 1963167















Received: 12 December 2020 Accepted: 26 July 2021

\*Corresponding author: Charles Makanyeza, Namibia Business School, University of Namibia, Private Bag, 13301, Windhoek, NAMIBIA E-mail: cmakanyeza@yahoo.co.uk; cmakanyeza@unam.na

Reviewing editor: Morteza Akbari, University of Tehran, Tehran, Iran (Islamic Republic Of)

Additional information is available at the end of the article

#### MARKETING | RESEARCH ARTICLE

## The effect of consumer ethnocentrism on the acceptance of imported grocery products in Harare, Zimbabwe

Charity Muchandiona<sup>1</sup>, Nicholas Z. Kakava<sup>1</sup> and Charles Makanyeza<sup>2</sup>\*

Abstract: The study investigated the effect of consumer ethnocentrism on the acceptance of imported grocery products in Harare, Zimbabwe. Using a cross-sectional survey of 505 consumers, independent-samples T-test, analysis of variance and structural equation modelling were used to test research hypotheses. Results show that gender, age and education significantly influence consumer ethnocentrism. Income was found to have an insignificant influence on consumer ethnocentrism. Results also show that consumer ethnocentrism had a negative effect on consumer attitude towards imported grocery products. Consumer attitude was found to have a positive effect on consumer intention to buy imported grocery products. Similarly, consumer ethnocentrism was found to negatively influence consumer's intention to purchase imported grocery products while consumer's intention was found to positively influence consumer's actual purchase behaviour towards imported grocery products. These findings have theoretical and practical implications.

#### ABOUT THE AUTHOR

Charity Muchandiona is an academic and researcher studying towards a PhD in Retail Management at Chinhoyi University of Technology. She holds a Master of Philosophy Degree in Retail Management. She is a lecturer in the Consumer Science Department at Chinhoyi University of Technology. Her research interests include consumer science research and marketing.

Nicholas Z. Kakava is a seasoned researcher and academic with research interests in Marketing and Entrepreneurship. He holds a PhD in Entrepreneurship with the University of KwaZulu-Natal, South Africa. He is a Senior Lecturer at Chinhoyi University of Technology in the School of Entrepreneurship and Business Sciences and Department of Retail Management. Charles Makanyeza is a senior academic, researcher and consultant who commands respect among his peers. Among many educational qualifications, he holds a PhD in Marketing from the University of KwaZulu-Natal, South Africa. He is an Associate Professor of Marketing and Strategy at the Namibia Business School, University of Namibia. His research areas of interest include marketing, strategy and quantitative research.

#### PUBLIC INTEREST STATEMENT

Consumers play a vital role in the economic system of a country. They are the ones who pay to consume the goods and services produced. Consumers play a very significant role in driving the sales of a business. A sound understanding of consumer behaviour is therefore imperative as it provides insights to marketers on crafting effective marketing strategies. This study explored the effect of consumer ethnocentrism on the acceptance of imported grocery products in Harare, Zimbabwe. The study established a negative effect of consumer ethnocentrism on the acceptance of imported grocery products. As such, marketers intending to enter the Zimbabwean grocery products market should seriously consider possible ways of dealing with the acceptability of foreign grocery products.









Subjects: Marketing; Marketing Research; Consumer Behaviour; International Marketing; Retail Marketing

Keywords: consumer attitude; consumer ethnocentrism; consumer intention; imported grocery products; purchase behaviour; Zimbabwe

#### 1. Introduction

Globalisation has intensified the movement of various grocery products across national boundaries. As such, international trade has gained momentum thereby exposing consumers worldwide to various products (Makanyeza & du Toit, 2017). Increased globalisation has resulted in intense competitive pressure in the retail sector the world over (Das Nair, 2018). Nickanor et al. (2020) posit that African markets are increasingly opening up for foreign grocery products in a bid to meet the increasing demands of their growing populations.

The need to survive in this intense competitive atmosphere has motivated firms to increase their attention towards understanding consumer behaviour, paying special attention to consumer ethnocentrism (Casado-Aranda et al., 2020; Vuong and Giao 2020; Zeren et al. 2020). A complete understanding of consumer behaviour is of paramount importance because it helps marketers in designing effective marketing strategies (Makanyeza & du Toit, 2017). Consumer ethnocentrism refers to the beliefs held by consumers on whether it is appropriate or not to buy foreign-made products (Akbarov, 2021; Das & Mukherjee, 2019; Karoui & Khemakhem, 2019; Shimp & Sharma, 1987). Balabanis and Siamagka (2017) posit that consumer ethnocentrism resembles a biased preference for local products at the expense of foreign alternatives.

According to Mlambo (2017), Zimbabwe was once the most industrialised state in sub-Saharan Africa after South Africa and was a chief exporter of manufactured products to its neighbouring countries. Since the beginning of the new millennium, Zimbabwe's economy has been on a downward trajectory, characterised by chronic unemployment, high inflation and rising national debt levels (Makaye & Mapuva, 2017; Mlambo, 2017). This has resulted in imports flooding the retail market thereby negatively affecting the country's balance of payment (BOP) (African Development Bank Group, 2018). The proliferation of imported grocery products like rice, cooking oil, pasta, cereals, dairy, frozen foods, meat and toiletries among other products in the Zimbabwean grocery market has become worrisome. In the global environment, governments can set inward-looking policies to promote local business). In 2011, the government of Zimbabwe launched the "buy Zimbabwe" campaign in a bid to resuscitate the performance of the local companies through spearheading the production and consumption of domestic products (Ndlovu et al., 2017). The government of Zimbabwe tried to regulate the grocery supply side. However, little attention was accorded to the consumers' voice.

Several studies have been conducted on consumer ethnocentrism in both developed and developing countries (Balabanis & Siamagka, 2017; Casado-Aranda et al., 2020; Karoui & Khemakhem, 2019; Maison & Maliszewski, 2016; Makanyeza & du Toit, 2017; C. Pentz et al., 2017; Shimp & Sharma, 1987; Vuong and Khanh Giao 2020). However, the study of consumer ethnocentrism in the Southern African Development Community (SADC) region is still in its infancy. There are relatively few studies that have focused on consumer ethnocentrism and its influence on consumer behaviour. More so, these few studies that have been conducted in the SADC region have recommended that further studies on consumer ethnocentrism be conducted in this region to have a better understanding of this concept (C. D. Pentz et al., 2014; John & Brady, 2011a, 2011b; Makanyeza & du Toit, 2017). The main reasons for calls for further consumer ethnocentrism studies include the fact that consumer ethnocentrism varies from country to country and over time. It also varies with the product category. Consumer ethnocentrism cannot be generalised across product categories and from country to country. Consumer tastes and preferences need



constant monitoring since they tend to change over time and consumers are dynamic (Akbarov, 2021).

Consequently, the question of consumer ethnocentrism with regards to groceries in Zimbabwe remains unanswered given government policies like "Look East Policy" and the "Zimbabwe is Open for Business" mantra. Consumer ethnocentrism needs further study as it applies to grocery products in developing economies such as Zimbabwe. Although similar studies were conducted on consumer ethnocentrism in Zimbabwe, the focus was only on one product category i.e., imported poultry meat products (Makanyeza, 2014; Makanyeza and du Toit 2016, 2017). This makes it pertinent to conduct this study to understand whether or not the influence of consumer ethnocentrism on consumer behaviour varies with the product category and over some time as consumer preferences change. Likewise, a study of this magnitude was imperative to enhance the understanding of consumer ethnocentrism. Therefore, this study strengthens the existing body of consumer ethnocentrism knowledge by investigating the effect of consumer ethnocentrism on the acceptance of imported grocery products in Harare, Zimbabwe. The study focuses on a basket of grocery products instead of one product category. The findings of this study provide insights to marketers on designing effective marketing strategies.

The objectives of this study were: (i) to determine the effect of consumer demographics (gender, age, education and income) on consumer ethnocentrism; (ii) to establish the effect of consumer ethnocentrism on consumer attitude towards imported grocery products; (iii) to determine the effect of consumer attitude on consumer intention to buy imported grocery products; (iv) to determine the effect of consumer ethnocentrism on consumer intention towards imported grocery products; and (v) to determine the effect of consumer intention on actual purchase behaviour towards imported grocery products.

#### 2. Consumer ethnocentrism

Balabanis and Siamagka (2017) define consumer ethnocentrism as the beliefs held by consumers about the suitability and morality of purchasing domestic products at the same time rejecting foreign-made products. That is consumer ethnocentrism is the tendency of consumers to prefer locally produced products to foreign products. In the same vein, Agarwal (2020) describe consumer ethnocentrism as a tendency for people to favour locally made products. Ningsih et al. (2019) view consumer ethnocentrism as the inclination of consumers to view and assume one's cultural group as the best. De Nisco et al. (2016) assert that consumers who have strong ethnocentric beliefs tend to evaluate foreign products negatively than those who are less ethnocentric. Consumers who have strong ethnocentric tendencies avoid purchasing foreign-made products although they are of superior quality to local products (De Nisco et al., 2016). Karunaratne and Wanninayake (2019) posit that consumer ethnocentric appeals can predict consumers' inclinations to purchase locally made products instead of imports.

#### 3. Consumer attitude, intention and purchase behavior

Consumer attitude can be defined as an individual's internal assessment of an object such as a branded product (Akroush & Al-Debei, 2015; Ningsih et al., 2019; Salem, 2016). Zhang et al. (2021) define consumer attitude as a psychological tendency that is expressed by evaluating a particular object with some degree of favour or disfavour. Consumer attitude reveals the psychological predisposition of consumers to like or dislike products (Hung et al., 2016). Aprile et al. (2016) posit that consumers who show negative attitudes toward imported products tend to exhibit the highest willingness to buy locally made products.

Consumer attitude is a multidimensional concept involving a constant interface of emotions, behaviour and beliefs (Ladero, Casquet, and Singh 2015). Zhang et al. (2021) put forth that the basic model of consumer attitude is called the tri-component or the ABC model encompassing three components, namely affect (emotions), beliefs (cognition) and conation (behavioural intention). The cognitive element represents consumers' beliefs, individual's information and knowledge



about an object (Ladero, Casquet, and Singh 2015). The affective element of consumer attitude reflects an individual's feelings and emotions with regards to an attitude object (Buchanan et al., 2016).

Conation refers to the behavioural intention which can be termed consumer intention or purchase intention. The conative element can be regarded as one's willingness to buy a certain product or an intention to behave in a certain way (Makanyeza & du Toit, 2017). Salem (2016) views consumer intention as a course of action that one anticipates to follow. Consumer intention is a consumer's conscious plan to purchase or repurchase a product (Makanyeza et al., 2021).

Behaviour is one's noticeable response to a given situation about a given target (Wee et al., 2014). Purchase behaviour is a stage in the consumer decision making process where the consumer makes a purchase (Schiffman et al., 2014). A clear understanding of purchase behaviour is essential and it enables marketers to identify the appropriate marketing strategy (Rana & Paul, 2017).

#### 4. Consumer demographics

Various studies have been conducted to determine the influence of consumer demographic variables on consumer ethnocentrism (Agarwal, 2020; Hall & Sevim, 2015; Lopez & Zunjur, 2016). As such, a sound understanding of demographic variables is crucial in consumer behaviour studies (Akbarov, 2021; Das & Saha, 2017; Makanyeza & du Toit, 2017; Nguyen, 2017). The effect of consumer ethnocentrism towards imported grocery products varies from individual to individual depending on demographic and socio-economic factors (Agarwal 2020). Gender, age, education and income are the most commonly measured demographic variables in consumer ethnocentrism researches (Akbarov, 2021; Hall & Sevim, 2015; Seitz & Roosen, 2015).

#### 4.1. Gender

Gender refers to a set of features distinguishing males from females (Kwok et al., 2016). Theobald et al. (2017) define gender as the socially constructed roles, behaviours, activities and characteristics that a society considers appropriate for men and women. Kwok et al. (2016) conceive that males and females can differ in personalities, attitudes and activities which can influence consumer behaviour. Matić (2013) posits that women are more conservative about upholding social harmony, and positive feelings among the general public.

#### 4.2. Age

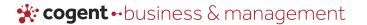
Hall and Sevim (2015) put forth that older consumers tend to exhibit higher levels of ethnocentric tendencies than their young counterparts. Agarwal (2020) established that age is significantly positively related to consumer ethnocentric tendencies. Vadhanavisala (2015) posits that the positive relationship between age and consumer ethnocentrism is based on an increased cosmopolitan lifestyle among the younger population.

#### 4.3. Education

Previous researches indicate that individuals become less conservative as their education levels increase and this increases their biases towards foreign products and brands (C. D. Pentz et al., 2014; Vadhanavisala, 2015). Matić (2013) puts forth that less-educated consumers tend to have a stronger sense of awareness of belonging thus favouring domestic over imported products.

#### 4.4. Income

There is a correlation between income and consumer purchase behaviour (Hall & Sevim, 2015). Higher-income levels provide consumers with more travel opportunities thereby exposing them to various foreign products (Hall & Sevim, 2015). C. D. Pentz et al. (2014) perceive that the underlying rationale for this phenomenon is that as consumers achieve higher income levels, they tend to become less conservative and patriotic, thus are likely to favour imports over local products.



#### 5. Development of research hypotheses and research model

Shankarmahesh (2006) suggest that gender affects consumer ethnocentrism. In a study conducted in Turkey, females were found to be more consumer ethnocentric than males (Balabanis et al., 2001). In the same vein, C. D. Pentz et al. (2014) established that white South African women exhibit greater ethnocentric tendencies than white South African men. There is a general agreement among various scholars that women have higher ethnocentric scores than their male counterparts (Bruning, 1997; C. D. Pentz et al., 2014; Han & Terpstra, 1988; Sharma et al., 1995; Vida & Fairhurst, 1999a). However, Ramsaran-Fowdar (2010) found results conflicting with other scholars whereby Mauritian males were found to be more consumer ethnocentric as compared to their female counterparts. In a study conducted in India, Jain and Jain (2013) established that consumer ethnocentrism was not influenced by gender. Based on this discussion, it was, therefore, hypothesised that:

H1a: Consumer ethnocentrism is higher in female than male consumers.

Hamelin et al. (2011) found a positive relationship between age and consumer ethnocentrism in a study conducted in Morocco. Similarly, Balabanis et al. (2001) found older consumers to be more ethnocentric in Turkey compared to their young counterparts. In a study conducted in India by Jain and Jain (2013), a positive relationship was established between age and consumer ethnocentrism. Bizumic (2019) found that consumer ethnocentrism is strongly correlated with age and older people were found to be more consumer ethnocentric than younger consumers. In support of this, Agarwal (2020) established that age has a significant positive effect on consumer ethnocentric tendencies. Other various studies have shown that older people are more consumer ethnocentric than younger people (Das & Saha, 2017; De Ruyter et al., 1998; C. D. Pentz et al., 2014; Ramsaran-Fowdar, 2010; Sharma et al., 1995). In light of this discussion, it was hypothesised that:

H1b: Age has a positive effect on consumer ethnocentrism.

Several studies confirm a negative relationship between educational level and consumer ethnocentrism (Caruana, 1996; Klein & Ettensoe, 1999; De Ruyter et al., 1998; Sharma et al., 1995). In support of this, Javalgi et al. (2005) assert that there is a negative relationship between consumers' educational level and consumer ethnocentrism. Das and Saha (2017) maintain that the level of education is a significant predictor of consumer ethnocentrism. However, C. D. Pentz et al. (2014) found contradicting results whereby white South Africans' educational level did not influence consumer ethnocentrism. Similarly, in a study conducted in India, Jain and Jain (2013) found no significant relationship between educational level and consumer ethnocentrism. In light of the foregoing discussion, it was, therefore, hypothesised that:

H1c: Education has a negative effect on consumer ethnocentrism.

A negative association between income level and consumer ethnocentrism was noted in various studies (Bruning, 1997; Sharma et al., 1995; Supphellen & Rittenburg, 2001). C. D. Pentz et al. (2014) found a negative relationship between income and consumer ethnocentrism for white South African consumers. However, in a study conducted in Slovenia income did not significantly influence consumer ethnocentrism (Vida & Damjan, 2001). It was, therefore, posited that:

H1d: Income has a negative effect on consumer ethnocentrism.

Several studies have established that consumer ethnocentrism leads to negative consumer attitude towards imported products (Bandara & Miloslava, 2012; John & Brady, 2011a; Makanyeza and du Toit 2016; C. Pentz et al., 2017; Shankarmahesh, 2006; Sharma et al., 1995; Vida & Damjan, 2001). In a study conducted in Zimbabwe, consumer ethnocentrism was found to negatively influence consumer attitude towards imported poultry meat products (Makanyeza & du Toit, 2017). Drawing insights from the foregoing discussion, it was plausible to hypothesise that:



H2: Consumer ethnocentrism has a negative effect on consumer attitude towards imported grocery products.

The consensus among scholars is that consumer attitude towards a product has a positive influence on consumer intention to purchase that particular product (Makanyeza & du Toit, 2017; Ondang, 2015; Rana & Paul, 2017; Schiffman et al., 2014; Teng & Wang, 2015). In the same vein, consumer attitude was shown to have a strong positive relationship with consumer intention in Croatia (Jeger et al., 2014). A study conducted by Tsang et al. (2011) in Taiwan established that consumer attitude positively correlates to consumer intention to receive mobile advertisements. This is consistent with the Theory of Planned Behaviour (TPB) which entails that consumer attitude is a key determinant of consumer intentions (Ajzen, 1985; Salem, 2016; Teng & Wang, 2015). Akbarov (2021) established that consumer attitude has a positive effect on consumer intention to purchase genetically modified foods. It was, therefore, hypothesised that:

H3: Consumer attitude has a positive effect on consumer intention to buy imported grocery products.

A study conducted in Malaysia revealed that consumer ethnocentrism is the most important determinant of consumer purchase intention (Tabassi, 2012). Klein et al. (1998) found a direct negative relationship between consumer ethnocentrism and consumer intention to purchase foreign products. Similarly, Nguyen et al. (2008) established that a negative relationship exists between consumer ethnocentrism and consumer intention to purchase imported products in Vietnam. It was, therefore, plausible to hypothesise that:

H4: Consumer ethnocentrism has a negative effect on consumer intention to purchase imported grocery products.

The relationship between consumer intention and actual purchase behaviour was found to be positive and significant (Wee et al., 2014). This is consistent with the Theory of Reasoned Action which suggests that consumer intention determines the performance of a specific behaviour (Ajzen, 1985; Quevedo-Silva et al., 2016; Teng & Wang, 2015). Various studies reported a positive and significant correlation between consumer intention and actual purchase behaviour (Ardekani et al., 2020; Follows & Jobber, 2000; Morwitz & Schmittlein, 1992; Wee et al., 2014). Based on the preceding discussion, it was, therefore, hypothesised that:

H5: Consumer intention has a positive effect on actual purchase behaviour towards imported grocery products.

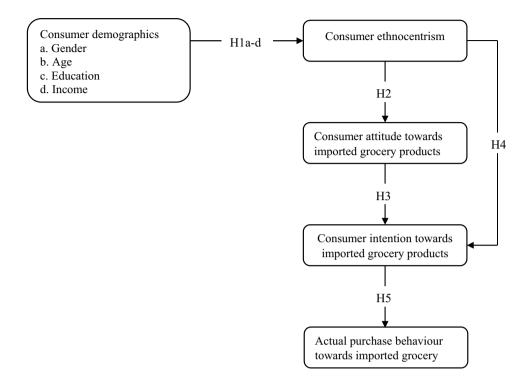
Based on the preceding discussion on the hypothesised relationships, the research model is presented in Figure 1.

#### 6. Research methodology

#### 6.1. Questionnaire design and measures

Data were collected using a structured questionnaire. The questionnaire consisted of five sections. The first section focused on consumer ethnocentrism. The second section focused on consumer attitude towards imported grocery products. This section mainly required respondents to indicate their feelings, emotions and beliefs concerning imported groceries. Consumer intention towards imported grocery products comprised the third section of the questionnaire. Respondents were required to indicate their behavioural intentions and willingness towards purchasing imported

Figure 1. Research model.



groceries. The fourth section required respondents to rate their actual purchase behaviour towards imported grocery products. The fifth and last section of the instrument focused on the demographic information of the respondents. This section considered respondents' gender, age, educational level and income level. Sources of items used in instrument design are presented in Table 1. The items were modified to suit the study at hand. Five-point Likert scale questions were used to measure consumers' responses. Response points were as follows: 1- strongly disagree; 2- disagree; 3- neither agree nor disagree; 4- agree; 5- strongly agree.

#### 6.2. Sampling and data collection

The target population for the study comprised consumers in Harare, Zimbabwe. Data were collected from a sample of 600 consumers using a cross-sectional survey design. Harare was selected because it is Zimbabwe's largest city and provides the largest pool of consumers in the country. Consumers were randomly intercepted as they came out of ten major supermarkets in the central business district in Harare. The structured questionnaire was interviewer-administered. Out of the 600 questionnaires distributed, 505 were returned and usable.

The demographic profile of the sample is presented in Table 2. It can be observed in Table 2 that females (54.7%) slightly dominated the sample as compared to their male (45.3%) counterparts. The majority (85.2%) of the consumers surveyed fell into the age group 20 to 49 years. The results indicate that the bulk (73.1%) of the respondents had attained tertiary education. In terms of income, the majority (79.20%) of the surveyed consumers earned less than RTGS \$1,499 per month.

#### 7. Analysis and results

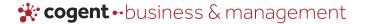
#### 7.1. Scale validation

Measurement model fit indices, standardised factor loadings, individual item reliabilities (squared multiple correlations), critical ratios, composite reliability and average variance extracted were used to assess convergent validity. Results presented in Table 3 show that convergent validity was

d
Ū
$\supset$
Ŧ
$\overline{C}$
$\cup$

Table 1. Construe	Table 1. Constructs, items, item codes and sources of items	
Constructs	Items and codes	Sources of items
Consumer ethnocentrism	CET1. Zimbabwean people should always buy Zimbabwean-made grocery products instead of imports	Makanyeza & du Toit, 2017; Sharma, 2015; Sharma et al., 1995; Shimp & Sharma, 1987
	CET2. Only those grocery products not available in Zimbabwe should be imported	
	CET3. Buy Zimbabwean-made grocery products; keep Zimbabwe working	
	CET4. Zimbabwean grocery products first, last and foremost	
	CET5. Purchasing imported grocery products is un-Zimbabwean	
	CET6. It is not right to purchase foreign-made grocery products	
	CET7. A real Zimbabwean should always buy Zimbabwean-produced grocery products	
	CET8. We should purchase grocery products made in Zimbabwe instead of letting other countries get rich off us	
	CET9. It is always best to purchase Zimbabwean-made grocery products	
	CET10. There should be very little trading or purchasing of grocery products from other countries unless out of necessity	
	CET11. Zimbabweans should not buy foreign grocery products because this hurts Zimbabwean business and causes unemployment	
	CET12. Curbs should be put on all grocery imports	
	CET13. It may cost me in the long run, but I prefer to support Zimbabwean grocery products	
	CET14. Foreigners should not be allowed to put their grocery products on our markets	
	CET15. Foreign grocery products should be taxed heavily to reduce their entry into Zimbabwe	
	CET16. We should buy from foreign countries only those grocery products that we cannot obtain within our own country	
	CET17. Zimbabwean consumers who purchase grocery products made in other countries are responsible for putting their fellow Zimbabweans out of work	

Table 1. (Continued)	(pen	
Constructs	Items and codes	Sources of items
Consumer attitude	CAI1. Imported grocery products are good for our health	Balasubramanian & Kamakura, 1989; Burton et al., 1998; Makanyeza & du Toit,
towards imported	CAI2. Imported grocery products are of high quality	2016; Makanyeza & du Toit, 2017
والمعادرة والمعا	CAI3. Imported grocery products are affordable	
	CAI4. Imported grocery products are good	
	CAI5. Imported grocery products are favourable	
	CAI6. Imported grocery products are attractive	
Consumer	CII1. I intend to buy imported grocery products the next time I make a purchase	Hosein, 2015; Vermeir & Verbeke, 2006
intention towards imported arocery	CII2. I am likely to buy imported grocery products whenever I buy groceries	
products	CII3. I will definitely recommend others to buy imported grocery products	
	CII4. I would not mind buying imported grocery products next time	
	CII5. I plan to purchase imported grocery products on a regular basis	
	CII6. I intend to consume imported grocery products whenever they are available	
Actual purchase	API1. I often buy imported grocery products	Ismail & Mokhtar, 2017; Wee et al., 2014
behaviour towards imported arocery	API2. I purchase imported grocery products on a regular basis	
products	API3. I always purchase imported grocery products if they are available	
	API4. I frequently buy imported grocery products	



Demographic profile of the sample	Frequency	Percentage
Gender		
Male	229	45.3%
Female	276	54.7%
Age		
19 years or below	22	4.4%
20-29 years	168	33.3%
30-39 years	154	30.5%
40–49 years	108	21.4%
50-59 years	49	9.7%
50 years and above	4	0.8%
Level of Education		
Primary	16	3.2%
Secondary	120	23.8%
Tertiary	369	73.1%
Income level		
RTGS \$499 or below	91	18.0%
RTGS \$500 -RTGS \$999	196	38.8%
RTGS \$1 000-RTGS\$1 499	113	22.4%
RTGS \$1 500 -RTGS\$1 999	61	12.1%
RTGS\$2 000 and above	44	8.7%

achieved. The measurement model was estimated using the Maximum Likelihood Estimation (MLE) to achieve more robust parameter estimates. Measurement model fit indices considered consist of CMIN/DF ( $\chi$ 2/Df), Goodness of fit index (GFI), Adjusted GFI (AGFI), Normed Fit Index (NFI), Tucker-Lewis Index (TLI), Comparative fit index (CFI) and Root mean square error of approximation (RMSEA). Table 3 shows that the initial measurement model had less acceptable fit indices. To improve the model, items with poor (<0.4) squared multiple correlations (SMC), namely CET2, CET3,

Table 3. Measurement model fit indices						
Fit indices	Initial measurement model	Modified measurement model	Recommended values	Sources		
χ2/DF	3.032	2.171	≤ 3.000	Kline (1998)		
GFI	.873	.917	>0.900	Reisinger and Mavondo (2007)		
AGFI	.829	.910	>0.900	Reisinger and Mavondo (2007)		
NFI	.873	.920	>0.900	Reisinger and Mavondo (2007)		
TLI	.886	.933	>0.900	Reisinger and Mavondo (2007)		
CFI	.910	.948	>0.900	Reisinger and Mavondo (2007)		
RMSEA	.063	.047	<0.070	Hooper et al. (2008)		



Table 4. Items	, λ, SMCs, CRs a	nd CRα			
Constructs	Items	λ	SMC	CR	CRα
Consumer	CET1	0.758	0.574	-	0.912
ethnocentrism (CET)	CET4	0.692	0.479	16.276***	
(CEI)	CET5	0.754	0.569	16.082***	
	CET6	0.730	0.533	14.757***	
	CET7	0.753	0.567	15.937***	
	CET8	0.735	0.540	16.296***	
	CET9	0.639	0.409	13.711***	
	CET11	0.676	0.457	14.708***	
	CET12	0.680	0.463	13.955***	
	CET17	0.714	0.510	15.613***	
Consumer	CAI2	0.707	0.500	-	0.852
attitude towards	CAI3	0.704	0.495	13.642***	
imported	CAI4	0.718	0.515	13.850***	
grocery products (CAI)	CAI5	0.876	0.767	15.563***	
products (CAI)	CAI6	0.642	0.412	13.768***	
Consumer intention towards	CII1	0.793	0.599	-	0.897
	CII2	0.774	0.628	18.011***	
imported	CII3	0.792	0.628	18.334***	
grocery products (CII)	CII4	0.772	0.596	17.775***	
	CII5	0.794	0.630	17.280***	
	CII6	0.778	0.606	17.575***	
Actual purchase	API1	0.882	0.778	-	0.893
behaviour towards imported grocery products (API)	API2	0.842	0.708	23.282***	
	API4	0.850	0.723	23.581***	

CR is fixed; \*\*\* p < 0.001.

CET10, CET13, CET14, CET15, CET16, CAI1 and API3 were deleted (Bagozzi & Yi, 1988). The modified measurement model subsequently exhibited acceptable fit indices as illustrated in Table 3.

Kline (1998) posit that for a model to be accepted;  $\chi 2/DF$  should be less than 3, and GFI, AGFI, NFI, TLI and CFI should be close to 1 while RMSEA should be less than 0.07 (Hooper et al., 2008).

Table 5. Mean (M), standard deviation (SD), AVEs and SICs						
Construct	М	SD	CET	CAI	CII	API
CET	3.290	1.353	0.510			
CAI	3.282	1.289	0.118	0.538		
CII	2.999	1.317	0.244	0.343	0.593	
API	2.999	1.317	0.011	0.109	0.269	0.736

Diagonal elements in bold represent AVEs.



Table 4 presents standardised factor loadings ( $\lambda$ ), SMC, critical ratios (CRs) and composite reliabilities (CR $\alpha$ ) used to determine convergent validity. All SMCs were above the minimum cut-off point of 0.4 as set by Bagozzi and Yi (1988) while CR $\alpha$  for all the constructs surpassed the minimum cut-off point of 0.7 (Kim et al., 2013; Segars, 1997). Results presented in Table 4 indicate that all  $\lambda$  for the items were above the required minimum benchmark of 0.6 as proposed by Bagozzi and Yi (1988). CRs were satisfactorily large (CR>2) and significant at p < 0.001 (Reisinger & Mavondo, 2007).

To assess discriminant validity, average variance extracted (AVEs) were compared against squared inter-construct correlations (SICs). AVEs were greater than their corresponding SICs (Fornell & Larcker, 1981). Moreover, Table 5 shows that all AVEs for all the measured constructs were higher than the required minimum of 0.5 (Fornell & Larcker, 1981). Two conditions must be satisfied when assessing discriminant validity (Dadzie et al., 2012; Kim et al., 2013). Firstly, AVE for each latent construct should be greater than the corresponding SICs. Secondly, each AVE should be greater than 0.5. Therefore, the conditions for discriminant validity were achieved.

#### 7.2. Testing research hypotheses

H1a was tested using an Independent-Samples T-test. C. D. Pentz et al. (2014) posit that an independent sample t-test is used to assess the statistical significance of the difference between two sample means. Results of the test of differences between means indicate that there is a significant difference (p 0.01) in consumer ethnocentrism between men (M = 3.117, SD = 1.013) and women (M = 3.433, SD = 0.991) [t = -3.524; df = 481.859]. This implies that women are more consumer ethnocentric than their male counterparts. Thus, H1a was supported.

One-Way Analysis of Variance (ANOVA) was used to test H1b, H1c, and H1d. Results show that the mean scores for consumer ethnocentrism increased with age (19 years or below M = 2.881, SD = 0.775; 20-29 years M = 3.076, SD = 1.035; 30-39 years M = 3.294, SD = 0.994; 40-49 years M = 3.455, SD = 0.952; 50-59 years M = 3.749, SD = 1.002; 60 years and above M = 4.250, SD = 0.342; F = 5.785, p < 0.001, DF = 5). This shows that as consumers get old, they become more consumer ethnocentric as compared to their younger counterparts. Therefore, H1b was supported.

In terms of education, results show that the mean scores for consumer ethnocentrism decreased with consumers' level of education (primary education M = 3.781, SD = 1.122; secondary education M = 3.573, SD = 0.902; tertiary education M = 3.176, SD = 1.019; F = 9.212, p < 0.001, DF =2). This implies that as people become more educated; the less consumer ethnocentric they become. Therefore, H1c was supported.

Results show that there were no significant differences in the mean scores of consumer ethnocentrism due to income (RTGS \$499 or below M = 3.241, SD = 0.937; RTGS \$500-RTGS \$999 M = 3.366, SD = 0.956; RTGS \$1000-RTGS\$1499 M = 3.394, SD = 1.042; RTGS \$1500-RTGS\$1999 M = 3.144, SD = 1.055; RTGS\$2000 and above M = 2.986, SD = 1.207; F = 1.947, p = 0.101, DF = 4). Therefore, H1d was not supported.

Table 6. Results of hypotheses test							
Hypothesis	Path	Standardised estimate	Critical Ratio	Supported (Yes/ No)			
H2	CET→CAI	343	-6.462***	Yes			
H3	CAI→CII	.499	9.443***	Yes			
H4	CET→CII	325	-6.894***	Yes			
H5	CII→API	.501	10.015***	Yes			

<sup>\*\*\*</sup> p < 0.001.



H2, H3, H4 and H5 were tested using structural equation modelling in AMOS. Maximum Likelihood Estimation was used. The structural model displayed acceptable fit ( $\chi$ 2/DF = 2.063; GF =0.916; AGFI =0.921; NFI =0.933; TLI =0.932; CFI =0.949; RMSEA =0.046). Results presented in Table 6 show that consumer ethnocentrism has a negative effect on consumer attitude towards imported grocery products; consumer attitude has a positive effect on consumer intention towards imported grocery products, and consumer intention has a positive effect on actual purchase behaviour towards imported grocery products. Therefore, H2, H3, H4 and H5 were supported.

#### 8. Discussion

The study sought to determine the effect of consumer demographics (gender, age, education and income) on consumer ethnocentrism; to establish the effect of consumer ethnocentrism on consumer attitude towards imported grocery products; to determine the effect of consumer attitude on consumer intention to buy imported grocery products; to determine the effect of consumer ethnocentrism on consumer intention towards imported grocery products; and to determine the effect of consumer intention on actual purchase behaviour towards imported grocery products. The study found that consumer ethnocentrism is higher in women than male consumers, younger consumers are less ethnocentric as compared to older consumers and higher educated consumers tend to be less ethnocentric than the less educated consumers. However, the findings show that consumers' income does not have a significant influence on the level of consumer ethnocentrism. The study also established that consumer ethnocentrism has a negative effect on consumer attitude towards imported grocery products, consumer attitude has a positive effect on consumer intention towards imported grocery products, consumer ethnocentrism has a negative effect on consumer intention towards imported grocery products and consumer intention has a positive effect on actual purchase behaviour towards imported grocery products. By and large, the findings suggest that consumer ethnocentrism has a negative effect on the acceptance of imported grocery products. This is consistent with Casado-Aranda et al. (2020) who indicated that ethnocentric consumers tend to prefer domestic to foreign products.

In terms of demographic variables considered; gender, age and education were found to significantly influence consumer ethnocentrism. This is consistent with previous studies (Bruning, 1997; C. D. Pentz et al., 2014; Sharma et al., 1995; Supphellen & Rittenburg, 2001). However, the study established that consumers' income does not have a significant influence on the level of consumer ethnocentrism. This contradicts the general understanding in literature which suggests that as consumers' income level increases, the less ethnocentric they become (Bandara & Miloslava, 2012; John & Brady, 2011a; Shankarmahesh, 2006; Vida & Damjan, 2001). It is probable that consumers in Zimbabwe, a developing country, might not have much choice on the foreignness or localness of grocery products given their low incomes. This finding supports the views of Jain and Jain (2013) who found that income does not influence consumer ethnocentrism in India.

The findings of this study have implications for theory, practice and future research.

#### 9. Implications

#### 9.1. Theoretical implications

Various studies have been conducted on consumer ethnocentrism both in developed and developing countries. However, there is a dearth of studies that have examined the effect of consumer ethnocentrism on the acceptance of imported grocery products in SADC countries like Zimbabwe. This study was, therefore, conducted to close this knowledge gap and contribute to the extant literature. The findings suggest that consumer ethnocentrism has a negative effect on the acceptance of imported grocery products. This implies that, given an option, ethnocentric consumers will not buy imported grocery products. Instead, they will buy locally made grocery products. This substantiates the theoretical underpinning that ethnocentric consumers tend to prefer domestic to foreign grocery products (Casado-Aranda et al., 2020; Jeger et al., 2014; Ondang, 2015; Teng & Wang, 2015; Wee et al., 2014). Similarly, the study shows that the effect of consumer ethnocentrism on consumer attitude, purchase



intention and actual purchase behaviour seems to be consistent across product categories and countries. Considering prior research on consumer ethnocentrism in Zimbabwe (Makanyeza & Chikazhe, 2017; Makanyeza & du Toit,), the findings suggest that consumer ethnocentrism and its influence on consumer behaviour is relatively stable in the Zimbabwean environment.

#### 9.2. Practical implications

The need to get an understanding of the effect of consumer ethnocentrism on the acceptance of imported grocery products was the motivating force behind this study. A thorough comprehension of studies of this nature is imperative to marketers as it helps them in crafting appropriate marketing strategies. One major takeaway from this study is the notion that consumer ethnocentrism and its influence on consumer behaviour is relatively stable in the Zimbabwean environment. This brings some degree of predictability when it comes to designing marketing strategies that address consumer ethnocentrism.

Gender, age and education were found to significantly influence consumer ethnocentrism. As such, marketers are advised to consider these demographic variables when designing marketing programmes. Marketers can segment their imported grocery product markets based on these demographic factors.

The findings established a negative effect of consumer ethnocentrism on the acceptance of imported grocery products. As such, marketers intending to enter the Zimbabwean grocery products should seriously consider possible ways of dealing with the acceptability of foreign grocery products. One such strategy is to consider collaborating with local Zimbabwean suppliers instead of going it alone so that the imported grocery products can be viewed as a part of the local products. Local grocery producers can also take advantage and emphasise localness when marketing their domestically produced grocery products.

#### 9.3. Limitations and implications on future research

The study was confined to Harare, the capital city of Zimbabwe. This is likely to raise generalisability issues. It is, therefore, recommended that future research be conducted in other cities in Zimbabwe and other emerging economies to improve the generalisation of the findings. Further research can be done for specific grocery items to compare and contrast with the general grocery findings.

#### **Funding**

The authors received no direct funding for this research.

#### Author details

Charity Muchandiona<sup>1</sup>

E-mail: chariemucha@gmail.com

Nicholas Z. Kakava<sup>1</sup> Charles Makanyeza<sup>2</sup>

E-mail: cmakanyeza@yahoo.co.uk;cmakanyeza@unam.na E-mail: nuradli@usim.edu.my

ORCID ID: http://orcid.org/0000-0003-1020-7665

- Department of Consumer Sciences, Chinhoyi University of Technology, Chinhoyi, Zimbabwe.
- <sup>2</sup> Namibia Business School, University of Namibia, Windhoek, Namibia.

#### **Cover Image**

Source: Author.

#### Disclosure

The authors declare that they do not have any relevant financial or non-financial competing interests arising from this study.

#### Citation information

Cite this article as: The effect of consumer ethnocentrism on the acceptance of imported grocery products in Harare, Zimbabwe, Charity Muchandiona, Nicholas Z. Kakava & Charles Makanyeza, Cogent Business & Management (2021), 8: 1963167.

#### References

African Development Bank Group. (2018). Building a New Zimbabwe: Targeted Policies for Growth and Job Creation. Zimbabwe Economic Report, 12 November 2018. https://www.afdb.org/en/documents/document/zimbabwe-economic-report-building-a-new-zimbabwe-targeted-policies-for-growth-and-job-crea tion-106282

Agarwal, K. (2020). Influence of Demographic Variables on Consumer Ethnocentrism: Case of Rajasthan, India. *Journal of Marketing and Consumer Research*, 55, 55–01. https://doi.org/10.7176/JMCR

Ajzen, I. (1985). From Intentions to Actions: A Theory of Planned Behavior. In J. Kuhl, & J. Beckmann (Eds). Action control: From cognition to Behavior,pp. 11–39. Springer. https://doi.org/10.1007/978-3-642-69746-3 2

Akbarov, S. (2021). Consumer ethnocentrism and purchasing behavior: Moderating effect of demographics. *Journal of Islamic Marketing*. Volume and Issue ahed of print. https://doi.org/10.1108/JIMA-02-2020-0047

Akroush, M. N., & Al-Debei, M. M. (2015). An Integrated Model of Factors Affecting Consumer Attitudes towards Online Shopping. *Business Process* 



- Management Journal, 21(6), 1353-1376. https://doi.org/10.1108/BPMJ-02-2015-0022
- Aprile, M. C., Caputo, V., & Nayga, R. M. (2016). Consumers' Preferences and Attitudes Toward Local Food Products. Journal of Food Products Marketing, 22(1), 19–42. https://doi.org/10.1080/10454446.2014. 949990
- Ardekani, Z. F., Akbari, M., Pino, G., Zúniga, M. A., & Azadi, H. (2020). Consumers' willingness to adopt genetically modified foods. *British Food Journal*, 123 (3), 1042-1059. https://doi.org/10.1108/BFJ-04-2019-0260
- Bagozzi, R. P., & Yi, Y. (1988). On the Evaluation of Structural Equation Models. *Journal of the Academy* of Marketing Science, 16(1), 74–94. https://doi.org/10. 1007/BF02723327
- Balabanis, G., Diamantopoulos, A., Mueller, R. D., & Melewar, T. C. (2001). The Impact of Nationalism, Patriotism and Internationalism on Consumer Ethnocentric Tendencies. *Journal of International Business Studies*, 32(1), 157–175. https://doi.org/10.1057/palgrave.jibs.8490943
- Balabanis, G., & Siamagka, N. T. (2017). Inconsistencies in the Behavioural Effects of Consumer Ethnocentrism. International Marketing Review, 34(2), 166–182. https://doi.org/10.1108/IMR-03-2015-0057
- Balasubramanian, S. K., & Kamakura, W. A. (1989).

  Measuring Consumer Attitudes toward the
  Marketplace with Tailored Interviews. *Journal of*Marketing Research, 26(3), 311. https://doi.org/10.
  1177/002224378902600305
- Bandara, W. W. M. C., & Miloslava, C. (2012). Consumer Ethnocentrism and Attitudes Towards Foreign Beer Brands: With Evidence from Zlin Region in the Czech Republic. *Journal of Competitiveness*, 4(2), 3–19. https://doi.org/10.7441/joc.2012.02.01
- Bizumic, B. (2019). Effects of the dimensions of ethnocentrism on consumer ethnocentrism: An examination of multiple mediators. *International Marketing Review*, 361, 748–770. https://doi.org/10.1108/IMR-04-2018-0147
- Bruning, E. R. (1997). Country of Origin, National Loyalty and Product Choice: The Case of International Air Travel. *International Marketing Review*, 14(1), 59–74. https://doi.org/10.1108/02651339710159215
- Buchanan, J., Summerville, A., Lehmann, J., & Reb, J. (2016). The Regret Elements Scale: Distinguishing the Affective and Cognitive Components of Regret. Judgment and Decision Making, 11(3), 275–286. http://journal.sjdm.org/15/15901/jdm15901.html
- Burton, S., Lichtenstein, D. R., Netemeyer, R. G., & Garretson, J. A. (1998). A Scale for Measuring Attitude toward Private Label Products and an Examination of Its Psychological and Behavioral Correlates. *Journal of the Academy of Marketing Science*, 26(4), 293–306. https://doi.org/10.1177/0092070398264003
- Caruana, A. (1996). The Effects of Dogmatism and Social Class Variables on Consumer Ethnocentrism in Malta. Marketing Intelligence & Planning, 14(4), 39–44. https://doi.org/10.1108/02634509610121569
- Casado-Aranda, L. A., Sánchez-Fernández, J., Ibáñez-Zapata, J. Á., & Liébana-Cabanillas, F. J. (2020). How consumer ethnocentrism modulates neural processing of domestic and foreign products:

  A neuroimaging study. *Journal of Retailing and Consumer Services*, 53(March 2020), 101961. https://doi.org/10.1016/j.jretconser.2019.101961
- Dadzie, C. A., Winston, E. M., & Dadzie, K. Q. (2012). Organizational Culture, Competitive Strategy, and Performance in Ghana. *Journal of African Business*, 13

- (3), 172–182. https://doi.org/10.1080/15228916. 2012.727737
- Das, M., & Mukherjee, D. (2019). Cosmopolitanism, Materialism, Consumer Ethnocentrism and Consumer Behaviour: Evidence from Aboriginal Tripuri Tribe of India. *IIM Kozhikode Society & Management Review*, 8 (2), 104–119. https://doi.org/10.1177/ 2277975218809207
- Das, M., & Saha, V. (2017). A Study on Consumer Ethnocentrism and Social Comparison in Rural India: Implications for Marketing Strategy. South Asian Journal of Management, 24(1), 141–164.
- Das Nair, R. (2018). The Internationalisation of Supermarkets and the Nature of Competitive Rivalry in Retailing in Southern Africa 1. *Development* Southern Africa, 35(3), 315–333. https://doi.org/10. 1080/0376835X.2017.1390440
- De Nisco, A., Mainolfi, G., Marino, V., & Napolitano, M. R. (2016). Effect of Economic Animosity on Consumer Ethnocentrism and Product-Country Images. A Binational Study on the Perception of Germany during the Euro Crisis. European Management Journal, 34(1), 59–68. https://doi.org/10.1016/j.emj. 2015.09.003
- De Ruyter, K., Van Birgelen, M., & Wetzels, M. (1998). Consumer Ethnocentrism in International Service Marketing. *International Business Review*, 7(2), 185–202. https://doi.org/10.1016/S0969-5931(98) 00005-5
- Follows, S. B., & Jobber, D. (2000). Environmentally Responsible Purchase Behaviour. European Journal of Marketing, 34(5), 723–746. https://psycnet.apa.org/ record/2001-11189-006
- Fornell, C., & Larcker, D. F. (1981). Evaluating Structural Equation Models with Unobservable Variables and Measurement Error. *Journal of Marketing Research*, 18(1), 39. https://doi.org/10.1177/ 002224378101800104
- Hall, E. E., & Sevim, N. (2015). Role of Demographics and Generations on Consumer Ethnocentrism of Turkish Immigrants in Germany. *International Journal of Business and Social Research*, 65–78. https://doi.org/ 10.18533/ijbsr.v5i9.843
- Hamelin, N., Ellouzi, M., & Canterbury, A. (2011).

  Consumer Ethnocentrism and Country-of-Origin

  Effects in the Moroccan Market. *Journal of Global*Marketing, 24(3), 228–244. https://doi.org/10.1080/08911762.2011.592459
- Han, M., & Terpstra, V. (1988). Country-of-Origin Effects for Uni-National and Bi-National Products. Journal of International Business Studies, 19(2), 235–255. https://doi.org/10.1057/palgrave.jibs.8490379
- Hooper, D., Coughlan, J., & Mullen, M. R. (2008). Structural Equation Modelling: Guidelines for Determining Model Fit. Electronic Journal of Business Research Methods, 6 (1), 53–60. https://doi.org/10.21427/D79B73
- Hosein, N. Z. (2015). Measuring the Purchase Intention of Visitors to the Auto Show. *Journal of Management* and Marketing Research, 9(1), 1–17. https://doi.org/ 10.1.1.649.6330
- Hung, Y., de Kok, T. M., & Verbeke, W. (2016). Consumer Attitude and Purchase Intention towards Processed Meat Products with Natural Compounds and a Reduced Level of Nitrite. Meat Science, 121(2016), 119–126. https://doi.org/10.1016/j.meatsci.2016.06. 002
- Ismail, S., & Mokhtar, S. S. M. (2017). Linking Attitude to Actual Purchase of Herbal Product in Malaysia: The Moderating Role of Perceived Risk. *Journal of Asian Business Strategy*, 6(2), 22–30. https://doi.org/doi.org/ 10.18488/journal.1006/2016.6.2/1006.2.22.30



- Jain, S. K., & Jain, R. (2013). Consumer Ethnocentrism and Its Antecedents: An Exploratory Study of Consumers in India. Asian Journal of Business Research, 3(1), 1. https://doi.org/10.14707/ajbr.130001
- Javalgi, R. G., Khare, V. P., Gross, A. C., & Scherer, R. F. (2005). An Application of the Consumer Ethnocentrism Model to French Consumers.

  International Business Review, 14(3), 325–344. https://doi.org/10.1016/j.ibusrev.2004.12.006
- Jeger, M., Ham, M., & Leko, V. 2014. "Attitudes Toward Green Food Purchase Among Students: Evidence From Eastern Croatia. Economy of Eastern Croatia Yesterday, Today, Tommorow, 3(2014), 354–363. https://econpapers.repec.org/article/osieecytt/v\_3a3\_ 3ay\_3a2014\_3ap\_3a354-363.htm
- John, A. V., & Brady, M. P. (2011a). Consumer Ethnocentrism and Attitudes toward South African Consumables in Mozambique. African Journal of Economic and Management Studies. 2(1), 72–93. https://doi.org/10.1108/20400701111110786
- John, A. V., & Brady, M. P. (2011b). Exploration of the dimensionality of the consumer ethnocentric tendencies scale in Mozambique. *Journal of African Business*, 12(1), 114–132. https://doi.org/10.1080/ 15228916.2011.555275
- Karoui, S., & Khemakhem, R. (2019). Consumer Ethnocentrism in Developing Countries. European Research on Management and Business Economics, 25(2), 63–71. https://doi.org/10.1016/j.iedeen.2019. 04.002
- Karunaratne, L. G. A. S., & Wanninayake, W. M. C. B. (2019). Consumer Ethnocentrism and Its Influence on Impulsive Buying Behaviour in Sri Lankan Milk Powder Market: The Moderation Effect by the Consumer Impulsiveness Traits. Kelaniya Journal of Management, 7(2), 1. https://doi.org/10.4038/kjm. v7i2.7574
- Kim, Y. H., Kim, D. J., & Wachter, K. (2013). A Study of Mobile User Engagement (MoEN): Engagement Motivations, Perceived Value, Satisfaction, and Continued Engagement Intention. *Decision Support* Systems, 56(1), 361–370. https://doi.org/10.1016/j. dss.2013.07.002
- Klein, J. G., & Ettensoe, R. (1999). Consumer Animosity and Consumer Ethnocentrism: An Analysis of Unique Antecedents. Journal of International Consumer Marketing, 11(4), 5–24. https://doi.org/10.1300/ J046v11n04
- Klein, J. G., Ettenson, R., & Morris, M. D. (1998). The Animosity Model of Foreign Product Purchase: An Empirical Test in the People's Republic of China. Journal of Marketing, 62(1), 89–100. https://doi.org/ 10.2307/1251805
- Kline, R. B. (1998). Software Review: Software Programs for Structural Equation Modeling: Amos, EQS, and LISREL. Journal of Psychoeducational Assessment, 16 (4), 343–364. https://doi.org/10.1177/ 073428299801600407
- Kwok, S. Y., Jusoh, A., & Khalifah, Z. (2016). The Influence of Service Quality on Satisfaction: Does Gender Really Matter? *Intangible Capital*, 12(2), 444–461. https:// doi.org/10.3926/ic.673
- Ladero, M. M.G, Casquet, C.G., & Singh, J. (2015).
  Understanding factors influencing consumer attitudes toward cause-related marketing. *International Journal of Nonprofit and Voluntary Sector Marketing*, 20(1), 52–70. https://doi.org/10.1002/nvsm.1517
- Lopez, J., & Zunjur, A. (2016). A Study of Consumer Ethnocentrism in the Pimpri-Chinchwad Region, Pune. Journal of Business and Management, 18(2), 72–78.

- Maison, D., & Maliszewski, N. (2016). 'Worse but Ours,' or 'Better but Theirs?' The Role of Implicit Consumer Ethnocentrism (ICE) in Product Preference. Frontiers in Psychology, 7(NOV), 1–16. https://doi.org/10.3389/fpsyg.2016.01830
- Makanyeza, C. (2014). Measuring Consumer Attitude towards Imported Poultry Meat Products in a Developing Market: An Assessment of Reliability, Validity and Dimensionality of the Tri-Component Attitude Model. Mediterranean Journal of Social Sciences, 5(20), 874–881 https://doi.org/10.5901/ mjss.2014.v5n20p874
- Makanyeza, C., & Chikazhe, L. (2017). Mediators of the Relationship between Service Quality and Customer Loyalty: Evidence from the Banking Sector in Zimbabwe. *International Journal of Bank Marketing*, 35(3), 540–556. https://doi.org/10.1108/IJBM-11-2016-0164
- Makanyeza, C., & du Toit, F. (2016). Factors Influencing Consumers' Choice of Imported Poultry Meat Products in a Developing Market: Lessons from Zimbabwe. *Agrekon*, 55(3), 191–215. https://doi.org/ 10.1080/03031853.2016.1203800
- Makanyeza, C., & du Toit, F. (2017). Consumer Ethnocentrism in Developing Countries: Application of a Model in Zimbabwe. *Acta Commercii*, 17(1), 1–9. https://doi.org/10.4102/ac.v17i1.481
- Makanyeza, C., Svotwa, T. D., & Jaiyeoba, O. (2021). The effect of consumer rights awareness on attitude and purchase intention in the hotel industry: Moderating role of demographic characteristics. Cogent Business & Management, 8(1), 1898301. https://doi.org/10. 1080/23311975.2021.1898301
- Makaye, P., & Mapuva, J. (2017). Exploring Zimbabwe's Enduring Economic Challenges and Interventionist Strategies: Showcasing the Zimbabwe Agenda For Sustainable Socio-Economic Transformation (ZimAsset). Africanus: Journal of Development Studies, 47(1), 1–16. https://doi.org/10.25159/0304-615X/1249
- Matić, M. (2013). The Impact of Demographic and Socio-Pdychological Factors on Consumers Ethnocentric Tendencies in Croatia. Ekonomska Istraživanja-Economic Reserach, 26(3), 1–14. https://doi.org/10.1080/1331677X.2013.11517618
- Mlambo, A. S. (2017). From an Industrial Powerhouse to a Nation of Vendors: Over Two Decades of Economic Decline and Deindustrialization in Zimbabwe 1990– 2015. Journal of Developing Societies, 33(1), 99–125. https://doi.org/10.1177/0169796X17694518
- Morwitz, V. G., & Schmittlein, D. (1992). Using Segmentation to Improve Sales Forecasts Based on Purchase Intent: Which 'Intenders' Actually Buy? Using Segmentation to Improve Sales Forecasts. Source Journal of Marketing Research, 29(4), 391–405. https://doi.org/10.2307/3172706
- Ndlovu, N., Mafumbate, J., Mafuka, A., & Brena, M. (2017).
  The Impact of the 'Buy Zimbabwe' Campaign on
  Performance of Zimbabwean Companies in the Retail
  Sector. Journal of Economics and Behavioral Studies,
  8(6), 227–236. https://doi.org/10.22610/jebs.v8i6(J).
  1496
- Nguyen, T. D., Nguyen, T. T., & Barrett, N. J. (2008). Consumer Ethnocentrism, Cultural Sensitivity, and Intention to Purchase Local Products—Evidence from Vietnam. Journal of Consumer Behaviour: An International Research Review, 7(1), 88–100. https:// doi.org/10.1002/cb.238
- Nguyen, T. T. L. (2017). Consumer Ethnocentrism, Country of Origin, Product Evaluation and Purchase Intention for Foreign Apparel Brands: The Study of Vietnam.



- Bachelor's Thesis. School of Business, Aalto University.
- Nickanor, N., Kazembe, L. N., Crush, J., & Wagner, J. (2020). Revisiting the African supermarket revolution: The case of Windhoek, Namibia. *Development Southern Africa*, 38(2), 230–247. https://doi.org/10. 1080/0376835X.2020.1819774
- Ningsih, A., Syarifuddin, A., & Lelana, R. P. (2019). The Effect Ethnocentrism, Product Knowledge, Social Influence on Purchase Intention Through Attitude in Samarinda, Indonesia. In First International Conference on Materials Engineering and Management-Management Section. Advances in Economics, Business and Management Research, 75 (ICMEMm 2018), 42–45. https://doi.org/10.2991/ icmemm-18.2019.9
- Ondang, J. P. (2015). Influence of Perceived Value and Attitude Toward Consumer Purchase Intention To Billy Coffe House Customer at Mega Smart Area Manado. *Jurnal Berkala Ilmiah Efisiensi*, 15(5), 800–807. https://ejournal.unsrat.ac.id/index.php/jbie/article/view/10475/10061
- Pentz, C., Terblanche, N., & Boshoff, C. (2017).

  Antecedents and Consequences of Consumer
  Ethnocentrism: Evidence from South Africa.

  International Journal of Contemporary Hospitality
  Management, 12(2), 199–218. https://doi.org/http://dx.doi.org/10.1108/MRR-09-2015-0216
- Pentz, C. D., Terblanche, N. S., & Boshoff, C. (2014).

  Demographics and Consumer Ethnocentrism in
  a Developing Context: A South African Study. South
  African Journal of Economic and Management
  Sciences, 17(4), 412–426. https://doi.org/10.4102/sajems.v17i4.570
- Quevedo-Silva, F., Freire, O., Lima-Filho, D. D. O., Brandão, M. M., Isabella, G., Moreira, L. B., & Verneau And Professor Christopher J. Griffith, F. (2016). Intentions to Purchase Food through the Internet: Developing and Testing a Model. *British Food Journal*, 118(3), 572–587. https://doi.org/10.1108/BFJ-09-2015-0305
- Ramsaran-Fowdar, R. R. (2010). Are Males and Elderly People More Consumer Ethnocentric? World Journal of Management, 2(1), 117–129. http://www.wjmpa pers.com/static/documents/March/2010/9.Rosh.pdf
- Rana, J., & Paul, J. (2017). Consumer Behavior and Purchase Intention for Organic Food: A Review and Research Agenda. *Journal of Retailing and Consumer Services*, 38(May), 157–165. https://doi.org/10.1016/j. iretconser.2017.06.004
- Reisinger, Y., & Mavondo, F. (2007). Structural equation modeling: Critical issues and new developments.

  Journal of Travel & Tourism Marketing, 21(4), 41–71. https://doi.org/10.1300/J073v21n04 05
- Salem, M. Z. Y. (2016). Factors Affecting Consumer Attitudes, Intentions and Behaviors toward SMS Advertising in Palestine. *Indian Journal of Science and Technology*, 9(4), 4. https://doi.org/10.17485/ijst/2016/v9i4/80216
- Schiffman, L. G., Kanuk, L. L., Kumar, S. R., & Wisenblit, J. (2014). Consumer Behaviour (11th ed.). Pearson Education Limited.
- Segars, A. H. (1997). Assessing the Unidimensionality of Measurement: A Paradigm and Illustration within the Context of Information Systems Research. Omega, 25(1), 107–121. https://doi.org/10.1016/S0305-0483(96)00051-5
- Seitz, C. C., & Roosen, J. (2015). Does Consumer Ethnocentrism Influence Product Knowledge? Food Quality and Preference, 43(2015), 113–121. https:// doi.org/10.1016/j.foodqual.2015.03.002

- Shankarmahesh, M. N. (2006). Consumer Ethnocentrism: An Integrative Review of Its Antecedents and Consequences. *International Marketing Review*, 23(2), 146–172. https://doi.org/10.1108/ 02651330610660065
- Sharma, P. (2015). Consumer Ethnocentrism:
  Reconceptualization and Cross-Cultural Validation.

  Journal of International Business Studies, 46(3),
  381–389. https://doi.org/10.1057/jibs.2014.42
- Sharma, S., Shimp, T. A., & Shin, J. (1995). Consumer ethnocentrism: A test of antecedents and moderators. *Journal of the Academy of Marketing Science*, 23(1), 26–37. https://doi.org/10.1007/BF02894609
- Shimp, T. A., & Sharma, S. (1987). Consumer Ethnocentrism: Construction and Validation of the CETSCALE. *Journal of Marketing Research*, 24(3), 280. https://doi.org/10.1177/002224378702400304
- Supphellen, M., & Rittenburg, T. L. (2001). Consumer Ethnocentrism When Foreign Products Are Better. Psychology & Marketing, 18 (9), 907–927. September 2001. https://doi.org/10.1002/mar.1035
- Tabassi, S. (2012). The Role of Animosity, Religiosity and Ethnocentrism on Consumer Purchase Intention: A Study in Malaysia toward European Brands. African Journal of Business Management, 6(23), 6890–6902. https://doi.org/10.5897/ajbm11.2867
- Teng, -C.-C., & Wang, Y.-M. (2015). Decisional Factors Driving Organic Food Consumption. *British Food Journal*, 117(3), 1066–1081. https://doi.org/10.1108/ BFJ-12-2013-0361
- Theobald, S., . R., Morgan, K., Hawkins, S., Ssali, A. G., & Molyneux, S. (2017). The Importance of Gender Analysis in Research for Health Systems Strengthening. *Health Policy and Planning*, 32(2017), v1-3. https://doi.org/10.1093/heapol/czx163
- Tsang, M. M., Ho, S., & Liang, T. (2011). Consumer Attitudes toward Mobile Advertising: An Empirical Study. *International Journal of Electronic Commerce*, 8(3), 65–78. https://doi.org/10.1080/10864415.2004. 11044301
- Vadhanavisala, O. (2015). Ethnocentrism and its influence on intention to purchase domestic products: a study on thai consumers in the central business district. Social & Clinical Psychology, 7(2), 264–269. http:// www.aujm.au.edu/index.php/AUJM/article/view/176
- Vermeir, I., & Verbeke, W. (2006). Sustainable Food Consumption: Exploring the Consumer "Attitude – Behavioral Intention" Gap. Journal of Agricultural and Environmental Ethics, 19(2), 169–194. https://doi.org/ 10.1007/s10806-005-5485-3
- Vida, I., & Damjan, J. (2001). The Role of Consumer Characteristics and Attitudes in Purchase Behavior of Domestic versus Foreign Made Products: The Case of Slovenia. *Journal of East-West Business*, 6(3), 111–133. https://doi.org/10.1300/J097v06n03\_06
- Vida, I., & Fairhurst, A. (1999a). Factors Underlying the Phenomenon of Consumer Ethnocentricity: Evidence from Four Central European Countries. *International Journal of Phytoremediation*, 21(1), 321–337. https:// doi.org/10.1080/095939699342444
- Vuong, B. N., & Giao, H. N.K. (2020). The impact of perceived brand globalness on consumers' purchase intention and the moderating role of consumer ethnocentrism: An evidence from Vietnam. Journal of International Consumer Marketing, 32(1), 47–68. https://doi.org/10.1080/08961530.2019.1619115
- Wee, C. S., Ariff, M. S. B., Zakuan, N., & Tajudin, M. N. (2014). Key factors affecting consumer purchase intention a study of safe vegetable in Ho Chi Minh City, Vietnam. Review of Integrative Business and



Economics Research, 3(2), 378–397. http://buscompress.com/journal-home.html

Zeren, D., Kara, A., & Arango Gil, A. (2020). Consumer ethnocentrism and willingness to buy foreign products in emerging markets: Evidence from Turkey and Colombia. Latin American Business Review, 21 (2), 145–172. https://doi.org/10.1080/10978526. 2019.1697186

Zhang, B., Zhang, Y., & Zhou, P. (2021). Consumer attitude towards sustainability of fast fashion products in the UK. Sustainability, 13(4), 1646. https://doi.org/10.3390/ su13041646



© 2021 The Author(s). This open access article is distributed under a Creative Commons Attribution (CC-BY) 4.0 license.

You are free to:

Share — copy and redistribute the material in any medium or format.

Adapt — remix, transform, and build upon the material for any purpose, even commercially.

The licensor cannot revoke these freedoms as long as you follow the license terms.

Under the following terms:



Attribution — You must give appropriate credit, provide a link to the license, and indicate if changes were made. You may do so in any reasonable manner, but not in any way that suggests the licensor endorses you or your use. No additional restrictions

You may not apply legal terms or technological measures that legally restrict others from doing anything the license permits.

### Cogent Business & Management (ISSN: 2331-1975) is published by Cogent OA, part of Taylor & Francis Group. Publishing with Cogent OA ensures:

- Immediate, universal access to your article on publication
- · High visibility and discoverability via the Cogent OA website as well as Taylor & Francis Online
- Download and citation statistics for your article
- · Rapid online publication
- · Input from, and dialog with, expert editors and editorial boards
- · Retention of full copyright of your article
- Guaranteed legacy preservation of your article
- Discounts and waivers for authors in developing regions

#### Submit your manuscript to a Cogent OA journal at www.CogentOA.com

