ECONSTOR

Make Your Publications Visible.

A Service of

ZBU

Leibniz-Informationszentrum Wirtschaft Leibniz Information Centre for Economics

Fornwagner, Helena; Hauser, Oliver P.

Working Paper Climate action for (my) children

Working Papers in Economics and Statistics, No. 2020-23

Provided in Cooperation with: Institute of Public Finance, University of Innsbruck

Suggested Citation: Fornwagner, Helena; Hauser, Oliver P. (2020) : Climate action for (my) children, Working Papers in Economics and Statistics, No. 2020-23, University of Innsbruck, Research Platform Empirical and Experimental Economics (eeecon), Innsbruck

This Version is available at: https://hdl.handle.net/10419/238247

Standard-Nutzungsbedingungen:

Die Dokumente auf EconStor dürfen zu eigenen wissenschaftlichen Zwecken und zum Privatgebrauch gespeichert und kopiert werden.

Sie dürfen die Dokumente nicht für öffentliche oder kommerzielle Zwecke vervielfältigen, öffentlich ausstellen, öffentlich zugänglich machen, vertreiben oder anderweitig nutzen.

Sofern die Verfasser die Dokumente unter Open-Content-Lizenzen (insbesondere CC-Lizenzen) zur Verfügung gestellt haben sollten, gelten abweichend von diesen Nutzungsbedingungen die in der dort genannten Lizenz gewährten Nutzungsrechte.

Terms of use:

Documents in EconStor may be saved and copied for your personal and scholarly purposes.

You are not to copy documents for public or commercial purposes, to exhibit the documents publicly, to make them publicly available on the internet. or to distribute or otherwise use the documents in public.

If the documents have been made available under an Open Content Licence (especially Creative Commons Licences), you may exercise further usage rights as specified in the indicated licence.



WWW.ECONSTOR.EU



Research Platform Empirical and Experimental Economics



Climate action for (my) children

Helena Fornwagner, Oliver P. Hauser

Working Papers in Economics and Statistics

2020-23



University of Innsbruck https://www.uibk.ac.at/eeecon/

University of Innsbruck Working Papers in Economics and Statistics

The series is jointly edited and published by

- Department of Banking and Finance
- Department of Economics
- Department of Public Finance
- Department of Statistics

Contact address of the editor: research platform "Empirical and Experimental Economics" University of Innsbruck Universitaetsstrasse 15 A-6020 Innsbruck Austria Tel: + 43 512 507 71022 Fax: + 43 512 507 2970 E-mail: eeecon@uibk.ac.at

The most recent version of all working papers can be downloaded at https://www.uibk.ac.at/eeecon/wopec/

For a list of recent papers see the backpages of this paper.

1	Climate action for (my) children		
2			
	Helena Fornwagner	Oliver P. Hauser*	
	(University of Regensburg)	(University of Exeter)	
3			
4	This version:	<u>23 October 2020</u>	
5			
6	Al	ostract	
7	Sustaining large-scale public goods, such	as the environment, requires individuals	
8	to take action; however, motivating volu	ntary climate action (VCA) is difficult	
9	because decision-makers today do not st	and to benefit from their investments.	
10	Here, we propose that parents invest mor	e in VCA if their link to future genera-	
11	tions—through their offspring—is made s	alient. In a novel lab-in-the-field exper-	
12	iment, we vary whether parents are observ	ved during a VCA decision (i.e., invest-	
13	ing in planting real-world trees) by their	own child. In addition to a no-observer	
14	control, we run additional control conditi	ons with an unrelated adult or an unre-	
15	lated child observing the parent decision-	naker. As predicted, VCA varies across	
16	conditions, with larger treatment effects	occurring when a parent's own child is	
17	the observer. In subgroup analyses, large	er treatment effects occur among more	
18	educated parents. As a result of this study	y, VCA across conditions led to 14,000	
19	trees being planted, offsetting approxim	ately 8% of participants' annual CO2	
20	emissions for around four generations.		
21			
22	JEL-Classification: C99, Q51, Q54, I	H49, D19	
23 24 25		, intergenerational cooperation, parents, lab-in-the-field experiment	
25 26 27	*Corresponding author: Correspondence addressed to Oliver Hauser (email: o.hau		

28 1. Introduction

29 Individual actions—referred to as voluntary climate action (VCA; see, e.g., 30 Goeschl et al. 2020)—are needed to reduce the harmful effects of climate change. 31 VCA takes different forms on an individual level; however, one key unifying as-32 pect of VCAs is that they necessitate incurring a cost to the individual to provide 33 a benefit to the environment, a general public good that is largely consumed in the 34 future (Fischer et al. 2004; Diederich and Goeschl 2014; Hauser et al. 2014). Ex-35 amples of VCAs include investing in energy saving technology (e.g., solar pan-36 els), switching to CO2 friendly purchasing habits (e.g., buying less red meat), or 37 even engaging in small, everyday behaviors, such as spending less time in the 38 shower (Wynes and Nicholas 2017). In our study, we are interested in VCA that 39 has a long-lasting positive effect on the environment: we focus on CO2 offsetting, 40 using a foresting program which plants climate-efficient trees, as such programs 41 have become increasingly widespread and available as means for individuals to 42 help reduce their "carbon footprint" (Kollmuss et al. 2010).

While past research has examined contextual changes ("nudges") to motivate VCAs (Thaler and Sunstein 2008; Hauser et al. 2018)¹, we propose a novel
perspective on how to solve VCA dilemmas by leveraging the intergenerational

¹Bruns et al. (2018) implement a default option to nudge experimental subjects in the lab to contributions to carbon offsetting reductions. Similarly, Araña and León (2013) show that an opt-out condition for VCA programmes increases a VCA, compared to an opt-in condition. Results from field studies suggest that if supporting a VCA is a pre-set default option, this also increases average contributions of experts in the field of environmental economics (Löfgren et al. 2012). This effect is stable over longer time periods (Kesternich et al. 2019). Stimuli like matching and rebate subsidies also have positive effects on increasing a VCA (Kesternich et al. 2016). Energy saving initiatives (such as social norm nudges) have also been found to be effective in creating long-lasting effects on a VCA (Allcott and Rogers 2014; Jachimowicz et al. 2018). A recent study by Böhm et al. (2020) find that changing the default contribution level as well as providing individuals with the possibility to commit themselves to inter-generational solidarity leads to higher investments into long-term contributions for future generations. Also Carattini and Blasch (2020) point out that nudges like leveraging social norms can be effective to increase carbon offsetting behavior.

46	aspect of VCA. Extant research has focused on public goods within the same gen-
47	eration (see, e.g., Fehr and Gächter 2000; Milinski et al. 2006; Rand et al. 2009),
48	or on cooperation between different generations (Charness and Villeval 2009),
49	whereas little research exists on intergenerational goods where future generations
50	cannot reciprocate the actions of the acting current generation and the incentives
51	to cooperate with the future are low (Fischer et al. 2004; Sutter et al. 2013; Hauser
52	et al. 2014; Kamijo et al. 2017; Ponte et al. 2017; Shahrier et al. 2017; Dengler et
53	al. 2018). However, this does not imply that there exists no <i>link</i> to future genera-
54	tions: people-parents ² -who have children are genetically related to the next
55	generation, and have an incentive and responsibility to care for their offspring's
56	wellbeing. We argue that this personal genetic link to the future makes parents
57	particularly likely to engage in VCA-that sustains the intergenerational public
58	good and benefit their child in the future-especially when their own child ob-
59	serves this action.
60	Through an innovative lab-in-the-field experiment with parents and their

children, we propose to take advantage of parents' genetic link to the future in fostering more VCA today for the benefit of future generations. Thus, we exogenously vary to what extent future generations, including their own children, are salient to the parents when making their VCA decision. This is operationalized using a between-subjects experimental design with four treatments. We vary the salience of the genetic link to the future by using different types of observers: (I) in the baseline treatment *NoObserver*, a parent is not observed while making the

² Having children is an essential dimension to test our hypotheses involving the intergenerational link: we acknowledge the potential for self-selection into who chooses to become a parent, but we argue this makes them more—not less—important to study in this context. According to Eurostat, one-third of all 220 million EU households have children (Eurostat 2017). Therefore, considering parents is plausible and economically significant, as they form a major part of active participants in a society. As parents are in their adult life stage—working, producing and consuming—they can be considered one of the largest contributors to CO2 emissions, compared to children or elderly persons (Zagheni 2011). Thus, getting parents to engage in any kind of VCA is likely to result in economically meaningful changes.

Fornwagner & Hauser

68 VCA decision; (II) in *StrangerAdult*, the parent is observed by another adult per-69 son, who is a stranger to the parent; (III) in *StrangerChild*, the parent is observed 70 by a stranger child, to whom they are not related; and (IV) in *OwnChild*, the parent 71 is observed by his/her own child.

72 We hypothesize that parents will be especially likely to engage in VCA 73 when they are observed by their offspring, relative to other observers. While past 74 work has shown the importance of observers to motivate costly cooperative be-75 haviors (see, e.g., Yoeli et al. 2013; Hauser et al. 2016), a parents' offspring is 76 critical here because it lets the parents recall their genetic link to the future. There-77 fore parents, who have their children's wellbeing at heart, are reminded of the 78 benefits of investing into the future when their genetic beneficiaries are present 79 (Smith 1977; Nowak 2006).

80 We find a remarkable willingness of parents to invest in VCA: over 80% of 81 all parents invested in the VCA, which translates into almost 14,000 real trees 82 being planted due to this research project. Across our entire sample, we observe 83 some evidence for the hypothesis that parents give more when their children are 84 watching their VCA decision. Importantly, as in Diedrich and Goeschl (2014), 85 higher education increases the willingness to engage in VCA, and, furthermore, 86 our treatment effects are substantially larger in the subsample of more educated 87 parents. Our data shows consistent evidence that more educated parents are more 88 likely to invest in VCA, especially when their own child is observing them.

Our paper makes a number of contributions. First, we contribute to the literature on VCA, which has previously focused on nudges and contextual determinants. Here, we instead demonstrate the importance of genetically-related children on parents' VCA, especially among educated parents (Diederich and Goeschl 2014). Second, we contribute to the burgeoning literature on intergenerational public goods: public goods games have previously not taken into account the genetic component across generations (Fischer et al. 2004; Hauser et al. 2014),

96 which we demonstrate is critical to encourage contributions to intergenerational 97 public goods. Third, we contribute to the literature on child-parent interactions: 98 Previous work has shown that children's decisions are influenced by the behaviors 99 they observe in their parents (e.g., Ben-Ner et al. 2017; Fernández et al. 2004). 100 Here we demonstrate that this causal link can also act in reverse: when their own 101 children are present, parents act more generously. This may in part be driven by 102 the realization that one's own children may benefit from a good act today, but also 103 because parents may want to act as role models in front of their children.

The remainder of the paper is organized as follows. Section 2 formulates our hypotheses based on the existing literature. Section 0 describes our experimental method, and Section 0 summarizes details on the experimental sample. Section 5 presents the results, and Section 6 covers the discussion of our findings. We conclude in Section 7.

109 2. Related literature and hypotheses

110 Public goods and observability. Past work has shown that mechanisms such as 111 direct and indirect punishment, direct rewarding, as well as reputation building, 112 foster contributions to public goods in the laboratory (see, e.g., Rockenbach and 113 Milinski 2006; Milinski and Rockenbach 2012) and in the field (see, e.g., 114 Balafoutas, Nikiforakis and Rockenbach 2014). Observability in conjunction with 115 punishment (Fehr and Gächter 2000), rewards (see, e.g., Hauser et al. 2016 and 116 Rand et al. 2009), communication (Miller et al. 2002; Bracht and Feltovich 2009; 117 Balliet 2010), and framing (Andreoni 1995; Rege and Telle 2004) also positively 118 influence cooperative behavior in the laboratory. Interestingly, when participants 119 can choose, they only make high contributions observable for others (Rockenbach 120 and Milinski 2011). Furthermore, a burgeoning literature using field experiments 121 has shown that being observed, even without the explicit mention or possibility 122 for punishment or reward, also increases cooperative behavior (see, e.g., Bateson, 123 Nettle, and Roberts 2006; Ekström 2012; Yoeli et al. 2013). The effect is typically stronger in the case of "overt observability", which means that actual identifying
information (e.g., name and face), as well as behavior, are revealed to the observer
at or after the point of decision (Bradley et al. 2018).

127

128 Types of observers. Most existing research has used adults (who are unrelated 129 and strangers to the decision-makers, or DMs) as observers. However, for observ-130 ability to have the largest effect in an intergenerational public good, we argue that 131 a link between today's DM and the future generation needs to be established. Past research has found that increasing the salience of the beneficiaries of an altruistic 132 133 decision (the "identifiable victim") can lead to more giving (Small et al. 2007). 134 Thus, we propose that an observer who directly benefits from the public good, such as a representative of the future generation (e.g., a child today), will be more 135 136 influential on the DM's decision than an observer from the current generation 137 (e.g., an adult). In addition, adults who are observed by a child may also want to 138 act as a role model by acting virtuously or in line with societal expectations 139 (Adriani et al. 2018).

140

141 *Genetic link to the future.* The effect of an observer can be further increased by 142 choosing a particularly relevant representative of the next generation – specifi-143 cally, a parent's own child (e.g., Ben-Ner et al. 2017). We expect one's own off-144 spring to be important, as parents have a vested genetic interest in their children 145 (Hamilton 1964a, 1964b; Trivers 1972; Rand and Nowak 2013) who benefit from 146 the VCA.³ In fact, there is evidence that knowledge and attitudes with respect to

³ This genetic connection can prompt other motivations in parents to act in positive ways in front of their children. For example, parents typically want to impart knowledge and good decision-making on their children (see, e.g., Ben-Ner et al. 2017) and be viewed as role models by their own children (see, e.g., Knafo and Schwartz 2001). Indeed, children are influenced by the behaviour of their parents when it comes to criminal behaviour (McCord and McCord 1958), educational choices (Dryler 1998), and career development (Keller and Whiston 2008).

147 climate change are exchanged between parents and children (Lawson et al. 2018). 148 For example, Lawson et al. (2019) find that parents become more concerned about 149 climate change when this issue is brought to them and discussed by their children. 150 Parents are even more likely to engage in actions that benefit their offspring, com-151 pared to a situation where they themselves would benefit (Cassar et al. 2016). 152 Observation by their child will therefore most likely trigger the parent's invest-153 ment in VCA, relative to other observers, as the genetic link to the future is most 154 salient in OwnChild. Our first hypothesis builds on this line of reasoning.

155 **HYPOTHESIS 1:** Participants' VCA behavior is highest when the ob-156 server is the participant's own child, is smaller when the decision is ob-157 served by a stranger child, and further decreases when the observer is an 158 adult observer. VCA is lowest for the conditions without an observer.

159

160 It is worth pointing out that OwnChild combines the individual components 161 of all treatments relative to *NoObserver* -i.e., (i) have DMs be observed, (ii) by a 162 representative of a future generation, (iii) to whom the DM has a genetic link to. 163 Thus, testing Hypothesis 1 not only contributes to our understanding of the role 164 of the genetic link in VCA but helps inform policy: if OwnChild has a significant 165 effect over NoObserver, a social planner would benefit from a policy intervention 166 that meets (i)-(iii). If, on the other hand, both OwnChild and StrangerChild are 167 significant relative to NoObserver, only (i) and (ii) need to be fulfilled, and if all 168 three conditions are significantly different from NoObserver, only (i) needs to be 169 met.

By examining and comparing the treatment variations in detail, we can delineate further what drives the effect. In both *OwnChild* and *StrangerChild*, the observer is a representative of the future generation, but only in the *OwnChild* condition, the parent has a genetic link to the observer. Thus, the salience of the genetic link to the future should be higher in *OwnChild*.

175 *HYPOTHESIS 2:* Participants' VCA behavior is higher when the decision 176 is observed by their own child, relative to a stranger child.

177

While traditional observability studies commonly use adults as observers 178 179 (e.g., Hoffman et al. 1996), both the OwnChild and StrangerChild conditions use 180 children who are representatives of future generations. In contrast, the 181 StrangerAdult condition resembles the more traditional observability condition 182 where an adult observes the decision. If being reminded of future beneficiaries through the presence of a child observer, or wanting to act as a role model in front 183 184 of a child (regardless of whether or not there is a genetic link), plays an important 185 role, we should expect the treatments where children are watching to yield larger 186 effects than adult observers.

187 *HYPOTHESIS 3:* Participants' VCA behavior is higher when the decision 188 is observed by a child, relative to an adult observer.

189

Across all observability treatments, an observer—child or adult—is present to watch the decision-maker relative to the *NoObserver* condition. Based on past literature (see Bradley et al. (2018) for a review article on observability), DMs would be expected to invest more in VCA if being observed, compared to not being observed. Therefore, we compare all conditions with an observer combined (*OwnChild, StrangerChild,* and *StrangerAdult*) to the *NoObserver* condition.

196 *HYPOTHESIS 4*: Participants' VCA behavior is higher when the decision
197 to support VCA is observed by another person, relative to no observer.

198

200 **3.** Methods

201 **3.1** Voluntary climate action and study context

202 We carried out a novel lab-in-the-field experiment in Innsbruck, Austria. 203 The experiment included an incentive-compatible survey programmed in oTree 204 (Chen et al. 2016), and data were collected with tablets (see Online Appendix, 205 OA). Participation took no longer than 20 minutes and our treatment conditions 206 were randomly assigned to participants. Using a neutrally-framed recruitment 207 stand in public spaces, we recruited parents who were accompanied by at least one of their own children aged between 7-14 years.⁴ At all times during the ex-208 209 periment, only one parent (the DM) and one of the parent's own children (who is 210 an observer in one condition and not involved in the experiment in the other conditions) were allowed to participate: in conditions where the child was not an ob-211 212 server, s/he was asked to wait outside the study booth and participate in various 213 games and activities (supervised by research assistants).⁵ In addition, for our 214 conditions with observers who are not related to the participant, we employed 215 confederate adults and confederate children who were introduced to the participant as "helpers from the community" to act as observers.⁶ 216 217 The VCA on offer to participants in our study was carefully designed based on the extant literature. For example, the general public prefers investing in VCA 218 219 with local mitigation goals (Torres et al. 2015). In our setting, the VCA to offset 220 CO2 takes the form of a local foresting program, for which we collaborated with 221 the forestry office Innsbruck ("Amt für Wald und Natur" of the city of Inns-

⁴ We chose this age range as our pre-experimental focus groups have shown that these children are old enough to understand the experimental setup but young enough so that parents still serve as role models (which may be less plausible for older teenagers).

⁵ Similarly, if a parent had more than one child with them, they were asked to wait outside and engage in the games and activities prepared for them.

⁶ We ensured that no deception was used: confederates were not part of the research team, or involved in any part of the research. These members of the public were recruited through our informal networks with the requirement that they fit the age ranges of typical parent and child participants.

222 bruck"). We chose a foresting program for forest restoration, because such pro-223 grams are among the best climate change solutions available today (Bastin et al. 224 2019). Participants were asked to choose between keeping money for themselves 225 or spending that money on planting trees. All trees that participants decided to 226 plant will be planted in 2020 and 2021 on the "Nordkette" and "Patscherkofel" mountain ranges in close proximity to Innsbruck, ensuring that the mitigation 227 228 strategy is truly local. Moreover, this particular area has a high suitability for the 229 VCA, as it has a high net plant productivity with the potential for forest restoration 230 (Bastin et al. 2019).

231 Following the experimental design by Goeschl et al. (2020), subjects received a short and neutral description of the foresting program. In particular, they 232 233 were informed that the foresting program has the following characteristics: (1) 234 The trees would only be only planted if participants in our study actually chose to 235 spend their money on planting a tree. This ensured that the decision the partici-236 pants faced was incentive-compatible and truly contributed towards reducing CO2 237 in the environment. (2) The trees were selected in order to lead to a climate-238 friendly mixed forest, including climate-efficient species of different fir trees or 239 deciduous trees. These tree types would usually not be planted as frequently due 240 to their cost. (3) Each tree has an expected minimum age of 120 years (estimate 241 provided by the forestry office Innsbruck). This means that each tree that was 242 planted by our participants lasted at least the equivalent of four average (human) 243 generations (following the Cambridge dictionary definition of a "generation"). (4) 244 The trees would be monitored and controlled annually to ensure they are healthy, 245 and they would be listed in the governmental forest database "Walddatenbank" to 246 ensure a "paper trail" of the planting exists. (7) The trees would be planted in a 247 forest that is certified with an internationally recognized "Program for the En-248 dorsement of Forest Certification" (PEFC) certificate, ensuring environmental sustainability.⁷ All these characteristics ensured the maximally possible credibility of our CO2 offsetting program.

251 Moreover, subjects were given information about greenhouse gas emissions and the role of trees for CO2 reductions before deciding on the VCA. Since the 252 253 general population has relatively little prior knowledge about VCAs (Diederich 254 and Goeschl 2014), we ensured that all participants first gained a basic understanding of the VCA in this study. Whereas MacKerron et al. (2009), Löschel, 255 256 Sturm, and Vogt (2013), and Goeschl et al. (2020) provided information as text on the screen, participants in our study watched a short video.⁸ The video informed 257 258 participants about the public goods character of CO2 reductions by explaining 259 how planting trees removes CO2 from the atmosphere and mitigates the effects of global climate change. In particular, the video highlighted that reducing CO2 has 260 261 an impact not only on current generations, but also on future ones.

262

263 **3.2** Experimental conditions

The experimental treatments are summarized in Table 1. We implemented four conditions in a between-subjects design, varying observability, and the type of observer. In all conditions, a parent received a windfall endowment of ϵ 69 and was asked to decide how much of that money to keep for themselves and how much to invest into the VCA (i.e., planting trees). Using their endowment, participants could purchase between 0 and 46 trees, with each tree costing ϵ 1.50 (the average cost of planting a tree in the foresting program).⁹ Any money not invested

⁷ Another type of certification exists in the form of a CO2 certification. However, Tyrolean forests are not yet CO2 certified, which is a process that takes years to qualify for and is currently underway (but not yet complete) by the local authorities. In the meantime, the current certification programme fulfils all our required characteristics (such as longevity and investment into the future) to qualify as VCA in our study.

⁸ We used a publicly available video by "youknow", a leading provider of e-learning in the German-speaking world. The video is accessible here: https://www.youtube.com/watch?v=ZGXVq9obUms

⁹ In 2018, the average Austrian citizen emitted 9.2 tonnes of CO2 equivalent per capita (Eurostat 2018). According to the Tyrolian authorities, 46 trees from diverse climate-friendly species are needed to reduce approximately 10% of the annual CO2 emissions of

- in planting trees was paid to participants in cash at the end of the experiment. Wealso collected data on basic demographics (e.g., gender, age, education, etc.) and
- included a short survey at the end of the experiment (see OA).

274	Table 1. Experimental conditions, varying who observes the participant.
275	

Condition	Observer	Intergenerational link?	Genetic link?
NoObserver	No observer	No	No
StrangerAdult	Adult (not related to DM)	No	No
StrangerChild	Child (not related to DM)	Yes	No
OwnChild	DM's own child	Yes	Yes

276

277 In our baseline NoObserver condition, the DM made the decision in private 278 without being observed by anyone. In the StrangerAdult condition, the DM was 279 observed by another adult who is a hired actor (confederate) to act as the observer 280 and who is unrelated to the DM (see detailed information about the observability 281 procedure in the OA). This condition is similar to the standard procedure used in 282 observability experiments in the lab, where a DM is observed by another adult, 283 which helps establish a "general observability" effect. In the StrangerChild con-284 dition, the observer was an actor who is a child between 7 and 14 years old and 285 unrelated to the DM, which helps identify whether the VCA can be encouraged 286 by having an observer from the future (beneficiary) generation. Finally, in the 287 OwnChild condition, the observer was the child of the DM, in order to understand 288 whether the DM's own child has an effect on the DM's VCA behavior. Detailed 289 information on the experimental design can be found in the OA.

290

an average Austrian citizen. This is in line with estimations by the Environment Agency European (2012).

292 **4.** Experimental sample

293 We ran the experiment with a total of 368 parents, 92 in each of the four treatment conditions.¹⁰ Data were collected starting at the end of 2019 until early 294 295 2020, in three different locations in the city of Innsbruck. In Table B-1 in the OA, 296 we provide background details on our participants based on the post-experimental 297 questionnaire. In Table B-2, descriptive statistics are further broken down by treat-298 ment, showing that randomization worked: the randomly assigned participants are 299 comparable across a number of relevant characteristics. Across all treatments, 300 67% of our participants are female (248 out of 368) and the average age is 42 301 years. Participants have, on average, 2.06 children, and the vast majority (96%) 302 are currently employed. With respect to education, 86% received a high school 303 diploma (by completing an exam called "Matura"), which provides general access to higher education and labor market qualifications.¹¹ Out of those with a high 304 305 school diploma, half (50%) have a university degree. The majority is married or 306 in a registered relationship (66%), and there is approximately an equal split be-307 tween those living in the city (49%) versus those living in the countryside. Our 308 recruited sample is largely representative of the general population of Innsbruck 309 (Austria), where our trial took place.

Following Goeschl et al. (2020), we included a survey question asking participants how risk-seeking they viewed themselves (based on Falk et al. 2018). The mean reported value was 5.35 on a scale from 0 (not risk-seeking at all) to 10 (fully risk-seeking), and did not differ between treatments (Kruskal-Wallis test

 $^{^{10}}$ We conducted a power analysis to estimate the minimum sample size in advance of the experiment based on the existing literature. Both the minimum sample size and main analyses were pre-registered (see "Saving the planet – one tree at a time" (#27772)). Unless otherwise noted, we follow the main analyses from the pre-registered analyses plan. Details can be found in the OA.

¹¹ The exam is called "Matura" or "Reifeprüfung" in Austria. One is qualified to take the exam after a minimum of 12 years of schooling. It is comparable with a US high-school diploma or A-levels in the UK.

314 (kwallis), p = 0.255).¹² Additionally, we asked participants how patient they be-315 lieve they are, as a proxy of their time preferences. The average reported score 316 was 5.92, measured on a scale from 0 (not at all patient) to 10 (fully patient). We 317 did not find any treatment differences for the patience measure (kwallis, p =318 0.397).

319 In three out of four treatments, the participant was observed. We therefore also provide summary statistics of the different observer characteristics. Stranger 320 321 adult observers (who were hired by the experimenters as confederates) in the StrangerAdult condition were on average 39.89 years old and observing children 322 323 11.33 years (StrangerChild: 12.23 years; OwnChild: 10.43 years; Wilcoxon-Mann-Whitney test (WMW), p < 0.001).¹³ The majority (55%) of observers was 324 female, and the number of female observers did not differ across treatments 325 326 (Fisher's exact p = 0.231). In Table B-6 in the OA, we provide a summary of the 327 gender matches of participants and observers for the treatments with observers. 328 Because both the participant sample as well as the observers were made up of 329 more women (F) than men (M), we have 99 FF matches, 88 FM, 54 MF, and 35 MM matches. Gender matches were balanced across treatment conditions (χ^2 , p 330 = 0.497). 331

332

333 **5.** Results

334 5.1 Total number of trees planted

Our first result is purely descriptive but nonetheless remarkable: across all
conditions, the 368 participants chose to plant a total amount of 13,988 trees (our

¹² All *p*-values in the paper and in the OA are based on two-sided tests.

¹³ We had to select the children observers in the *StrangerChild* treatment ahead of the experiment: we chose confederates of ages 7 to 14 for the reasons described earlier. Although the average age of children in the *OwnChild* treatment was less than 1.5 years lower (and statistically significantly so) than in the *StrangerChild* treatment, we do not believe that this small difference between the two treatments is sufficient to affect our results in a meaningful way.

15

outcome measure, labeled *VCA*; out of a maximum possible 16,928 trees). On average, participants invested 82.63% of their €69 endowment into the VCA, with 66.58% of participants choosing to invest their *entire* endowment into planting all possible 46 trees. The average *VCA* does not differ by the participant's gender (female participants: 37.79 trees vs. male: 38.47 trees; WMW, p = 0.724).

342343

344 5.2 Covariates that predict VCA

We begin by examining which variables are predictive of *VCA* across conditions (see Table 2). Age is a significant predictor of *VCA* (coeff = 2.23, p = 0.037), whereas gender (coeff = 0.50, p = 0.748) and the participant's number of kids are not significant (coeff = 0.91, p = 0.209). These results are all consistent with past findings (see, e.g., Löschel, Sturm and Vogt 2013 and Diederich and Goeschl 2014).

Higher education ("*High School Dipl.*") is associated with higher *VCA* (coeff = 10.77, p < 0.001), in line with Diederich and Goeschl (2014). Employment is also positively associated (coeff = 11.37, p = 0.001), as one might expect that being employed implies greater disposable income (see also Löschel, Sturm and Vogt 2013). Meanwhile, neither risk nor patience is significantly associated with *VCA* (*Risk*: coeff = 0.15, p = 0.598; *Patience*: coeff = -0.23, p = 0.355). Lastly, we find some variation by study location.¹⁴

¹⁴ We discuss this variation by study (recruitment) location in more detail in the OA.

359 Table 2. Regression results for the entire sample without treatments.

able 2. Regression results fo	(1)	(2)	(3)	(4)
	VCA	VCA	VCA	VCA
100	0.23**	0.20^{*}	0.51	0.43
Age	(0.11)	(0.11)	(0.34)	(0.33)
Female	0.50	0.65	2.70	3.30
Гетие	(1.56)	(1.55)	(4.78)	(4.72)
Nr. kids	0.91	1.12	2.63	3.20
INF. KIUS	(0.73)	(0.73)	(2.21)	(2.19)
Dial	0.15	0.21	1.16	1.33
Risk	(0.29)	(0.29)	(0.88)	(0.87)
Dationa	-0.23	-0.17	-1.01	-0.80
Patience	(0.25)	(0.25)	(0.77)	(0.76)
High Coloral Dial	10.77^{***}	9.69***	24.65***	21.69***
High School Dipl.	(2.03)	(2.05)	(5.67)	(5.64)
Formal and a	11.37***	11.36***	24.37***	24.44***
Employed	(3.43)	(3.41)	(9.28)	(9.18)
Constant	6.64	9.07	-13.69	-7.80
Constant	(6.24)	(6.24)	(18.67)	(18.46)
			1063.18 ***	1024.69***
var(e.vca)			(168.38)	(161.91)
N	362	362	362	362
Location Fixed Effects	No	Yes	No	Yes

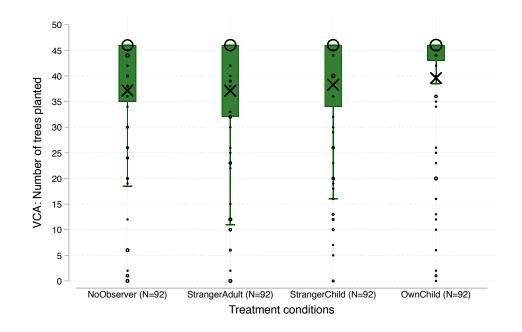
360 Notes: Ordinary least squares ((1)-(2)) and tobit regressions ((3)-(4)); upper limit 46 and lower limit 0). Standard errors in parentheses. * p < 0.10, ** p < 0.05, *** p < 0.01. Age 361 in years. Female equals 1 for female participants. The number of kids controls for the 362 363 respective variable for each participant. Risk measures self-assessed risk attitudes with 364 higher values indicating higher risk-seeking. Patience measures self-assessed time prefer-365 ences with higher values indicating higher patience. High School Diploma. is equal to 1 366 for participants who completed secondary education and 0 otherwise. Employed is equal 367 to 1 if a participant is employed and 0 otherwise. Location Fixed Effects include dummies 368 for study locations Rathausgalerien, Herbstmesse, and Sillpark.

- 369
- 370 371

372

5.3 Treatment effects on the VCA

Turning to our conditions, we first descriptively summarize the raw *VCA* values (see Figure 1). We observe the lowest *VCA* in *NoObserver* (mean = 37.12, 25th percentile = 35.00 and 75th percentile = 46.00) and *StrangerAdult* (mean = 376 37.09, 25th percentile = 32.00, 75th percentile = 46.00). *VCA* is slightly higher in *StrangerChild* (mean = 38.24, 25th percentile = 34.00, 75th percentile = 46.00) and it is highest in *OwnChild* (mean = 39.60, 25th percentile = 43.00, 75th percentile = 46.00).



381

Figure 1. VCA: Number of trees planted by treatment condition (N = 368 subjects).
Each box plot shows the average VCA of participants in each treatment. Box plots
show the mean (indicated by black X signs), the 25th and 75th percentiles, Tukey
whiskers (median ± 1.5 times the interquartile range), and individual data points.
Larger dots indicate a higher number of participants who invested the corresponding number of trees.

388

389 Econometric specifications. We examine the effect of our treatments econ-390 ometrically (see Table 3). Our analytical strategy is twofold: First, we estimate the 391 treatment effects on VCA using ordinary least squares (OLS) regressions (in col-392 umns (1) and (2)). Second, we employ Tobit regressions (columns (3) and (4)) to 393 estimate treatment effects, taking into account that the dependent variable is the 394 number of trees planted (i.e., VCA), which is bounded by 0 trees on the lower end 395 (if the participant keeps the entire endowment for him/herself) and by 46 trees on 396 the upper end (if the participant invests the entire endowment into the VCA). For 397 both models, we use the following specifications for columns (1) and (3), which 398 shows the main effects of the independent variables (treatment dummies) without 399 any control variables: 400 $VCA_i = \beta_0 + \beta_1 StrangerAdult_i + \beta_2 StrangerChild_i +$

401
$$\beta_3 OwnChild_i + \varepsilon_i$$

(1)

18

402 where i = 1, ..., n indicates participant *i*, *VCA* is a continuous variable (ranging 403 from 0 to 46) measuring the number of trees a participant decided to plant, and 404 the *StrangerAdult*, *StrangerChild*, and *OwnChild* dummies are 1 in the respective 405 treatments and 0 otherwise, ε_i measures unobserved scalar random variables (er-406 rors).

407 In addition, we also report in columns (2) and (4) the same specification
408 with a number of control variables (see Section 5.2 above for a discussion on co409 variates):

410 $VCA_i = \beta_0 + \beta_1 StrangerAdult_i + \beta_2 StrangerChild_i +$

411 $\beta_3 OwnChild_i + \beta_4 Rathausgalerien_i + \beta_5 Sillpark_i + \beta_6 Herbstmesse_i + \beta_$

412 $\beta_7 Age_i + \beta_8 Female_i + \beta_9 NrKids_i + \beta_{10}Risk_i + \beta_{11}Patience_i + \beta_{12}Educ_i +$

413
$$\beta_{13}Employed_i + \varepsilon_i$$
 (2)

414

415 where Rathausgalerien, Sillpark, and Herbstmesse are dummy variables for each 416 of the three study locations and 0 otherwise, Age is a continuous variable and Fe-417 male a dummy variable for the participant's age and gender, NrKids is a continu-418 ous variable capturing the participant's number of kids, Risk and Patience are self-419 reported scale measures (scale range from 0 to 10), *High School Dipl.* is a dummy 420 variable which is 1 if the participant completed secondary education ("Matura") 421 and *Employed* is a dummy variable which is 1 if the participant is currently em-422 ployed; all other variables are as defined in Eq. (1).

424	
425	Table 3. Regression results for the entire sample.

	(1)	(2)	(3)	(4)
	VCA	VCA	VCA	VCA
OwnChild	2.48	3.68^{*}	9.44	11.79^{*}
	(2.09)	(1.98)	(6.52)	(6.02)
StrangerChild	1.12	2.06	4.16	5.60
	(2.09)	(1.96)	(6.37)	(5.79)
<i>StrangerAdult</i>	-0.03	2.54	2.02	9.49
-	(2.09)	(2.00)	(6.35)	(5.99)
Age		0.20^{*}		0.45
-		(0.11)		(0.33)
Female		0.69		3.64
		(1.55)		(4.70)
Nr. kids		1.11		3.14
		(0.73)		(2.20)
Risk		0.19		1.25
		(0.29)		(0.87)
Patience		-0.18		-0.82
		(0.25)		(0.76)
High School Dipl.		10.02***		22.77***
		(2.06)		(5.66)
Employed		11.78***		25.75***
_ *		(3.42)		(9.20)
Constant	37.12***	6.27	57.12***	-16.60
	(1.47)	(6.42)	(4.81)	(18.86)
var(e.VCA)	· · ·		1315.15***	1007.66
. ,			(209.16)	(159.05)
N	368	365	368	365
Location Fixed Effects	No	Yes	No	Yes

426 Notes: Ordinary least squares ((1)-(2)) and tobit regressions ((3)-(4)); upper limit 46 and 427 lower limit 0). * p < 0.10, ** p < 0.05, *** p < 0.01. StrangerAdult, StrangerChild, 428 OwnChild equals 1 for the respective treatment, and 0 otherwise (baseline is the NoOb-429 server treatment). Age is measured in years. Female equals 1 for female participants. The 430 number of kids controls for the respective variable for each participant. Risk measures 431 self-assessed risk attitudes with higher values indicating higher risk-seeking. Patience 432 measures self-assessed time preferences with higher values indicating higher patience. 433 High School Dipl. is equal to 1 for participants who completed secondary education and 434 0 otherwise. Employed is equal to 1 if a participant is employed and 0 otherwise. Location 435 Fixed Effects include dummies for study locations Rathausgalerien, Herbstmesse, and 436 Sillpark. 437

438 *Main results.* As Table 3 shows, the largest coefficient relative to the base-439 line *NoObserver* is the *OwnChild* treatment. Without control variables, the 440 *OwnChild* coefficient is positive but not significant (OLS: coeff = 2.48, p = 0.236; 441 Tobit: coeff = 9.44, p = 0.149), whereas with control variables, the *OwnChild* 442 treatment leads to significantly larger *VCA* (OLS: coeff = 3.68, p = 0.064; Tobit: 443 coeff = 11.79, p = 0.051). Neither the coefficient on *StrangerAdult* nor 444 *StrangerChild* is significant with or without control variables. Thus, in line with our descriptive and graphical results (Figure 1), some of our econometric results
suggest that *OwnChild* leads to the highest VCA, relative to the *NoObserver* baseline condition. These results are partly in line with hypothesis 1, specifically in
that *OwnChild* has the largest coefficient relative to *NoObserver*.

Potential mechanisms. These results suggest directionally (but not always 449 significantly) that parents may be affected by the presence of their own children 450 451 when making the VCA decision, but not with other observers present. To isolate 452 the potential mechanisms at work, we explore three explanations using non-parametric tests.¹⁵ First, we investigate to what extent the genetic link in particular 453 454 matters (hypothesis 2), holding constant the "observer's generation". While VCA 455 is higher, as predicted, in *OwnChild* (39.60 trees planted) than in *StrangerChild* (38.24 trees planted), this difference is not significant (WMW, p = 0.419). 456

457 Second, we examine hypothesis 3 to test whether a representative of the 458 future generation as an observer has a larger impact on VCA than an adult ob-459 server (hypothesis 3). We pool VCA across the two treatments, in which a child is 460 the observer (StrangerChild and OwnChild), and compare it with VCA in 461 StrangerAdult. Again, as expected, the average VCA is higher (38.92 trees 462 planted) when being observed by a child, but not significantly different from the 463 average VCA (37.09 trees planted) when being observed by an adult (WMW, p =464 0.471).

Finally, we investigate a general "observability effect" (hypothesis 4), comparing *VCA* in *NoObserver* with the average *VCA* from across the three treatments with observers (*StrangerAdult, StrangerChild,* and *OwnChild*). Even though *VCA* is higher, the difference between the pooled observer conditions (38.31 trees planted) and the *NoObserver* condition (37.12 trees planted) is also not significant (WMW, p = 0.328).

¹⁵ We pre-registered the use of non-parametric tests for this analysis. However, an alternative specification testing the joint coefficients from Table 2 yields similar results.



472 **5.4** Treatment effects by education¹⁶

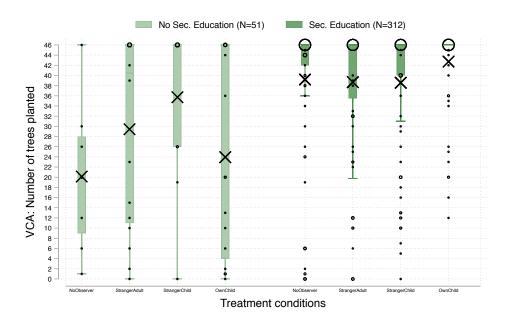
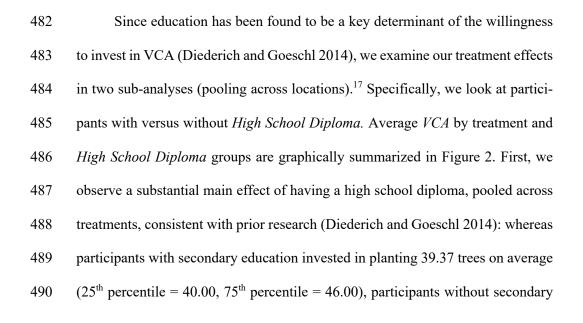


Figure 2. VCA: Number of trees planted by condition and education (N = 363 subjects). Each set of four box plots shows the average VCA of participants for each education level. Respective condition order for each education level: *NoObserver*, *StrangerAdult, StrangerChild*, and *OwnChild*. Box plots show the mean (indicated by black X signs), the 25th and 75th percentiles, Tukey whiskers (median ± 1.5 times the interquartile range), and individual data points. Larger dots indicate a higher number of participants with the corresponding number of trees.



¹⁶ The sub-group analysis by education level was not pre-registered. In Table B-4 in the OA, background information on participants by education can be found.

¹⁷ Separately, we also analyze treatment effects by another subgroup—study location—in the OA.

- 491 education invested at a significantly lower rate of 27.61 trees (25^{th} percentile = 492 10.00, 75th percentile = 46.00; WMW, p < 0.001).
- 493 Parents with more educational attainment. We repeat our empirical strategy 494 (see Eqs. (1) and (2)) for each subgroup analysis. Participants with high school 495 diploma form the majority of our sample (312 of 368 participants, or 86%). Fo-496 cusing on these participants first, we observe consistent and sizeable effects of 497 the OwnChild treatment: across all specifications, parents who are observed by 498 their own child are significantly more likely to invest in VCA (see OwnChild co-499 efficient all columns in). We do not find any evidence that being observed by a 500 stranger adult or stranger child leads to higher VCA. Consistent with our results across the entire sample, these findings suggest that the OwnChild condition 501 502 leads to the highest VCA for more educated parents.
- 503 The genetic link uniquely matters for more educated parents. Furthermore, 504 we also find evidence that parents invest significantly more when being observed 505 by their own child, compared to being observed by a stranger child (WMW, p =506 0.031). This result supports hypothesis 2, demonstrating that, for more educated 507 parents, the genetic link between a parent and their own child uniquely matters for 508 VCA, even when holding constant that the observer is a representative of a future 509 generation.
- 510

511 Table 4. Regression results for parents with a high school diploma.

	(1)	(2)	(3)	(4)
	VCA	VCA	VCA	VCA
OwnChild	3.52*	5.03**	13.73*	18.11^{**}
	(2.01)	(1.97)	(7.25)	(7.07)
StrangerChild	-0.62	0.70	-0.83	3.54
	(1.95)	(1.92)	(6.50)	(6.32)
<i>StrangerAdult</i>	-0.51	2.14	1.01	11.33
-	(1.98)	(2.00)	(6.70)	(6.94)
Age		0.05		0.12
-		(0.11)		(0.36)
Female		0.56		2.96
		(1.52)		(5.21)
Nr. kids		1.52**		4.53*
		(0.74)		(2.59)
Risk		0.18		1.31
		(0.29)		(0.99)
Patience		-0.20		-1.14
		(0.24)		(0.85)
Employed		15.87***		38.32***
1 2		(3.81)		(11.67)
Constant	39.20***	18.73***	61.59***	7.98
	(1.37)	(6.54)	(5.15)	(21.60)
var(e.VCA)			1180.56***	1030.96 ***
、 ,			(217.36)	(189.84)
N	312	311	312	311
Location Fixed Effects	No	Yes	No	Yes

512 Notes: Ordinary least squares ((1)-(2)) and tobit regressions ((3)-(4)); upper limit 46 and 513 lower limit 0). errors in parentheses. p < 0.10, ** p < 0.05, *** p < 0.01. StrangerAdult, 514 StrangerChild, OwnChild equals 1 for the respective treatment, and 0 otherwise (baseline 515 is the NoObserver treatment). Age is measured in years. Female equals 1 for female par-516 ticipants. The number of kids controls for the respective variable for each participant. Risk 517 measures self-assessed risk attitudes with higher values indicating higher risk-seeking. 518 Patience measures self-assessed time preferences with higher values indicating higher pa-519 tience. Employed is equal to 1 if a participant is employed and 0 otherwise. Location Fixed 520 Effects include dummies for study locations Rathausgalerien, Herbstmesse, and Sillpark. 521

Parents with lower educational attainment. Turning to participants with-

523 out a high school diploma (N = 51), we find that the treatment effects look quali-

524 tatively different. Specifically, average VCA is low in the NoObserver condition

525 (20.13) and, remarkably, also in the OwnChild condition (23.94). The highest

526 mean VCA is observed in the StrangerChild condition (35.73), which is signifi-

527 cantly different from the NoObserver condition without covariates (see columns

528 1 and 3 in Table 5) but not significant with covariates (columns 2 and 4). The

529 *StrangerAdult* condition (29.44) falls in the middle.

⁵²²

531 Table 5. Regression results for parents without a high school diploma.

able 5. Regression results it	(1)	(2)	•	(4)
	VCA	VCA	(3) VCA	VCA
OwnChild	3.81	-1.44	6.30	-2.48
	(7.72)	(8.05)	(12.58)	(11.83)
StrangerChild	15.60*	11.95	27.94*	18.95
C	(8.28)	(8.08)	(14.37)	(12.52)
StrangerAdult	9.31	2.78	15.12	2.79
C	(7.72)	(7.70)	(12.74)	(11.33)
Age	· · · ·	1.26***	````	2.18^{***}
2		(0.40)		(0.68)
Female		4.28		9.47
		(6.08)		(9.71)
Nr. kids		-0.33		-1.40
		(2.38)		(3.59)
Risk		1.19		2.19
		(1.01)		(1.65)
Patience		-1.67		-2.57
		(1.10)		(1.70)
Employed		1.81		3.78
		(8.75)		(12.79)
Constant	20.13***	-28.70	22.10^{**}	-65.04*
	(6.30)	(20.17)	(10.15)	(32.32)
var(e.VCA)		. ,	800.58***	550.50***
			(241.69)	(164.17)
N	51	51	51	51
Location Fixed Effects	No	Yes	No	Yes

532 Notes: Ordinary least squares ((1)-(2)) and tobit regressions ((3)-(4)); upper limit 46 and 533 lower limit 0). Standard errors in parentheses. p < 0.10, ** p < 0.05, *** p < 0.01. 534 StrangerAdult, StrangerChild, OwnChild equals 1 for the respective treatments, and 0 for 535 the baseline NoObserver treatment. Age is measured in years. Female equals 1 for female participants. The number of kids controls for the respective variable for each participant. 536 Risk measures self-assessed risk attitudes with higher values indicating higher risk-seek-537 538 ing. Patience measures self-assessed time preferences with higher values indicating higher 539 patience. Location Fixed Effects include dummies for study locations Rathausgalerien, 540 Herbstmesse, and Sillpark.

542 **6. Discussion**

543 In an intergenerational public good (for example, planting trees that offset 544 CO2 emissions), the beneficiaries (future generations) are not the same as the de-545 cision-makers (current generation). We conjectured that parents, who have a ge-546 netic link to the future through their children, would be particularly likely to invest 547 in planting trees, a measure of VCA. In our novel lab-in-the-field study, we found 548 a remarkable willingness of parents to invest in the VCA: over 80% of all parents 549 invested in the VCA, with two-thirds of all participants investing their entire endowment into planting trees. This is far more than the usual VCA contributions 550 551 found in the literature: Bruns et al. (2018) report that participants spent 35% of a

⁵⁴¹

default amount of money on VCA, while Diederich and Goeschl (2014) find thatonly 16% of subjects chose the emission reduction instead of a cash amount.

554 We proposed that VCA would be heightened when a parent is being ob-555 served by their own offspring. The parent's own child would serve multiple pur-556 poses, most importantly as a reminder of the fact that a (genetic) link connects the parent (decision-maker) to their own child (future beneficiary). Across our entire 557 558 sample, we find some evidence for the hypothesis that parents give more when 559 their children are watching their VCA decision. Importantly, education plays a 560 key role: as Diedrich and Goeschl (2014) note, higher education increases the 561 willingness to engage in VCA and, furthermore, in our setting, our treatment effects are substantially larger in the subsample of participants with a high school 562 563 diploma. We find consistent evidence that parents with a high school diploma are 564 more likely to invest in VCA when their own child is observing them, both relative 565 to when no observer is present as well as when another child (to whom they are 566 not related) observes them. This latter finding rules out the explanation that these 567 parents engage in the VCA when a non-genetically linked future beneficiary is 568 present, consistent with the argument that intergenerational transmission of bene-569 fits is driven by parents' realization that VCA today helps their own children in 570 the future.

571 Our study makes several contributions to the literature. First, we contribute 572 to the literature on VCA. Previous studies have studied both the personal charac-573 teristics that determined engagement with VCA (Diederich and Goeschl 2014) 574 and contextual cues-often in the form of nudges-that can lead to more VCA 575 (see, e.g., Araña and León 2013; Böhm et al. 2020; Carattini and Blasch 2020). In 576 this paper, we focus instead on a novel context that we use as an intervention - the 577 role of the genetic link across the generations. Since VCAs are intergenerational 578 by nature, we argue that VCA interventions can benefit from taking into account 579 the intergenerational structure of families. We show that parents are indeed more

Fornwagner & Hauser

willing to invest in future public goods when they are observed by their children, not just other adults or children – an effect that is particularly strong among more educated parents.¹⁸ The presence of their child might have triggered several responses in parents, through which the treatment may have worked, including making salient to the parent that their child is a direct future beneficiary of their actions today, that they serve as a role model to their child on environmental issues, or even that their child might hold them accountable for selfish behavior.

587 Second, we contribute to the burgeoning literature on intergenerational pub-588 lic goods. Previous research has studied resource replenishment rates (Fischer et 589 al. 2004), institutions (Hauser et al. 2014), and peer punishment (Lohse and 590 Waichman 2020). However, a previously neglected aspect of intergenerational 591 public goods is relatedness (Nowak 2006): decision-makers may not be present to 592 reap the benefits of their actions in the future, but their own descendants could 593 benefit. As a result, genetic offspring should be considered in other interventions 594 to increase contributions to intergenerational public goods.

595 Furthermore, our study also speaks to standard public goods game: alt-596 hough observability is a widely studied intervention in economics (e.g., Hoffman 597 et al. 1996; Yoeli et al. 2013), our study suggests that the "qualitative" type of 598 observers matters: while adults are typically recruited for studies using observa-599 bility, we show that variation in observers can yield differing results. In our set-600 ting, adult observers did not affect VCA, neither in the main nor subgroup anal-601 yses. Our findings document the importance of choosing an observer that manip-602 ulates the theoretical construct in question.

603 Finally, we contribute to the long-standing literature on child-parent inter-604 actions. Most of this literature has only investigated one direction of this causal

¹⁸ The importance of the role of education on VCA has previously been noted (see Diederich and Goeschl 2014).

605 relationship—how parents influence their children—such as, for example, the ex-606 tent to which parents' sharing behavior in the dictator game influences their 607 child's subsequent dictator game behavior (Ben-Ner et al. 2017). Similarly, prior 608 fieldwork has found that preferences are shaped by their parents' behavior in 609 childhood and persist into adulthood (Fernández et al. 2004). Here, we reverse the causal direction of this relationship, finding that parents' behavior is shaped by 610 611 their children. Our intervention is relatively minimal and only involves observation by children, leaving open the possibility that children's actual influence on 612 613 their parents is much larger in reality.

614 Our findings offer practical implications for policy-makers and research questions for scholars across a variety of domains. We focused on VCA, specifi-615 cally planting trees. However, parents make many important decisions in daily life 616 617 that have consequences, if not always for future generations, at least for years and 618 decades to come that also shape the lives of the next generation. Consider, for 619 instance, voting: in many countries (including Austria), adults are not allowed to 620 take their children into the voting booth. Would parties that emphasize long-term 621 investments in education and environmental protection receive a greater voting 622 share if parents had to choose under the watchful eyes of their own children? 623 While this is an open empirical question, one could imagine that voting systems 624 may take such considerations into account (e.g., Kamijo et al. 2017). Even in more 625 mundane activities, such as shopping for groceries (e.g., buying meat or vegetar-626 ian alternatives), or choosing whether to take the bike to work or on the school 627 run, a parent's behavior may be affected if their own children are present during 628 the decision-making process.

629 Of course, our study is not without limitations. Our results only speak to a 630 certain segment of society: adults with at least one child. We did not investigate 631 how parents are different in their VCA behavior from adults who are not parents. 632 We chose not to compare parents and non-parents for several reasons. First, po-633 tential selection issues would complicate the interpretation of any results: do non-634 parents choose not to have children for reasons that are related to intergenerational 635 considerations (e.g., environmental burden, overpopulation), or did they initially 636 want to have children but were not able to have them for one reason or another? Second, there is no obvious "kin" equivalent for non-parents who could act as the 637 relevant observer: children are a parent's obvious connection to the future, 638 whereas for non-parents other relatives (e.g., their own parents or siblings) may 639 640 not benefit from the intergenerational public good in the future. Other proxies 641 (e.g., nephews or nieces) may not be as close to the non-parent as a parent's own 642 child.

643

644 7. Concluding remarks

645 In conclusion, we demonstrated that different observers may differentially 646 affect parents' costly investment into VCAs. Because of the intergenerational as-647 pect of VCAs, we argued that the parent's own child is a particularly effective 648 observer to encourage parental VCA behavior, as children are a genetic link for 649 parents to the future. As climate change continues to accelerate, more research 650 will be needed to understand how researchers and policy-makers can encourage 651 VCA – one pathway may be through the leverage and watchful eyes of children 652 who stand to gain from encouraging today's investments into the future.

654	Other information
655	Ethical Approval: The ethics committee of the University of Innsbruck has
656	approved this research (Certificate of good standing, 43/2019; July 29 2019).
657	Pre-Registration: The project has been pre-registered before data collection
658	(see "Saving the planet – one tree at a time" (#27772) on aspredicted.org). The
659	pre-analysis plan is available on request.
660	Author Contributions: Both authors contributed equally to all aspects of the
661	project, including, but not limited to, experimental design, project planning, im-
662	plementation, manuscript writing, and data analysis.
663	Competing Interests: The authors declare no competing interests.
664	
665	
666	Availability statements
667	Data: The datasets generated and analyzed will be made available through
668	the Open Science Framework after publication:
669	https://osf.io/2kdgz/?view_only=ae4b96704c8f41d8b66eebd1e5ce7bbf
670	Code: Custom code that supports the findings of the study will be made
671	available through the Open Science Framework after publication:
672	https://osf.io/2kdgz/?view_only=ae4b96704c8f41d8b66eebd1e5ce7bbf
673	
674	

675 Acknowledgments

We are grateful to the Diligentia Foundation for Empirical Research, which funded this project. The funders have no role in study design, data collection, and analysis, decision to publish, or preparation of the manuscript. Additionally, we would like to thank the SFB F63 "Credence Goods, Incentives and Behavior" for financial support.

681 We would like to thank Andreas Wildauer, head of the Forestry Office Innsbruck, for his willingness and assistance in collaborating with us on this project. 682 683 Moreover, we thank the City of Innsbruck for support and implementing the for-684 esting program used in this study. We also thank Loukas Balafoutas for his insightful feedback and Timo Goeschl for discussing the initial idea with us. Be-685 686 sides, we are grateful for feedback from an anonymous referee solicited by the 687 Diligentia Foundation for Empirical Research when our grant application was re-688 viewed and approved. Thank you also to the reading group at the University of 689 Innsbruck and the research seminar at the University of Cologne for constructive 690 discussions.

This project would not have been possible without the excellent assistance of our student helpers and the confederates who spend many hours with us in the field. Moreover, we are grateful to the research assistants who helped to develop a children's entertainment program, build and run the recruitment stand, and supported other aspects of the research program needed to run our experimental study successfully.

697

699 **References**

- Adriani, F., Matheson, J. A. and Sonderegger, S. (2018) 'Teaching by example and induced beliefs in a model of cultural transmission', *Journal of Economic Behavior and Organization*, 145, pp. 511–529.
- Allcott, H. and Rogers, T. (2014) 'The short-run and long-run effects of
 behavioral interventions: Experimental evidence from energy conservation', *American Economic Review*, 104(10), pp. 3303–3337.
- Andreoni, J. (1995) 'Warm-glow versus cold-prickle: the effects of positive
 and negative framing on cooperation in experiments', *The Quarterly Journal of Economics*, 110(1), pp. 1–21.
- Araña, J. E. and León, C. J. (2013) 'Can defaults save the climate? Evidence
 from a field experiment on carbon offsetting programs', *Environmental and Resource Economics*, 54(4), pp. 613–626.
- Balafoutas, L., Nikiforakis, N. and Rockenbach, B. (2014) 'Direct and
 indirect punishment among strangers in the field', *Proceedings of the National Academy of Sciences*, 11(45), pp. 15924–15927.
- Balliet, D. (2010) 'Communication and cooperation in social dilemmas: A
 meta-analytic review', *Journal of Conflict Resolution*, 54(1), pp. 39–57.
- Bastin, J.-F. *et al.* (2019) 'The global tree restoration potential', *Science*,
 365(6448), pp. 76–79.
- Bateson, M., Nettle, D. and Roberts, G. (2006) 'Cues of being watched
 enhance cooperation in a real-world setting', *Biology Letters*, 2(3), pp. 412–414.
- Ben-Ner, A., List, J. A., Putterman, L. and Samek, A. (2017) 'Learned
 generosity? An artefactual field experiment with parents and their children', *Journal of Economic Behavior and Organization*, 143, pp. 28–44.
- Böhm, R., Gürerk, Ö. and Lauer, T. (2020) 'Nudging climate change
 mitigation: A laboratory experiment with inter-generational public goods', *SSRN Working Paper*.

727	Bracht, J. and Feltovich, N. (2009) 'Whatever you say, your reputation
728	precedes you: Observation and cheap talk in the trust game', Journal of Public
729	Economics, 93(9-10), pp. 1036-1044.
730	Bradley, A., Lawrence, C. and Ferguson, E. (2018) 'Does observability
731	affect prosociality?', Proceedings of the Royal Society B: Biological Sciences,
732	285.1875(20180116).
733	Bruns, H., Kantorowicz-Reznichenko, E., Klement, K., Jonsson, M. L. and
734	Rahali, B. (2018) 'Can nudges be transparent and yet effective?', Journal of
735	Economic Psychology, 65, pp. 41–59.
736	Carattini, S. and Blasch, J. (2020) 'Nudging when the descriptive norm is
737	low: Evidence from a carbon offsetting field experiment', SSRN Working Paper.
738	Cassar, A., Wordofa, F. and Zhang, Y. J. (2016) 'Competing for the benefit
739	of offspring eliminates the gender gap in competitiveness', Proceedings of the
740	National Academy of Sciences, 113(19), pp. 5201–5205.
741	Charness, G. and Villeval, M. C. (2009) 'Cooperation and competition in
742	intergenerational experiments in the field and the laboratory', American Economic
743	<i>Review</i> , 99(3), pp. 956–978.
744	Chen, D. L., Schonger, M. and Wickens, C. (2016) 'oTree-An open-source
745	platform for laboratory, online, and field experiments', Journal of Behavioral and
746	Experimental Finance, 9, pp. 88–97.
747	Dengler, S., Gerlagh, R., Trautmann, S. T. and Van De Kuilen, G. (2018)
748	'Climate policy commitment devices', Journal of Environmental Economics and
749	Management. Elsevier, 92, pp. 331-343.
750	Diederich, J. and Goeschl, T. (2014) 'Willingness to pay for voluntary
751	climate action and its determinants: Field-experimental evidence', Environmental
752	and Resource Economics, 57(3), pp. 405–429.
753	Dryler, H. (1998) 'Parental role models, gender and educational choice',
754	The British Journal of Sociology, pp. 357–398.

- Ekström, M. (2012) 'Do watching eyes affect charitable giving? Evidence
- from a field experiment', *Experimental Economics*, 15(3), pp. 530–546.
- 757 European Environment Agency (2012) *Trees help tackle climate change*,
- 758 https://www.eea.europa.eu/articles/forests-health-and-climate-change/key-
- 759 *facts/trees-help-tackle-climate-change (accessed 18.9.2020).*
- Eurostat (2017) People in the EU: who are we and how do we live?,
- 761 *https://ec.europa.eu/eurostat/ (accessed 29.5.2019).*
- 762 Eurostat (2018) *Greenhouse gas emissions per capita*.
- Falk, A. et al. (2018) 'Global evidence on economic preferences',
- 764 *Quarterly Journal of Economics*, 133(4), pp. 1645–1692.
- Fehr, E. and Gächter, S. (2000) 'Cooperation and punishment in public
 goods experiments', *American Economic Review*, 90(4), pp. 980–994.
- Fernández, R., Fogli, A. and Olivetti, C. (2004) 'Mothers and sons:
 Preference formation and female labor force dynamics', *Quarterly Journal of Economics*, 119(4), pp. 1249–1299.
- Fischer, M. E., Irlenbusch, B. and Sadrieh, A. (2004) 'An intergenerational
- common pool resource experiment', Journal of Environmental Economics and
- 772 *Management*, 48(2), pp. 811–836.
- Goeschl, T., Kettner, S. E., Lohse, J. and Schwieren, C. (2020) 'How much
 can we learn about voluntary climate action from behavior in public goods
 games?', *Ecological Economics*, 171, p. 106591.
- Hamilton, W. D. (1964a) 'The genetical evolution of social behaviour. I',
- Journal of Theoretical Biology, 7(1), pp. 1–16.
- Hamilton, W. D. (1964b) 'The genetical evolution of social behaviour. II',
- Journal of Theoretical Biology, 7(1), pp. 17–52.
- 780 Hauser, O. P., Gino, F. and Norton, M. I. (2018) 'Budging beliefs, nudging
- 781 behaviour', *Mind and Society*, 17(1–2), pp. 15–26.
- 782 Hauser, O. P., Hendriks, A., Rand, D. G. and Nowak, M. A. (2016) 'Think

global, act local: Preserving the global commons', *Scientific Reports*, 6(54), p.
36079.

- Hauser, O. P., Rand, D. G., Peysakhovich, A. and Nowak, M. A. (2014)
 'Cooperating with the future', *Nature*, 511, pp. 220–223.
- Hoffman, E., McCabe, K. and Smith, V. L. (1996) 'Social distance and
 other-regarding behavior in dictator games', *The American Economic Review*.
 JSTOR, 86(3), pp. 653–660.
- Jachimowicz, J. M., Hauser, O. P., O'Brien, J. D., Sherman, E. and
 Galinsky, A. D. (2018) 'The critical role of second-order normative beliefs in
 predicting energy conservation', *Nature Human Behaviour*, 2(10), pp. 757–764.
- Kamijo, Y., Komiya, A., Mifune, N. and Saijo, T. (2017) 'Negotiating with
 the future: incorporating imaginary future generations into negotiations', *Sustainability Science*, 12(3), pp. 409–420.
- Keller, B. K. and Whiston, S. C. (2008) 'The role of parental influences on
 young adolescents' career development', *Journal of Career Assessment*, 16(2),
 pp. 198–217.
- Kesternich, M., Löschel, A. and Römer, D. (2016) 'The long-term impact
 of matching and rebate subsidies when public goods are impure: Field
 experimental evidence from the carbon offsetting market', *Journal of Public Economics*, 137, pp. 70–78.
- Kesternich, M., Römer, D. and Flues, F. (2019) 'The power of active choice: Field experimental evidence on repeated contribution decisions to a carbon offsetting program', *European Economic Review*, 114, pp. 76–91.
- Knafo, A. and Schwartz, S. H. (2001) 'Value socialization in families of
 Israeli-born and Soviet-born adolescents in Israel', *Journal of Cross-Cultural Psychology*, 32, pp. 213–228.
- Kollmuss, A., Lazarus, M., Lee, C., LeFranc, M. and Polycarp, C. (2010)
 Handbook of carbon offset programs: Trading systems, funds, protocols and

812 *Protocols and Standards*. Routledge.

- Lawson, D. F. *et al.* (2018) 'Intergenerational learning: Are children key in
 spurring climate action?', *Global Environmental Change*, 53, pp. 204–208.
- Lawson, D. F. *et al.* (2019) 'Children can foster climate change concern
 among their parents', *Nature Climate Change*, 9(6), pp. 458–462.
- Löfgren, Å., Martinsson, P., Hennlock, M. and Sterner, T. (2012) 'Are experienced people affected by a pre-set default option-Results from a field experiment', *Journal of Environmental Economics and Management*, 63(1), pp. 66–72.
- Lohse, J. and Waichman, I. (2020) 'The effects of contemporaneous peer punishment on cooperation with the future', *Nature Communications*. Nature Publishing Group, 11(1), pp. 1–8.
- Löschel, A., Sturm, B. and Vogt, C. (2013) 'The demand for climate protection-Empirical evidence from Germany', *Economics Letters*, 118(3), pp. 415–418.
- MacKerron, G. J., Egerton, C., Gaskell, C., Parpia, A. and Mourato, S.
 (2009) 'Willingness to pay for carbon offset certification and co-benefits among
 (high-)flying young adults in the UK', *Energy Policy*.
- McCord, J. and McCord, W. (1958) 'The effects of parental role model on
 criminality', *Journal of Social Issues*, 14(3), pp. 66–75.
- Milinski, M. and Rockenbach, B. (2012) 'On the interaction of the stick and
 the carrot in social dilemmas', *Journal of Theoretical Biology*, 299, pp. 139–143.
- Milinski, M., Semmann, D., Krambeck, H.-J. and Marotzke, J. (2006)
 'Stabilizing the earth's climate is not a losing game: Supporting evidence from
 public goods experiments', *Proceedings of the National Academy of Sciences*,
 103(11), pp. 3994–3998.
- 838 Miller, J. H., Butts, C. T. and Rode, D. (2002) 'Communication and

- cooperation', *Journal of Economic Behavior and Organization*, 47(2), pp. 179–
 195.
- Nowak, M. A. (2006) 'Five rules for the evolution of cooperation', *Science*,
 314(5805), pp. 1560–1563.
- Ponte, A. Del, Delton, A. W., Kline, R. and Seltzer, N. A. (2017) 'Passing
 It Along: Experiments on Creating the Negative Externalities of Climate Change', *The Journal of Politics*, 79(4), pp. 1444–1448.
- Rand, D. G., Dreber, A., Ellingsen, T., Fudenberg, D. and Nowak, M. A.
 (2009) 'Positive interactions promote public cooperation', *Science*, 325(5945),
 pp. 1272–1275.
- Rand, D. G. and Nowak, M. A. (2013) 'Human cooperation', *Trends in Cognitive Sciences*, 17(8), pp. 413–425.
- Rege, M. and Telle, K. (2004) 'The impact of social approval and framing
 on cooperation in public good situations', *Journal of Public Economics*. Elsevier,
 88(7–8), pp. 1625–1644.
- Rockenbach, B. and Milinski, M. (2006) 'The efficient interaction of indirect reciprocity and costly punishment', *Nature*, 444(7120), pp. 718–723.
- Rockenbach, B. and Milinski, M. (2011) 'To qualify as a social partner,
 humans hide severe punishment, although their observed cooperativeness is
 decisive', *Proceedings of the National Academy of Sciences*, 108(45), pp. 18307–
 18312.
- 860 Sefton, M., Shupp, R. and Walker, J. M. (2007) 'The effect of rewards and 861 sanctions in provision of public goods', *Economic Inquiry*, 45(4), pp. 671–690.
- Shahrier, S., Kotani, K. and Saijo, T. (2017) 'Intergenerational sustainability dilemma and the degree of capitalism in societies: a field experiment', *Sustainability Science*, 12(6), pp. 957–967.
- 865 Small, D. A., Loewenstein, G. F. and Slovic, P. (2007) 'Sympathy and 866 callousness: The impact of deliberative thought on donations to identifiable and

- statistical victims', Organizational Behavior and Human Decision Processes,
 102(2), pp. 143–153.
- 869 Smith, J. M. (1977) 'Parental investment: A prospective analysis', *Animal*870 *Behaviour*.
- 871 Strauss, C. (1992) 'Models and motives', *Human Motives and Cultural*872 *Models*, pp. 1–20.
- 873 Sutter, M., Kocher, M. G., Daniela, G. R. and Trautmann, S. T. (2013)
 874 'Impatience and uncertainty: Experimental decisions predict adolescents' field
 875 behavior', *American Economic Review*, 103(1), pp. 510–531.
- 876 Thaler, R. H. and Sunstein, C. R. (2008) *Nudge: Improving decisions about*877 *health, wealth, and happiness.* Penguin.
- Torres, A. B., MacMillan, D. C., Skutsch, M. and Lovett, J. C. (2015)
 "Yes-in-my-backyard": Spatial differences in the valuation of forest services and
 local co-benefits for carbon markets in México', *Ecological Economics*, 109, pp.
 130–141.
- Trivers, R. L. (1972) 'Parental investment and sexual selection', in
 Campbell, B. (ed.) *Sexual Selection and the Descent of Man.* Aldine de Gruyter,
 New York, pp. 136–179.
- Wynes, S. and Nicholas, K. A. (2017) 'The climate mitigation gap:
 Education and government recommendations miss the most effective individual
 actions', *Environmental Research Letters*, 17(7), p. 074024.
- Yoeli, E., Hoffman, M., Rand, D. G. and Nowak, M. A. (2013) 'Powering
 up with indirect reciprocity in a large-scale field experiment', *Proceedings of the National Academy of Sciences*, 110, pp. 10424–10429.
- Zagheni, E. (2011) 'The leverage of demographic dynamics on carbon
 dioxide emissions: Does age structure matter?', *Demography*, 48(1), pp. 371–399.

University of Innsbruck - Working Papers in Economics and Statistics Recent Papers can be accessed on the following webpage:

https://www.uibk.ac.at/eeecon/wopec/

- 2020-23 Helena Fornwagner, Oliver P. Hauser: Climate action for (my) children
- 2020-22 **Esther Blanco, Natalie Struwe, James M. Walker:** Incentivizing public good provision through outsider transfers: experimental evidence on sharing rules and additionality requirements
- 2020-21 Loukas Balafoutas, Helena Fornwagner, Rudolf Kerschbamer, Matthias Sutter, Maryna Tverdostup: Diagnostic Uncertainty and Insurance in Credence Goods Markets
- 2020-20 Anna Ulrichshofer, Markus Walzl: Customer Disputes, Misconduct, and Reputation Building in the Market for Financial Advice
- 2020-19 Anna Ulrichshofer, Markus Walzl: Social Comparison and Optimal Contracts in the Competition for Managerial Talent
- 2020-18 Martin Obradovits, Philipp Plaickner: Searching for Treatment
- 2020-17 Jun Honda: The Gender-Punishment Gap revisited
- 2020-16 Jun Honda: The Relation between Rankings and Risk-Taking in the Labor Market for Financial Advice
- 2020-15 Christina Bannier, Eberhard Feess, Natalie Packham, Markus Walzl: Differentiation and Risk-Aversion in Imperfectly Competitive Labor Markets
- 2020-14 Felix Holzmeister, Rudolf Kerschbamer: oTree: The Equality Equivalence Test
- 2020-13 **Parampreet Christopher Bindra, Graeme Pearce:** The effect of priming on fraud: Evidence from a natural field experiment
- 2020-12 Alessandro De Chiara, Marco A. Schwarz: A Dynamic Theory of Regulatory Capture
- 2020-11 Christoph Huber, Jürgen Huber, Michael Kirchler: Market shocks and professionals' investment behavior Evidence from the COVID-19 crash
- 2020-10 Elisabeth Gsottbauer, Daniel Müller, Samuel Müller, Stefan T. Trautmann, Galina Zudenkova: Social class and (un)ethical behavior: Causal versus correlational evidence
- 2020-09 Parampreet Christopher Bindra, Rudolf Kerschbamer, Daniel Neururer, Matthias Sutter: Reveal it or conceal it: On the value of second opinions in a low-entrybarriers credence goods market

- 2020-08 **Robert Steiger, Eva Posch, Gottfried Tappeiner, Janette Walde:** Effects of climate change on tourism demand considering individual seasonal preferences
- 2020-07 Fang Liu, Alexander Rasch, Marco A. Schwarz, Christian Waibel: The role of diagnostic ability in markets for expert services
- 2020-06 Matthias Stefan, Jürgen Huber, Michael Kirchler, Matthias Sutter, Markus Walzl: Monetary and Social Incentives in Multi-Tasking: The Ranking Substitution Effect
- 2020-05 **Michael Razen, Jürgen Huber, Laura Hueber, Michael Kirchler, Matthias Stefan:** Financial Literacy, Economic Preferences, and Adolescents' Field Behavior
- 2020-04 Christian König-Kersting, Johannes Lohse, Anna Louisa Merkel: Active and Passive Risk-Taking
- 2020-03 **Christoph Huber, Jürgen Huber:** Bad bankers no more? Truth-telling and (dis)honesty in the finance industry
- 2020-02 Dietmar Fehr, Daniel Müller, Marcel Preuss: Social Mobility Perceptions and Inequality Acceptance
- 2020-01 Loukas Balafoutas, Rudolf Kerschbamer: Credence goods in the literature: What the past fifteen years have taught us about fraud, incentives, and the role of institutions
- 2019-21 Felix Holzmeister, Martin Holmen, Michael Kirchler, Matthias Stefan, Erik Wengström: Delegated Decision-Making in Finance
- 2019-20 Julia Rose, Michael Kirchler, Stefan Palan: Status and Reputation Nudging
- 2019-19 Felix Holzmeister, Matthias Stefan: The risk elicitation puzzle revisited: Acrossmethods (in)consistency?
- 2019-18 Katharina Momsen, Markus Ohndorf: Information Avoidance, Selective Exposure, and Fake(?) News-A Green Market Experiment
- 2019-17 **Stjepan Srhoj, Bruno Skrinjaric, Sonja Radas, Janette Walde:** Closing the Finance Gap by Nudging: Impact Assessment of Public Grants for Women Entrepreneurs
- 2019-16 Adam Farago, Martin Holmen, Felix Holzmeister, Michael Kirchler, Michael Razen: Cognitive Skills and Economic Preferences in the Fund Industry
- 2019-15 Christopher Kah, Daniel Neururer: Generiert der stationäre Buchhandel positive Nachfrageeffekte und verhilft dadurch dem Kulturgut Buch bei seiner Verbreitung?
 Ein natürliches Experiment
- 2019-14 Stjepan Srhoj, Michael Lapinski, Janette Walde: Size matters? Impact evaluation of business development grants on SME performance

- 2019-13 Andrea M. Leiter, Engelbert Theurl: Determinants of prepaid systems of healthcare financing A worldwide country-level perspective
- 2019-12 Michael Razen, Michael Kirchler, Utz Weitzel: Domain-Specific Risk-Taking Among Finance Professionals
- 2019-11 Jonathan Hall, Rudolf Kerschbamer, Daniel Neururer, Eric Skoog: Uncovering sophisticated discrimination with the help of credence goods markups - evidence from a natural field experiment
- 2019-10 Daniela Glätzle-Rützler, Philipp Lergetporer, Matthias Sutter: Collective intertemporal decisions and heterogeneity in groups
- 2019-09 Morten Hedegaard, Rudolf Kerschbamer, Daniel Müller, Jean-Robert Tyran: Distributional Preferences Explain Individual Behavior Across Games and Time
- 2019-08 **Daniel Müller, Sander Renes:** Fairness Views and Political Preferences Evidence from a representative sample
- 2019-07 Florian Lindner, Michael Kirchler, Stephanie Rosenkranz, Utze Weitzel: Social Status and Risk-Taking in Investment Decisions
- 2019-06 Christoph Huber, Julia Rose: Individual attitudes and market dynamics towards imprecision
- 2019-05 Felix Holzmeister, Jürgen Huber, Michael Kirchler, Florian Lindner, Utz Weitzel, Stefan Zeisberger: What Drives Risk Perception? A Global Survey with Financial Professionals and Lay People
- 2019-04 **David M. McEvoy, Tobias Haller, Esther Blanco:** The Role of Non-Binding Pledges in Social Dilemmas with Mitigation and Adaptation
- 2019-03 Katharina Momsen, Markus Ohndorf: When do people exploit moral wiggle room? An experimental analysis in a market setup
- 2019-02 **Rudolf Kerschbamer, Daniel Neururer, Matthias Sutter:** Credence goods markets and the informational value of new media: A natural field experiment
- 2019-01 Martin Geiger, Eric Mayer, Johann Scharler: Inequality and the Business Cycle: Evidence from U.S. survey data

University of Innsbruck

Working Papers in Economics and Statistics

2020-23

Helena Fornwagner, Oliver P. Hauser

Climate action for (my) children

Abstract

Sustaining large-scale public goods, such as the environment, requires individuals to take action; however, motivating voluntary climate action (VCA) is difficult because decision-makers today do not stand to benefit from their investments. Here, we propose that parents invest more in VCA if their link to future generations-through their offspring-is made salient. In a novel lab-in-the-field experiment, we vary whether parents are observed during a VCA decision (i.e., investing in planting real-world trees) by their own child. In addition to a no-observer control, we run additional control conditions with an unrelated adult or an unrelated child observing the parent decision-maker. As predicted, VCA varies across conditions, with larger treatment effects occurring when a parent's own child is the observer. In subgroup analyses, larger treatment effects occur among more educated parents. As a result of this study, VCA across conditions led to 14,000 trees being planted, offsetting approximately 8% of participants' annual CO2 emissions for around four generations.

ISSN 1993-4378 (Print) ISSN 1993-6885 (Online)