

A Service of



Leibniz-Informationszentrum Wirtschaft Leibniz Information Centre

Pencavel, John

Working Paper

Wage Differentials, Bargaining Protocols, and Trade Unionism in Mid-Twentieth Century American Labor Markets

IZA Discussion Papers, No. 13175

Provided in Cooperation with:

IZA - Institute of Labor Economics

Suggested Citation: Pencavel, John (2020): Wage Differentials, Bargaining Protocols, and Trade Unionism in Mid-Twentieth Century American Labor Markets, IZA Discussion Papers, No. 13175, Institute of Labor Economics (IZA), Bonn

This Version is available at: https://hdl.handle.net/10419/216487

Standard-Nutzungsbedingungen:

Die Dokumente auf EconStor dürfen zu eigenen wissenschaftlichen Zwecken und zum Privatgebrauch gespeichert und kopiert werden.

Sie dürfen die Dokumente nicht für öffentliche oder kommerzielle Zwecke vervielfältigen, öffentlich ausstellen, öffentlich zugänglich machen, vertreiben oder anderweitig nutzen.

Sofern die Verfasser die Dokumente unter Open-Content-Lizenzen (insbesondere CC-Lizenzen) zur Verfügung gestellt haben sollten, gelten abweichend von diesen Nutzungsbedingungen die in der dort genannten Lizenz gewährten Nutzungsrechte.

Terms of use:

Documents in EconStor may be saved and copied for your personal and scholarly purposes.

You are not to copy documents for public or commercial purposes, to exhibit the documents publicly, to make them publicly available on the internet, or to distribute or otherwise use the documents in public.

If the documents have been made available under an Open Content Licence (especially Creative Commons Licences), you may exercise further usage rights as specified in the indicated licence.





DISCUSSION PAPER SERIES

IZA DP No. 13175

Wage Differentials, Bargaining Protocols, and Trade Unionism in Mid-Twentieth Century American Labor Markets

John Pencavel

APRIL 2020



DISCUSSION PAPER SERIES

IZA DP No. 13175

Wage Differentials, Bargaining Protocols, and Trade Unionism in Mid-Twentieth Century American Labor Markets

John Pencavel

Stanford University and IZA

APRIL 2020

Any opinions expressed in this paper are those of the author(s) and not those of IZA. Research published in this series may include views on policy, but IZA takes no institutional policy positions. The IZA research network is committed to the IZA Guiding Principles of Research Integrity.

The IZA Institute of Labor Economics is an independent economic research institute that conducts research in labor economics and offers evidence-based policy advice on labor market issues. Supported by the Deutsche Post Foundation, IZA runs the world's largest network of economists, whose research aims to provide answers to the global labor market challenges of our time. Our key objective is to build bridges between academic research, policymakers and society.

IZA Discussion Papers often represent preliminary work and are circulated to encourage discussion. Citation of such a paper should account for its provisional character. A revised version may be available directly from the author.

ISSN: 2365-9793

IZA DP No. 13175 APRIL 2020

ABSTRACT

Wage Differentials, Bargaining Protocols, and Trade Unionism in Mid-Twentieth Century American Labor Markets

Income inequality has been lower in periods when trade unionism has been strong. Using observations on wages by occupation, by geography, and by gender in collective bargaining contracts from the 1940s to the 1970s, patterns in movements of wage differentials are revealed. As wages increased, some contracts maintained relative wage differentials constant, some maintained absolute differences in wages constant, others combined these two patterns, and some did not reveal an obvious pattern. The patterns persisted even as price inflation increased in the 1970s. The dominant pattern implies a reduction in inequality as usually measured.

JEL Classification: J31, J51, N32

Keywords: income inequality, wage differentials , bargaining, trade unions

Corresponding author:

John Pencavel Department of Economics Stanford University Stanford, CA 94305-6072 USA

E-mail: pencavel@stanford.edu

Wage Differentials, Bargaining Protocols, and Trade Unionism in Mid-Twentieth Century American Labor Markets

John Pencavel*

Every change in wages tends to raise questions of internal equity that can be very troublesome to solve. Even if it is decided to raise all wages uniformly, it must be decided whether this is to be by a uniform percentage or a uniform amount, and whether the increase is to extend all the way up the structure of wages and salaries or only part way. The problems are not unlike those faced by the United States Congress in separating problems of the level of the income tax from issues of tax reform. (Rees(1970)).

Since the beginning of the twentieth century, there has been an association over time in America between the extent of unionism and income inequality. One expression of this is shown in Figure 1 where years in which a larger fraction of workers belong to unions tend to be years in which income inequality was low. The claim that this association is causal, that trade union behavior results in less inequality, requires a mechanism that links the practices of unions to inequality.

This paper asks whether this mechanism is found in enduring patterns of wage-setting in union-negotiated bargaining agreements. Reder and Neuman (1980) call such patterns bargaining protocols. They are conventions adopted by the parties to save on negotiation costs (including disagreements).

In the literature on the distribution of income, when increases in income are allocated among agents, there are at least two reference points for an allocation that some would judge as leaving the

^{*} Jed DeVaro made valuable comments on an early version of this paper,. Jackie Amanda Li helped in data analysis.

degree of inequality unchanged. One adopts a Relativist perspective according to which inequality would be unchanged if the increased income were distributed such that every agent received additional income in proportion to his or her initial income. A second reference point is Absolutist in which inequality would be unaltered if every agent received the same amount of additional income regardless of each agent's initial income.

In their choice among metrics to describe the extent of income inequality, economists tend to be Relativists in that their most common indicators of income inequality imply no change in inequality if all incomes change in the same proportion and in the same direction. This is true of Gini's coefficient, Atkinson's measure, Theil's index, the ratio of income at a high rank in the distribution to a lower ranked income, the share of aggregate income received by the top x percent of agents (as in Figure 1), and the coefficient of variation of income.

A few writers object to Relativist indicators of inequality. For instance, Serge-Christophe Kolm (1976) disapproved of "the social implications" of Relativism noting that a common proportionate increase in all incomes raises the incomes of the rich by a larger absolute amount than those of the poor, a property he labelled "rightist". The "leftist" indicator he proposed had the property that a common absolute increase in all incomes left inequality unchanged.¹

In place of abstract arguments about the merits and defects of various measures of income inequality, this paper reports the findings of an empirical investigation into how increases in labor income were actually allocated among workers. Also did these increases in income follow a simple regularity recognizable as an Absolutist standard or a Relativist standard or a mixture of both? Or

¹ Dalton's (1920) classic article on income inequality devotes considerable attention to the attributes of relative and of absolute measures of inequality.

perhaps no such regularity is evident.

Conceptual Framework and a Taxonomy

Intuition for the following research is provided by Figure 2 that, for a group of workers in various occupations in a specific contract, traces movements over time in a lower wage w_L and the associated hypothetical movements in a higher wage w_H . Increases in the lower wage correspond to rightward movements along the horizontal axis of Figure 2. The accompanying movements in the higher wage are measured on the vertical axis. N denotes the initial observations with coordinates $(W_H)_0$ for the higher wage and $(W_L)_0$ for the lower wage. At N, using a Relativist perspective, $(W_H)_0 = \lambda$ $(W_L)_0$ where $\lambda > 1$; or, at N, with an Absolutist outlook, $(W_H)_0 = k + (W_L)_0$ where k > 0. All wages in this figure are measured in nominal terms.

Envisage increases over time t in the lower wage. If the higher wage maintains the same value <u>relative</u> to the lower wage as at N, namely λ , then the higher wage follows the ray WH1. If wages lower than those at N's coordinates followed this same pattern, the ray WH1 would reach the origin. Starting at N, the ray WH1 may be written as

$$(1) w_{Ht} = \lambda w_{Lt}.$$

WH1 describes a Relativist relation between w_H and w_L .

On the other hand, as the lower wage rises over time t, if the higher wage maintains the same absolute difference from the lower wage as at N, successive increases in w_H would follow the ray WH2 along which w_H is k dollars greater than w_L :

$$(2) w_{H_t} = k + w_{I_t}.$$

Along WH2, w_H and w_L follow an Absolutist path. If this ray were extended to values of w_L less

than $(W_L)_0$, the ray would meet the vertical axis at k dollars.

A Relativist would describe movements along WH1 as constituting no change in wage inequality. By contrast, because the slope of WH1 is $\lambda > 1$ and the slope of WH2 is unity, an Absolutist would describe the widening dollar gap between the higher and lower wage along WH1 as one of increasing wage inequality. An Absolutist would propose that movements along WH2 represent no change in wage inequality whereas a Relativist would describe such movements as a reduction in wage inequality because the ratio of the higher wage to the lower wage along WH2 falls as the lower wage increases.

The initial conditions at N have an enduring consequence for subsequent wage differentials: the movements along WH1 preserve the initial wage ratio λ while the movements along WH2 maintain the initial wage difference k. These wage patterns endure because the inherited wage pattern has a standing that makes it the obvious starting point in negotiation. Indeed, when presented with the need to change wages, those actually involved in wage-setting often admit to starting with the existing wage distribution and then making adjustments to it.

The bargainers need not be "locked-in" to the initial wage ratio or wage difference. Consider the ray WH3 in Figure 2: at first, it follows WH2 with w_H exceeding w_L by k_I and then, after w_L reaches $(w_L)^*$, w_H continuously exceeds w_L by k_I where $k_I > k_I$. This might be called a <u>Piecewise</u> Absolutist path:

(3)
$$w_{Ht} = [k_1 + w_{Lt}]X + [k_2 + w_{Lt}] (1 - X)$$

where X = I for $w_L < (w_L)^*$ and X = 0 otherwise. An analogous <u>Piecewise Relativist</u> path may also cause a discontinuity in the *WH1* path.

The distinction between WH1 and WH2 is apparent in principle, but it can be difficult to distinguish them in practice especially if λ is only a little more than unity. If those involved in adjusting wages tend to favor one pattern over time, then following Reder and Neuman (1980) the pattern might be characterized as a wage-setting protocol, a convention or an enduring set of procedures that save on negotiation costs and that is acceptable to those whom the bargainers represent. One protocol is the Relativist in which wages are adjusted so that existing wage ratios are preserved. Another protocol is the Absolutist whereby the same dollar and cent change in wages is applied to all workers regardless of their existing wage.

This paper ascertains whether bargaining agents adhere to a readily identifiable protocol in setting wages. There may be no discernible protocol and the negotiation of a new contract may start from scratch and an entirely new wage distribution may come into effect that bears only a weak association with that thrashed out during the previous contract negotiations.

As described in the following section, for each contract, the wage distribution for a group of workers in different occupations or with different job titles is reduced to merely three points: w_H , the wages of the highest paid workers; w_L , the wages of the lowest paid workers, and w_M , the wages of those in the approximate middle of the wage distribution. The three groups of workers might be characterized as, respectively, skilled, unskilled, and semi-skilled workers. For each contract between workers and employers, these workers' wages are followed over time. With three wages, there are three Relativist wage differentials - w_H/w_L , w_H/w_M , and w_M/w_L - and, once two of them are given, the third can be determined. If two of these relative wage differentials are constant over time, the third will be constant also. There are three Absolutist wage differentials, namely, w_H-w_L , w_H-w_M , and w_M-w_L . If an Absolutist wage-setting protocol is followed such that two

of these differentials are constant over time, then necessarily the third absolute wage difference will be constant.

A third possibility is a contract that specifies one wage differential to be Relativist and a second wage differential Absolutist: a change in wages preserves the <u>relative</u> wages of some workers and maintains the same <u>absolute</u> difference between the wages of others. In this event, the third differential will be neither Relativist nor Absolutist even though its value is fully determined from the other wages. This third differential will be called a Blended wage-setting protocol and exhibits a mixture of Relativist and Absolutist elements.

To show this, using the notation of equations (1) and (2), suppose $w_{H\,t} = \lambda \, w_{L\,t}$ and $w_{M\,t} = k + w_{L\,t}$ implying the relation between w_{H} and w_{L} is Relativist and the relation between w_{M} and w_{L} is Absolutist. Then the remaining differential, that between w_{H} and w_{M} , may be written as

(4)
$$w_{Ht} - w_{Mt} = (\lambda - 1) w_{Mt} - \lambda k$$
 or as

(5)
$$w_{Ht}/w_{Mt} = \lambda [1 - (k/w_{Mt})].$$

Equations (4) and (5) each contain components of an Absolutist wage-setting relation and of a Relativist relation so Blended is an apt label. Provided the other two wage differentials follow their pattern, according to equations (4) and (5), neither the wage difference between w_H and w_M nor the wage ratio of w_H to w_M is a constant and independent of wage levels. However, if (k/w_{Mt}) takes on a "small" value, w_{Ht}/w_{Mt} may come close to being a constant. Also if λ is close to unity, movements in w_{Ht} - w_{Mt} will diverge little from constancy. Indeed, according to equation (4), w_{Ht} is linearly associated with w_{Mt} :

(6)
$$w_{Ht} = -\lambda k + \lambda w_{Mt}.$$

Designate this case Blended Type I. It is drawn by the ray WH4 in Figure 2.

A second case of this Blended wage setting retains the Absolutist relation $w_{Mt} = k + w_{Lt}$, but supposes that it is the relation between w_H and w_M that is Relativist, namely, $w_{Ht} = \lambda w_{Mt}$. In this case, Blended Type II, the wage difference between w_{Ht} and w_{Lt} and the wage ratio of w_{Ht} to w_{Lt} are

(7)
$$w_{Ht} - w_{Lt} = \lambda k + (\lambda - 1) w_{Lt} \text{ and}$$

(8)
$$w_{Ht}/w_{Lt} = \lambda [1 - (k/w_{Lt})],$$

and the relation between w_H and w_L is linear:

(9)
$$w_{Ht} = \lambda k + \lambda w_{Lt} .$$

The Observations on Wages

The information on wages is drawn from the Wage Chronology publications of the U.S. Bureau of Labor Statistics in its Bulletins published between 1949 and 1980.³ Workers' basic hourly wages (or, in a few instances, daily or weekly or monthly wages)⁴ are followed over time. What is measured is not the take-home earnings of these workers which will depend on factors such as their hours of work, any supplements they receive, and taxes they pay. Most of the contracts relate to the wages of workers in different jobs or occupations and these will be analyzed first. A few contracts specify hourly rates of pay for a given occupation across cities and two contracts specify wages by

²There is third case in which the relation between w_M and w_L is Relativist and that between w_H and w_M is Absolutist. This implies a linear relation between w_H and w_L . This combination of an Absolutist and Relativist wage-setting is not observed in the contracts below.

³The series ceased publication after 1980.

⁴ The information on wages of the bituminous coal miners and the Anaconda miners relate to daily pay. The contracts of the AT&T workers, the PG&E workers, and the workers at the New York City laundries designated weekly rates of pay. Those of the Greyhound workers listed monthly rates.

gender in the same occupation.

In the typical contract, the wages of a large number of jobs or occupations are reported in the Bulletins. Sometimes a range of wages is laid out for a given occupation or job. A range allows for some discretion in wage setting at the level of the plant or department and it provides for promotion within an occupation following training and experience. Whenever a BLS Bulletin reports a range of wages, the maximum of that range provides the observation in this paper. In some instances, it is only the maximum that the Bulletin reports.

From this wealth of detail, the wages of just three groups of workers are selected for analysis and these workers' wages are tracked over time. The three groups of workers are those who were paid the highest wage, those who were paid the lowest wage, and a third group with wages between the highest and lowest paid: w_{Hjt} denotes the highest wage specified in contract j and that became effective in year and month t; w_{Ljt} is the lowest wage specified in contract j at t; and w_{Mjt} is the Middle wage, a wage between w_{Hjt} and w_{Ljt} at t in contract j.

The identity of the three groups of workers for each contract is listed in Appendix Table A. In the empirical work, in measuring wages, all wage differences and all wage ratios are expressed in units rounded to two decimal places. These wages were specified in contracts negotiated by representative of employers and of workers; they are the outcome of explicit bargaining.

In all, there are 24 contracts on wages by occupation or by job title over time and they are listed in Table 1. The number of observations over time on each contract varies from that between the Commonwealth Edison Company of Chicago and the International Brotherhood of Electrical Workers from 1952 to 1973 with 18 observations to the contract specifying the wages of longshoremen on the Atlantic ports from 1934 to 1979 with 41 observations. The contract on the

railroad workers goes back to 1920. Aggregated over all of the 24 contracts in Table 1, there are 560 observations on each of the three wages recorded or 1,680 (560 x 3) wage-year observations.

The contracts examined here involved employers and workers in the private sector of the economy. This does not mean that public agencies were uninvolved in wage setting. During the Second World War, changes in wages had to be approved by the National War Labor Board. Its successor, the Wage Stabilization Board in the early 1950s served a watchdog role at a time when inflation became of increasing concern. In the early 1970s, the rising pace of wage and price inflation induced the government to establish the Council on Wage and Price Stability, the first head of which was Albert Rees. Throughout the years of the analysis here, certain sectors of the economy such as railroads, steel, and maritime trade were deemed to be of national importance and there were occasions when an emerging labor dispute induced the government to step in with mandatory arbitration. Hence these contracts in the BLS Bulletins were negotiated by private sector agents whose wage agreements were followed by public agencies concerned with the possible consequences of the negotiations for society at large.

In the context of wages determined by collective bargaining, a new wage structure is one that is explicitly accepted by the employers and by the workers or, more precisely, accepted by the agents of these principals. In a new wage contract, the trade union negotiators use some standard to assess whether the wages are "fair" or "appropriate". In this paper's epigraph, Albert Rees alludes to the equity issues raised. What is "fair" or "appropriate" may be determined by what has existed in the past. The comparison may take the form of either a Relativist assessment ("they have always been paid twice what that other group has been paid") or it may be an Absolutist judgment ("they have always been paid 25 cents an hour more than that other group was paid"). A wage structure deemed

to be "unfair" may jeopardize the negotiators' status in the union hierarchy. There have been instances of the rank-and-file rejecting the contract that their representatives have negotiated.⁵

Management may also be concerned with whether the wage structure will be seen as "fair" or "appropriate" insofar as perceptions of fairness affect workers' productivity and the probability of an interruption in production. In addition, management know their principals will be concerned with the implications of a new wage structure for costs and this might be calculated in terms of the dollar change in labor costs or in terms of the proportionate change in costs. Thus, both parties to the contract have reason to think in Relativist terms or in Absolutist terms or, indeed, in neither.

Most of the observations cover the period from the end of the Second World War to the late 1960s or 1970s. Over this period, the typical contract was renegotiated each year although there are a few occasions on which a new contract was not negotiated in a year and also a few occasions on which contracted wages were negotiated more than once in a year. When reference is made to the number of contracts, only those contracts that altered wage levels are counted (most of the contracts).

Many Bulletins provide estimates of the total number of workers covered by these contracts. In the later years of these contracts, in total, the wages of approximately one million workers were covered. All the major union-management private sector contracts in the economy are covered in these Wage Chronology publications. Information on the number of workers by occupation or job title is not available in these publications.

Table 2 reports the compound annual percentage growth rates of each wage series, denoted

⁵

by Δw_i for i = H, M, L, over the years stated in the table. In 14 of the 24 contracts listed in Table 2, their compound annual growth rates in wages exhibit the following pattern:

$$\Delta w_L > \Delta w_M > \Delta w_H.$$

That is, the growth rates of nominal wages for the lowest paid workers exceeded the growth rates of wages of workers in the middle of the wage distribution which, in turn, exceeded the growth rates of wages of the highest paid workers. These contracts are identified by an asterisk. In all but two of the contracts listed in Table 2, the compound annual growth rate of w_L equals or exceeds that of w_H . In short, measured by comparative compound annual growth rates in wages, wage inequality in wages fell over this period for those workers covered by these 14 contracts.

There is another pattern in Table 2; in seven contracts the following inequality holds:

That is, the growth rate of the wages of workers in the middle of the wage distribution was less than both those workers with the highest wages and those workers with the lowest wages. These seven contracts are identified by a triangle superscript. An explanation for this pattern will follow.

The compound annual growth rate of the wages of a group of workers is defined as

(12)
$$\Delta w = (w_T / w_O)^{1/n} - 1$$

where w_O is the value of the wage in the initial year O, w_T is the value of the wage in the terminal year T, and n = T - O.

Note that equation (12) is a Relativist metric; it is an operation on the <u>ratio</u> of the end-period value of wages to its value at the beginning of the period. An Absolutist might object to such a metric and call for the Absolutist analogue. Following the same chain of reasoning that yields equation (12), an Absolutist might propose that an appropriate description of the growth of wages

is D w, the average annual change in wages over a period of time :

(13)
$$D w = (w_T - w_Q) / n$$

D w is an operation on the <u>difference</u> between the end-period value of a variable and its value at the beginning of the period. Table 3 lists these average annual changes of each wage series, denoted by D w $_i$ for i = H, M, L, over the same years as those in Table 2.

Perhaps the most noteworthy feature of Table 3 is the frequency of near or exact equalities: 9 of the 24 contracts exhibit an equality such that $D w_j = D w_k$ and there are another 10 contracts where the difference between $D w_j$ and $D w_k$ is one or two cents.

Does the identification of a wage-setting protocol help understand these patterns in the movements of wage differentials?

Occupational Wage Differentials with Long and Definitive Patterns

Consider wage patterns that have operated over a long period of time (at least ten consecutive contracts) and that conform to an unambiguous interpretation.

Absolutist Wage Patterns

The earliest information on wage differentials in the Wage Chronology series is provided by the contract for non-operating railroad workers.⁶ The highest paid workers were Blacksmiths, the lowest paid workers were Helpers, and those occupying the approximate middle of the wage distribution were Groundmen.⁷ Between 1920 and 1937, there were only five contracts that resulted in a change in the hourly wage rates of these workers over these 17 years, a consequence perhaps of

⁶ By "non-operating" is meant workers who do not work on a moving train.

⁷ A Groundman digs holes and raises poles for electric power or telephone or telegraph lines.

the consumer price index in 1937 being 70 per cent of its level in 1920.⁸ After 1937 and until December 1977, there were 32 contracts that changed the wages of these workers.

The top six rows of Table 4 report the wage differences of these railroad workers: $w_H - w_L$, $w_H - w_M$, and $w_M - w_L$ were constant from 1920 to 1948 and then constant at a slightly higher value from 1949 to 1966. They are an example of what was called in Section II a Piecewise Absolutist wage-setting protocol. They are the empirical correspondence of the ray *WH3* in Figure 2. More instances of Absolutist protocols are listed in the other rows of Table 4.

Ship-building and ship-repairing workers on the Pacific coast maintained the same differences in hourly wages for at least 29 years. Bituminous coal miners had the same differences in full-time daily pay for at least 25 years.⁹

The contracts of the AT&T workers and the New York City laundry workers relate to weekly pay. The laundry workers' contracts specify virtual constancy of the differences in the weekly wages between non-commission routemen (w_H) and special delivery routemen (w_M) of \$12.40 for 24 years.¹⁰

The values of the annual compound growth rates in Table 4 show that, in all instances, lower wage workers enjoyed a higher growth rate than that experienced by higher wage workers. A Relativist would conclude that, for these workers over these years, wage inequality declined.

⁸ The hourly wage rates of these workers fell during the contraction of 1920-21 and then recovered. By 1937 they had returned to their 1920 levels.

⁹ Although there are observations from the Wage Chronology publications on the wages of these miners up to 1980, a comprehensive job reclassification in 1970 frustrates linking the wage series of each group of workers after 1970 to those in earlier years.

¹⁰ "Virtual" because, in one contract in 1962, the difference was \$12.50.

An Absolutist would examine the average annual change in wages in Table 4 and note that their values for the lower wage workers were the same as those for the higher wage workers. From this, the Absolutist would conclude that wage inequality did not change.

Note an unusual Absolutist pattern of the daily wages of the Anaconda miners in Butte, Montana: for every contract between 1941 and 1971 the wages of regular miners (w_M) occupied the exact middle of the wage distribution so that $w_H - w_M = w_M - w_L$ in every year. The values of $w_H - w_M$ and $w_M - w_L$ tended to remain the same for periods of three to seven years before being revised. The average annual change in wages was similar for the three groups of Anaconda workers as were the compound annual wage growth although, again, $\Delta w_L > \Delta w_M > \Delta w_H$.

These are all nominal wage differences. Consumer prices in 1976 were four times greater than those in 1941. The real wage <u>levels</u> of the Pacific Coast shipbuilding workers in 1976 were substantially above those in 1941, but the real wage <u>differences</u> between these shipbuilding workers were considerably less. The 33 cent nominal hourly wage difference between heavy forge blacksmiths (w_H) and loft riggers (w_M) in both 1941 and 1976 represents a differential of 8 cents in 1976 expressed in 1941 dollars! More generally, all the Absolutist nominal wage differentials that changed little or not at all over ten or more years overstate - sometimes appreciably overstate - the differentials expressed in terms of the differential command over resources that is implied over these years.

¹¹ Shaft miners were at the top of the wage distribution and laborers at the bottom. Shaft miners work the seams vertically rather than horizontally as in a tunnel.

Relativist Wage Patterns

In the previous section, contracts were described that maintained the same absolute differentials in wages between groups of workers and that lasted for 20 years or more notwithstanding rising price levels. They applied across the wage distribution as measured here. From the BLS. Wage Chronologies, there is no comparable evidence for contracts that maintained the same relative wage differentials across the wage distribution for as many years.

Cases will be discussed under blended wage patterns of contracts that maintained the same relative wages between two groups of workers but, in these contracts, the other workers maintained absolute differences in wages. There are contracts that maintained the same relative wages for shorter periods of time for part of the wage distribution. Some of these are mentioned here.

Whenever a Relativist differential operates <u>in every contract</u> over time, the annual compound growth rate of the higher wage will equal the annual compound growth rate of the lower wage and, by the criteria favored by economists, wage inequality between the two groups of workers did not change. If the Relativist differential does not operate in every contract, then the compound growth rates will not be exactly the same. This accounts for the small difference between the growth rates of wages for the contracts in Table 5.

In Martin Marietta's case, the wage ratio was 1.07 on 14 occasions and 1.08 on 11 occasions. For Berkshire Hathaway's workers, w_H/w_M was 1.33 from 1948 to 1956 and in 1972 and 1973, but it took values of 1.32, 1.44, and 1.28 in between. For Berkshire Hathaway, of the 27 occasions on which hourly wage levels changed, w_H/w_M and w_M/w_L each remained constant on 15 occasions.

¹² In the 1970s, Berkshire Hathaway was a textile manufacturer with 14 plants in New England. Today Berkshire Hathaway is a holding company that owns Duracell, Geico, and other companies. Its activities in textile manufacturing ended in the 1980s.

The 1948 values of each of the three relative wages are not materially different from their 1979 values: w_H/w_L was 1.59 in 1948 and 1.49 in 1979; w_H/w_M was 1.33 in 1948 and 1.27 in 1979; and w_M/w_L was 1.20 in 1948 and 1.17 in 1979. Suggestive of a Relativist wage-setting protocol is the fact that the compound annual growth rates of the wages of the three groups of workers were similar ranging between 4.50 and 4.23 percent (Table 2).

Similarly, for the PGE workers, the compound growth rates of wages over the entire period for the three groups of workers in Table 2 suggest a Relativist wage-setting protocol even if a subperiod may not precisely conform to the required pattern. In the case of Western Union, the small difference between the compound growth rates is due to the rounding of the wage ratios.

Blended Wage Patterns

A third type of wage-setting pattern in a contract is for one differential to be Relativist and another differential to be Absolutist in which case the remaining differential will be neither but will follow the movement expressed by equations (4) and (5) or by equations (7) and (8). Instances of these Blended wage-setting protocols are given in Table 6.¹³ The percentage compound annual growth in wages and the average annual change in wages are measured over the years given in this table. The asterisk denotes relations determined through the use of equations (6) or (9).¹⁴

Following the discussion in Section II, a distinction is made according to which wage differential is Relativist. A Blended Type I specifies the relation between w_H and w_L to be

¹³ The incomes policies in Britain in the 1970s designed to moderate the rate of wage increases often had both a proportional component and an absolute component. See Ashenfelter and Layard (1983).

¹⁴ Thus in row 3, $w_H = -0.40 + 2.w_M$; in row 7, $w_H = -0.20 + 2.w_M$; in row 8, $w_H = -0.30 + 2.w_M$; in row 11, $w_H = 0.27 + 1.33.w_L$; in row 14, $w_H = 0.33 + 1.32.w_L$; in row 17, $w_H = 0.26 + 1.31.w_L$; and in row 20, $w_H = 0.51 + 1.25.w_L$.

Relativist and Blended Type II expresses the relation between w_H and w_M as Relativist. Whenever a Relativist wage pattern operates, the compound annual growth of the lower wages equals the compound annual growth of the higher wage. This explains why the contracts under Blended Type I in Table 6 show the compound annual growth rates of w_H and w_L to be the same (rows 2 and 6) or $\Delta w_H = \Delta w_L$. At the same time, the Absolutist component of these Blended wage patterns implies that the compound annual growth rates of the lower wages in an Absolutist relation will exceed those of the higher wages so that in rows 1, 4, and 5 of the Type I Blended wage pattern, $\Delta w_L > \Delta w_M$. Putting these inequalities together

$$\Delta w_H = \Delta w_L > \Delta w_M$$

If the average annual changes in wages are examined in Table 6 of the Blended Type I wage patterns, a different ranking emerges:

$$(15) D w_H > D w_M = D w_L.$$

Under Blended Type II wage patterns, it is the compound annual growth rates of w_H and w_M that are the same or nearly the same: $\Delta w_H = \Delta w_M$ (in rows 10, 13, 16, and 19). In rows 9, 12, 15, and 18 of Table 6, the Absolutist relation implies the lower wage w_L will have a higher growth rate than the higher wage, w_M or $\Delta w_M < \Delta w_L$. Putting these relations together implies for the Blended Type II wage patterns:

$$\Delta w_I > \Delta w_M = \Delta w_H$$

while the ranking by the average annual changes in wages implies:

¹⁵ This statement is subject to the qualifications expressed above under Relativistic Wage Patterns regarding occasional small departures from an exact ratio and the effects of rounding to two decimal places. See the small differences in Table 6 between the growth rates of w_H and w_M in row 10 for Chrysler, in row 13 for General Motors and in row 19 for International Harvester.

(17)
$$D w_{H} > D w_{M} = D w_{L}.$$

Notwithstanding the difference in the years covered, these inequalities are approximately reflected in Tables 2 and 3 for these contracts. As noted earlier, inferences about the comparative growth in wages are sensitive to the metric applied.

The duration of some of these differentials is remarkable. For over thirty years, on both the Atlantic and the Pacific coasts, the hourly wages of longshoremen handling explosives (w_H) were twice those of longshoremen handling general cargo (w_L) . The workers with an hourly wage of w_M were workers handling refrigerated cargo and kerosene in New York and they were hatch tenders on the Pacific coast. The contracts for the Atlantic coast longshoremen specified a difference between w_M and w_L of exactly twenty cents an hour for 45 years whereas, on the Pacific coast, the difference between w_M and w_L was ten cents from 1934 to 1956 and then fifteen cents from 1957 to 1977, a case of Piecewise Absolutism.

As for the ratio of w_H to w_M , using equation (5), for the years between 1964 and 1979, both the Atlantic coast contract and the Pacific coast contract maintained a ratio of about 1.9, close to the ratio of w_H to w_L . The bargaining agents - the employer associations and the major unions - on the Pacific coast were different from those on the Atlantic coast. The International Longshoremen's Association (ILA) on the Atlantic Coast and the International Longshore and Warehouse Union

¹⁶ On the Atlantic coast, w_H was precisely twice w_L in those contracts from 1934 to 1946 and then again from 1956 to 1979. In the intervening years from 1947 to 1955 w_H/w_L ranged from 1.94 to 1.96.

¹⁷ Hatch tenders signal to the winch driver when to transfer cargo to and from the ship's hold. The wages of hatch tenders are not identified in the Atlantic contracts. The hourly wages in the Atlantic contracts apply to those for New York although for much of the period the rates were the same in other east coast ports. The Pacific contracts covered workers at San Francisco, Los Angeles, Portland, Long Beach, and the Puget Sound.

(ILWU) on the Pacific Coast talked about coordinating their bargaining, but it is commonly believed that little became of this talk and Kahn (1980) provides evidence of the differences between other features of the jobs and the unions on the two coasts. The ILWU has a left-leaning tradition (encouraging workers not to work on 1 May 2008 to protest the war in Iraq) while the ILA was accused of links with organized crime, a claim popularized by the film *On the Waterfront*. Nevertheless, the similarity of the wage patterns of longshoremen on the Pacific and Atlantic coasts is remarkable.

The gap between the hourly wages of major assemblers (w_M) and janitors (w_L) at Ford motor company remained at 20 cents for the twenty years from 1941 to 1961 and, indeed, it remained less than thirty cents for almost another twenty years. The similarity in the wage patterns in Ford, General Motors, and Chrysler - in each case, w_M - w_L and w_H/w_M are constant over time - may testify to the technology of motor vehicle manufacture or it may suggest the influence of the labor union with which each company bargained, the United Automobile Workers (UAW). If the UAW is relevant here, the same Blended wage-setting protocol might be evident in other contracts where the workers are represented by this union.¹⁸

The agent of the workers at International Harvester was the UAW and rows 18, 19, and 20 of Table 6 provide evidence to support this possibility. Again it is w_M - w_L and w_H / w_M that remain constant over time. The workers at Martin Marietta Aerospace were represented by the

¹⁸ Ford, General Motors, and Chrysler bargained separately, not on an industry-wide basis. Often, the UAW chose one of these three companies as a "target" and, after a settlement had been reached with that firm, the outlines of that agreement were the starting point for negotiations with the other two.

UAW and one component of a Blended protocol is evident in Table 5 by the constancy of w_H relative to w_M over 21 years. In addition, there were years when absolute differences between the other wages of Martin Marietta's workers remained constant for periods of four and five years.¹⁹ A Summary

Table 7 summarizes the inferences drawn from the wage differentials by occupation in those instances where the patterns were both long-lasting and definitive. In this table, the entry A represents an Absolutist wage-setting pattern, R denotes a Relativist wage-setting pattern, and B identifies a Blended wage-setting protocol where equations (6) or (9) apply.

The question mark represents cells that have not been classified. Thus, while w_H v. w_M of Western Union's workers has been designated Relativist over the years from 1962-75, the relation between w_H and w_L and the relation between w_M and w_L have not been classified for this contract. There are suggestions that they may also correspond to a Relativist pattern, but they do not warrant a confident designation. Of the 51 cells in Table 7, 10 are unclassified.

The most common wage-setting protocol in Table 7 is Absolutist with 24 of the cells so classified. This is consistent with the frequency of similar, if not exact, values for the average annual changes in wages across workers in Table 3. One-half of the Absolutist protocols occur in the wage difference between workers with wages in the middle of the wage distribution and workers with the lowest wage. w_L is involved in 17 Absolutist protocols (namely, 5 of w_H v. w_L and 12 of w_M v. w_L). The Relativist wage differential is most common between the workers with the highest wage and workers in the middle of the wage distribution.

¹⁹ Thus w_H - w_L was 0.70 for 5 years and 0.73 for another five years in the 1950s. It was 0.93 for four years in the 1960s. Then w_M - w_L was 0.56 from 1954 to 1957 and 0.69 from 1965 to 1968.

Occupational Wage Differentials with Shorter Inexact Wage-Setting Patterns

In the previous section, patterns in wage-setting were identified in 18 of the 24 bargaining contracts listed in Table 1. These concerned wage differentials between workers in different occupations or job titles. They were called definitive because there is little question about the presence of these patterns and they were called long because the patterns were uninterrupted for ten contracts or more. Many of these wage differentials in Section IV were exact or almost so. In determining their pattern, there was no need to ascribe to them an additive disturbance term and thus no need to invoke regression analysis to help detect the wage patterns.

By contrast, the patterns in the six remaining contracts are inexact and the wage differentials were not continuous for ten or more contracts. These six contracts are listed in Table 8. Because the wage differentials are inexact, there might be a role for regression analysis to help determine whether they followed a recognizable pattern. Indeed, regression equations were fitted to the wages in the six contracts in this section. The results from these regressions do not require an alteration in the inferences drawn from inspecting the raw observations below.²⁰

The growth in the workers' wages are given in Tables 2 and 3, and the identity of the high wage, middle wage, and low wage workers are given in Appendix Table A. The elements of a pattern in their wage differentials are summarized in Table 8. The years covered are those given in Table 1.

²⁰ In these regressions, the higher wage was the left-hand side variable and the lower wage the right-hand variable in an attempt to derive the empirical correspondence to the rays drawn in Figure 2. The estimated coefficients on the lower wage tended to congregate around unity though often they were significantly different from unity. The equations were also estimated with the lower wage as the left-hand side variable and the higher wage the right-hand side variable with similar results. If these equations were fitted to clusters of years, a pattern may well have been evident.

Consider the workers at the California plants of Rockwell International between 1949 and 1976. There are 27 observations of the workers' wages at Rockwell and, therefore, 26 observations on wage <u>changes</u>. Each contract embodies three wage differentials so there were 78 (26 x 3) potential changes in wage differentials. Of these 78 occasions, the first row of Table 8 reports 8 occasions on which w_H - w_L was unchanged, 8 occasions on which w_H - w_M was unchanged, and 10 occasions on which w_H - w_L was unchanged. Thus, for the Rockwell workers, the total number of occasions on which the same wage <u>difference</u> was maintained was 26 (the sum of 8, 8, and 10) and this is reported in the first row of Table 9 (in column (2)).

Now consider the frequency with which wage <u>ratios</u> were unchanged for these Rockwell workers as reported in the first row of Table 8 in columns (5), (6), and (7). The total number of occasions on which the same wage <u>ratio</u> was maintained was 25 (the sum of 5, 8, and 12) and reported on the first row in column (3) of Table 9. This is almost the same as the number of occasions on which wage differences were maintained.

In short, the incidence of Absolutism in wage differentials was approximately the same as the incidence of Relativism in these Rockwell contracts. The wage-setting process gives the appearance of being Blended and, with the UAW as the agent of these workers, the influence of this union reappears.

The analogous figures for the other six contracts are reported in rows 2 through 7 of Table 8 and the corresponding aggregated figures are in Table 9. In total, almost one-half (49%) of potential changes in wage differentials followed either a Relativist or an Absolutist pattern (as reported in Table 9 in column (4) and row (7)).

To provide a contrast with the wage-setting practices of the contracts considered earlier "with long and definitive patterns", consider the wages of the Pacific coast ship-builders and ship-repairers in Table4: 95 per cent of the wage changes experienced by these ship-building workers from 1941 to 1976 were accompanied by no changes in wage differences! In comparison, the wage-setting patterns in these six contracts are far from definitive.

Wage Differentials by Geography

The wage differentials examined above relate to workers in different occupations. The wage differentials reported in this section concern the pay of workers in the same occupation who work in different U.S. cities. The BLS Bulletins containing this information are listed in Table 10. For each contract, three cities are selected - the city with the highest wages, the city with the lowest wages, and a city with wages in the approximate middle of the wage distribution - and the wages of workers belonging to the same occupation in each of the three cities are followed over time. The differentials in pay between these cities are examined to ascertain whether they follow a discernible pattern over time.

For each of the three contracts in Table 10, the identification of the high wage, middle wage, and low wage cities are given in Appendix Table B. For each contract, the workers were represented by the same labor union in the three cities.²¹ In examining the entries to the tables that follow, note

²¹ The AT&T workers were represented by the Communication Workers of America, the workers at Swift were represented by the United Packinghouse Workers of America, and the workers at Armour were represented by the Amalgamated Meat Cutters and Butcher Workmen of North America. There are more contracts reported in BLS Bulletin 1812 that extend to 1973. However, the observations on Memphis cease after 1970 so, for this analysis, the final observations on weekly salaries are in 1970.

that the wages of the AT&T operators are their weekly pay. Those of the Swift and Armour workers are their hourly wages.

Table 11 reports the typical annual increase in the wages of these workers over the entire period for which observations are provided in the Bulletins. The compound annual growth rates (in per cent), Δw_j , reveal the following pattern: $\Delta w_L > \Delta w_M > \Delta w_H$. This means that, for each of the three groups of workers, the typical economist would infer that the geographic differences in their rates of pay narrowed from the 1940s to the 1970s.

The entries of the average annual changes in wages D w_j in Table 11 suggest an explanation for the pattern in the compound growth rates: for each group of workers, the average annual changes in wages of the high wage workers, the middle wage workers, and the lowest wage workers are very similar, if not the same. A pattern such as this is a feature of Absolutist wage-setting protocols. Indeed, Table 12 indicates that, for many of the same years, such Absolutist wage patterns operated.

The differentials listed in Table 12 are those contracts with the same wage difference or wage ratio (calculated up to two decimal places) for ten or more consecutive contracts. All the movements in wages that satisfied this condition followed an Absolutist path. There were no Relativist cases that satisfied the condition. In each case the compound annual growth in wages is greater for the lower wage workers than for the higher wage workers. A decline in wage inequality (as conventionally measured) is associated with Absolutist wage setting.²²

²² Instead of examining those cases in which wage ratios or wage differences remained the same for ten or more consecutive contracts, suppose all occasions on which wages changed are considered as in Tables 8 and 9 for occupational wage differentials. Then the conclusion regarding the relative frequency of Absolutist wage-setting is confirmed. The incidence of Absolutism is 60% for AT&T workers, 78% for Swift workers, and 67% for Armour workers.

Wage Differentials by Gender

Two BLS Bulletins report bargaining agreements that specify hourly wages for men and for women working in the same occupation.

One contract (Bulletin 2023) was between the International Paper Co. and two unions that negotiated jointly (the United Papermakers International Union and the International Brotherhood of Electrical Workers). Information on "beginners' minimum" hourly wages for women and men are available from 1942 until 1964. After 1963, the pay differential between women and men was eliminated. (The Equal Pay Act was passed in 1963.) Between 1942 and 1964, of the 21 occasions on which wages were changed, the hourly wage difference between men and women did not change on 17 occasions. It was exactly 6 cents in favor of men from 1948 to 1961. The ratio of men's wages to women's wages did not change on ten occasions. An Absolutist pattern is more frequent than a Relativist pattern.

The other contract with information on the differential in pay between men and women was that covering the workers in the fiber division of the FMC Corporation's Chemical Group from 1945 to 1968 (Bulletin 1924). The workers were represented by the Textile Workers Union of America (TWUA). The hourly wages relate to what the contract calls "plant common labor". There were 18 occasions between 1945 and 1968 when wages were changed. On 11 of those 18 occasions, the hourly wage difference between men and women remained the same and on 7 occasions the wage ratio remained the same so that there was a preference for maintaining an absolute wage difference in favor of men. After 1966 the wage difference between men and women at FMC was terminated.

Both contracts reveal a preference for Absolutist thinking, an inference that is consistent with the fact that the annual compound growth rates of wages of women exceeded those of men and the average annual change in wages for men and women were the same, as shown in Table 13.

One difference between the two contracts concerns the movement of the gender wage difference before it was eliminated. In the case of the workers at the International Paper Company, the men-women wage difference narrowed between 1942 and 1963 from 8 cents to 2 cents before being eliminated in 1964. By contrast, for the workers at the FMC Corporation, the pay difference showed no evidence of becoming smaller before it was erased: it was 11 or 12 cents in and before 1951 and 15 cents in the mid-1960s. This growing difference occurred over a period of rising wages and prices for both women and men so that, if wages were deflated by a price index, the real wage difference would be substantially lower in the 1960s: the deflated wage difference in 1966 was 7 cents in 1951 prices, lower than the 12 cent difference in 1951.

Conclusions

In most of the 28 collective bargaining contracts examined in this paper, the movement of wage differentials followed an identifiable pattern. This is the case for wage differentials by occupation, by geography, and by gender. Relativism throughout the wage distribution (as measured here by three wages) was unusual. The more recognizable pattern is Absolutist whereby wages increased by the same dollar amount for high wage and low wage workers alike. It is implied by the frequency with which the compound annual growth of wages is largest for low wage workers and least for high wage workers and the similarity of the average annual increases in wages for the workers. At the same time, examining the similarity of the average annual increase in wages for workers in different occupations, in different cities, and for men and women, an Absolutist will infer not a decline in inequality but little change in inequality over these years. The choice of metric

affects one's conclusions.

It is remarkable that, in the cases described above, over a period when consumer prices tripled, nominal wage differences revealed such permanence. This preference for Absolutism coupled with the growth of unionism between 1940 and the late 1970s will help to explain why, using Relativist measures of income inequality, Farber *et al.* (2018) find that "U.S. income inequality has varied inversely with union density" as shown in Figure 1.

Of course, the inequality in wages examined in this paper is not inequality across the entire income distribution, but simply inequality among workers covered by union-negotiated contracts. At the same time, given the large number of workers directly affected by these contracts in the period studied (more than one-quarter of wage and salary workers by the end of the 1970s were covered by these union-negotiated contracts) and, given the norms set by these bargaining agreements for other workers, this was a significant fraction of the labor force.

The preference for Absolutism over Relativism in these wages drawn from the BLS Wage Chronology series does not appear to decline over time as wages rise. Perhaps this is because, at higher incomes, if a Relativist wage-setting protocol were adopted, its across-the-board proportional increase in wages would imply much larger absolute differences in incomes which, to an Absolutist mind-set, are regarded as increasingly inequitable. That is, the aversion to Relativism probably increases as incomes rise. In addition, aversion to Relativism is probably higher when income inequality is already perceived to be wide.

The preference for Absolutism was revealed also in the particular form taken by cost-ofliving escalator clauses whereby, during the life of a contract, wages were adjusted as prices rose. More contracts contained these clauses in later years when price increases became larger. The typical formula linking wage increases to consumer prices took the form of an across-the-board absolute wage increase for a specified absolute change in the Bureau of Labor Statistics CPI.²³ David Card (1983) noted this same feature in Canadian contracts.

The period studied in this research, roughly from 1940 to 1980,²⁴ corresponds to America's Golden Age of Unionism and the impulse to attribute this preference for Absolutist wage-setting to trade union wage policy is difficult to resist. Indeed, a role for unionism is strongly suggested by the distinctive pattern of blended wage differentials in contracts in which the UAW acted as the workers' bargaining agent and the similarity of the longshoremen's contracts on the two coasts. At the same time, employers agreed to these wage-setting protocols so, unless the union was the dominant party in many contracts, the enduring wage patterns were acceptable to both parties.

A natural inference is that a simple pattern, what Reder and Neuman called a protocol, that appears fair and reasonable shortens the negotiation period and avoids the costs of disruption. Both parties to a bargain have an incentive to apply a simple rule that is easy to implement and that will be accepted by the principals. The rule that was preferred was Absolutist.

It would be very useful if this analysis were extended beyond 1980 when income inequality grew. Of course, the extent of unionism declined over these years, but did the incidence of Absolutism within union-management contracts also decline and thereby contribute to the growth

²³ An example is that contained in the contract covering the Bituminous coal miners in December 1974. The clause specified a one cent per hour increase for each 0.4 point increase in the CPI. At that time, the CPI took the value of 152 (with 1962 = 100).

²⁴ The decade of the 1940s, a subset of the period studied here, has been described by Goldin and Margo (1992) as the Great Compression in wage differentials. Drawing upon Censuses of Population and other sources, their observations were not restricted to workers covered by contracts negotiated by trade unions.

of inequality? Unfortunately, some other source of information will have to be used to address this question as the Wage Chronology publications ceased after 1980.²⁵

An examination of collective bargaining contracts after 1980 would need to take account of the increasing popularity of lump-sum wage supplements. These supplements are expressed sometimes in Absolutist terms and sometimes in Relativist. An example of the former is the contract in April 2016 between Lockheed Martin Information Systems and the International Association of Machinists that specified a lump-sum wage supplement of \$1,500 to each employee, contingent on the confirmation of the acceptance of the contract by a specified date.²⁶ Note that these payments are not embedded in a worker's regular pay on which future wage increases can be built. Nevertheless, when they take this Absolutist character, they have the appeal of treating all distributing the same amount of money to all, regardless of their status.

This paper's use of the wages of merely three groups of workers to characterize the entire wage distribution of a contract is an obvious simplification. The underlying notion is that this will approximate the wages of skilled, semi-skilled, and unskilled workers. The degree to which our inferences are sensitive to this approximation could and should be determined by examining more points in the wage distribution. Moreover, these contracts became more complex and embraced more issues over time and, insofar as they affected high wage and low wage workers to different degrees, this is another reason for not regarding the conclusions drawn here as the final word.

²⁵ For estimates of the effects of unionism on earnings inequality in recent years, see Card, Lemieux, and Riddell (2020).

https://www.dol.gov/olms/regs/compliance/cba/2018/private/LockheedMartinInformationSystem sandGlobalSolutionsAFSS K9795 042620.pdf p. 37.

The principal purpose of this paper has been to document some facts about movements in wage differentials. The reasons for the different wage-setting protocols have not been addressed yet they call for research: why have some bargaining pairs opted to change wages by the same proportion while others have changed wages such that absolute differences in pay are retained? As these contracts are an instance in which the bargainers are agents of their principals, this has led to conjectures that, because Absolutist wage-setting raises the relative wage of low-wage workers and because the union representatives are accountable to their member-workers, the preference for Absolutism reflects the influence of low-wage workers within labor unions. This influence will be greater when the frequency distribution of wages is skewed to the right so that the wage of the median union member (voter) is below the wage of the member at the arithmetic mean (Ashenfelter and Layard (1983)).

In searching for explanations,, in an essay that reviewed the facts in Britain for the first half of the twentieth century, Turner (1952) noted that Relativism was strongly preferred in some industries (including steel and cotton spinning) while Absolutism was dominant in others (such as engineering and woodworking trades)²⁷. Although both Relativism and Absolutism might meet the requirement for wage increases to be seen by workers as egalitarian, Turner reported that Absolutism tended to be more common. He noted that the usual practice of academics to examine proportionate differences in wages overlooked the "remarkable" constancy of the absolute differences between workers' wages (p. 241).

His explanation for the dominance of Absolutism was that, because of its implication of

²⁷Thus, from 1926 to 1948, the difference in the weekly rates of pay between skilled time-rate workers (fitters) and unskilled time-rate workers (laborers) in the British engineering industry was exactly 16 shillings. See Knowles and Robertson (1951).

raising the wages of unskilled workers relative to those of the skilled, Absolutism appealed particularly to the unskilled and unions were anxious to expand membership beyond the already-unionised skilled workers to the semi-skilled and unskilled workers.²⁸ Absolutism served as a membership drive.

Currently, the issues surrounding the implications of inferences from proportional differences in incomes and absolute differences in incomes have appeared in other areas of economics such as the debate over the changes in the World Income Distribution where inferences over the direction of the changes are sensitive to the choice of metric. (Atkinson and Brandolini (2010), Ravallion *et el.* (2004), and Svedberg (2004).)

The literature on models of trade union behavior would be enriched if it recognized a typical union's interest in wage differentials among its members. Currently, these models endow a union with an objective function in which "the" wage appears. In fact, unions appear to care not only about the wage level but also about the wage differentials of many classes of workers. No doubt, for some purposes, it will suffice to put aside the wage structure, but for studying issues such as income inequality and unionism, the disregard of the union's interest in wage differentials may well be a serious omission.

Finally, even though Relativist thought dominates the metrics used by most economists to measure wage inequality, there is evidence here that, at least at the level of incomes considered from the 1940s to the 1970s, absolute differences in wages matter more to workers and their employers even in the presence of rising prices. This may help economists understand better the level of

²⁸ Turner also claimed that employers "had little to do" (p. 273) with the spread of Absolutism in wage differentials. Indeed, he maintains, there are cases where employers opposed it unsuccessfully.

discontent among many with labor market developments that many economists themselves regard as benign.

To illustrate, Gini's coefficient of U.S. household inequality rose from 0.481 in 2016 to 0.482 in 2017. Many economists would judge this as a small, perhaps trivial, increase in income inequality. The Census Bureau itself reports that this increase is insignificantly different from a zero increase. Yet the households with an income at the 20th percentile experienced an increase in real income from 2016 to 2017 of \$120 while those at the 95th percentile experienced an increase in real income from 2016 to 2017 of \$6,939.²⁹ Would non-economists characterize these increases as constituting a small, perhaps trivial, increase in income inequality? Probably not if they were Absolutists. The aversion to Relativism is greater at a time and place where income inequality is already viewed as highly unequal.

²⁹ These figures come from Tables H-1 and H-4 of the U.S.Census Bureau's P-60 report published in September 2018. By "real" is meant the dollar figures are deflated by 2017 CPI-U-RS prices.

REFERENCES

Ashenfelter, Orley, and Richard Layard, "Incomes Policy and Wage Differentials" *Economica* 50 (198), May 1983: 127-43

Atkinson, Anthony B. and Andrea Brandolini. "On Analyzing the World Distribution of Income" *The World Bank Economic Review*, 24, 2010:1-37

Card, David "Cost-of-Living Escalators in Major Union Contracts", *Industrial and Labor Relations Review*, 37(1) October 1983: 34-48

Card, David, Thomas Lemieux, and W. Craig Riddell, "Unions and Wage Inequality: The Roles of Gender, Skill, and Public Sector Employment", *Canadian Journal of Economics*, forthcoming, 2020

Dalton, Hugh "The Measurement of the Inequality of Incomes" *Economic Journal* 30(119) September 192: 348-361

Farber, Henry S., Daniel Herbst, Ilyana Kuziemko, and Suresh Naidu, "Unions and Inequality over the Twentieth Century: New Evidence from Survey Data", *Princeton Industrial Relations Section Working Paper* No. 620, May 2018

Goldin, Claudia and Robert A. Margo, "The Great Compression: The Wage Structure in the United States at Mid-Century", *The Quarterly Journal of Economics* 107 (1), February 1992: 1 - 34

Kahn, Lawrence M., "Unions and Internal Labor Markets: the Case of the San Francisco Longshoremen", *Labor History*, 21(3) Summer 1980:369-391

Knowles, J.G.J.C. and D.J. Robertson, "Earnings in Engineering, 1926-1948" *Bulletin of the Oxford University Institute of Statistics* 13(6), June 1951: 179-200

Kolm, Serge-Christophe "Unequal Inequalities. I" Journal of Economic Theory 12, 1976: 416-42

Piketty, Thomas, and Emmanuel Saez "Income Inequality in the United States, 1913-1998" *Quarterly Journal of Economics*, February 2003, 1-41

Ravallion, Martin, Erik Thorbecke, and Lant Pritchett, "Competing Concepts of Inequality in the Globalization Debate", *Brookings Trade Forum*, Brookings Institution Press, 2004: 1 - 38

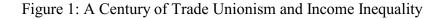
Reder, Melvin W., and George R. Neumann "Conflict and Contract: The Case of Strikes", *Journal of Political Economy*, 88 (5) October 1980: 867-886

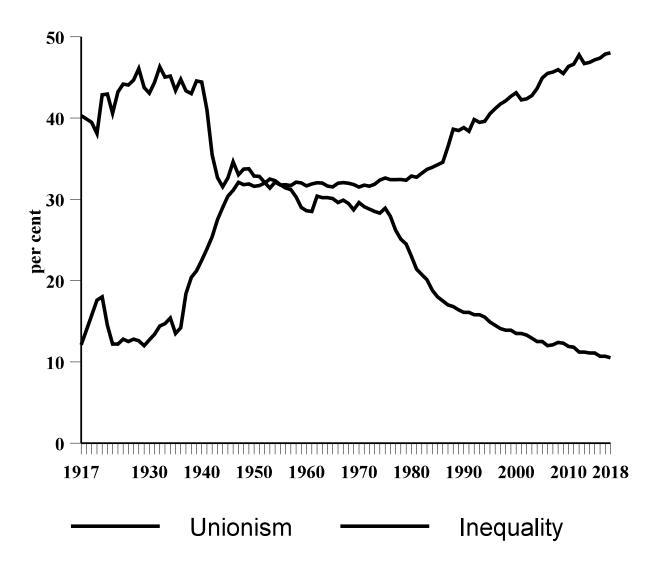
Rees, Albert "The Phillips Curve as a Menu for Policy Choice", *Economica*, 37, 147, August 1970: 227-38

Svedberg, Peter "World Income Distribution: Which Way?" *Journal of Development Studies*, 40(5), June 2004: 1 - 32.

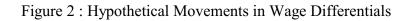
Troy, Leo, and Neil Sheflin, *Union Sourcebook: Membership, Structure, Finance, Directory*, Industrial Relations Data and Information Services, West Orange, New Jersey, 1985

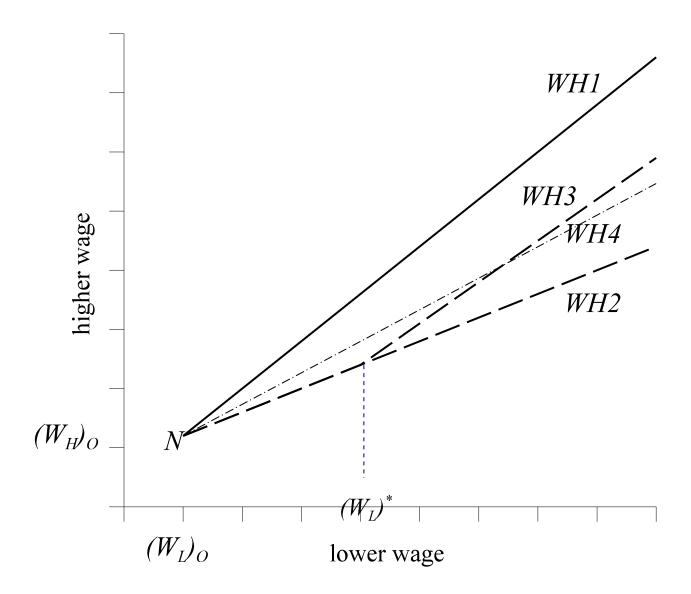
Turner, H.A. "Trade Unions, Differentials, and the Levelling of Wages" *The Manchester School*, 20(3), September 1952: 227-82.





Notes to Figure 1: Unionism is measured by the percent of wage and salary workers who are members of trade unions (from 1917 to 1978 Troy and Sheflin (1985) and from 1979 to 2018 Current Population Survey). Income inequality is measured by the percent of aggregate incomes (excluding capital gains) received by the top ten percent of earners (Piketty and Saez (2003) and updated with information from Emmanuel Saez' website).





On ray WH1, the ratio of the higher wage to the lower wage is constant. On ray WH2 the higher wage maintains a constant dollar difference above the lower wage. On WH3, the constant dollar difference increases at $(W_L)^*$. WH4 lies between WH1 and WH2 and is an example of a Blended wage differential.

Table 1: Contracts with Information on Wages by Occupation or Job Title

BLS Bulletin#	workers covered by contract	# observations	years
2063	Atlantic longshoremen	41	1934-79
2062	bituminous coal miners	25	1933-70
2061	Berkshire Hathaway textile workers	28	1948-79
2041	non-operating rail workers	37	1920-77
1994	Ford employees	35	1941-78
1982	Pacific shipbuilders and repairers	34	1941-76
1960	Pacific longshoremen	40	1934-77
1953	Anaconda miners	26	1941-71
1927	Western Union workers	23	1948-75
1915	Atlantic Richfield workers	26	1941-76
1904	Lockheed workers	27	1949-76
1895	Boeing workers	35	1936-76
1893	Rockwell workers	27	1949-76
1887	International Harvester workers	26	1951-75
1884	Martin Marietta Aerospace workers	32	1944-74
1866	Bethlehem Steel workers	31	1941-74
1845	workers at New York City Laundries	22	1946-74
1814	U.S. Steel workers	19	1948-73
1812	A.T.&T. workers	22	1941-73
1808	Commonwealth Edison workers	18	1952-73
1761	P.G.&E. workers	24	1944-71
1595	Western Greyhound terminal workers	24	1945-67
1532	General Motors workers	27	1939-66
1515	Chrysler Corp. workers	27	1939-66

Table 2 : Compound Annual Growth Rates (in per cent) of Wages by Occupation

	`	,		
workers covered by contract	$\Delta w_{\scriptscriptstyle H}$	Δw_{M}	Δw_L	years
Atlantic Coast longshoring ^Δ	5.46	5.06	5.46	1934-79
bituminous coal miners *	4.42	5.05	5.48	1945-70
Berkshire Hathaway workers*	4.23	4.40	4.50	1948-79
non-operating rail workers ^Δ	3.89	3.88	4.15	1920-77
Ford workers ^Δ	5.15	5.12	5.55	1941-78
Pacific Coast shipbuilders *	4.42	4.98	5.61	1941-76
Pacific Coast longshoring ^A	6.08	4.99	5.19	1934-77
Anaconda miners *	4.98	5.10	5.22	1941-71
Western Union workers *	4.72	4.94	5.59	1948-75
Atlantic Richfield workers *	5.35	5.72	6.64	1941-76
Lockheed workers *	5.09	5.25	5.77	1949-76
Boeing workers *	5.14	5.40	6.27	1936-76
Rockwell workers *	5.01	5.11	5.82	1949-76
International Harvester workers ^Δ	4.92	4.88	5.63	1951-75
Martin Marietta workers *	4.51	4.89	5.79	1944-74
Bethlehem Steel workers *	4.56	5.25	5.31	1941-74
New York City Laundries	4.48	5.05	4.48	1946-74
US Steel workers *	3.81	4.04	4.59	1948-73
AT&T workers *	4.96	5.17	5.26	1941-73
Commonwealth Edison workers	4.92	4.60	4.16	1952-73
PG&E workers	5.55	5.68	5.73	1944-71
Western Greyhound workers *	5.18	6.19	6.84	1945-67
General Motors workers [△]	4.22	4.17	4.94	1939-66
Chrysler workers [△]	4.22	4.21	4.79	1939-66

Table 3: Average Annual Changes in Wages (in dollars) by Occupation

			, ,	
workers covered by contract	Dw_{H}	$D w_{M}$	$D w_{\scriptscriptstyle L}$	years
Atlantic Coast longshoring	0.42	0.21	0.21	1934-79
bituminous coal miners	0.97	0.97	0.97	1945-70
Berkshire Hathaway workers	0.13	0.10	0.09	1948-79
non-operating rail workers	0.12	0.10	0.10	1920-77
Ford workers	0.21	0.17	0.16	1941-78
Pacific Coast shipbuilders	0.16	0.16	0.16	1941-76
Pacific Coast longshoring	0.38	0.17	0.17	1934-77
Anaconda miners	0.80	0.78	0.75	1941-71
Western Union workers	0.12	0.12	0.13	1948-75
Atlantic Richfield workers	0.20	0.17	0.16	1941-76
Lockheed workers	0.20	0.17	0.16	1949-76
Boeing workers	0.16	0.14	0.12	1936-76
Rockwell workers	0.20	0.17	0.16	1949-76
International Harvester workers	0.20	0.16	0.15	1951-75
Martin Marietta workers	0.14	0.13	0.12	1944-74
Bethlehem Steel workers	0.11	0.12	0.11	1941-74
New York City Laundries	4.54	4.49	3.55	1946-74
US Steel workers	0.16	0.13	0.10	1948-73
AT&T workers	4.05	3.89	3.77	1941-73
Commonwealth Edison workers	0.21	0.14	0.11	1952-73
PG&E workers	6.91	6.71	4.83	1944-71
Western Greyhound workers	18.5	15.6	15.7	1945-67
General Motors workers	1.00	0.07	0.07	1939-66
Chrysler workers	1.00	0.07	0.07	1939-66

Table 4 : Absolutist Wage Patterns by Contract

	PIECEWISE ABSOLUTIST									
	contract wage difference years average annual change % compound a growth									
1	Rail workers	$w_H - w_L = \$0.23$	1920-48	$Dw_H = Dw_L = 0.022$	$\Delta w_H = 1.95$	$\Delta w_L = 2.48$				
2	Rail workers	$W_H - W_L = \$0.276$	1949-66	$Dw_H = Dw_L = 0.075$	$\Delta w_H = 4.10$	$\Delta w_L = 4.54$				
3	Rail workers	$w_H - w_M = \$0.10$	1920-48	$Dw_H = Dw_M = 0.022$	$\Delta w_H = 1.95$	$\Delta w_M = 2.15$				
4	Rail workers	$W_H - W_M = \$0.12$	1949-66	$Dw_H = Dw_M = 0.075$	$\Delta w_H = 4.10$	$\Delta w_M = 4.28$				
5	Rail workers	$w_M - w_L = \$0.13$	1920-48	$Dw_M = Dw_L = 0.022$	$\Delta w_M = 2.15$	$\Delta w_L = 2.48$				
6	Rail workers	$w_M - w_L = 0.156	1949-66	$Dw_M = Dw_L = 0.075$	$\Delta w_M = 4.28$	$\Delta w_L = 4.54$				

		A	ABSOLUTIST	Γ				
7	Pacific shipbuilder	$W_H - W_M = \$0.33$	1941-76	$Dw_H = Dw_M = 0.16$	$\Delta w_H = 4.42$	$\Delta w_{M} = 4.99$		
8	Pacific shipbuilder	$W_H - W_L = \$0.63$	1947-76	$Dw_H = Dw_L = 0.179$	$\Delta w_H = 4.51$	$\Delta w_L = 5.54$		
9	Pacific shipbuilder	$w_M - w_L = \$0.30$	1947-76	$Dw_{M} = Dw_{L} = 0.179$	$\Delta w_M = 4.99$	$\Delta w_L = 5.54$		
10	Bit Coal Miners	$w_H - w_L = 3.75	1945-70	$Dw_H = Dw_L = 0.97$	$\Delta w_H = 4.42$	$\Delta w_L = 5.48$		
11	Bit Coal Miners	$w_M - w_L = 1.32	1945-70	$Dw_{\scriptscriptstyle M} = Dw_{\scriptscriptstyle L} = 0.97$	$\Delta w_M = 5.05$	$\Delta w_L = 5.48$		
12	Bit Coal Miners	$W_H - W_M = 2.43	1943-70	$DW_H = DW_M = 0.953$	$\Delta w_H = 4.59$	$\Delta w_{M} = 5.30$		
13	AT&T workers	$W_H - W_L = 10.0	1954-67	$Dw_H = Dw_L = 2.88$	$\Delta w_H = 3.20$	$\Delta w_L = 3.61$		
14	AT&T workers	$W_H - W_M = \$8.0$	1954-71	$Dw_H = Dw_M = 4.29$	$\Delta w_H = 4.12$	$\Delta w_M = 4.48$		
15	AT&T workers	$W_M - W_L = 2.0	1941-67	$Dw_M = Dw_L = 2.79$	$\Delta w_M = 4.75$	$\Delta w_L = 4.94$		
16	NYCity Laundries	$W_H - W_M = 12.40	1950-74	$Dw_H = Dw_M = 4.75$	$\Delta w_H = 4.61$	$\Delta w_M = 5.29$		
17	Lockheed workers	$W_M - W_L = \$0.45$	1958-67	$Dw_M = Dw_L = 0.086$	$\Delta w_M = 3.18$	$\Delta w_L = 3.88$		
18	Bethlehem Steel	$W_H - W_M = \$0.26$	1958-72	$Dw_H = Dw_M = 0.125$	$\Delta w_H = 3.71$	$\Delta w_M = 4.03$		
19								

Table 5: Relativist Wage Patterns by Contract

contract	wage ratio	years	average annual change\$		compound an	nualgrowth%
Martin Marietta	$w_H/w_M=1.07$	1953-65	$Dw_{H} = 0.11$	$Dw_{M} = 0.10$	$\Delta w_H = 3.91$	$\Delta w_M = 3.90$
Berkshire Hath.	$W_H/W_M=1.33$	1948-73	$Dw_{H} = 0.08$	$Dw_{M} = 0.06$	$\Delta w_H = 3.29$	$\Delta w_M = 3.27$
Western Union	$W_H/W_M=1.04$	1962-75	$Dw_{H} = 0.18$	$Dw_{M} = 0.17$	$\Delta w_H = 5.43$	$\Delta w_M = 5.48$
PG&E	$W_H/W_M=1.22$	1956-65	$Dw_{H} = 5.54$	$Dw_{M} = 4.54$	$\Delta w_H = 4.34$	$\Delta w_M = 4.34$
PG&E	$w_M/w_L = 1.11$	1956-65	$Dw_{M} = 4.54$	$Dw_L = 4.03$	$\Delta w_M = 4.34$	$\Delta w_L = 4.30$
PG&E	$w_H/w_L = 1.35$	1956-65	$Dw_{H} = 5.54$	$Dw_L = 4.03$	$\Delta w_H = 4.34$	$\Delta w_L = 4.30$

Note that the PG&E workers' pay relates to their weekly wage.

Table 6 : Blended Wage Patterns by Contract

	contract	wage ratio or	years	\$ average an	nual change	% compou	ınd annual
		difference				growth	
		В	LENDED 7	ГҮРЕ І			
1	Atlantic long	$w_M - w_L = 0.20	1934-79	$Dw_{M} = 0.21$	$Dw_L = 0.21$	$\Delta w_M = 5.06$	$\Delta w_L = 5.46$
2	Atlantic long	$W_H/W_L=2$	1934-79	$Dw_H = 0.42$	$Dw_L = 0.21$	$\Delta w_{H} = 5.46$	$\Delta w_L = 5.46$
3	Atlantic long*	$w_H = a + b.w_M$	1934-79	$Dw_H = 0.42$	$Dw_M = 0.21$	$\Delta w_{H} = 5.46$	$\Delta w_M = 5.06$
4	Pacific long	$W_M - W_L = \$0.10$	1934-56	$Dw_{M} = 0.061$	$Dw_L = 0.061$	$\Delta w_M = 3.81$	$\Delta w_L = 4.08$
5	Pacific long	$W_M - W_L = \$0.15$	1957-77	$Dw_{M} = 0.292$	$Dw_L = 0.292$	$\Delta w_{M} = 5.95$	$\Delta w_L = 6.16$
6	Pacific long	$W_H/W_L=2$	1944-76	$Dw_{H} = 0.398$	$Dw_L = 0.199$	$\Delta w_{H} = 6.04$	$\Delta w_L = 6.04$
7	Pacific long*	$W_H = a + b . W_M$	1934-56	$Dw_{H} = 0.145$	$Dw_{M} = 0.061$	$\Delta w_H = 5.54$	$\Delta W_{\rm M} = 3.81$
8	Pacific long*	$w_H = a + b. w_M$	1957-77	$Dw_{H} = 0.634$	$Dw_{M} = 0.292$	$\Delta w_H = 6.47$	$\Delta W_{\rm M} = 5.95$
		В	LENDED 7	ГҮРЕ II			
9	Chrysler	$W_M - W_L = \$0.20$	1948-62	$Dw_{M} = 0.076$	$Dw_L = 0.076$	$\Delta w_{M} = 3.82$	$\Delta w_L = 4.26$
10	Chrysler	$W_H/W_M=1.33$	1939-66	$Dw_{H} = 0.099$	$Dw_{M} = 0.074$	$\Delta w_H = 4.22$	$\Delta w_M = 4.21$
11	Chrysler*	$w_H = a + b.w_L$	1948-62	$Dw_{H} = 0.108$	$Dw_L = 0.076$	$\Delta w_H = 4.05$	$\Delta w_L = 4.26$
12	Gen. Motor	$W_M - W_L = 0.25	1939-66	$Dw_{M} = 0.074$	$Dw_L = 0.074$	$\Delta w_M = 4.17$	$\Delta w_L = 4.94$
13	Gen. Motor	$W_H/W_M = 1.32$	1950-66	$Dw_{H} = 0.118$	$Dw_{M} = 0.090$	$\Delta w_H = 4.12$	$\Delta w_M = 4.15$
14	Gen. Motor*	$w_H = a + b.w_L$	1950-66	$Dw_{H} = 0.118$	$Dw_L = 0.090$	$\Delta w_H = 4.12$	$\Delta w_L = 4.72$
15	Ford	$W_M - W_L = 0.20	1941-61	$Dw_{M} = 0.073$	$Dw_L = 0.073$	$\Delta w_M = 4.19$	$\Delta w_L = 4.78$
16	Ford	$W_H/W_M=1.31$	1947-73	$DW_{\rm H} = 0.168$	$Dw_{M} = 0.128$	$\Delta w_H = 4.70$	$\Delta w_M = 4.70$
17	Ford*	$w_H = a + b.w_L$	1947-61	$Dw_H = 0.112$	$Dw_L = 0.084$	$\Delta w_H = 4.40$	$\Delta w_L = 4.85$
18	Int'l. Harvest	$w_M - w_L = 0.41	1951-61	$Dw_{M} = 0.100$	$Dw_L = 0.100$	$\Delta w_M = 4.60$	$\Delta w_L = 5.70$
19	Int'l. Harvest	$w_H/w_M=1.25$	1951-65	$Dw_H = 0.114$	$Dw_{M} = 0.091$	$\Delta w_H = 3.96$	$\Delta w_M = 3.98$
20	Int'l Harvest*	$w_H = a + b.w_L$	1951-61	$Dw_H = 0.125$	$Dw_L = 0.100$	$\Delta w_H = 4.60$	$\Delta w_L = 5.70$

Table 7 Definitive Wage-Setting Protocols in Occupational Wage Differentials

workers covered	W _H V. W _L	W_H V. W_M	W_M V. W_L	
Atlantic longshoremen	R	В	A	
Bituminous coal miners	A	A	A	
Berkshire Hathaway workers	R	R	R	
non-operating Rail workers	A	A	A	
Ford workers	В	R	A	
Pacific Shipbuilders	A	A	A	
Pacific longshoremen	R	В	A	
Anaconda miners	A	A	A	
Western Union workers	?	R	?	
Lockheed workers	?	?	A	
International Harvester workers	В	R	A	
Martin Marietta workers	?	R	?	
Bethlehem Steel workers	?	A	?	
New York City Laundries	?	A	?	
AT&T workers	A	A	A	
PG&E workers	R	R	R	
General Motors workers	В	R	A	
Chrysler workers	В	R	A	
	AGGREG	GATED		H-SUM
A	5	7	12	24
R	4	8	2	14
В	4	2	0	6
?	5	1	4	10

H-SUM denotes the horizontal summation of the entries.

Table 8: Incidence of Absolutist and Relativist Occupational Wage-Setting in Six Inexact Contracts

		# of wage changes	# of oc	casions on	which wag	e differentia	als did not o	change
	contract		wa	ge differen	ces	,	wage ratios	
		(1)	(2)	(3)	(4)	(5)	(6)	(7)
			W_H - W_L	w_H - w_M	w_M - w_L	w_H/w_L	w_H/w_M	w_M/w_L
1	Rockwell	78	8	8	10	5	8	12
2	Atlantic Richfield	75	6	6	9	3	6	3
3	Boeing	102	9	9	9	4	4	4
4	US Steel	54	2	2	2	3	7	6
5	Common. Edison	51	0	0	3	5	4	9
6	WesternGreyhound	69	8	8	9	7	7	7
7	total	429	33 33 42 27 36					
8	Incidence		7.7 %	7.7 %	9.8 %	6.3 %	8.4 %	9.6%

For each column, the entry in row 7 is the aggregate of the entries in rows 1 through 6. For each column, the entry in row 8 expresses the entry in row 7 as a percentage of 429, the total number of wage changes observed in all the contracts in this table.

Table 9: Aggregated Unchanging Wage Differentials by Occupation for Six Inexact Contracts

		# wage changes	# of occasions wage differentials did not change				
		(1)	(2)	(3)	(4)		
	contract		aggregated wage differences	aggregated wage ratios	Incidence of Wage Protocols		
1	Rockwell	78	26	25	65%		
2	Atlantic Richfield	75	21	12	44%		
3	Boeing	102	27	12	38%		
4	U.S. Steel	54	6	16	41%		
5	Common. Edison	51	3	18	41%		
6	Western Greyhound	69	25	21	67%		
7	total	429	108	104	49%		
8	Incidence		25 %	24 %			

The entries in column (2) aggregate the values of w_H - w_L , w_H - w_M , and w_M - w_L in Table 8 for each contract. The entries in column (3) aggregate the values of w_H/w_L , w_H/w_M , and w_M/w_L in Table 8 for each contract. The entries in column (4) aggregate the entries in columns (2) and (3) and expresses this as a percentage of the entry in column (1) of each contract.

Table 10: Contracts with Information on Wages by City

BLS Bulletin#	workers covered	# observations	years
1812	'phone operators employed by AT&T	20	1941-70
1773	"unskilled common labor" at Swift & Co	33	1942-73
1682	"common labor" at Armour & Company	31	1943-70

Table 11: Compound Annual Growth Rates (in per cent) of Wages and Average Annual Change in Wages (in dollars) by City

	\$ average annual change		compound				
workers covered	$Dw_{\scriptscriptstyle H}$	$Dw_{\scriptscriptstyle M}$	$Dw_{\scriptscriptstyle L}$	Δw_H	$\Delta w_{\scriptscriptstyle M}$	Δw_L	years
AT&T	3.05	3.02	3.03	4.94	5.32	5.99	1941-70
Swift & Co.	0.13	0.13	0.13	6.31	6.35	7.45	1942-72
Armour & Co.	0.12	0.12	0.12	6.61	6.78	7.78	1943-70

Table 12: Wage-Setting Protocols across Cities

contract	wage difference	<u>years</u>	\$ average annual change		compound annual growth	
					%	
AT&T workers	$w_H - w_M = 3.50	1952-62	$Dw_{H} = 2.35$	$Dw_{M} = 2.35$	$\Delta w_H = 3.34$	$\Delta w_M = 3.51$
Swift workers	$w_H - w_M = \$0.10$	1946-72	Dw_{H} =0.134	$Dw_{M} = 0.134$	$\Delta w_H = 5.75$	$\Delta w_M = 6.07$
Swift workers	$w_M - w_L = \$0.125$	1963-72	$Dw_{M} = 0.219$	$Dw_L = 0.219$	$\Delta w_M = 6.73$	$\Delta w_L = 7.01$
Swift workers	$w_H - w_L = \$0.225$	1963-72	$Dw_{H} = 0.219$	$Dw_L = 0.219$	$\Delta w_H = 6.53$	$\Delta w_L = 7.01$
Armourworkers	$w_H - w_M = \$0.14$	1949-70	$Dw_{H} = 0.133$	$Dw_{M} = 0.133$	$\Delta w_{H} = 5.64$	$\Delta w_M = 6.04$

The percentage compound annual growth in wages and the average annual change in wages are measured over the years indicated in this table.

Table 13: Compound Annual Growth Rates (in per cent) and Average Annual Change in Wages by Gender

		\$ average annual change		compound annual growth rate%		
Bulletin #	workers covered	D w	D w	∆ w MEN	∆ w women	years
2023	International Paper	0.07	0.07	5.95	6.60	1942-63
1924	FMC workers	0.07	0.07	4.95	5.32	1945-66

APPENDIX Table A

Identification of High (H) Wage, Low (L)Wage, and Middle (M)Wage workers by Contract

workers covered	H workers	M workers	L workers
Atlantic longshoring	handling explosives	handling refrigerated	handling general cargo
		cargo	
bituminous coal miners	mobile loading machine	driver, brakemen, &	sand dryer & car
	operator	driller	cleaner
BerkshireHath.textile	highest pay grade	middle pay grade	lowest pay grade
non-op. rail workers	Blacksmith	Groundman	Helper
Ford workers	tool & die maker	major assembler	janitor
Pacific Shipbuilders	heavy forge blacksmith	loft rigger	general helper
Pacific longshoring	handling explosives	hatch tender	handling general cargo
Anaconda miners	shaft miner	regular miner	regular laborer
Western Union workers	senior operator	automatic&relief	clerk
		operator	
Atlantic Rich workers	stillman	fireman	laborer
Lockheed workers	machinist	riveter, operator	helper
Boeing workers	highest pay grade	middle pay grade	lowest pay grade
Rockwell workers	tool & die maker	chrome plater	janitor
Inter Harvester workers	tool & die hardener	assembler	janitor & laborer
MartinMarietta workers	inspector	fitter & assembler	janitor & laborer
BethlehemSteelworkers	Class I mechanic	Class III mechanic	helper
N YCity Laundries	non-commission	special delivery	helper
	routeman	routeman	
U.S. Steel workers	rollers on 80" hot strip	machinist	janitor & sweeper
	mill		

APPENDIX Table A continued

workers covered	H workers	M workers	L workers
AT&T workers	supervisor	junior service assistant	operator
Commonwealth Edison	boiler control operators	auxiliary electrical operator	laborer & janitor
PG&E workers*	engineer, compressor	line, repairman	janitor
Western Greyhound	cashier	ticket office clerk	porter
General Motors	tool & die maker	major assembler	janitor
Chrysler Corp	tool & die maker	major assembler	janitor

^{*} The PG&E workers were in the Department of Pipeline Operations.

APPENDIX Table B
Identification of High (H) Wage City, Low (L) Wage City, and Middle (M) Wage City

workers covered	H city	M city	L city	
AT&T operators	New York	Pittsburgh	Memphis	
Swift unskilled labor	Los Angeles	St. Paul	Atlanta	
Armour common labor	South San Francisco	Reading, PA	Memphis	