

A Service of



Leibniz-Informationszentrum Wirtschaft Leibniz Information Centre for Economics

Sosunov, Kirill; Zamulin, Oleg

Working Paper The inflationary consequences or real exchange rate targeting via accumulation of reserves

BOFIT Discussion Papers, No. 11/2006

Provided in Cooperation with: Bank of Finland, Helsinki

Suggested Citation: Sosunov, Kirill; Zamulin, Oleg (2006) : The inflationary consequences or real exchange rate targeting via accumulation of reserves, BOFIT Discussion Papers, No. 11/2006, ISBN 952-462-830-9, Bank of Finland, Institute for Economies in Transition (BOFIT), Helsinki, https://nbn-resolving.de/urn:nbn:fi:bof-201408072080

This Version is available at: https://hdl.handle.net/10419/212583

Standard-Nutzungsbedingungen:

Die Dokumente auf EconStor dürfen zu eigenen wissenschaftlichen Zwecken und zum Privatgebrauch gespeichert und kopiert werden.

Sie dürfen die Dokumente nicht für öffentliche oder kommerzielle Zwecke vervielfältigen, öffentlich ausstellen, öffentlich zugänglich machen, vertreiben oder anderweitig nutzen.

Sofern die Verfasser die Dokumente unter Open-Content-Lizenzen (insbesondere CC-Lizenzen) zur Verfügung gestellt haben sollten, gelten abweichend von diesen Nutzungsbedingungen die in der dort genannten Lizenz gewährten Nutzungsrechte.

Terms of use:

Documents in EconStor may be saved and copied for your personal and scholarly purposes.

You are not to copy documents for public or commercial purposes, to exhibit the documents publicly, to make them publicly available on the internet, or to distribute or otherwise use the documents in public.

If the documents have been made available under an Open Content Licence (especially Creative Commons Licences), you may exercise further usage rights as specified in the indicated licence.



WWW.ECONSTOR.EU

BOFIT Discussion Papers 11 • 2006

Kirill Sosunov and Oleg Zamulin

The inflationary consequences of real exchange rate targeting via accumulation of reserves



EUROJÄRJESTELMÄ EUROSYSTEMET Bank of Finland, BOFIT Institute for Economies in Transition

BOFIT Personnel 2006

Economists

Mr Pekka Sutela, head

Russian economy and economic policy Russia's international economic relations China in the world economy Pekka.Sutela@bof.fi

Ms Tuuli Juurikkala, economist

Russian economy and economic policy Private sector development Tuuli.Juurikkala@bof.fi

Mr Juuso Kaaresvirta, economist

Chinese economy and economic policy Juuso.Kaaresvirta@bof.fi

Ms Tuuli Koivu, economist

Chinese economy and economic policy Editor-in-Chief of *BOFIT China Review* Tuuli.Koivu@bof.fi

Mr Iikka Korhonen, research supervisor

Exchange rate policies in transition economies Monetary policy in transition economies Editor-in-Chief of *BOFIT Discussion Papers* Iikka.Korhonen@bof.fi

Mr Vesa Korhonen, economist

Russia's international economic relations Russia's banking system Editor-in-Chief of *BOFIT Russia Review* Vesa.Korhonen@bof.fi

Mr Aaron Mehrotra, economist

Chinese economy and economic policy Monetary policy in transition economies Aaron.Mehrotra@bof.fi

Mr Simon Ollus, economist

Russian economy and economic policy Russian industrial policy Simon.Ollus@bof.fi

Mr Jouko Rautava, economist

Russian and Chinese economies and economic policies Editor-in-Chief of *BOFIT Online* Jouko.Rautava@bof.fi

Ms Heli Simola, economist

Economic relations between Russia and Finland Russia's impact on the Finnish economy Heli.Simola@bof.fi

Ms Merja Tekoniemi, economist Russian regional issues

Merja.Tekoniemi@bof.fi

On leave of absence

Ms Seija Lainela, email: Seija.Lainela@formin.fi Mr Jian-Guang Shen, email: JGShen@imf.org Ms Laura Solanko

Information Services

Mr Timo Harell, editor

Press monitoring Editor-in-Chief of *BOFIT Weekly* Timo.Harell@bof.fi

Ms Liisa Mannila, department secretary

Department coordinator Publications traffic Liisa.Mannila@bof.fi

Contact us

Bank of Finland BOFIT – Institute for Economies in Transition PO Box 160

Ms Päivi Määttä, information specialist Information services Paivi.Maatta@bof.fi

Ms Tiina Saajasto, information specialist Information services Tiina.Saajasto@bof.fi

Phone:	+358 10 831 2268
Fax:	+358 10 831 2294
E-mail:	bofit@bof.fi

BOFIT Discussion Papers 11 • 2006

Kirill Sosunov and Oleg Zamulin

The inflationary consequences of real exchange rate targeting via accumulation of reserves



EUROJÄRJESTELMÄ EUROSYSTEMET Bank of Finland, BOFIT Institute for Economies in Transition BOFIT Discussion Papers Editor-in-Chief Iikka Korhonen

BOFIT Discussion Papers 11/2006 24.8.2006

Kirill Sosunov and Oleg Zamulin: The inflationary consequences of real exchange rate targeting via accumulation of reserves

ISBN 952-462-830-9 ISSN 1456-4564 (print)

ISBN 952-462-831-7 ISSN 1456-5889 (online)

> Multiprint Oy Helsinki 2006

Contents

Tiivi	stelmä	.i
Abtr	act	1
1	Introduction	2
2	The model	3
	2.1 Households	
	2.2 Production	
	2.3 Market clearing	6
	2.4 Foreign exchange reserves accumulation rule	7
3	Calibration and simulations of the model	8
4	Comparing the Russian and Chinese experiences1	1
	4.1 Russia	2
	4.2 China	4
5	Conclusions1	6
Refe	rences	6

All opinions expressed are those of the authors and do not necessarily reflect the views of the Bank of Finland.

Kirill Sosunov and Oleg Zamulin

The inflationary consequences of real exchange rate targeting via accumulation of reserves

Tiivistelmä

Tässä työssä tutkitaan, pystyykö rahaviranomainen pitämään reaalisen valuuttakurssin aliarvostettuna pitkällä aikavälillä antamalla valuuttavarannon kasvaa. Mallin pienessä avotaloudessa on kolme sektoria ja keskuspankki ostaa jatkuvasti ulkomaanvaluuttaa markkinoilta. Mallin avulla saatuja tuloksia verrataan Venäjän ja Kiinan toimintaan viime vuosina. Kumpikin maa on kasvattanut valuuttavarantoaan huomattavasti. Mallin tulosten perusteella inflaation ja reaalisen valuuttakurssin tason välillä on selvä negatiivinen yhteys. Kun malli kalibroidaan, se ennustaa reaalisen valuuttakurssin olevan 8,5 % aliarvostettu Venäjällä ja 13,7 % Kiinassa. Mallin ennustama inflaatio näyttää pitävän yhtä havaitun inflaation kanssa.

Asiasanat: reaalinen valuuttakurssitavoite, valuuttavaranto, hollannintauti

The Inflationary Consequences of Real Exchange Rate Targeting via Accumulation of Reserves

Kirill Sosunov, Oleg Zamulin^{*†}

August 15, 2006

Abstract

The paper investigates the ability of monetary authorities to keep the real exchange rate undervalued over the long run by implementing a policy of accumulating foreign exchange reserves. We consider a model of a three-sector, small, open economy, where the central bank continuously purchases foreign currency reserves and compare them to Russian and Chinese economies in recent years. Both countries appear to pursue reserve accumulation policies. We find a clear trade-off between the steady state levels of the real exchange rate and inflation. After calibration, the model predicts an 8.5% real undervaluation of the Russian currency and a 13.7% undervaluation of the Chinese currency. Predicted inflation is found to match observed levels.

Keywords: Real exchange rate targeting, foreign exchange reserves, Dutch disease.

JEL classification: E52, F4

^{*}Corresponding author. Address: New Economic School, Nakhimovsky pr., 47, Suite 1721, Moscow, 117418 Russia. E-mail: ozamulin@nes.ru. Phone: +7(495)129-1700, Fax: +7(495)129-3722

[†]Sosunov: Higher School of Economics, Moscow; Zamulin: New Economic School, Moscow. The authors thank Oleg Obrezkov for his insights in the earlier stages of this research.

1 Introduction

The issue of foreign currency reserve accumulation by central banks has become something of a hot topic. Developing countries – notably Russia, China, and a number of countries in Southeast Asia and Latin America – have implemented policies of reserve accumulation. The wisdom of this policy has been questioned by academic economists and policymakers and justifications from national authorities vary (see Rodrik (2006) for discussion), so we limit our focus here to the popular argument routinely advanced by politicians and central bankers in Russia and China, whereby reserve accumulation leads to a cheaper domestic currency and stimulates the export sector of the economy. Rodrik (1986) mentions potentially positive effects of a disequilibrium real exchange rate and Polterovich and Popov (2002) provides empirical evidence showing that accumulation of international reserves in developing countries correlates with higher economic growth. These authors also demonstrate the theoretical basis for a policy of buying international currency to show that, in the presence of an externality in the exports production sector, such a policy leads to higher long-run growth rates through the mechanism of real exchange rate undervaluation.

This argument is particularly relevant for resource-exporting countries within the context of the "Dutch disease" literature (Sachs and Warner 2000). Basically, the argument goes, the resource sector brings hard currency into the country, reducing the incentive for domestic producers to make tradable goods because such goods become cheaper to purchase in the world market. The economy, in turn, reduces to extraction of natural resources and production of non-tradable services, and overall economic growth declines as neither sector creates demand for research and development. The central bank can react by buying up part of the currency inflow to prevent appreciation of the real exchange rate and stimulate production of finished goods that can compete with imports. While this strategy is clearly inferior to such fiscal measures as corrective taxation, it seems to offer a second-best option for a developing country unable to administer a discriminatory taxation scheme.

Curiously, the same logic used to justify the policy for natural-resource-abundant countries such as Russia has also been applied by China and several countries in Southeast Asia that want to keep their currencies undervalued through aggressive accumulation of reserves (Dooley, Folkerts-Landau and Garber 2004).

The idea that the monetary authority can influence the real exchange rate flies in the face of the classical view that the real exchange rate is merely a relative price between domestic and foreign goods, i.e. the real exchange rate is determined by the relative supply and demand for such goods, not the monetary authorities. Indeed, several authors (Calvo, Reinhart and Vegh 1995) conclude this variable cannot be influenced in the long run. Our exercise here, however, suggests that accumulation of foreign currency reserves is analogous to an artificial increase of demand for foreign goods that shifts the equilibrium relative price. The monetary implementation of the policy involves continuous purchases of hard currency on foreign exchange markets (effectively an inflation tax). Alternatively, the fiscal implementation calls for conventional taxation of resource extraction. The government then runs fiscal surpluses and accumulates part of the revenue stream in a stabilization fund. Russia and China have used both implementations, but the monetary (inflationary) approach appears to dominate in both countries.

This work complements the existing literature on real exchange rate targeting by adding the specific monetary policy instrument of continuous accumulation of foreign exchange reserves. Previous studies (Dornbusch 1982, Lizondo 1991, Montiel and Ostry 1991, Calvo et al. 1995) do not take reserve accumulation into account, perhaps because continuous removal of physical resources from the economy seems like a dead weight loss. Of these papers, only Calvo et al. (1995) use a dynamic general equilibrium model. They find that the real exchange rate cannot be influenced at the steady state.

Here, we build a dynamic general equilibrium model and add the instrument of reserve accumulation to allow for the long-run effect on the real exchange rate. We assume that the central bank continuously purchases a fraction of the export revenues on the spot market, thereby increasing demand for foreign currency that could potentially be spent on imports. This, in turn, makes imports more expensive and leads to undervaluation of the real exchange rate. As this policy acts as an inflation tax, we estimate the expected inflationary consequences. The inflationary effects turn out to be quite large, although still small enough to allow for a long-run real effect.

Our paper is inspired by the Russian experience and the model we propose mimics our understanding of the Russian economic structure. We calibrate the model using parameters relevant for Russia, then contrast this with experience of China, the country most likely to top a discussion on real exchange rate manipulation. Both countries have pursued policies of aggressive reserve accumulation during the last five years, devaluing their currencies, according to our estimation in this paper, by about 8.5% and 13.7%, respectively. Moreover, during this time both countries sterilized about a third of emitted money through fiscal or quasi-fiscal measures, while about two-thirds of foreign currency purchases were purely monetary. In Russia, the result was double-digit inflation. China, in contrast, has a highly monetized economy, which helps accumulate large amounts of reserves while avoiding significant inflation.

The rest of the paper is organized as follows. Section 2 describes the set-up and solution of the model. Section 3 discusses calibration and simulation results of the models, which show the inflationary consequences of reserves accumulation policy. Section 4 compares the results with the experience of Russia and China over recent years. Section 5 concludes.

2 The model

We analyze the effects of the central bank's policy within the framework of a three-sector open economy without market imperfections. Households consume domestic non-tradable services and manufactured goods that are either imported or produced locally. Locally produced goods are assumed to be non-tradable and imperfectly substitutable with imports. Manufactured goods and services are complementary to each other. Production occurs in two sectors: non-tradable services and non-tradable manufacturing, while exports are assumed to be pure endowment. Foreign currency prices of exported and imported goods are exogenous. The monetary authority sets the rule on accumulation of foreign exchange reserves.

This structure was chosen with the Russian economy in mind. Russia exports predominantly raw materials, which we model here as endowment. Domestic manufactured goods, such as automobiles and processed foods, are consumed mostly within the country. Manufactured goods differ from non-tradable services in an important way: manufactured goods tend to compete with imports, while services are more likely to complement them.

The assumption of endowment export sector allows the wage level and the prices of exports to be independent of each other. As we show in our model, this de-linking of the terms of trade and wage level allows the monetary authorities to influence the real exchange rate. In reality, of course, the export sector employs a certain amount of labor. For a natural-resource based economy, however, exports are essentially resource rent, and thus better modeled as endowment.

2.1 Households

Let C be the aggregate CES index of consumption of domestic non-traded services (C_N) and manufactured goods (C_M) :

$$C = \left[\mu^{\frac{1}{\eta}} C_N^{\frac{\eta-1}{\eta}} + (1-\mu)^{\frac{1}{\eta}} C_M^{\frac{\eta-1}{\eta}}\right]^{\frac{\eta}{\eta-1}},\tag{1}$$

where $\mu \in (0, 1)$ and $\eta > 0$. Parameter η is the elasticity of substitution between goods and services. We restrict $\eta < 1$, which means goods and services are gross complements. Manufactured goods are a CES composite of imports C_F and import-competing domestic goods C_H :

$$C_M = \left[\theta^{\frac{1}{\varepsilon}} C_H^{\frac{\varepsilon-1}{\varepsilon}} + (1-\theta)^{\frac{1}{\varepsilon}} C_F^{\frac{\varepsilon-1}{\varepsilon}}\right]^{\frac{\varepsilon}{\varepsilon-1}},$$
(2)

where elasticity of substitution is $\varepsilon > 1$, which means that the two types of goods are gross substitutes and a devaluation would help the domestic manufacturing sector.

The household's instantaneous utility function takes the form

$$u(C_N, C_M, L) = lnC - \frac{L^{1+\alpha}}{1+\alpha},$$
(3)

where L is labor supply and $\alpha > 0$. The representative household maximizes the expected value of

$$U = \int_0^\infty \beta^s u(C_{N,s}, C_{M,s}, L_s) ds.$$

Since we are only interested in describing the steady state, intertemporal choice plays no crucial role in our analysis - only intratemporal conditions will matter.

Nevertheless, we still need to define a number of nominal and relative prices. Thus, P_N , P_M , P_H and P_F stand for the nominal prices of the corresponding consumption goods in the local currency.

E is the nominal exchange rate. The foreign currency prices of imported goods P_F^* and exports P_X^* are exogenous and determined in the international markets. *W* is the nominal wage rate. It is useful to define the following relative prices: $e \equiv \frac{P_N}{P_M}$, $q \equiv \frac{P_M}{P_F}$, and $\lambda \equiv \frac{P_H}{P_F}$. The terms of trade are $\tau \equiv \frac{P_X}{P_M}$.

In a standard model where all manufactured goods are perfectly substitutable tradables ($\varepsilon \rightarrow \infty$), *e* would be regarded as a measure of the real exchange rate. In our case, however, the expression for the RER is necessarily more complicated. Since our aim is to see how the policy of purchasing foreign reserves influence the official real exchange rate, we need to define the RER exactly as it is defined officially, that is, P/EP^* , or

$$MRER \equiv \frac{P}{EP^*} = \frac{\left[\mu P_N^{1-\eta} + (1-\mu) P_M^{1-\eta}\right]^{\frac{1}{1-\eta}}}{\left[\mu (EP_N^*)^{1-\eta} + (1-\mu) P_M^{1-\eta}\right]^{\frac{1}{1-\eta}}} = \left[\frac{\mu (eq)^{1-\eta} + (1-\mu)q^{1-\eta}}{\mu (e^*q^*)^{1-\eta} + (1-\mu)(q^*)^{1-\eta}}\right]^{\frac{1}{1-\eta}}, \quad (4)$$

where P is the CES price index, and $e^* \equiv P_N^*/P_M^*$ is the relative price of non-tradables to that of the international tradable good in the rest of the world, while $q^* \equiv P_M^*/P_F^*$, and the law of one price holds: $EP_F^* = P_F$. In the above formula, we implicitly assume that the rest of the world has the same preferences over their own non-tradables and manufactured goods as the home country. In principle, this restriction needs not be particularly strict – all we need is that the foreign price index can be divided through by P_F , hence any foreign price index homogeneous of degree one with respect to P_N^* , P_F^* and P_H^* is sufficient. The denominator becomes simply a constant and is therefore irrelevant to the analysis of percent change in the RER.

Utility maximization with standard budget constraints gives the following first order conditions for consumption and labor allocation:

$$\frac{C_N}{C_M} = \frac{\mu}{1-\mu} e^{-\eta},\tag{5}$$

$$\frac{C_H}{C_F} = \frac{\theta}{1-\theta} \lambda^{-\varepsilon},\tag{6}$$

$$\frac{W}{P_N} = L^{\alpha} \left[1 + \left(\frac{1-\mu}{\mu}\right)^{\frac{1}{\eta}} \left(\frac{C_M}{C_N}\right)^{\frac{\eta-1}{\eta}} \right] C_N = L^{\alpha} \left[1 + \left(\frac{1-\mu}{\mu}\right) e^{\eta-1} \right] C_N.$$
(7)

Equations (5) and (6) simply show how consumption of different goods relate to the relative prices. Equation (7) is the labor supply schedule of households. Note that $\alpha = \infty$ corresponds to the vertical labor supply — in that case utility is just a function of consumption. In the following discussion, we denote $w \equiv \frac{W}{P_N}$ — the real wage (deflated by the price level of non-traded goods).

2.2 Production

Production technologies for the firms in the two non-traded sectors are given by simple formulae:

$$Y_N = L_N,\tag{8}$$

$$Y_H = AL_H,\tag{9}$$

$$X = const,\tag{10}$$

where A is the relative productivity factor. The assumption of constant returns to scale simplifies the analysis of the labor market as the real wage expressed in terms of non-tradables is equal to unity at all times:

$$w = 1. \tag{11}$$

Firms are ready to hire any amount of labor at this wage, so the amount of labor input is determined by the labor supply (7).

The production technology dictates $P_N/P_H = A$. We rewrite this expression as

$$\frac{P_N}{P_H} = \frac{eq}{\lambda} = A,\tag{12}$$

where, once again, $e \equiv P_N/P_M$, $q \equiv P_M/P_F$, and $\lambda \equiv P_H/P_F$. Note that if we steered away from the assumption of the endowment export sector and introduced a constant-returns-to-scale technology as in the other two sectors, then the RER would become fixed and thereby immune to any policy influence. This is because the relative price of all three domestically produced goods would be determined by relative technology, while the terms of trade $\tau = P_X/P_M$ are determined by world markets. Thus, both e and q in the formula (4) would be constant. Ways of avoiding an unchangeable RER include making an assumption of an endowment export sector (as we do here), as well as blockage of free labor mobility between sectors to allow wage differentials or introduction of decreasing returns to scale in production. In the model with decreasing returns to scale developed earlier in Obrezkov (2004), the inflationary effects of RER targeting turned out to be highly sensitive to the degree of returns to scale.

2.3 Market clearing

In equilibrium, market clearing in both non-traded good sectors and the labor market implies

$$Y_N = C_N \tag{13}$$

$$Y_H = C_H \tag{14}$$

$$L = L_N + L_M. (15)$$

In addition, the steady state current account balance implies that

$$P_X^* X = P_F^* C_F + R, (16)$$

where R is the *flow* of the international currency reserves accumulated by the central bank. Equation (16) can also be viewed as a condition of market clearing in the foreign currency market.

Note that equation (16) holds only in the steady state. In the short run, private capital flows would need to be added into the equation, as the private sector can accumulate its own stock of international assets. Moreover, if the policy of reserve accumulation is expected to end sometime soon, the economy will react to current reserve purchases by borrowing from abroad, thus reducing

the effect of the policy, perhaps to zero. In the long-run, however, private economy cannot continuously accumulate assets or debt, as such behavior will violate the transversality or no-Ponzi game condition. Hence, net private flows in the steady state must be zero. The government, on the other hand, is not bound by the transversality condition and can choose to accumulate reserves forever. Then, the steady state current account is exactly equal to reserve accumulation.

The assumption that government accumulates reserves forever may seem strange - this is pure removal of resources from the economy, analogous to burning of a fraction of export revenues, or throwing them into the ocean. However, such behavior may be rational if there is a sufficient technological externality in the import-substitution sector (see Polterovich and Popov (2002)), which gets stimulated by such a policy. Furthermore, if the export sector were not endowment as in our model, such policy would stimulate that sector as well - hence, this policy is not identical to imposition of export barriers (see Obrezkov (2004)). These are precisely the arguments used by the central banks in Russia and China, and these central banks have attempted to communicate to the public that the reserve accumulation will continue indefinitely.

If one does not believe that such purchases of reserves can go on forever and constitute a steady state, our model can be viewed as an approximation to a model with finite planning horizons. If consumers believe that policy of reserves accumulation will continue for several years to come, and are sufficiently short-sighted, they will behave as if this policy describes the steady state. An overlapping generations model will yield the same result. Thus, it seems legitimate to assume that Chinese and Russian central banks are expected to continue their accumulation of reserves for some years, and the possibility that they will stop at some point in the future does not affect the behavior of economic agents today, because this change of policy is sufficiently distant in the future and its timing is uncertain.

2.4 Foreign exchange reserves accumulation rule

To close the system of equations, one needs to specify the rule of reserves accumulation.

We assume here that the monetary authority announces that the constant fraction ω of exporters' forex revenues will be purchased by the central bank such that

$$R = \omega P_X^* X. \tag{17}$$

While equations (16) and (17) imply that an increase in ω leads to a decrease in imports, a fall in the demand for foreign goods can only occur if there is an increase in the (relative) price of manufactured goods (5) that is equivalent to a fall in e and the real exchange rate. Thus, active purchasing of foreign currency by the central bank leads to RER depreciation.

As our main objective here is to determine steady state inflation, we introduce two more equations. The first simply states that the central bank expands the money supply M by buying the foreign exchange at the equilibrium nominal exchange rate E:

$$\dot{M} = mER = m\omega EP_X^* X,\tag{18}$$

where m is the money multiplier. The second equation is money demand, which is represented here as a simple consumption-based quantity equation:

$$MV = P_N C_N + P_M C_M, (19)$$

where V is velocity of money (treated as an exogenous parameter). In order to derive the steadystate inflation rate, we take the derivative of (19) with respect to time and combine the resultant expression with (18) and the fact that in the steady state, $\dot{C}_N = \dot{C}_M = 0$. From this, we obtain

$$\pi \equiv \frac{\dot{P_N}}{P_N} = \frac{\omega \tau X m V}{q(eC_N + C_M)}.$$
(20)

2.5 Solution of the model

Equation (20) says that in order to solve for the steady-state value of inflation as a function of the policy variable ω , we need to solve for variables q, e, C_N , and C_M . We start by noting that the relation between q and λ can be obtained by dividing the CES price index P_M through by P_F :

$$q = \left[\theta\lambda^{1-\varepsilon} + (1-\theta)\right]^{\frac{1}{1-\varepsilon}}.$$
(21)

We also eliminate L from the labor supply equation (7) to get

$$\left(C_N + \frac{C_H}{A}\right)^{\alpha} \left[1 + \frac{1-\mu}{\mu}e^{\eta-1}\right]C_N = 1,$$
(22)

where we used the production functions (8), (9), aggregation (15), and the result that w = 1.

Then, equations (2), (5), (6), (12), (21), and (22) are six equations with six unknowns (e, q, λ , C_N, C_H, C_M). Note that C_F is pinned down by (16). These six equations give us the values of all of the necessary variables to solve for the level of steady-state inflation.

3 Calibration and simulations of the model

We now calibrate the model using the parameter values relevant for the Russian economy. First, we normalize the terms of trade and the amount of exports to unity. Let elasticity of labor supply α equal 1.¹ Money velocity is set to 4, which corresponds to 25% monetization of the Russian economy; the money multiplier m is set to 2, which is the ratio of M2 to the monetary base. Normalization of velocity implies that calculated inflation is per annum. Our benchmark parameter choices are described in Table 1.

Important parameters are shares of the three types of goods in the consumption baskets and the elasticities of substitution between them. To assess the share of non-tradable services in total expenditure, we consider the average sum of all services and construction divided by the GDP in 1999-2004. According to the national accounts data from the Federal State Statistics Service

¹This choice is arbitrary, but we shall see later that labor elasticity does not affect long-run inflation.

PARAMETER	Description of the parameter	VALUE
η	elasticity of substitution between non-traded services and	0.4
	manufactured goods	
ε	elasticity of substitution between foreign and domestic man-	2
	ufactured goods	
$\frac{P_N C_N}{PC}$	expenditure share on services	0.5
$\frac{\frac{P_{H}C_{H}}{P_{M}C_{M}}}$	expenditure share on home manufactured goods	0.5
au X	export revenues	1
A	technological coefficient in exports sector	1
α	elasticity of labor supply	1
Vm	money velocity times money multiplier	8

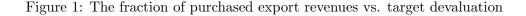
Table 1: Baseline parameter values for the model.

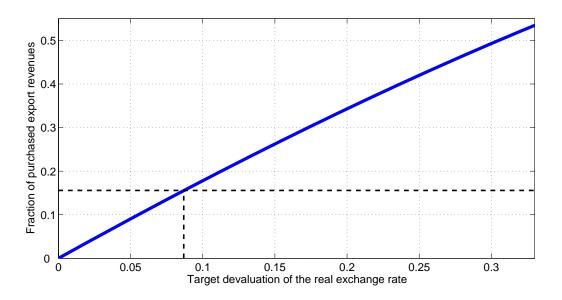
(Rosstat), this number is 0.6. It has been widely recognized, that the official figure grossly overstates the size of the service sector, mainly because oil-exporting companies use transfer pricing schemes to shift a large part of their official value added to trading companies, which shows up as services. An estimate that may be regarded as reasonable is on the order of 0.4 (Gurvich 2004, World Bank 2004). One final correction needs to be made, since 0.4 is the share of non-tradables in GDP, while we would like to have their share in total absorption, which is only about 85% of GDP. Hence, we take the share of non-tradable services as 0.5 of absorption.

To estimate the relative share of domestic goods in the manufactured sector, we take imports to Russia for 1999-2005 and divide them by total absorption (sum of private and public consumption and investment). This figure seems to be around 0.25. Thus, imports are a quarter of total absorption or half of tradable goods. Hence, we assume that expenditure on manufactured goods is equally split between domestic and imported products.

Finally, we need the elasticities of substitution η and ε . The Armington elasticity ε is the subject of numerous papers. It is estimated for a wide variety of goods in many countries, both on the aggregated and disaggregated level. To our knowledge, the most elaborate study using the Russian data is that by Ivanova (2005). Ivanova estimates the Armington elasticity using microeconomic data and obtains that for different goods the parameter ranges between 1.29 and 6.29. The most representative number seems to be around 2. We take this value for our purposes. This number looks reasonable: it shows that import-competing goods are present in the Russian industry, while, at the same time, the elasticity of substitution is not that great.

We take the coefficient η from the literature on other countries and set it equal to 0.4. This is a value taken for similar purposes, among others, by Burstein, Eichenbaum and Rebelo (2005) and previously by Stockman and Tesar (1995). For Russia, studies have been made by Belomestnova (2002) and later New Economic School (2005), in which the authors estimated the elasticity of imports with respect to the real exchange rate to be about 0.5-0.6 in absolute value. Unfortunately,





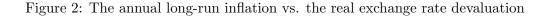
this is not the ideal parameter for our purposes; we need an elasticity of substitution between nontradable goods and all complementary manufactured goods, not just imports. This elasticity is probably lower, and hence, the number 0.4 seems both reasonable and consistent with the literature.

To solve the model, we first back out the coefficients μ and η from known expenditure shares on non-tradable services and domestic manufactured goods. We do this by solving the system of six non-linear equations described in Section 2.5, but treating μ and η as unknown variables and treating $\frac{P_N C_N}{P_M C_M}$ and $\frac{P_H C_H}{P_F C_F}$ as known parameters in (5) and (6). We also take $\omega = 0.155$ for this calculation, because this is the average share of export revenues that went into the foreign reserves of the Bank of Russia during 1999-2005 (see Section 4). It is important to use this value of ω , because it must have been a factor in determining the expenditure shares used to back out μ and η .

We use the obtained parameters to solve for the values of inflation and other variables for different values of ω or, equivalently, for different values of target long-term devaluation.

Figure 1 shows how the policy instrument ω influences the real exchange rate, i.e. what share of export revenues needs to be purchased by the central bank (or withdrawn from the economy through fiscal measures) to achieve the desired degree of devaluation. The dotted line on the picture demonstrates the predicted level of devaluation for the Russian case, where about 15.5% of the export revenues are withdrawn from the economy. This indicate that this policy would lead to an approximately 8.5% undervaluation of the ruble.

Figure 2 depicts the long-run trade-off between the real exchange rate devaluation up to 33%and inflation, while Table 2 shows inflation and implied policy variable ω for different degrees of



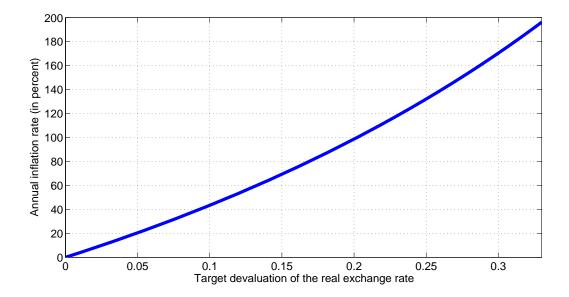


Table 2: Inflation and policy variable for different degrees of devaluation

REAL DEVALUATION	Policy variable ω	ANNUAL LONG-RUN INFLATION
1%	1.9%	4.00%
5%	9.0%	20.60%
10%	18.0%	44.00%
20%	34.5%	100.00%
33%	53.00%	197.00%

target devaluation. A devaluation of 10%, for instance, causes 40% annual inflation.

The real-side effects of a 10% real devaluation RER depreciation are reported in Table 3. The results are quite predictable: both the production in the service sector and consumption of imports decrease. Due to the fall in imports domestic production of import-substitution goods expands. Overall production continues to increase, but only marginally with the chosen parameter values. Note that the changes in the Laspeyres and Paasche production indices are identical since the relative price between the two domestically produced goods does not change by formula (12).

4 Comparing the Russian and Chinese experiences

While many countries have intensified their accumulation of reserves in the years following the financial crises of the late 1990s, the goals they hope to achieve by pursuing this policy is not

Description of the variable	Percentage change
Production of non-tradeable services	-3.0%
Production of import-substituting goods	+9.5%
Production index	+0.8%
Consumption of imports	-18%

Table 3: The real effects of the RER devaluation by 10%

exactly clear. Rodrik (2006) claims that most countries adopted this strategy as a way to guarantee stability of their nominal exchange rate and signal low risks to foreign investors. Rodrik questions this explanation for China, where real exchange rate manipulation, as in our model, appears to be the main consideration. Likewise, the Bank of Russia ostensibly claims it has been accumulating foreign exchange reserves to fight real appreciation of the ruble as export earnings from oil and other commodities have skyrocketed.

Our paper has been inspired primarily by the Russian experience, and therefore we proceed first with the analysis of the Russian policy toward reserves. We then make some inferences about China, re-calibrating our parameters. The structure of the Chinese economy differs considerably from Russia's, so we modify the model accordingly.

4.1 Russia

The Bank of Russia started active accumulation of the foreign exchange reserves in 2000. According to the statistics published on the Bank of Russia's website, they have annually been purchasing about 15.5% of all export revenues on average. Almost 40% of these purchases have been sterilized through fiscal surpluses, which eventually became known as the stabilization fund in early 2004. In 2005, over two-thirds of extracted revenues went to the stabilization fund. In other words, not all purchases were inflationary.

Table 4 presents statistics for Russia in 1999-2005. Exports and the change in reserves are taken from official Bank of Russia figures.² The fiscal surpluses are also taken from the Bank of Russia data and are not the same as the consolidated budget surpluses of the Ministry of Finance. Instead, we take the change in currency holdings of the Russian government at the Bank of Russia. This number is quite different from the official surplus, mainly because the change in cash holdings does not include the tax revenues, which went into payment of the foreign debt. Instead, they just show the part of surplus, which went into stabilization fund.³ We also consider the averages for

 $^{^{2}}$ In principle, this figure should be corrected, because this growth of reserves is partly caused by exchange rate fluctuations. Part of the central bank's reserves is held in euros, so an appreciation of the euro causes an increase in reserve dollar figures without the actual purchase of export revenues. The official figure on the composition of reserves are unavailable, however. Our estimates, based on unofficial data, suggest that the results do not change much.

³Arguably, foreign debt repayment should affect the real exchange rate as this money withdrawal is analogous to

	1999	2000	2001	2002	2003	2004	2005	Average
								2000-05
Total Exports ^a	84618	114598	113326	120912	152158	203497	268136	
Reserves Purchases	1778	16010	8212	11375	26365	45235	61461	
Fiscal Surplus ^b	1381.3	5852	1865.8	2008.5	2872.3	20892.1	43903.9^{c}	
Reserves/Exports	2.1%	13.97%	7.25%	9.41%	17.33%	22.23%	22.92%	15.5%
Surplus/Exports	1.63%	5.11%	1.65%	1.66%	1.89%	10.27%	16.37%	6.16%
(Res-Surpl)/Exp	10.47%	8.86%	5.60%	7.75%	15.44%	11.96%	6.5%	9.36%
CPI Inflation	36.5%	20.2%	18.6%	15.1%	12.0%	11.7%	11.2%	14.8%

Table 4: Statistics for Russia, 1999-2005

^a Exports and purchased reserves in millions of US Dollars, source: Bank of Russia

^b Increase in cash holdings by government at the central bank, in millions of US Dollars, source: Bank of Russia ^cThe figure for 2005 figure includes re-payment of Central Bank's 1999 loan to the Ministry of Finance, maid for foreign dept re-payment purposes, in the amount of USD5,092 million

2000-2005, since it seems that the Bank of Russia embarked on intensive accumulation of reserves beginning year 2000.

Our model allows us to estimate the effect of the policy implemented by the Bank of Russia and the Ministry of Finance on inflation and the real exchange rate. Specifically, $\omega = 0.155$ implies an undervaluation of about 8.5%. In other words, the policies of the Bank of Russia and the Ministry of Finance (the administrator of the stabilization fund) throughout the period 2000-2005 kept the ruble's value 8.5% cheaper than its equilibrium value. Of course, this undervaluation is dwarfed by the more than 80% real appreciation that occurred during the same period. Thus, if the policy of buying up international reserves had not been introduced in late 1990s, the Russian ruble would have appreciated by 88.5% instead of 80%. The observed appreciation, on the other hand, was probably due to the huge change of terms of trade (the increase in oil prices) as well as in the volume of oil exports. These two effects more than tripled the nominal dollar value of exports between 1999 and 2005 (see top line of Table 4).

To estimate predicted inflation, we note again that only about 9.4% of the export revenues were purchased without being sterilized by the stabilization fund. Hence, predicted inflation is that estimated using $\omega = 0.094$. This turns out to be 21.5% per year, which is somewhat higher than the observed 14.8% average for 1998-2005. However, if we add balanced economic growth in C_N , C_H , and X to the model, this growth rate should have been subtracted from predicted inflation in equation (20). Since the average growth rate of the Russian economy was about 6.8% in the period discussed, the predicted inflation rate becomes 14.7%, which is astonishingly close to the observed inflation. This exact match of the average could, of course, merely be a coincidence; inflation fell

reserve accumulation and the stabilization fund. We do not include Russia's repayments here, however, because they affect the RER independently of the policy decision, i.e. they are an exogenous constraint faced by the government.

	1999	2000	2001	2002	2003	2004	2005	Average
								2001-05
Total Exports ^a	194.93	249.20	266.10	325.59	437.90	593.44	762.07	
Reserves Purchases	8.54	10.55	47.33	75.52	117.02	206.35	207.01	
Bond sales	0.00	-1.44	0.00	17.97	18.66	97.23	114.21	
Reserves/Exports	4.38%	4.23%	17.79%	23.20%	26.72%	34.77%	27.16%	25.9%
Bonds/Exports	0.00%	-0.58%	0.00%	5.52%	4.26%	16.38%	14.99%	8.2%
(Res-Surpl)/Exp	4.38%	4.81%	17.79%	17.68%	22.46%	18.39%	12.18%	17.7%
CPI Inflation	-1.4%	0.3%	0.5%	-0.8%	1.2%	4.0%	1.6	1.3%

Table 5: Statistics for China, 1999-2005

^a All variables in billions of US Dollars, source: IMF

to around 11-12% in 2004-2005. This is probably due to the fact that in later years a greater share of the purchased reserves was sterilized by fiscal surpluses, and due to growing demand for the local currency holdings due to de-dollarization, which allowed the economy to digest much of the increase in the ruble money supply.⁴ It is also noteworthy that the predicted impact of monetary devaluation alone (with $\omega = 0.094$) is only 5.2%.

4.2 China

China is often cited as a country that tries to influence its real exchange rate via accumulation of reserves, so it is interesting to see what kind of predictions our model delivers for the Chinese economy, especially given that China has enjoyed low inflation and a fixed nominal exchange rate for several years now.

Over the last decade, China has been putting aside roughly 18% of its export revenues. During the last five years, 2001-2005, this average was as high as 26%, peaking at 35% in 2004 (see Table 5). These figures are higher than in Russia's case, and therefore, may have a stronger influence on the real exchange rate. China's rapid accumulation of reserves started in 2001, so we use averages for 2001-2005 in what follows. If one extends the Table 5 back by a number of years, it would also show aggressive reserve-building in the 1990s as well.

As our model was designed and calibrated with the Russian economy in mind, it cannot be applied directly to the Chinese situation. Chinese exports are predominantly manufactured goods produced with relatively inexpensive labor drawn from a vast agrarian sector. The prices of manufactured goods and the prices of domestic non-tradable goods should be linked to the wage level, and their ratio must be constant and determined by relative technology similar to our equation

 $^{^{4}}$ In addition to the evidence of growing demand for rubles, there is also evidence that the broader money demand for the sum of rubles and dollars has remained rather stable (see Oomes and Ohnsorge (2005)). Thus, the trend to de-dollarization might have helped the Bank of Russia to accumulate reserves without spurring excessive inflation.

(12). At the same time, the relative price of exports and imports must be determined by the world markets, which means that none of the relative prices in China can be influenced by policy in the long run. Our above result for Russia rests on the special feature of the Russian economy that most exports are raw materials, so their world prices are unrelated to the wage level. Thus, to justify the claims that the People's Bank of China is influencing the RER at all, one needs to produce a model of the Chinese economy that breaks the free flow of labor between sectors and thus decouple prices, or, alternatively, makes major deviations from perfect competition. For example, one can argue that China's abundant labor resources are similar to Russia's oil resources, so China collects the rent equal to the difference between the world price of its exports and the domestic labor cost. This rent is similar to the endowment of export revenues in our model.

This critique notwithstanding, we proceed with estimating the effect of the Chinese policy on their RER and inflation. We adjust the equilibrium shares to equal $\frac{P_N C_N}{PC} = 0.41$, and $\frac{P_H C_H}{P_M C_M} = 0.55$. These numbers are obtained, using the 2004 China Statistical Yearbook of the National Bureau of Statistics of China. According to these statistics, the share of services ("tertiary industry") and construction has been 0.4 of the GDP, while total absorption (private and public consumption and investment) has been 97.5% of GDP over 2001-2003. The share of domestic goods in manufactured good consumption, in turn, is then deduced using these parameters and the ratio of imports over the GDP, which, according to the IFC statistics, has been 26% in 2001-2004.

With these parameters, using the above model we obtain that purchases of 26% of export revenues should lead to an undervaluation of 13.7%.

Before estimating predicted inflation, we note that the People's Bank of China has been sterilizing a substantial amount of issued money by requiring commercial banks to purchase its debt in the form of bonds (Frankel 2005). Table 5 shows the central bank used this means of sterilization aggressively in 2004-2005, achieving essentially the same effect as Russia's direct taxation and sequestering of funds in stabilization fund. The figures indicate that about 8% out of the 26% of purchased export revenues were sterilized in this manner. Hence, the end results of the policies in the two countries are strikingly similar – only 18% of export revenue purchases have been inflationary.

Using the same money velocity as in Russia, we get a predicted inflation rate of 47% per annum.

China is distinctly different from Russia, however, when it comes to the extensive monetization of its economy. While M2 has averaged around 25% of the Russian GDP in recent years, the corresponding figure for China was 174% during 2001-2005! At the same time, the money multiplier (M2 divided by the monetary base) is about 4, or twice that of Russia. This makes the parameter Vm for China equal 2.3, not 8, as in Russia, and this parameter multiplies the rest of the formula for inflation (see equation (20)). Therefore, the estimate for inflation after this adjustment is 3.5 times lower – 13.5% per annum.

Finally, Chinese official GDP growth has been about 10% over the last few years. As the recent revision of the size of the service sector suggests, this may even be an underestimate. Subtracting 10% growth, the inflation prediction becomes 3.5%, which is quite close to actual observations.

We see that the extensive monetization of the Chinese economy, together with rapid economic growth and sterilization mechanisms, has allowed the Chinese authorities to keep the yuan undervalued by almost 14% without much inflation. Of course, this number needs to be treated with caution as it was obtained in a model geared to the Russian economy. As argued above, due to the nature of the Chinese export sector, China may have a harder time influencing their exchange rate, and therefore 13.7% may be an overestimate.

5 Conclusions

In this paper, we derived a clear long-run trade-off between the depreciated level of the real exchange rate and inflation in case when the real exchange rate is targeted by the policy of the accumulation of the foreign exchange reserves. A three-sector model with non-tradable service and importsubstituting manufacturing sectors was calibrated using the parameters relevant for the Russian economy. The results of our simulations suggest that the policy of the real exchange rate targeting by an active policy of reserves accumulation can have a minor impact on the real exchange rate. However, there is a risk of severe inflationary consequences where the level of monetization of the economy is low as in Russia. Notably, the People's Bank of China has managed to make its currency cheaper by almost 13.7% while avoiding high inflation, mostly thanks to the extensive monetization of the Chinese economy.

References

- **Belomestnova, Anna**, "Estimation of Demand Functions for Import into Russia," 2002. NES Master's dissertation.
- Burstein, Ariel, Martin Eichenbaum, and Sergio Rebelo, "Modeling Exchange-Rate Passthrough after Large Devaluations," Working Paper 11638, National Bureau of Economic Research September 2005.
- Calvo, Guillermo A., C.M. Reinhart, and Carlos Vegh, "Targeting the Real Exchange Rate: Theory and Evidence," *Journal of Development Economics*, 1995, 47, 97–133.
- **Dooley, Michael P., David Folkerts-Landau, and Peter Garber**, "The Revised Bretton Woods System," *International Journal of Finance and Economics*, October 2004, 9 (4), 307–13.
- **Dornbusch, Rudiger**, "PPP Exchange-Rate Rules and Macroeconomic Stability," *Journal of Political Economy*, 1982, 90, 158–65.
- Frankel, Jeffrey, "On the Renminbi," CESifo Forum, Autumn 2005, 6 (3), 16–21.

- **Gurvich, Evsey T.**, "Makroekonomicheskaya otsenka roli rossiyskogo neftyegazovogo sekotora (Estimation of the Role of the Oil Sector in the Russian Macroeconomy)," *Voprosy Ekonomiki*, 2004, *10*.
- Ivanova, Nadezhda, "Estimation of Own- and Cross-price Elasticities of Disaggregated Imported and Domestic Goods in Russia," Working Paper 05/13, Economics Education and Research Consortium 2005.
- Lizondo, J.Saul, "Alternative Dual Exchange Market Regimes," IMF Staff Papers, 1991, 38, 560–81.
- Montiel, P.J. and J. Ostry, "Macroeconomic Implications of Real Exchange Rate Targeting in Developing Countries," *IMF Staff Papers*, 1991, *38*, 872–900.
- New Economic School, "Analysis of the Monetary Policy Impact on the Banking Sector Development," Report for the Non-commercial Foundation for Enterprise Restructuring and Financial Institutions Development 2005.
- **Obrezkov, Oleg**, "Real Exchange Rate Targeting via Accumulation of Reserves: Inflationary Consequences," 2004. NES Master's dissertation.
- **Oomes, Nienke and Franziska Ohnsorge**, "Money Demand and Inflation in Dollarized Economies: The Case of Russia," Working Paper WP/05/144, International Monetary Fund 2005.
- **Polterovich, Victor M. and Vladimir V. Popov**, "Accumulation of Foreign Exchange Reserves and Long Term Growth," Manuscript, New Economic School 2002.
- Rodrik, Dani, "Disequilibrium' exchange rates as industrialization policies," Journal of Development Economics, September 1986, 23 (1), 89–106.
- _____, "The Social Cost of Foreign Exchange Reserves," *International Economic Journal*, 2006. Forthcoming.
- Sachs, Jeffrey D. and Andrew M. Warner, "Natural Resource Abundance and Economic Growth," in "Leading Issues in Economic Development," Oxford University Press, 2000.
- Stockman, Alan C. and Linda L. Tesar, "Tastes and Technology in a Two-Country Model of the Business Cycle: Explaining International Comovements," *American Economic Review*, March 1995, 85 (1), 168–85.
- World Bank, Russian Economic Report 7, The World Bank, February 2004.

BOFIT Discussion Papers

2006	No 1	Tuul	i Juuri	kka	la ar	nd C	Olga La	zarev	a: L	obby	ing a	it the	e loca	l level	: So	ocial	asset	s in	Ru	ssia	n firm	ıs	
	NT O		a 1		~												0.0						

- No 2 Laura Solanko: Coping with missing public infrastructure: An analysis of Russian industrial enterprises
- No 3 Konstantin Gluschenko and Darya Kulighina: Assessing a feasible degree of product market integration (a pilot analysis)
- No 4 Tuuli Juurikkala and Olga Lazareva: Non-wage benefits, costs of turnover and labor attachment: Evidence from Russian firms
- No 5 Olena Havrylchyk and Emilia Jurzyk: Profitability of foreign banks in Central and Eastern Europe: Does the entry mode matter?
- No 6 Declan Curran and Michael Funke: Taking the temperature forecasting GDP growth for mainland China
- No 7 Konstantin Gluschenko: Russia's common market takes shape: Price convergence and market integration among Russian regions
- No 8 Fabrizio Coricelli, Balázs Égert and Ronald MacDonald: Monetary transmission mechanism in Central and Eastern Europe: Gliding on a wind of change
- No 9 Konstantin Gluschenko: Biases in cross-space comparisons through cross-time price indexes: The case of Russia
- No 10 Aaron Mehrotra: Demand for money in transition: Evidence from China's disinflation
- No 11 Kirill Sosunov and Oleg Zamulin: The inflationary consequences of real exchange rate targeting via accumulation of reserves

Bank of Finland BOFIT – Institute for Economies in Transition PO Box 160 FIN-00101 Helsinki