ECONSTOR Make Your Publications Visible.

A Service of

ZBW

Leibniz-Informationszentrum Wirtschaft Leibniz Information Centre for Economics

van der Windt, Peter; Humphreys, Macartan; Medina, Lily; Timmons, Jeffrey F.; Voors, Maarten

Article — Published Version Citizen Attitudes Toward Traditional and State Authorities: Substitutes or Complements?

Comparative Political Studies

Provided in Cooperation with: WZB Berlin Social Science Center

Suggested Citation: van der Windt, Peter; Humphreys, Macartan; Medina, Lily; Timmons, Jeffrey F.; Voors, Maarten (2019) : Citizen Attitudes Toward Traditional and State Authorities: Substitutes or Complements?, Comparative Political Studies, ISSN 1552-3829, Sage, Thousand Oaks, CA, Vol. 52, Iss. 12, pp. 1810-1840, https://doi.org/10.1177/0010414018806529

This Version is available at: https://hdl.handle.net/10419/207026

Standard-Nutzungsbedingungen:

Die Dokumente auf EconStor dürfen zu eigenen wissenschaftlichen Zwecken und zum Privatgebrauch gespeichert und kopiert werden.

Sie dürfen die Dokumente nicht für öffentliche oder kommerzielle Zwecke vervielfältigen, öffentlich ausstellen, öffentlich zugänglich machen, vertreiben oder anderweitig nutzen.

Sofern die Verfasser die Dokumente unter Open-Content-Lizenzen (insbesondere CC-Lizenzen) zur Verfügung gestellt haben sollten, gelten abweichend von diesen Nutzungsbedingungen die in der dort genannten Lizenz gewährten Nutzungsrechte.

Terms of use:

Documents in EconStor may be saved and copied for your personal and scholarly purposes.

You are not to copy documents for public or commercial purposes, to exhibit the documents publicly, to make them publicly available on the internet, or to distribute or otherwise use the documents in public.

If the documents have been made available under an Open Content Licence (especially Creative Commons Licences), you may exercise further usage rights as specified in the indicated licence.



WWW.ECONSTOR.EU

Supplementary Material:

Citizen Attitudes towards Traditional and State Authorities: Substitutes or Complements?

Peter van der Windt (NYU Abu Dhabi)

Macartan Humphreys (Columbia University, WZB)

Lily Medina (WZB)

Jeffrey F. Timmons (NYU Abu Dhabi)

Maarten Voors (Wageningen University & Research)

Appendix A: Additional Summary Information

Table A1 provides summary information for the variables used in this study, in addition to theinformation already provided in Table 1 and Table 2.

				St.		Ma
Level	Description	Obs.	Mean	Dev.	Min	Х
Chief	Manage local conflict	3,535	0.440	0.496	0	1
Activities	Manage conflict between villages	3,550	0.218	0.413	0	1
	Manage external conflict	3,545	0.157	0.363	0	1
	Managed stealing problems	3,580	0.458	0.498	0	1
	Managed marriage problems	3,575	0.540	0.498	0	1
	Managed local violence	3,535	0.400	0.490	0	1
	Managed social violence	3,575	0.575	0.494	0	1
	Conduct wedding/ baptism/ etc.	3,500	0.076	0.265	0	1
	Other	3,480	0.353	0.478	0	1
Individual	Age (in decades)	3,639	4.118	1.462	1.8	10.4
characteristics	Literate	3,713	0.575	0.495	0	1
	Male	3,713	0.511	0.500	0	1
Nataa	Data and instruments and available anlines.			-		

Table A1. Additional Summary Information

Notes: Data and instruments are available online:

https://dataverse.harvard.edu/dataset.xhtml?persistentId=doi:10.7910/DVN/BSASJR

Appendix B: Variable Definitions

Table A2 gives a description of all variables used in this study. It also indicates the level at

which the variable is measured, and the question number in the household survey.

Variable	Description	Level	Q
Accept elections	Binary. Mentions "accepting election results" to the question:	Individual	Q78a
results	What are the responsibilities of the government (at the		
	chieftaincy/ sector / ETD level) in their relations with citizens?		
React to complaints	Binary. Mentions "reacting to citizen complaints" to the	Individual	Q78b
	question: What are the responsibilities of the government (at the		
	chieftaincy/ sector / ETD level) in their relations with citizens?		
React to	Binary. Mentions "reacting to suggestions" to the question:	Individual	Q78c
suggestions	What are the responsibilities of the government (at the		
	chieftaincy/ sector / ETD level) in their relations with citizens?		
Avoid corruption	Binary. Mentions "avoiding corruption" to the question: What	Individual	Q78d
	are the responsibilities of the government (at the chieftaincy/		
	sector / ETD level) in their relations with citizens?		
Keep people	Binary. Mentions "keeping people informed" to the question:	Individual	Q78e
informed	What are the responsibilities of the government (at the		
	chieftaincy/ sector / ETD level) in their relations with citizens?		
Consult population	Binary. Mentions "consulting the population" to the question:	Individual	Q78f
	What are the responsibilities of the government (at the		
	chieftaincy/ sector / ETD level) in their relations with citizens?		
Contribute	Binary. Mentions "contributing resources" to the question:	Individual	Q78g
resources	What are the responsibilities of the government (at the		
	chieftaincy/ sector / ETD level) in their relations with citizens?		
Vote	Binary. Mentions "voting" to the question: What are the	Individual	Q77a
	responsibilities of citizens in their relations with the state (at the		
	chieftaincy/ sector / ETD level)?		
Complain	Binary. Mentions "complaining" to the question: What are the	Individual	Q77b
	responsibilities of citizens in their relations with the state (at the		
	chieftaincy/ sector / ETD level)?		
Make suggestions	Binary. Mentions "making a suggestion" to the question: What	Individual	Q77c
	are the responsibilities of citizens in their relations with the		
	state (at the chieftaincy/ sector / ETD level)?		
Attend meetings	Binary. Mentions "attending meetings" to the question: What	Individual	Q77d
	are the responsibilities of citizens in their relations with the		
	state (at the chieftaincy/ sector / ETD level)?		
Obey the law	Binary. Mentions "obeying the law" to the question: What are	Individual	Q77e
	the responsibilities of citizens in their relations with the state (at		
	the chieftaincy/ sector / ETD level)?		
Pay Tax	Binary. Mentions "paying tax" to the question: What are the	Individual	Q77f

 Table A2. Variable Definitions

	responsibilities of citizens in their relations with the state (at the		
	chieftaincy/ sector / ETD level)?		
Support	Binary. Is "supporting the government" an important	Individual	Q77g
government	responsibilities of citizens in their relations with the state (at the	martiadai	2118
80,	chieftaincy/ sector / ETD level)?		
Providing	Binary. Are you of the opinion that the actions taken by the	Individual	Q76e
education	government in providing education are of great value?		
Providing health	Binary. Are you of the opinion that the actions taken by the	Individual	Q76e
care	government in providing health care are of great value?		
Contact police	Binary. In the past six months, did you contact the police, the	Individual	Q79f
_	army, or the courts about some of the problems you had?		
Visit to government	Binary. In the past six months, did you meet or contacted other	Individual	Q79g
agency	government officials about some problems you had?		
Beneficiary choice	Binary. Imagine that your village receives funding for a small	Individual	QD2
	group of people or for special cases (for example, the most		
	vulnerable, ethnic minorities or people with disabilities). A		
	decision must be made to identify the members of this small		
	group and distribute the funds among them. In your opinion,		
	who should decide on the identification of this small group of		
	people?		
Fund allocation	Binary. Imagine that the community receives funding to finance	Individual	QD6
	several development projects in the community. A decision		
	must be made on the allocation of these funds between the		
	different projects. Who should have the greatest influence on		
	whose funds are allocated?		
Project supervision	Binary. In your opinion, who should supervise the	Individual	QD7
	implementation of these projects? Mentions the chief.		
Rainfall shock	Continuous and positive. The absolute difference in the average	Village	NA
	of rainfall in mm. in the year prior to the survey and the 30		
	years before that.	3 7 11	NT 4
Conflict shock	Continuous and positive. The absolute difference in the average	Village	NA
	of rainfall in mm. in the year prior to the survey relative to the		
Managa logal	historical (1948-2000) average. Binary. In the last 3 months, did the chief manage land conflict	Individual	CQ57
Manage local conflict	between villagers?	marviauai	CQST
Manage conflict	In the last 3 months, did the chief manage land conflict between	Individual	CQ58
between villages	villagers and villagers from a nearby village in the same	marviauai	CQ38
between vinages	locality?		
Manage external		Individual	CQ59
-		marviauai	
connet			
Managed stealing		Individual	CO60
			- L
*	1	Individual	CO61
0 0	problems?		- (
Managed local	1	Individual	CQ62
Manage external conflict Managed stealing problems Managed marriage problems Managed local	 Binary. In the last 3 months, did the chief manage land conflicts between village residents and members of other villages in different localities? Binary. In the last 3 months, did the chief managed theft problems? Binary. In the last 3 months, did the chief managed marital problems? Binary. In the last 3 months, did the chief manage problems of 	Individual Individual	CQ59 CQ60 CQ61 CQ62

violence between the inhabitants of the village?		
Binary. In the last 3 months, did the chief manage social	Individual	CQ63
problems between families in the village?		
Binary. In the last 3 months, did the chief conduct a wedding,	Individual	CQ73
baptism, or other celebration?		
Binary. In the last 3 months, did the chief undertake other	Individual	CQ74
village activities?		
Continuous. Age of the respondent in decades.	Individual	QF9
Binary. Respondent can read and write.	Individual	QF13
Binary. Respondent is male.	Individual	QF12
	Binary. In the last 3 months, did the chief manage social problems between families in the village?Binary. In the last 3 months, did the chief conduct a wedding, baptism, or other celebration?Binary. In the last 3 months, did the chief undertake other village activities?Continuous. Age of the respondent in decades.Binary. Respondent can read and write.	Binary. In the last 3 months, did the chief manage social problems between families in the village?IndividualBinary. In the last 3 months, did the chief conduct a wedding, baptism, or other celebration?IndividualBinary. In the last 3 months, did the chief undertake other village activities?IndividualContinuous. Age of the respondent in decades.IndividualBinary. Respondent can read and write.Individual

Notes: Question number responds to survey. Data and instruments are available online: https://dataverse.harvard.edu/dataset.xhtml?persistentId=doi:10.7910/DVN/BSASJR.

Appendix C: Attrition and Missing Responses

Below, we discuss attrition and missing responses in more detail. We aimed to collect information from 1,120 villages. We collected household survey data in 816 villages. In Haut Katanga, we visited 286 of the 296 targeted villages. In South Kivu, we visited 288 of the 298 targeted villages. In Tanganyika, we visited 207 of the 232 targeted villages. We were unable to reach most of these villages for security reasons. In Maniema, we collected data in only 35 of the targeted 294 villages, as our survey teams were expelled from the entire province because of political tensions prior to the 2011 elections.

In each visited village, we aimed to collect five household surveys. Given the 816 visited villages, we should have 4,080 respondents. **Table 1** and **Table 2** show that the number of actual observations used for analyses is lower. For example, for our measure "Accept elections results" only 3,734 of the targeted 4,080 household surveys (91.5%) were collected. First, we did not collect data from five households in all the visited villages. In total, we collected data from 3,881 households due to the realities of field work, including water damage to paper surveys, theft of tablets, and surveyor error in the implementation of surveys. Second, additional missing data – beyond the 3,881 households – is question-specific, resulting from question-specific recording or implementation issues. Given the Congo's difficult operating environment, losing less than 10% of data would seem quite respectable. Unfortunately, we do not have detailed information for responses coded "Don't know", "Not applicable" or "Refuses to respond."

Finally, we assess whether the villages in our sample are different from those where we were unable to collect data. For the 304 not-visited villages, we were able to obtain GPS

information for 207 villages.¹ To check for systematic bias, we regress village attrition on our rainfall and conflict shock variables. The results suggest that the probability of village attrition is unrelated to rainfall or conflict shocks.² The apparent absence of attrition bias is not surprising as the major reason for data loss (Maniema province) was political. We note, however, that those villages visited and those not visited may be different on other dimensions.

¹ Note that because the villages were not visited we do not have a date stamp, which is necessary to create the rainfall and conflict shocks. In response, we imputed values as the mean date for the chiefdom, and where missing we imputed dates as the mean date of all visited villages.

 $^{^{2}}$ We control for fixed effects at the chiefdom level. Results: Beta (standard error) for rainfall shock: 0.006 (0.008), and for conflict shock: 0.011 (0.006).

Appendix D: Full Structural Model Definition

Below we present the structural model used in Stan to estimate equations (2) to (5), with random

effects at the chiefdom level.

```
model 1re <- "
// Pearson Correlation
data {
int<lower=0> n;
int<lower=0> k;
int<lower=0> d;
vector[2] x[n];
vector[n] rain;
vector[n] confl;
int chiefdom[n];
int idv[n];
}
parameters {
real<lower=0.1>
                       CES;
vector<lower=0.001>[2]
                         omega;
real<lower=-.999,upper=.999> r;
real a_g;
real b_g;
real g_g;
real a_c;
real b_c;
real g_c;
real <lower=0.001> omega_fe_g;
vector[d] fe q;
real <lower=0.001> omega_fe_c;
vector[d] fe_c;
}
transformed parameters {
cov_matrix[2] Omega;
// Reparameterization
Omega[1,1] = square(omega[1]);
Omega[1,2] = r * omega[1] * omega[2];
Omega[2,1] = r * omega[1] * omega[2];
Omega[2,2] = square(omega[2]);
}
model {
vector[2]
          s[n];
vector[n]
           v_g;
vector[n]
           v_c;
```

```
v_c = exp(a_c + b_c*rain + g_c*confl);
v_g = exp(a_g + b_g*rain + g_g*confl);
for (j in 1:n) {
  s[j,1] = (v_c[j]^(CES))/(v_c[j]^(CES-1) + v_g[j]^(CES-1)) +
  fe_c[chiefdom[j]] ;
  s[j,2] = (v_g[j]^(CES))/(v_c[j]^(CES-1) + v_g[j]^(CES-1)) +
  fe_g[chiefdom[j]] ;
  };
  // Chiefdom level
    fe_g ~ normal( 0, omega_fe_g);
    fe_c ~ normal(0, omega_fe_c);
  // Data
    x ~ multi_normal( s, Omega);
  }
```

Next, we present the structural model used in Stan to estimate equations (2) to (5), with random

effects at the chiefdom and the village level.

```
model_2re <- "
// Pearson Correlation
data {
int<lower=0> n;
int<lower=0> k;
int<lower=0> d;
vector[2] x[n];
vector[n] rain;
vector[n] confl;
int chiefdom[n];
int idv[n];
int idv_chef[k];
}
parameters {
real<lower=0.1>
                 CES;
vector<lower=0.001>[2]
                        omega;
real<lower=-.999,upper=.999> r;
real a_g;
real b_g;
real g_g;
real a_c;
real b_c;
```

```
real g_c;
real <lower=0.001> omega_fe_g;
real <lower=0.001> omega_re_g;
vector[d] fe q;
vector[k] re_g;
real <lower=0.001> omega_fe_c;
real <lower=0.001> omega_re_c;
vector[d] fe_c;
vector[k] re_c;
}
transformed parameters {
cov_matrix[2] Omega;
// Reparameterization
Omega[1,1] = square(omega[1]);
Omega[1,2] = r * omega[1] * omega[2];
Omega[2,1] = r * omega[1] * omega[2];
Omega[2,2] = square(omega[2]);
}
model {
vector[2] s[n];
vector[n] v_g;
vector[n] v_c;
v_c = \exp(a_c + b_c + a_i + g_c + c_i);
v_q = exp(a_q + b_q * rain + q_q * confl);
for (j in 1:n) {
s[j,1] = (v_c[j]^{(CES)})/(v_c[j]^{(CES-1)} + v_g[j]^{(CES-1)}) +
fe_c[chiefdom[j]] + re_c[idv[j]] ;
s[j,2] = (v_g[j]^(CES))/(v_c[j]^(CES-1) + v_g[j]^(CES-1)) +
fe_g[chiefdom[j]] + re_g[idv[j]] ;
};
// Model
 // IDV RE level
   re_c ~ normal( 0, omega_re_c);
   re q ~ normal(0, omega re q);
```

```
// Chiefdom level
fe_g ~ normal( 0, omega_fe_g);
fe_c ~ normal(0, omega_fe_c);
// Data
x ~ multi_normal( s, Omega);
}
```

Appendix E: Relationship Modern and Traditional Contracts. By Individual Indicator

Table A3 to **Table A14** show the correlation between the ties between citizens and the state, and between citizens and traditional authority. We thus reproduce outcomes in **Table 4** assessing the Desired role of chief as development broker for each individual indicator. In all regressions, we used fixed effects at the chiefdom level and standard errors are clustered at the village level. * p < 0.10, ** p < 0.05, *** p < 0.01 (two-tailed). Variable definitions are in Table A2.

First, we present the results for responsibilities of the state:

Table A3: Responsibilities of the State and Chief Beneficiary Choose

	Accept				Keep		
	elections	React to	React to	Avoid	people	Consult	Contribute
	results	complaints	suggestions	corruption	informed	population	resources
Beneficiary	-0.02*	-0.03*	-0.05***	-0.08***	-0.03*	-0.04**	0
Choice	(0.01)	(0.02)	(0.02)	(0.02)	(0.01)	(0.02)	(0.02)
Ν	3508	3508	3508	3508	3508	3508	3508
R2	0.05	0.06	0.08	0.05	0.05	0.04	0.05

Table A4. Responsibilities of the State and Chief Fund Allocation

	Accept				Keep		
	elections	React to	React to	Avoid	people	Consult	Contribute
	results	complaints	suggestions	corruption	informed	population	resources
Fund	-0.05***	-0.08***	-0.07***	-0.1***	-0.06***	-0.05***	0
Allocation	(0.01)	(0.02)	(0.02)	(0.02)	(0.01)	(0.02)	(0.02)
Ν	3508	3508	3508	3508	3508	3508	3508
R2	0.06	0.06	0.08	0.06	0.05	0.04	0.05

Table A5. Responsibilities of the State and Chief Project Supervision

	Accept				Keep		
	elections	React to	React to	Avoid	people	Consult	Contribute
	results	complaints	suggestions	corruption	informed	population	resources
Project	-0.04***	-0.05***	-0.07***	-0.08***	-0.07***	0	0
Supervision	(0.01)	(0.02)	(0.02)	(0.02)	(0.02)	(0.02)	(0.02)
Ν	3508	3508	3508	3508	3508	3508	3508
R2	0.05	0.06	0.08	0.05	0.05	0.04	0.05

Second, we present the results for responsibilities of citizens:

			Make	Attend	Obey the		Support
	Vote	Complain	suggestions	meetings	law	Pay tax	government
Beneficiary	-0.05***	-0.02	-0.04***	-0.04***	0	-0.01	-0.02
Choice	(0.02)	(0.02)	(0.01)	(0.01)	(0.02)	(0.02)	(0.01)
FE	Y	Y	Y	Y	Y	Y	Y
Ν	3507	3507	3507	3507	3507	3507	3507
R2	0.05	0.03	0.03	0.04	0.06	0.05	0.04

Table A6: Responsibilities of Citizens and Chief Beneficiary Choose

Table A7. Responsibilities of Citizens and Chief Fund Allocation

			Make	Attend	Obey the		Support
	Vote	Complain	suggestions	meetings	law	Pay tax	government
Fund	-0.07***	-0.06***	-0.05***	-0.05***	-0.02	-0.01	0
Allocation	(0.02)	(0.02)	(0.01)	(0.01)	(0.02)	(0.02)	(0.01)
Ν	3507	3507	3507	3507	3507	3507	3507
R2	0.05	0.03	0.03	0.04	0.06	0.05	0.04

Table A8. Responsibilities of Citizens and Chief Project Supervision

			Make	Attend	Obey the		Support
	Vote	Complain	suggestions	meetings	law	Pay tax	government
Project	-0.06***	-0.04***	-0.04***	-0.04***	-0.04**	-0.03**	0
Supervision	(0.02)	(0.02)	(0.01)	(0.01)	(0.02)	(0.02)	(0.01)
Ν	3507	3507	3507	3507	3508	3507	35
R2	0.05	0.03	0.03	0.04	0.06	0.05	0.04

Third, we present the results for valuation of the state:

Table A9: Valuation of the State and Chief Beneficiary Choose

	Providing	Providing
	education	health care
Beneficiary	-0.02*	-0.03**
Choice	(0.01)	(0.01)
Ν	3477	3465
R2	0.05	0.04

	Providing	Providing
	education	health care
Fund	-0.01	-0.01
Allocation	(0.01)	(0.01)
Ν	3477	3465
R2	0.05	0.04

Table A10. Valuation of the State and Chief Fund Allocation	Table A10	. Valuation of th	he State and C	Chief Fund Allocation
---	-----------	-------------------	----------------	------------------------------

Table A11	Valuation of the State and Chief Project Supervis	sion
	valuation of the State and Enter 1 roject Supervi	31011

	Providing	Providing
	education	health care
Project	-0.04***	-0.02**
Supervision	(0.01)	(0.01)
Ν	3477	3465
R2	0.05	0.04

Finally, we present the results for citizen activities:

Table A12:	Valuation	of the State and	Chief B	eneficiary	Choice
------------	-----------	------------------	---------	------------	--------

		Visit to
	Contact police	government agency
Beneficiary	0	-0.01
Choice	(0.01)	(0.01)
Ν	3495	3506
R2	0.05	0.04

Table A13. Valuation of the State and Chief Fund Allocation

		Visit to
	Contact police	government agency
Fund	-0.01	-0.01
Allocation	(0.01)	(0.01)
Ν	3495	3506
R2	0.05	0.04

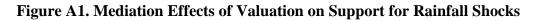
		Visit to
	Contact police	government agency
Project	0	-0.01
Supervision	(0.01)	(0.01)
Ν	3495	3506
R2	0.05	0.04

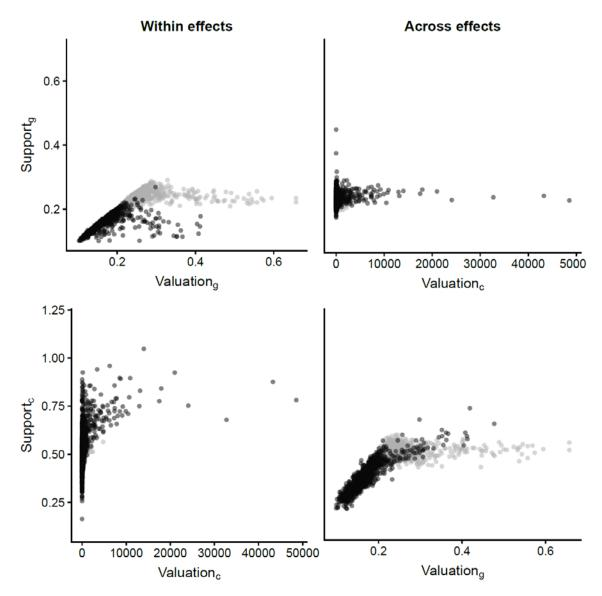
 Table A14. Valuation of the State and Chief Project Supervision

Appendix F: Graphical Representation of Channels for Rain Shocks

Figure A1 plots the values of valuation and support for traditional and modern authorities for rainfall shocks, where light and dark gray dots indicate small and large shocks respectively.

For example, the top left panel of **Figure A1** shows that a rainfall shock has a negative impact on the valuation of the government. That is, comparing the light and dark gray dots across the bottom axis, we find that, compared to large shocks, small shocks lead to high valuation of the government. Next, focusing on both axes, we find that higher valuations of the government leads to more support for the government. Combined, see **Table 6**, the within effect equals -0.08 with a credibility interval of (-0.15, -0.02).





Notes: Values based on small (large) shocks are light (dark) gray dots. Based on 1,000 simulations using equations (2) to (5).

Appendix G: Mediation Analysis Results for Conflict Shocks

Table A15 and Figure A2 produces the same results for conflict shocks.

	Within	Across
Support for the state	-0.027	0.003
	(-0.05, -0.005)	(-0.006, 0.018)
Support for the traditional authorities	0.07	-0.043
	(0.006, 0.127)	(-0.08, 0.004)

 Table A15. The Impact of Complementarity: Within and Across Effects

Note: Estimates of indirect effects from a change in conflict on support for the state and traditional authorities that operate via within or across authority mechanisms. Credibility intervals in parenthesis.

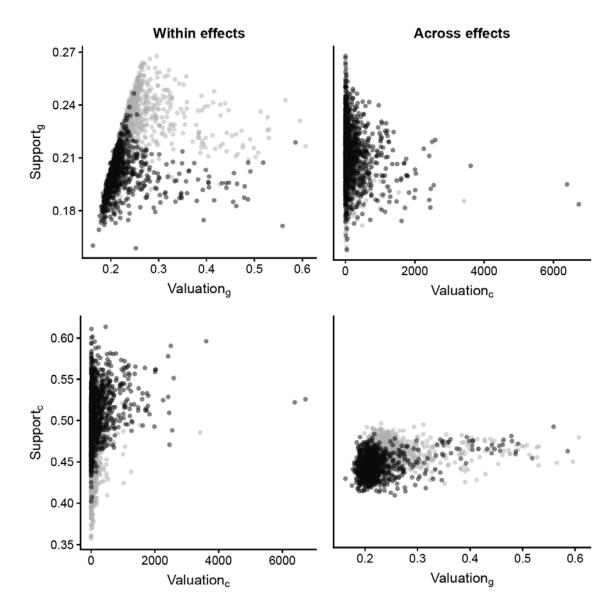


Figure A2. Mediation Effects of Valuation on Support for Conflict Shocks

Notes: Values based on small (large) shocks are light (dark) gray dots. Based on 1,000 simulations using equations (2) to (5).