

A Service of

ZBW

Leibniz-Informationszentrum Wirtschaft Leibniz Information Centre for Economics

Stojanovic, Igor; Andreu, Luisa; Curras-Perez, Rafael

Article

Effects of the intensity of use of social media on brand equity: An empirical study in a tourist destination

European Journal of Management and Business Economics (EJM&BE)

Provided in Cooperation with:

European Academy of Management and Business Economics (AEDEM), Vigo (Pontevedra)

Suggested Citation: Stojanovic, Igor; Andreu, Luisa; Curras-Perez, Rafael (2018) : Effects of the intensity of use of social media on brand equity: An empirical study in a tourist destination, European Journal of Management and Business Economics (EJM&BE), ISSN 2444-8451, Emerald, Bingley, Vol. 27, Iss. 1, pp. 83-100, https://doi.org/10.1108/EJMBE-11-2017-0049

This Version is available at: https://hdl.handle.net/10419/190552

Standard-Nutzungsbedingungen:

Die Dokumente auf EconStor dürfen zu eigenen wissenschaftlichen Zwecken und zum Privatgebrauch gespeichert und kopiert werden.

Sie dürfen die Dokumente nicht für öffentliche oder kommerzielle Zwecke vervielfältigen, öffentlich ausstellen, öffentlich zugänglich machen, vertreiben oder anderweitig nutzen.

Sofern die Verfasser die Dokumente unter Open-Content-Lizenzen (insbesondere CC-Lizenzen) zur Verfügung gestellt haben sollten, gelten abweichend von diesen Nutzungsbedingungen die in der dort genannten Lizenz gewährten Nutzungsrechte.



WWW.ECONSTOR.EU

https://creativecommons.org/licenses/by/4.0/

Terms of use:

Documents in EconStor may be saved and copied for your personal and scholarly purposes.

You are not to copy documents for public or commercial purposes, to exhibit the documents publicly, to make them publicly available on the internet, or to distribute or otherwise use the documents in public.

If the documents have been made available under an Open Content Licence (especially Creative Commons Licences), you may exercise further usage rights as specified in the indicated licence.



Effects of the intensity of use of social media on brand equity An empirical study in a tourist destination

Igor Stojanovic, Luisa Andreu and Rafael Curras-Perez Faculty of Economics, University of Valencia, Valencia, Spain

Abstract

Purpose – The purpose of this paper is to provide a comprehensive research of the effects of the intensity of use of social media on destination brand equity. The authors use the schema theory and a multidimensional approach of brand equity to analyse how social media communication affects brand awareness, brand image, customer value, brand quality and loyalty.

Design/methodology/approach – The authors carried out a quantitative study through a personal survey with structured questionnaire. The study population were international tourists, over 18 years of age, who were visiting the city of Valencia, Spain. Respondents were asked to take the questionnaire upon arrival in Valencia, that is, before they had any direct experience of the tourist destination and when their knowledge of the city came only from the sources of social media information they have used. The final sample size was 249 interviewees.

Findings – Findings confirm a positive effect of the intensity of social media use on brand awareness. Results also suggest that brand awareness influences other dimensions of brand equity and highlight the influence of the destination affective image on the intention to make WOM communication.

Originality/value – Its originality lies in a unique approach for data collecting and using the schema theory of cognitive psychology to understand the phenomenon of social media influence on tourist perception of destination brands. The findings contribute to the development of better social media marketing in order to manage destination brands online.

Keywords Social media, Brand equity, WOM, eWOM, Tourism destination image **Paper type** Research paper

1. Introduction

In the last two decades, social media have provoked a revolution in marketing communication, offering new possibilities for interaction between user and brand. This interaction has great relevance for brands because social network users rely on the advice they receive from other users (Schmitt *et al.*, 2011), and this communication influences the decision-making process (Hinz *et al.*, 2011).

Organisations are aware of the need to understand the effects of social media on brand perception (Kumar *et al.*, 2016). While social media researchers have focussed primarily on analysing particular social networks in isolation, such as Twitter (Hennig-Thurau *et al.*, 2015), Facebook (De Vries *et al.*, 2012; Schivinski and Dabrowski, 2015; Kumar *et al.*, 2016) and online surveys of web pages (Tirunillai and Tellis, 2012), there are few studies that incorporate different types of social networks for comparative purposes, with exceptions (Smith *et al.*, 2012; Schweidel and Moe, 2014).

Without doubt, previous studies have contributed to a deeper understanding of communication in social media (Smith *et al.*, 2012; Schweidel and Moe, 2014;

European Journal of Management and Business Economics Vol. 27 No. 1, 2018 pp. 83-100 Emerald Publishing Limited 2444.8451 DOI 10.1108/EIMEE.1.2012.0049

This work was supported by the Ministry of Economy (Spain) under the project ECO2014-53837R. DOI 10.1108/EJMBE-11-2017-004

Empirical study in a tourist destination

83

Received 15 December 2016 Revised 11 January 2017 8 July 2017 Accepted 26 July 2017



[©] Igor Stojanovic, Luisa Andreu and Rafael Curras-Perez. Published in the *European Journal of Management and Business Economics*. Published by Emerald Publishing Limited. This article is published under the Creative Commons Attribution (CC BY 4.0) licence. Anyone may reproduce, distribute, translate and create derivative works of this article (for both commercial and non-commercial purposes), subject to full attribution to the original publication and authors. The full terms of this licence may be seen at http://creativecommons.org/licences/by/4.0/legalcode

Swaminathan, 2016), but few studies analyse the interaction of consumers with brands on different social media (Anderl *et al.*, 2015). Given the large scale of use of social media, there is a lack of research analysing the influence of multiple social media on brand equity (Schivinski and Dabrowski, 2015; Keller, 2016; Gürhan-Canli *et al.*, 2016).

Taking into account the need for further research into brand equity in the digital age, and due to the lack of theoretical knowledge and empirical research on the role of social media in the formation of destination brands (Halkias, 2015; Llodrà-Riera *et al.*, 2015; MSI, 2016), the present study focusses on the analysis of the effect of the intensity of use of different social media channels on destination brand equity (Llodrà-Riera *et al.*, 2015; MSI, 2016).

The structure of this paper is as follows: first, there is a literature review of the conceptualization of brand equity and its dimensions, and the influence of social media on the dimensions of brand equity and intention to recommend the brand by word of mouth communication. Next, the methodology of the research is described and the analysis and discussion of the results is given. Finally, the main conclusions of the study are described, highlighting the managerial implications, the main limitations of the study and possible future research lines.

2. Literature review

2.1 Brand equity in tourist destinations: definition and dimensions

In the marketing literature, brand equity is a fundamental, basic concept in brand management (Aaker, 1996; Keller, 1993, 2003; Gómez and Molina, 2013). From a marketing perspective, following Aaker (1991, 1996) and Keller (1993), brand equity is described as the value of the brand in the consumers' minds and, in particular, is defined as the differential effect exerted by brand awareness on the response of the consumer towards the brand (Keller, 1993, 2016), or as the perceived utility and overall superiority of a product because of its brand name, in comparison with other brands (Lassar *et al.*, 1995).

Since its appearance in the 1990s (Aaker, 1991; Keller, 1993), the concept of brand equity has become a prominent topic in tourism marketing literature (Echtner and Ritchie, 1991; Horng *et al.*, 2012). The first studies on brand equity in tourism were applied to hotels (Cobb-Walgren *et al.*, 1995), restaurants (Kim and Kim, 2005) and airlines (Chen and Tseng, 2010). Destination brand equity was introduced in the study of Konecnik and Gartner (2007), based on the works of Aaker (1991, 1996) and Keller (1993, 2003), and in this study brand is analysed from the consumer perspective as a multidimensional concept consisting of brand awareness, image, quality, perceived value and loyalty.

With regard to the relationships between the dimensions of brand equity, a review of the literature identifies three types of studies: research on the dimensions of brand equity as a higher-order construct (Konecnik and Gartner, 2007; Kladou and Kehagias, 2014); works identifying the external variables (antecedents/consequences) of brand equity (Bigné *et al.*, 2013) and works that focus on the hierarchical relationships between the dimensions of brand equity (Boo *et al.*, 2009; Pike *et al.*, 2010; Bianchi *et al.*, 2014). In this present investigation, we focus on the latter two, thus analysing both the hierarchical relationships between the dimensions of brand equity.

2.2 Social media, schema theory and brand equity

In order to analyse the relationship between the intensity of social media and brand equity, the present work starts from the schema theory model derived from cognitive psychology (Fiske, 1982; Mandler, 1982; Eysenck and Wilson, 1984), which forms the basis of various studies on information processing and the effect of advertising (MacInnis and Jaworski, 1989; Lane and Fastoso, 2016), and, more recently, the relationship between social media and brand equity (Bruhn *et al.*, 2012; Schivinski and Dabrowski, 2015, 2016).

EIMBE

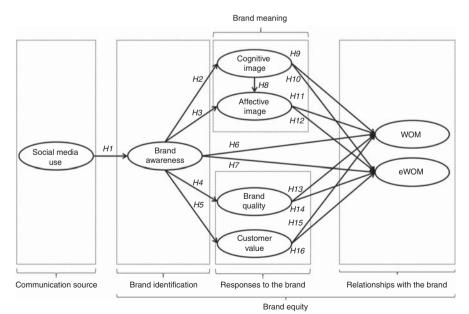
27.1

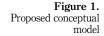
According to the above-mentioned theory, consumers associate communication stimuli with their prior knowledge, which is organised into schemes (Puligadda *et al.*, 2012; Lane and Fastoso, 2016). Therefore, new information is not stored in a random fashion, rather it is sorted into categories that are associated with a concept in the consumer's mind (Halkias, 2015). For example, in the context of a destination as a brand, if information received is congruent with the consumer's knowledge about the destination, the information is assimilated into the existing scheme, but if the new information is inconsistent with his knowledge, the structure of the scheme changes to absorb the new data (Gürhan-Canli and Maheswaran, 1998; Lane and Fastoso, 2016).

The change in the scheme affects the upper node that, according to Keller (1993, 2001, 2016), represents the brand image. According to Bransford and Johnson (1972), Anderson *et al.* (1977) and Eysenck (2013), the process of assimilating the new information into the mind of the consumer happens so subtly that they are often unaware of changes in their mental structures. However, previous research confirms that these changes may affect consumer decision making (Puligadda *et al.*, 2012; Halkias, 2015) and their perception of brand equity (Bruhn *et al.*, 2012).

Following this line of research, the present paper argues that the intensity of use of social media influences the dimensions of brand equity. Second, we develop the conceptual model, shown in Figure 1. In this model, the intensity of the use of social media is a determinant of brand equity. Specifically, the relationships between the following constructs are analysed:

- (1) analysis of the influence of the intensity of use of social media on brand awareness;
- (2) analysis of the effects of brand awareness on image, quality, customer value and intention to make WOM communication;
- (3) analysis of the relationship between the components of the image, cognitive and affective; and
- (4) analysis of the effects of the dimensions of brand equity (image, quality and value) on the intention to make WOM communication.





2.3 Conceptual model and hypotheses

2.3.1 Effects of social media intensity on brand awareness. Previous studies empirically evidence that marketing communications can reinforce brand awareness (Aaker, 1991; Yoo *et al.*, 2000). Also, more recent studies indicate that communication on social media can have the same effect, based on schema theory (Bruhn *et al.*, 2012; Schivinski and Dabrowski, 2015). Social networking users are daily increasingly exposed to content on tourist destinations that they share with their friends (photos, videos, blogs, comments, etc.), which has a significant impact on brand awareness (Hutter *et al.*, 2013; Halkias, 2015).

Although the content generated by the company is always positive, compared to user generated content, which may be positive and/or negative, some authors argue that both types of content increase brand awareness and help the consumer in his purchase decision (Bruhn *et al.*, 2012; Hutter *et al.*, 2013; Kumar *et al.*, 2016). Therefore, it is considered that the intensity of interaction with the brand on social media can positively influence brand awareness of the destination at the moment of making the travel decision, proposing the following hypothesis:

H1. The intensity of social media use positively influences brand awareness.

2.3.2 Effects of brand awareness on image, quality, customer value and the intention to make WOM and eWOM. Along with brand awareness, as discussed above, brand equity comprises other dimensions such as image, quality, perceived value and loyalty (Keller, 2001). This section analyses the effect of awareness on these dimensions.

According to Keller (1993), brand awareness is necessary for the formation of image. A brand well established in the memory helps the consumer to form associations about the brand. First, the consumer recognises that a tourist destination exists and, later, a scheme or association is created in his memory that represents the image of the destination. Various studies support this analysis in the context of social networks (Llodrà-Riera *et al.*, 2015), because the content generated or shared by the other users represents the stimulus that influences the formation of the image of the destination (Keller, 1993). This process can occur in a conscious or unconscious way. In fact, Bruhn *et al.* (2012) find that content shared on social media influences brand awareness and, in turn, this influences brand image.

Based on previous research, image has two dimensions: cognitive and affective (Hyun and O'Keefe, 2012). The affective image is related to the emotional responses that the destination evokes. The cognitive image, on the other hand, can be defined as the perception of the functional and psychological attributes of the destination. The functional component is based on tangible attributes, such as tourist attractions. The psychological refers to abstract attributes such as the client's perception of quality and customer value (Bigné *et al.*, 2009).

Specifically, in the context of tourism there is a positive relationship between consumer generated content and brand image. Barreda (2014) empirically confirms the relationship between social media interaction on travel and brand awareness, and notes that awareness positively influences image. Consequently, based on the previously mentioned studies about the influence of brand awareness on image, and considering the two-dimensional nature of brand image of tourist destinations, the following hypotheses are proposed:

H2. Brand awareness on social media positively influences cognitive image.

H3. Brand awareness on social media positively influences affective image.

Previous research confirms that brand awareness influences brand quality (Keller and Lehmann, 2003; Pike *et al.*, 2010). Similarly, in the context of social media marketing, Schivinski and Dabrowski (2015) investigated the impact that communication on Facebook has on brand equity. The study analysed 60 different brands in three industries

EIMBE

27.1

(non-alcoholic beverages, fashion and mobile telephones) and empirically verified the positive influence of brand awareness on brand quality. Therefore, the following hypothesis is proposed in the field of tourist destinations:

H4. Brand awareness on social media has a positive influence on the brand quality of the destination.

Some authors empirically conclude that there is a positive relationship between brand awareness and perceived value (Webster, 2000; Oh, 2000: Kwun and Oh, 2004). Extending these results to the context of tourist destinations and the influence of social media on value formation (Schau *et al.*, 2009; Tasci, 2016), the following hypothesis is proposed:

H5. Brand awareness on social media positively influences customer value.

Works on destination brand equity have investigated the relationship between brand awareness and the intention to recommend (conceived as a component of attitudinal loyalty) (Pike *et al.*, 2010; Bianchi and Pike, 2011; Bianchi *et al.*, 2014; Yang *et al.*, 2015); however, the relationship between these two concepts in the social media environment has not been tested. Taking a similar approach to the studies previously discussed about brand awareness and WOM in the offline context, the influence of brand awareness on eWOM is posited. Therefore, the following hypotheses are made:

- *H6.* Brand awareness on social media has a positive influence on the intention to develop WOM.
- *H7.* Brand awareness on social media has a positive influence on the intention to develop eWOM.

2.3.3 Dual image of the destination. As indicated above, the present work analyses image through its two dimensions: cognitive and affective. In previous studies (Baloglu and McCleary, 1999; Hyun and O'Keefe, 2012), it was shown empirically that cognitive image positively influences affective image. In the field of tourist destinations, the following hypothesis is proposed:

H8. Cognitive image positively influences the affective image of the destination.

2.3.4 Effects of image, quality and customer value on the intention to develop word of mouth communication. In the review of the literature on brand equity of tourist destinations, several studies have found evidence of a positive relationship between affective brand image and intention to recommend (Pike *et al.*, 2010; Bianchi and Pike, 2011; Bianchi *et al.*, 2014; Yang *et al.*, 2015). Similarly, with respect to cognitive image, the study by Im *et al.* (2012) confirms that cognitive image influences the intention to recommend the destination. Consequently, it is proposed that, the greater are the values of the two components of the destination image, the greater will be the positive intention to recommend the destination, in traditional and digital ways (WOM and eWOM); thus, the following hypotheses are proposed:

H9. Cognitive image positively influences the intention to develop WOM.

H10. Cognitive image positively influences intention to develop eWOM.

H11. Affective image positively influences the intention to develop WOM.

H12. Affective image positively influences the intention to develop eWOM.

In previous studies of brand equity in tourist destinations, it was evident that the perception of destination brand quality influences attitudinal loyalty (Pike *et al.*, 2010; Bianchi and Pike, 2011; Bianchi *et al.*, 2014). Considering that use of social media will contribute to consumers' higher valuation of quality attributes, it is expected that the

EIMBE higher the level of perceived brand quality of the destination, the greater will be attitudinal lovalty; in this case, in the intention to recommend the tourist destination. Therefore, the following hypotheses are proposed:

H13. Destination brand quality positively influences the intention to develop WOM.

H14. Destination brand quality positively influences the intention to develop eWOM.

Previous studies have shown the positive relationship between perceived value and attitudinal loyalty (Cretu and Brodie, 2007), and between perceived value and WOM (Oh. 1999: Olaru et al., 2008).

Extending the precedent to the field of tourist destinations, it is expected that perceived customer value will have a positive influence on intention to recommend the destination; therefore, the following hypotheses are made:

H15. Customer value positively influences intention to develop WOM.

H16. Customer value positively influences intention to develop eWOM.

3. Research methodology

3.1 Study design

To test the proposed model, a quantitative study was carried out with international visitors to the tourist destination of Valencia, Spain. The choice of this destination is justified by its leading position in the Valencian Community in the use of social media as a communication tool (Invat.tur, 2015). As detailed in Table AI, Valencia has more than 160,000 followers on various social media. By way of illustration, #visitvalence has been used more than 20,000 times and #vlc more than 200,000. These hashtags represent filters that help users to research information about a destination, and are used by both brand managers and other Instagram users. These figures suggest that online communication has a great impact on potential tourists. Also, it should be noted that the use of digital media for contracting services is significant. As a specific example, 77 per cent of visitors to the city use the internet to hire transport and/or accommodation (Turismo Valencia, 2016).

3.2 Measurement scales

The intensity of social media use as a general source of information has been measured by adapting the scale of Llodrà-Riera *et al.* (2015) with three items, based on the intensity of interaction with the brand (how much content about the tourist destination did you see on social media?), applying a semantic differential scale of seven points (1 - I) have not seen anything, 7 - I have seen a lot of content); the utility of the information found for the selection of the destination, applying a scale of seven points (1 - has not helped at all, 7 - hashelped me a lot) and the utility of the information found for the organisation of the trip (the content seen in social media has helped in the choice of destination), applying a scale of seven points (1 - has not helped at all, 7 - has helped me a lot).

In order to measure the constructs of the proposed model, measurement scales have been used for the dimensions of brand equity: awareness of the destination brand, cognitive image, affective image, brand quality and the intention to recommend using WOM and eWOM. A seven-point Likert scale has been applied, 1 -totally disagree to 7 -fully agree. Table I shows the scale items.

It should be noted that the scale for the cognitive image of a tourism destination was adapted from the work of Echtner and Ritchie (1993), and it is a second-order construct that relates formatively to its dimensions (Laroche et al., 2005; Gómez et al., 2013). The attributes

27.1

Intensity of use of social media I saw content about Valencia on the Internet The content that I saw on the internet helped me at the moment I chose to go to Valencia The content helped me plan/organise my activities in Valencia	Llodrà-Riera <i>et al.</i> 2015	Empirical study in a tourist destination
Destination brand awareness Valencia has a good name and reputation	Boo <i>et al.</i> (2009)	89
Valencia is a famous city The characteristics of Valencia come quickly to mind I saw a lot of publicity about Valencia	Konecnik and Gartner (2007)	
Cognitive image of the destination brand Cultural image	Estars and Ditabia (1002)	
Valencia is a cultural and historic city The old city of Valencia is very attractive Valencia has a variety of interesting museums Valencia offers many attractive tourist attractions	Echtner and Ritchie (1993)	
Nature Valencia has attractive beaches It has very beautiful parks and nature zones The environment of Valencia (villages and nature) is very pretty	Konecnik and Gartner (2007)	
Attractions and Leisure Valencia has very vibrant nightlife Valencia is a city that offers many interesting events (fairs, festivals etc.) It has a lot of shopping facilities (shops, shopping centres) The local gastronomy is very rich and varied	Echtner and Ritchie (1993)	
Mediterranean city Valencia has a nice climate Valencia is a Mediterranean city	Echtner and Ritchie (1993)	
Affective image of Valencia Boring – Fun Unpleasant – pleasant Stressful – relaxing Depressing – exciting	Russel and Pratt (1980)	
<i>Quality of the destination brand</i> Valencia has a very good tourism offer	Boo et al. (2009)	
Valencia offers a range of lodgings Valencia has good quality local infrastructure and transport I believe that Valencia is a city where I will feel safe	Konecnik and Gartner (2007)	
I have high expectations about Valencia	Boo <i>et al.</i> (2009)	
<i>Customer value</i> Valencia has reasonably priced hotels and restaurants I believe that I am going to get much better value for money in Valencia in comparison to other destinations The cost of visiting Valencia is reasonable considering the benefits I will derive	Boo <i>et al.</i> (2009)	
Intention to recommend using traditional word of mouth communication (WC I am going to speak positively about Valencia as a tourist destination If I was asked I would recommend Valencia as a tourist destination I would recommend Valencia to my friends and family) <i>M</i>)	
Intention to recommend using electronic word of mouth communication (eWO I am going to share the details of my trip on the social media I use I am going to recommend Valencia as a tourist destination on social media I would recommend Valencia as a tourist attraction to my friends and family on social media	Kim and Ko (2012)	Table I. Measurement scales used in the empirical study

EJMBE of the image are measured by 13 items grouped around cultural aspects, nature, fun/leisure, climate and Mediterranean identity; these dimensions are related in a reflective way with their indicators.

3.3 Data collection and profile of respondents

In order to address the objectives of the research and to verify the hypotheses, a quantitative study was developed through a personal survey and a structured questionnaire. The study population were international tourists over 18 years of age who were visiting the city of Valencia. Fieldwork took place during the months of June, July, and August 2016. Respondents were asked to take the questionnaire upon arrival in Valencia, that is, before they had any direct experience of the tourist destination and when their knowledge of the city came only from the sources of social media information they have used.

For data collection, convenience sampling was used at two youth hostels in the city centre, Purple Nest and Red Nest. This decision to use this sample was motivated by the fact that the young are most active in the use of social media as a source of tourism information (Trekksoft, 2017; Nusair *et al.*, 2013). However, this biases the sociodemographic profile of the sample that, as is shown in Table II, is thus characterised by its youth: 87.5 per cent of respondents are between 18 and 35 years old. This age distribution significantly affects the subsequent interpretation of the results, and above all complicates their generalisation. The final sample size was 249 interviewees.

3.4 Psychometric properties of the measurement model

The relationships proposed in the theoretical model were estimated using partial least squares (PLS). The decision to use PLS for the verification of the theoretical model was fundamentally due to the fact that it is an algorithm that allows the measurement of models with formative constructs, without the need for additional global indicators to identify the model. In this work, cognitive image has been incorporated as a second-order construct that relates formatively to

Characteristics of the interviewees	Categories	Percentages	
Sex	Male	42.2	
	Female	57.8	
Age	18-24	54.2	
	25-34	33.3	
	35-54	6.4	
	< 18	5.2	
	> 65	0.8	
Group composition	Solo	41.8	
	Friends	40.2	
	Couple	12.0	
	Family	6.0	
Length of stay	1-3 days	41.8	
	4-7 days	26.1	
	1-2 weeks	7.6	
	3-4 weeks	5.2	
	>4 weeks	19.0	
Place of origin	Europe	61.8	
	Australia	15.3	
	S. America	10.8	
	N. America	10.4	
	Asia	1.6	

90

Table II. Profile of the interviewees its dimensions (cultural, nature, leisure and Mediterranean image); these dimensions are related in a reflective way with their indicators. This molar theoretical model structure was measured through the "build-up approach" procedure (Hair *et al.*, 2014). The software used for the estimation of the parameters was the SmartPLS 3.0 (Ringle *et al.*, 2005), using a bootstrapping of 500 samples to calculate the significance of the parameters.

Before testing the structural relations of the theoretical model, it was verified that the measurement model would enjoy the proper conditions of reliability, convergent validity and discriminant validity. The three indicators used for the validation of the reliability of the measurement instrument were the Cronbach α coefficient (Cronbach, 1951; critical acceptance value = 0.7), the composite reliability index (Fornell and Larcker, 1981; critical acceptance = 0.7) and the extracted variance index (Fornell and Larcker, 1981; critical acceptance value = 0.5).

These three reliability indicators exceed the corresponding critical values for each of the factors (except for Cronbach's α for the nature dimension of the cognitive image, which has a value slightly below 0.7). As evidence of convergent validity, the results provided by SmartPLS indicate that all loads of the items on their predicted factor are significant (p < 0.01), these standardized loads being greater than 0.7 (Carmines and Zeller, 1979). The average of these is higher than 0.7 (Hair *et al.*, 2012) and the analysis of the cross loads did not establish higher loads on the indicators over other latent variables distinct from those predicted. Also, in Table III it can be observed that all loads of the dimensions of cognitive image on the second-order formative factor are significant (Chin, 1998).

As evidence of discriminant validity, it was found that the correlations between constructs were not higher than the square root of the variance extracted between each pair of factors, as seen in Table IV.

4. Results and discussion

Table V shows the values of the standardized coefficients of the structural relationships, and the respective levels of significance of their associated *t* statistic. It should be noted that of the 16 hypotheses, 13 could not be rejected.

First, the effect of social media intensity on brand awareness turned out to be significant, and we could not reject *H1*. This finding is in line with the results of previous studies (Bruhn *et al.*, 2012; Hutter *et al.*, 2013; Schivinski and Dabrowski, 2015; Barreda *et al.*, 2015).

Second, the results of the present study confirm the influence of brand awareness and cognitive image (*H2*). This finding contributes to Keller's (2001) theory of brand equity that the information that a user receives through social networks causes changes in the scheme (attributes of the image), and confirms the empirical evidence found in previous studies (Schuiling and Kapferer, 2004; Barreda, 2014).

As for the influence of brand awareness on affective image, a positive effect (H3) is confirmed, as well as a positive relation between the cognitive and affective dimensions of the image (H8), which allows us to conclude that between brand awareness and the rational and emotional components of the brand image there is a direct relationship in the form of a triangle where cognition is a precedent of affect.

Fourth, brand awareness influences brand quality (H4). This relationship has been confirmed in previous works by Keller and Lehmann (2003), Pike *et al.* (2010), and in Schivinski and Dabrowski (2015) in the context of social media. In an analogous way, H5 is confirmed in that awareness influences customer value. This relationship follows the same line as Dodds *et al.* (1991), in the sense that the information that the consumer stores influences his perception of value, and of Webster (2000), Oh (2000) and Kwun and Oh (2004), who confirmed the same relationship in their studies.

For its part, the hypothesis that awareness influences the intention to make WOM communication (H6) has not been confirmed, although in previous studies by Hutter *et al.* (2013)

EIMBE

	Cronbach	ability	
Factor (4 Destation) 1 - 1			
Factor Item (t Bootstrap) loads	α	CR	AVE
Intensity of use of social media (RRSS) RRSS1 0.916 (70.319) 0.910	0.874	0.921	0.795
RRSS2 0.891 (44.655)			
92 RRSS3 0.868 (32.573)			
Brand awareness(AWA) AWA1 0.761 (18.821) 0.747	0.737	0.833	0.555
AWA2 0.774 (21.483)			
AWA3 0.725 (13.907) AWA4 0.718 (12.964)			
	0.759	0.045	0.578
Cognitive image 0.780 (17.584) Cultural (CUL) CUL1 0.767 (13.525) 0.757 (2° order, CUL2 0.795 (23.170)	0.759	0.845	0.578
formative) CUL3 0.662 (17.064)			
CUL3 = 0.002 (17.004) CUL4 = 0.807 (23.354)			
0.807 (13.109) Nature (NAT) NAT1 $0.613 (9.924) 0.746$	0.612	0 794	0.566
NAT2 0.797 (22.323)	0.012	0.104	0.000
NAT3 0.829 (28.153)			
0.831 (14.638) Leisure (LEI) LEI1 0.737 (25.673) 0.788	0.800	0.868	0.623
LEI2 0.753 (39.075)			
LEI3 0.826 (23.246)			
LEI4 0.838 (21.711)			
0.658 (10.393) Mediteranian MED1 0.868 (34.435) 0.878	0.705	0.871	0.772
(MED) MED2 0.889 (53.403)			
Affective image (IMA) IMA1 0.840 (31.429) 0.858	0.757	0.836	0.570
IMA2 0.494 (5.775)			
IMA3 0.856 (29.025)			
IMA4 0.772 (15.188)			
Brand quality (QUA) QUA1 0.804 (27.060) 0.800	0.788	0.854	0.539
QUA2 0.702 (14.973)			
QUA3 0.740 (18.858)			
QUA4 0.676 (13.307)			
QUA5 0.744 (18.658) Customer value (VAL) VAL1 0.825 (24.794) 0.814	0.005	0.005	0.710
Customer value (VAL) VAL1 0.825 (24.794) 0.814 VAL2 0.879 (44.815)	0.805	0.660	0.719
VAL2 0.879 (44.813) VAL3 0.839 (25.628)			
Traditional Word of mouth (WOM) WOM1 0.944 (87.730) 0.918	0.911	0.044	0.850
WOM1 0.944 (07.730) 0.910 WOM2 0.947 (89.119)	0.311	0.944	0.000
WOM3 0 873 (22 143)			
Lable III. Electronic Word of mouth (EWON) EWOM1 0.754 (12.069) 0.847	0.757	0.843	0.643
EWOM2 0.911 (19.645)	0.101	0.010	0.010
convergent validity EWON2 0.011 (18.043) of the measuring EWOM3 0.838 (28.182)			
instrument Notes: CR, composite reliability; AVE, average variant extracted			

and Barreda et al. (2015) it was proven. However, H7 which states that brand awareness influences the intention to make eWOM, is confirmed. Although a direct link between brand awareness and WOM has not been found, it is found that awareness influences other dimensions of brand equity (affective image, cognitive image, brand quality, customer value) that have a positive relationship with WOM. Therefore, it can be concluded that there is an indirect relationship between brand awareness and WOM.

On the other hand, a significant relationship is not found between cognitive image and the intention to make WOM and eWOM communications (H9; H10), but a positive effect is observed between affective image and WOM and eWOM (H11; H12). The results allow us to conclude that a favourable cognitive image does not result in the recommendation of a

	RRSS	AWA	IMA	QUA	VAL	WOM	EWOM	CUL	NAT	LEI	MED	Empirical study in a
RRSS	0.892											tourist
AWA	0.342	0.744										
IMA	0.209	0.305	0.755									destination
QUA	0.187	0.474	0.434	0.734								
VAL	0.145	0.276	0.353	0.562	0.848							
WOM	0.209	0.344	0.476	0.533	0.442	0.922						93
EWOM	0.282	0.364	0.410	0.475	0.406	0.634	0.803					
CUL	0.236	0.383	0.322	0.594	0.425	0.442	0.351	0.760				
NAT	0.140	0.263	0.243	0.563	0.365	0.410	0.335	0.560	0.752			
LEI	0.183	0.352	0.288	0.593	0.457	0.313	0.300	0.570	0.548	0.798		Table IV.
MED	0.181	0.359	0.328	0.491	0.416	0.356	0.243	0.398	0.389	0.486	0.772	Discriminant validity
Notes: T under she	1			shown o	n the dia	gonal in i	talics; the c	orrelation	ns betwee	en the cor	nstructs	of the measuring instrument

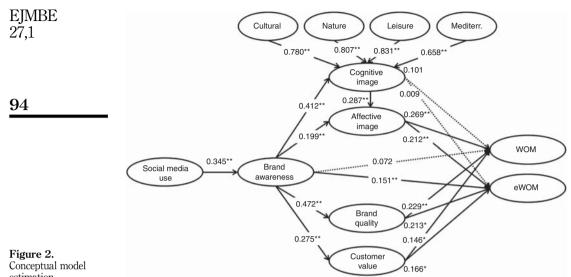
Hypothesis	Structural relation	β	t Bootstrap	Contrast
H1	Intensity of use of social media \rightarrow Awareness	0.345	6.570**	Not rejected
H2	Awareness \rightarrow Cognitive image	0.412	6.625**	Not rejected
H3	Awareness \rightarrow Affective image	0.199	2.911**	Not rejected
H4	Awareness \rightarrow Brand quality	0.472	8.042**	Not rejected
H5	Awareness \rightarrow Customer value	0.275	3.824**	Not rejected
H6	Awareness \rightarrow WOM	0.072	1.123	Rejected
H7	Awareness \rightarrow eWOM	0.151	2.585**	Not rejected
H8	Cognitive image \rightarrow Affective image	0.255	3.212**	Not rejected
H9	Cognitive image \rightarrow WOM	0.101	1.383	Rejected
H10	Cognitive image \rightarrow eWOM	0.009	0.112	Rejected
H11	Affective image \rightarrow WOM	0.269	4.652**	Not rejected
H12	Affective image \rightarrow eWOM	0.212	2.695**	Not rejected
H13	Brand quality \rightarrow WOM	0.229	2.684**	Not rejected
H14	Brand quality \rightarrow eWOM	0.213	2.545*	Not rejected
H15	Customer value \rightarrow WOM	0.146	2.303*	Not rejected
H16	Customer value \rightarrow eWOM	0.166	2.462*	Not rejected
	$R = 0.142; R^2$ (awareness) = 0.12; R^2 (brand qu			

Notes: SKMR = 0.142; R^{-1} (awareness) = 0.12; R^{-1} (orand quality) = 0.2; R^{-1} (affective image) = 0.13; R^{2} (cognitive image) = 0.17; R^{2} (customer value) = 0.07; R^{2} (WOM) = 0.39; R^{2} (eWOM) = 0.32; Q^{2} (awareness) = 0.07; Q^{2} (brand quality) = 0.11; Q^{2} (Affective image) = 0.07; Q^{2} (cognitive image) = 0.10; Q^{2} (customer value) = 0.05; Q^{2} (WOM) = 0.32; Q^{2} (eWOM) = 0.15. *p < 0.1; **p < 0.01

Table V. Contrast of the hypotheses

brand if it does not provoke emotion. Thus, the affective image that derives from the cognitive component becomes the main driver of consumer behaviour.

Finally, the relationships between destination brand quality and WOM (H13) and the destination brand quality and eWOM (H14) have been confirmed. This relationship was empirically demonstrated in previous studies of brand equity (Pike *et al.*, 2010; Bianchi and Pike, 2011; Bianchi *et al.*, 2014), although it had not been previously investigated in the context of *social media* and eWOM. Finally, H15 and H16 regarding the influence of perceived value on WOM and eWOM communication are confirmed and, in this sense, evidence is provided along the same lines as Bianchi and Pike (2011) and Bianchi *et al.* (2014), who verified the relationship between value and attitudinal loyalty. Figure 2 graphically illustrates the results of the model measurement.



estimation

Notes: SRMR=0.142. *p<0.1; **p<0.01

5. Conclusions and practical implications

The present research analyses the effect of the intensity of use of different social media on destination brand equity; specifically, in the dimensions of brand awareness, image, quality, value and the intention to make WOM and eWOM communication. The results show that intensity of social media use significantly influences brand awareness. In turn, awareness has a positive relationship with cognitive and affective image of the brand, brand quality. customer value and the intention to make eWOM. As for the relationship between the two dimensions of the image, the results show that the affective image derives from the cognitive image.

The analysis of the relationship between brand awareness and the image components shows that the information that tourists find on social networks changes the cognitive image of the destination brand, but does not lead to a recommendation to visit the destination. The tourist recommends the tourist destination only if the information received provokes a positive emotion. Consequently, the affective image becomes the most important driver of prediction of consumer behaviour.

In addition, the positive relationship between brand awareness and destination quality and customer value has been confirmed. Tourists who obtain information about the tourist destination on social media have increased brand awareness and, at the same time, use quality and value as filters for the functional evaluation of the destination. A positive comparison will affect the behaviour of the tourist through his intention to recommend the destination both offline and online. Therefore, we observe an indirect relationship between the use of social media, awareness, quality, value and the intention to make WOM and eWOM communication.

Finally, it should be noted that these results constitute a contribution to the study of the effect of the use of social media on brand equity that has not previously been empirically studied in the context of tourist destinations. The verification of the hypotheses that make up the proposed model allows a better understanding of the dynamics of the relationship between social media as a source of information and its effects on the dimensions of brand equity, including the recommendation to visit the destination.

5.1 Practical implications

The results show the close relationship between the use of social networks and brand equity. If a destination is well positioned on social media it will generate greater brand awareness, which carries a significant impact on the image of the destination. In other words, the adoption of communication on social networks represents an opportunity to generate competitive advantages for the destination (Xiang *et al.*, 2015) and to improve the performance of the brand. Faced with these results two questions arise: how do social networks influence the performance of the brand? And how to develop an online strategy to manage the tourism brand?

In the first place, social media communication helps tourists to identify and know the destination much better. Consequently, destination managers committed to communicate on social networks can improve their positioning against competing destinations. To raise brand awareness, it is advisable to communicate the values of the brand's identity, through the symbology of the brand, thus generating a more attractive brand personality for tourists who are increasingly exposed to different social media content.

Second, the relationship between the cognitive and affective components of the image suggests that it is not enough only to offer content on your destination brand on social media (e.g. tourist attractions and promotions); it is necessary to promote the values of the destination that provoke a positive emotional response. Brand managers must analyse the unique personality of the brand and adopt these values in their online strategy. One of the strategies that can be applied is the so-called "Inbound Marketing", which focusses on creating value content that arouses the interest of the target audience and provokes positive emotion (Halligan and Shah, 2009). As observed in the present study, content that positively influences the affective image of the destination provokes a favourable attitude on the part of consumers and an intention to recommend the destination.

Third, it has been shown that brand identity has a positive relationship with brand quality and customer value. Tourists evaluate the quality of the destination as higher the greater their perception of quality of accommodation, tourist attractions, infrastructure and security. Therefore, it is very important, to meet tourist needs, that the destination strengthens these aspects.

Finally, it has been shown that content generated by users through the use of social media has a significant impact on destination brand equity. It is therefore recommended that destination managers incentivise tourists to generate more content on the brand by creating popular hashtags, organising photo contests, blogs, and more. In other words, a communication strategy based on active tourist participation through social media is a competitive advantage for the tourist destination, because of its relevance to brand equity.

5.2 Limitations of the study

Despite the contributions and practical implications of this study, several limitations are recognised. First, a larger sample would offer the possibility of further segmenting the results. On the other hand, the data collection was carried out city centre hostels with young people, which does not fully reflect the image of tourism in the city of Valencia and, therefore, it is not possible to directly generalise the results.

5.3 Future lines of research

The role of social media as an antecedent of the brand equity of a tourist destination is a scarcely studied theme (Keller, 2016). From the literature review and the conclusions of the present work, we suggest research lines of interest for future studies. In the first place, to give more validity to the model, it is suggested the research be extended through cross-cultural studies that would allow a comparison of the perception of tourists from different countries (Swaminathan, 2016). Second, the study might be repeated with a

EJMBE 27,1

broader sample and over a different time period to allow a generalisation of the results and to try to segment the results by analysing the data of the specific social media channels. For example, to compare visual applications (Pinterest, Instagram) with YouTube or Facebook (Swaminathan, 2016). Third, it would be interesting to include moderating variables in the model, such as age or the specific channel of social media used by the tourist, to understand their possible effects on the relationships raised in the study.

References

- Aaker, D.A. (1991), Managing Brand Equity, Capitalizing on the Value of a Brand Name, The Free Press, New York, NY.
- Aaker, D.A. (1996), "Measuring brand equity across products and markets", *California Management Review*, Vol. 38 No. 3, pp. 102-120.
- Anderl, E., Schumann, J.H. and Kunz, W. (2015), "Helping firms reduce complexity in multichannel online data: a new taxonomy-based approach for customer journeys", *Journal of Retailing*, Vol. 92 No. 2, pp. 185-203.
- Anderson, R.C., Reynolds, R.E., Schallert, D.L. and Goetz, E.T. (1977), "Frameworks for comprehending discourse", American Educational Research Journal, Vol. 14 No. 4, pp. 367-381.
- Baloglu, S. and McCleary, K.W. (1999), "A model of destination image formation", Annals of Tourism Research, Vol. 26 No. 4, pp. 868-897.
- Barreda, A. (2014), "Creating brand equity when using travel-related online social network Web sites", *Journal of Vacation Marketing*, Vol 20 No. 4, pp. 1-15.
- Barreda, A.A., Bilgihan, A., Nusair, K. and Okumus, F. (2015), "Generating brand awareness in Online Social Networks", *Computers in Human Behavior*, Vol. 50, pp. 600-609.
- Bianchi, C. and Pike, S. (2011), "Antecedents of destination brand loyalty for a long-haul market: Australia's destination loyalty among Chilean travelers", *Journal of Travel & Tourism Marketing*, Vol. 28 No. 7, pp. 736-750.
- Bianchi, C., Pike, S. and Lings, I. (2014), "Investigating attitudes towards three South American destinations in an emerging long haul market using a model of consumer-based brand equity (CBBE)", *Tourism Management*, Vol. 42, pp. 215-223.
- Bigné, E., Andreu, L. and Zanfardini, M. (2013), *El valor de la Responsabilidad Social Corporativa en la equidad de marca de destinos turísticos*, Centro de Estudios Ramón Areces, Madrid.
- Bigné, E., García, I.S. and Blas, S.S. (2009), "The functional-psychological continuum in the cognitive image of a destination: a confirmatory analysis", *Tourism Management*, Vol. 30 No. 5, pp. 715-723.
- Boo, S., Busser, J. and Baloglu, S. (2009), "A model of customer-based brand equity and its application to multiple destinations", *Tourism Management*, Vol. 30 No. 2, pp. 219-231.
- Bransford, J.D. and Johnson, M.K. (1972), "Contextual prerequisites for understanding: Some investigations of comprehension and recall", *Journal of Verbal Learning and Verbal Behavior*, Vol. 11 No. 6, pp. 717-726.
- Bruhn, M., Schoenmueller, V. and Schäfer, D.B. (2012), "Are social media replacing traditional media in terms of brand equity creation?", *Management Research Review*, Vol. 35 No. 9, pp. 770-790.
- Carmines, E.G. and Zeller, R.A. (1979), *Reliability and Validity Assessment*, Vol. 17, Sage Publications, Beverly Hills, CA.
- Chen, C.F. and Tseng, W.S. (2010), "Exploring customer-based airline brand equity: evidence from Taiwan", *Transportation Journal*, Vol. 49 No. 1, pp. 24-34.
- Chin, W.W. (1998), "The partial least squares approach to structural equation modeling", in En Marcoulides, G.A. (Ed.), *Modern Methods for Business Research*, Psychology Press, Mahwah, NJ, pp. 295-336.

- Cobb-Walgren, C.J., Ruble, C.A. and Donthu, N. (1995), "Brand equity, brand preference, and purchase intent", *Journal of Advertising*, Vol. 24 No. 3, pp. 25-40.
- Cretu, A.E. and Brodie, R.J. (2007), "The influence of brand image and company reputation where manufacturers market to small firms: a customer value perspective", *Industrial Marketing Management*, Vol. 36 No. 2, pp. 230-240.
- Cronbach, LJ. (1951), "Coefficient alpha and the internal structure of tests", Psychometrika, Vol. 16 No. 3, pp. 297-334.
- De Vries, L., Gensler, S. and Leeflang, P.S. (2012), "Popularity of brand posts on brand fan pages: an investigation of the effects of social media marketing", *Journal of Interactive Marketing*, Vol. 26 No. 2, pp. 83-91.
- Dodds, W.B., Monroe, K.B. and Grewal, D. (1991), "Effects of price, brand, and store information on buyers' product evaluations", *Journal of Marketing Research*, Vol. 28 No. 3, pp. 307-319.
- Echtner, C.M. and Ritchie, J.B. (1991), "The meaning and measurement of destination image", *Journal of Tourism Studies*, Vol. 2 No. 2, pp. 2-12.
- Echtner, C.M. and Ritchie, J.B. (1993), "The measurement of destination image: an empirical assessment", *Journal of Travel Research*, Vol. 31 No. 4, pp. 3-13.
- Eysenck, M.W. (2013), Anxiety: The Cognitive Perspective, Psychology Press, Hove.
- Eysenck, M.W. and Wilson, G.D. (1984), A Handbook of Cognitive Psychology, Lawrence Erlbaum, Oxford, NY.
- Fiske, S.T. (1982), "Schema-triggered affect: applications to social perception", Affect and Cognition: 17th Annual Carnegie Mellon Symposium on Cognition, Lawrence Erlbaum, Hillsdale, MI, pp. 55-78.
- Fornell, C. and Larcker, D.F. (1981), "Evaluating structural equation models with unobservable variables and measurement error", *Journal of Marketing Research*, Vol. 18 No. 1, pp. 39-50.
- Gómez, M. and Molina, A. (2013), "Estrategias de gestión del valor de marca en los destinos enoturísticos", *Revista Europea de Dirección y Economía de la Empresa*, Vol. 22 No. 3, pp. 69-79.
- Gómez, M., García, J.A. and Molina, A. (2013), "Imagen cognitiva de los destinos de interior desde la perspectiva de residentes y visitantes: una aplicación empírica en 4 regiones españolas", *Cuadernos de Economía y Dirección de la Empresa*, Vol. 16 No. 3, pp. 167-179.
- Gürhan-Canli, Z. and Maheswaran, D. (1998), "The effects of extensions on brand name dilution and enhancement", *Journal of Marketing Research*, Vol. 35 No. 4, pp. 464-473.
- Gürhan-Canli, Z., Hayran, C. and Sarial-Abi, G. (2016), "Customer-based brand equity in a technologically fast-paced, connected, and constrained environment", *AMS Review*, Vol. 6 No. 1, pp. 23-32.
- Hair, J.F., Hult, G., Ringle, C. and Sarstedt, M. (2014), A Primer on Partial Least Squares Structural Equation Modeling (PLS-SEM), Sage, Thousand Oaks, CA.
- Hair, J.F., Sarstedt, M., Ringle, C.M. and Mena, J.A. (2012), "An assessment of the use of partial least squares structural equation modeling in marketing research", *Journal of the Academy of Marketing Science*, Vol. 40 No. 3, pp. 414-433.
- Halkias, G. (2015), "Mental representation of brands: a schema-based approach to consumers' organization of market knowledge", *Journal of Product & Brand Management*, Vol. 24 No. 5, pp. 438-448.
- Halligan, B. and Shah, D. (2009), Inbound Marketing: Get Found using Google, Social Media, and Blogs, John Wiley & Sons, New York, NY.
- Hennig-Thurau, T., Wiertz, C. and Feldhaus, F. (2015), "Does Twitter matter? The impact of microblogging word of mouth on consumers' adoption of new movies", *Journal of the Academy* of Marketing Science, Vol. 43 No. 3, pp. 375-394.
- Hinz, O., Skiera, B., Barrot, C. and Becker, J.U. (2011), "Seeding strategies for viral marketing: an empirical comparison", *Journal of Marketing*, Vol. 75 No. 6, pp. 55-71.
- Horng, J.S., Liu, C.H., Chou, H.Y. and Tsai, C.Y. (2012), "Understanding the impact of culinary brand equity and destination familiarity on travel intentions", *Tourism Management*, Vol. 33 No. 4, pp. 815-824.

EJMBE 27,1	Hutter, K., Hautz, J., Dennhardt, S. and Füller, J. (2013), "The impact of user interactions in social media on brand awareness and purchase intention: the case of MINI on Facebook", <i>Journal of Product & Brand Management</i> , Vol. 22 Nos 5/6, pp. 342-351.
	Hyun, M.Y. and O'Keefe, R.M. (2012), "Virtual destination image: testing a telepresence model", <i>Journal</i> of Business Research, Vol. 65 No. 1, pp. 29-35.
98	 Im, H.H., Kim, S.S., Elliot, S. and Han, H. (2012), "Conceptualizing destination brand equity dimensions from a consumer-based brand equity perspective", <i>Journal of Travel & Tourism Marketing</i>, Vol. 29 No. 4, pp. 385-403.
	Invat.tur (2015), "V Barómetro de Redes Sociales y Destinos Turísticos de la Comunitat Valenciana", Instituto Valenciano de Tecnologías Turísticas, Generalitat Valenciana. Recuperado de, available at: http://invattur.gva.es/proyecto-ic/barometro-de-redes-sociales/
	Keller, K.L. (1993), "Conceptualizing, measuring, and managing customer-based brand equity", Journal of Marketing, Vol. 57 No. 1, pp. 1-22.
	Keller, K.L. (2001), "Building customer-based brand equity: a blueprint for creating strong brands", Working Paper, Report No 01/107, Marketing Science Institute, Cambridge, MA.
	Keller, K.L. (2003), <i>Strategic Brand Management: Building, Measuring, and Managing Brand Equity</i> , 2nd ed., Prentice Hall, Upper Saddle River, NJ, p. 788.
	Keller, K.L. (2016), "Reflections on customer-based brand equity: perspectives, progress, and priorities", <i>AMS Review</i> , Vol. 1 No. 1, pp. 1-16.
	Keller, K.L. and Lehmann, D.R. (2003), "How do brands create value?", <i>Marketing Management</i> , Vol. 12 No. 3, pp. 26-31.
	Kim, A.J. and Ko, E. (2012), "Do social media marketing activities enhance customer equity? An empirical study of luxury fashion brand", <i>Journal of Business Research</i> , Vol. 65 No. 10, pp. 1480-1486.
	Kim, H.B. and Kim, W.G. (2005), "The relationship between brand equity and firms' performance in luxury hotels and chain restaurants", <i>Tourism Management</i> , Vol. 26 No. 4, pp. 549-560.
	Kladou, S. and Kehagias, J. (2014), "Assessing destination brand equity: an integrated approach", Journal of Destination Marketing & Management, Vol. 3 No. 1, pp. 2-10.
	Konecnik, M. and Gartner, W.C. (2007), "Customer-based brand equity for a destination", Annals of Tourism Research, Vol. 34 No. 2, pp. 400-421.
	Kumar, A., Bezawada, R., Rishika, R., Janakiraman, R. and Kannan, P.K. (2016), "From social to sale: the effects of firm-generated content in social media on customer behavior", <i>Journal of Marketing</i> , Vol. 80 No. 1, pp. 7-25.
	Kwun, J.W. and Oh, H. (2004), "Effects of brand, price, and risk on customers' value perceptions and behavioral intentions in the restaurant industry", <i>Journal of Hospitality & Leisure Marketing</i> , Vol. 11 No. 1, pp. 31-49.
	Lane, V.R. and Fastoso, F. (2016), "The impact of repeated ad exposure on spillover from low fit extensions to a global brand", <i>International Marketing Review</i> , Vol. 33 No. 2, pp. 298-318.
	Laroche, M., Papadopoulos, N., Heslop, L.A. and Mourali, M. (2005), "The influence of country image structure on consumer evaluations of foreign products", <i>International Marketing Review</i> , Vol. 22 No. 1, pp. 96-115.
	Lassar, W., Mittal, B. and Sharma, A. (1995), "Measuring customer-based brand equity", Journal of Consumer Marketing, Vol. 12 No. 4, pp. 11-19.
	Llodrà-Riera, I., Martínez-Ruiz, M.P., Jiménez-Zarco, A.I. and Izquierdo-Yusta, A. (2015), "A multidimensional analysis of the information sources construct and its relevance for destination image formation", <i>Tourism Management</i> , Vol. 48, pp. 319-328.
	MacInnis, D.J. and Jaworski, B.J. (1989), "Information processing from advertisements: toward an integrative framework", <i>Journal of Marketing</i> , Vol. 53 No. 4, pp. 1-23.
	Mandler, G. (1982), "The structure of value: accounting for taste", Center for Human Information Processing Report, Hillsdale, NJ.

MSI	(2016),	"Research	priorities	2016-18",	Marketing	Science	Institute,	available	at:	www.msi.org/	
	resear	rch/2016-20	18-researc	h-prioritie	s/ (accessed	12 May	2017).				

- Nusair, K., Bilgihan, A., Okumus, F. and Cobanoglu, C. (2013), "Generation Y travelers' commitment to online social network websites", *Tourism Management*, Vol. 35 Nos 1/2, pp. 13-22.
- Oh, H. (1999), "Service quality, customer satisfaction, and customer value: a holistic perspective", International Journal of Hospitality Management, Vol. 18 No. 1, pp. 67-82.
- Oh, H. (2000), "The effect of brand class, brand awareness, and price on customer value and behavioral intentions", Journal of Hospitality & Tourism Research, Vol. 24 No. 2, pp. 136-162.
- Olaru, D., Purchase, S. and Peterson, N. (2008), "From customer value to repurchase intentions and recommendations", *Journal of Business & Industrial Marketing*, Vol. 23 No. 8, pp. 554-565.
- Pike, S., Bianchi, C., Kerr, G. and Patti, C. (2010), "Consumer-based brand equity for Australia as a longhaul tourism destination in an emerging market", *International Marketing Review*, Vol. 27 No. 4, pp. 434-449.
- Puligadda, S., Ross, W.T. Jr and Grewal, R. (2012), "Individual differences in brand schematicity", *Journal of Marketing Research*, Vol. 49 No. 1, pp. 115-130.
- Ringle, C.M., Wende, S. and Will, S. (2005), SmartPLS 2.0 (M3) Beta, University of Hamburg, Hamburg.
- Russel, J.A. and Pratt, G. (1980), "A description of affective quality attributed to environment", *Journal of Personality and Social Psychology*, Vol. 38 No. 2, pp. 311-322.
- Schau, H.J., Muñiz, A.M. Jr and Arnould, E.J. (2009), "How brand community practices create value", *Journal of Marketing*, Vol. 73 No. 5, pp. 30-51.
- Schivinski, B. and Dabrowski, D. (2015), "The impact of brand communication on brand equity through Facebook", *Journal of Research in Interactive Marketing*, Vol. 9 No. 1, pp. 31-53.
- Schivinski, B. and Dabrowski, D. (2016), "The effect of social media communication on consumer perceptions of brands", *Journal of Marketing Communications*, Vol. 22 No. 2, pp. 189-214.
- Schmitt, P., Skiera, B. and Van den Bulte, C. (2011), "Referral programs and customer value", *Journal of Marketing*, Vol. 75 No. 1, pp. 46-59.
- Schuiling, I. and Kapferer, J.N. (2004), "Executive insights: real differences between local and international brands: strategic implications for international marketers", *Journal of International Marketing*, Vol. 12 No. 4, pp. 97-112.
- Schweidel, D.A. and Moe, W.W. (2014), "Listening in on social media: a joint model of sentiment and venue format choice", *Journal of Marketing Research*, Vol. 51 No. 4, pp. 387-402.
- Smith, A.N., Fischer, E. and Yongjian, C. (2012), "How does brand-related user-generated content differ across YouTube, Facebook, and Twitter?", *Journal of Interactive Marketing*, Vol. 26 No. 2, pp. 102-113.
- Swaminathan, V. (2016), "Branding in the digital era: new directions for research on customer-based brand equity", AMS Review, Vol. 6 No. 1, pp. 33-38.
- Tasci, A.D. (2016), "A critical review of consumer value and its complex relationships in the consumer-based brand equity network", *Journal of Destination Marketing & Management*, Vol. 5 No. 3, pp. 171-191.
- Tirunillai, S. and Tellis, G.J. (2012), "Does chatter really matter? Dynamics of user-generated content and stock performance", *Marketing Science*, Vol. 31 No. 2, pp. 198-215.
- Trekksoft (2017), "Travel Trend Report 2017", available at: www.trekksoft.com/en/library/ebooktravel-trend-report-2017 (accessed 3 May 2017).
- Turismo Valencia (2016), "Estadísticas de turismo 2016", Fundación Turismo Valencia, Valencia, available at: www.visitvalencia.com/es/turismo-valencia-convention-bureau/estadísticas/ estadísticas-2016 (accessed 12 April 2016).
- Webster, F.E. (2000), "Understanding the relationships among brands, consumers, and resellers", Journal of the Academy of Marketing Science, Vol. 28 No. 1, pp. 17-23.
- Xiang, Z., Magnini, V.P. and Fesenmaier, D.R. (2015), "Information technology and consumer behavior in travel and tourism: insights from travel planning using the internet", *Journal of Retailing and Consumer Services*, Vol. 22, pp. 244-249.

EJMBE 27,1	 Yang, Y., Liu, X. and Li, J. (2015), "How customer experience affects the customer-based brand equity for tourism destinations", <i>Journal of Travel & Tourism Marketing</i>, Vol. 32 No. 1, pp. 97-113. Yoo, B., Donthu, N. and Lee, S. (2000), "An examination of selected marketing mix elements and brand equity", <i>Journal of the Academy of Marketing Science</i>, Vol. 28 No. 2, pp. 195-211.
100	 Further reading John, D.R. (2016), "Customer-based strategic brand management: past progress and future challenges", <i>AMS Review</i>, Vol. 6 No. 1, pp. 17-22.

Pike, S. (2010), "Destination branding case study: tracking brand equity for an emerging destination between 2003 and 2007", Journal of Hospitality & Tourism Research, Vol. 34 No. 1, pp. 124-139.

Appendix

	Social media	Name	Language	Followers
	Facebook	Turismo Valencia	Spanish	42.6K
		Visit Valencia	English	16K
		Visita Valencia	Italian	39.5K
		Valencia Espagne	French	17.7K
		Viva Valencia	German	7.1K
		Valencia Spanje	Dutch	8.3K
		131.2K		
	Twitter	@Valenciaturismo	Spanish	25.4K
		Walencia City	English	2.5K
		@VisitaValencia	Italian	1.7K
		Walencia Espagne	French	0.5K
		@_VivaValencia	German	0.6K
		WalenciaSpanje	Dutch	0.3K
		31K		
	Instagram	@visit_valencia	English	2.5K
	Pintarest	Turismo Valencia	International	0.4K
	Google +	Turismo Valencia	Spanish	0.5K
	-	Valencia tourism	English	0.2K
		Turismo a Valencia	Italian	0.2K
		Valence Espagne	French	0.2K
		Valencia Tourismus	German	0.3K
		1.4K		
	YouTube	Valencia Tourism	International	0.6K
Table AI.	Blog	Turismo Valencia	International	
Social media official	Minube	Turismo Valencia		
profiles of the city	Trip Advisor	Valencia. España	264 K comments	
of Valencia	PaesiOnLine	Valencia Italiano	Italian	

Corresponding author

Rafael Curras-Perez can be contacted at: rafael.curras-perez@uv.es

For instructions on how to order reprints of this article, please visit our website: www.emeraldgrouppublishing.com/licensing/reprints.htm Or contact us for further details: permissions@emeraldinsight.com