

Make Your Publications Visible.

A Service of



Leibniz-Informationszentrum Wirtschaft Leibniz Information Centre

Amirova, Iroda; Petrick, Martin; Djanibekov, Nodir

Article — Published Version

Long- and short-term determinants of water user cooperation: Experimental evidence from Central Asia

World Development

# **Provided in Cooperation with:**

Leibniz Institute of Agricultural Development in Transition Economies (IAMO), Halle (Saale)

Suggested Citation: Amirova, Iroda; Petrick, Martin; Djanibekov, Nodir (2019): Long- and short-term determinants of water user cooperation: Experimental evidence from Central Asia, World Development, ISSN 0305-750X, Elsevier, Amsterdam, Vol. 113, pp. 10-25, https://doi.org/10.1016/j.worlddev.2018.08.014

This Version is available at: https://hdl.handle.net/10419/184694

# Standard-Nutzungsbedingungen:

Die Dokumente auf EconStor dürfen zu eigenen wissenschaftlichen Zwecken und zum Privatgebrauch gespeichert und kopiert werden.

Sie dürfen die Dokumente nicht für öffentliche oder kommerzielle Zwecke vervielfältigen, öffentlich ausstellen, öffentlich zugänglich machen, vertreiben oder anderweitig nutzen.

Sofern die Verfasser die Dokumente unter Open-Content-Lizenzen (insbesondere CC-Lizenzen) zur Verfügung gestellt haben sollten, gelten abweichend von diesen Nutzungsbedingungen die in der dort genannten Lizenz gewährten Nutzungsrechte.

#### Terms of use:

Documents in EconStor may be saved and copied for your personal and scholarly purposes.

You are not to copy documents for public or commercial purposes, to exhibit the documents publicly, to make them publicly available on the internet, or to distribute or otherwise use the documents in public.

If the documents have been made available under an Open Content Licence (especially Creative Commons Licences), you may exercise further usage rights as specified in the indicated licence.



https://creativecommons.org/licenses/by-nc-nd/4.0/





Contents lists available at ScienceDirect

# World Development

journal homepage: www.elsevier.com/locate/worlddev



# Long- and short-term determinants of water user cooperation: Experimental evidence from Central Asia



Iroda Amirova\*, Martin Petrick, Nodir Djanibekov

Leibniz Institute of Agricultural Development in Transition Economies (IAMO), Theodor-Lieser-Strasse 2, 06120 Halle (Saale), Germany

#### ARTICLE INFO

Article history: Accepted 26 August 2018 Available online 6 September 2018

Keywords: Water-management Self-governance Field experiment Cultural determinants Central Asia

#### ABSTRACT

This study contributes to the understanding of long- and short-term determinants of cooperation among water users. We experimentally investigate the potential of water users' self-governance in enhancing their contributions to a common pool as opposed to external regulation. Our focus is on the irrigated areas of Kazakhstan and Uzbekistan. Due to their Soviet past, these countries have a reputation for low bottom-up cooperation potential. Based on the different pre-Soviet irrigation traditions of the two study sites, we assess the effectiveness of short-term incentives compared to long term cultural factors of cooperation. History might matter, but we find it does not predetermine the success of current water decentralization in ancient as compared to relatively recently established irrigation sites. Our study reveals that external regulation, in fact, decreases farmers' cooperation, whereas face-to-face communication increases it. This finding calls into question the top-down approach prevalent in current water policies of the region. Moreover, it suggests the viability of endogenous cooperation and hence encourages the implementation of truly self-governed water management policies in Central Asia. However, the substantial heterogeneity in individual contributions apparent at the village level also signals a warning that one-size-fits-all approaches to local cooperation are unlikely to succeed.

© 2018 The Authors. Published by Elsevier Ltd. This is an open access article under the CC BY-NC-ND license (http://creativecommons.org/licenses/by-nc-nd/4.0/).

#### 1. Introduction

At least since Hardin's (1968) publication of the "tragedy of the commons", how to prevent natural resources from over-exploitation has been a long-standing matter of academic and practical debate. Today many scholars argue that resources such as water, pastures or forests should be managed by local communities based on self-management principles rather than subjected to command and control regulation by a central government authority (Dietz, Ostrom, & Stern, 2003; Ostrom, 2005; Pretty, 2003).

Yet the literature also increasingly acknowledges that arrangements for natural resource management which work in some places cannot be easily transplanted to others, and that some countries or cultures may even be less suitable for local resource management models than others. For example, experimental work in fifteen indigenous societies found enormous variation in the levels of individual selfishness or in willingness to contribute to the public good (Henrich et al., 2004). The prolific literature on social capital recognises that mutual trust among individuals and the inclination to cooperate vary a lot across localities and may

E-mail addresses: amirova@iamo.de, irodaamirova@gmail.com (I. Amirova), petrick@iamo.de (M. Petrick), djanibekov@iamo.de (N. Djanibekov).

obstruct their long-term prosperity (e.g. Guiso, Sapienza, & Zingales, 2004; Knack & Keefer, 1997; Putnam, Leonardi, & Nanetti, 1993). Views widely differ, however, to what extent such social capital is pre-determined by cultural endowments and historical antecedents that resist any short-run modification. If this was the case, policymakers can hardly hope to promote local cooperation by institutional reforms or other interventions, a view that runs counter to the very idea of development policy.

In this article, we focus on Central Asia, a world region that has a reputation for low levels of generalised trust among individuals (Rose-Ackerman, 2001) and that struggles to establish a vibrant civil society and effective grassroots organisations (Omelicheva, 2015). Attempts by international donors to promote principles of Integrated Water Resources Management (IWRM) in the region have been decisively mixed (Yakubov, 2012; Zinzani, 2015). By modifying a field experimental setting due to Cárdenas, Rodriguez, and Johnson (2011), we investigate the contributions of individual farmers to a public irrigation infrastructure in two agricultural regions of Kazakhstan and Uzbekistan. Our interest focuses on the following questions: How does self-governance of farmers affect their contributions to the public infrastructure compared to exogenous regulation based on penalising defectors? How effective are such short-term alterations of incentives in relation to long-term cultural

<sup>\*</sup> Corresponding author.

factors? What can thus be learned for the prospects of self-governed water management in these regions?

Our experiments were conducted in twelve villages in South Kazakhstan (Maktaaral district) and Samarkand provinces in 2016, involving 235 farmers in a total of 47 sessions. We chose the villages according to their up-, mid-, and downstream location along major irrigation canals. During the experiments, farmers obtained an endowment to be allocated either for private consumption or to a public irrigation fund. Depending on the size of the irrigation fund, water availability and thus returns from farming for individual farmers increased. Based on experimental protocols developed by Cárdenas et al. (2011) and a regression analysis of the data, we test the effect of two treatments on the share of farmers' budget dedicated to the irrigation fund: group-internal communication during the experiments as a facilitator of self-governance and penalties for defectors as a form of external regulation.

In addition, we selected the experimental locations in a way that allows comparison of country and possibly cultural influences. Our two study sites have a very different history of irrigation development and, since the collapse of the Soviet Union, belong to two independent states with specific policy contexts. Irrigation in Samarkand had been managed at the community level since ancient times. Local water consumers used to elect and sanction water masters (mirabs) for centuries (O'Hara, 2000). To the contrary, a large-scale irrigation infrastructure and bureaucracy was brought to South Kazakhstan (on 19 June 2018 renamed as Turkistan region) only by the Soviets in the early 20th century (Obertreis, 2017). Since independence, however, Kazakhstan has moved further towards a decentralised system of water management than Uzbekistan, and agricultural water policy has been more liberal (Zinzani, 2015). At the same time, the majority populations in the two study sites share a Turkic ethnicity and Muslim religion as well as a history of first Russian and then Soviet political control.

Against the stereotype that trust and the self-organising power of citizens in the post-Soviet societies is underdeveloped, we find that the option to communicate within the group of users increased individuals' commitments to the common pool in a statistically significant way. While this is now a standard result in the literature (Cárdenas & Ostrom, 2004; Cárdenas et al., 2011), our study is among the first to confirm it for water cooperation in Central Asia and the post-Soviet realm in general. Consistent with research on the crowding out of publicly spirited behaviour by government regulation (Bowles, 2008), we also find that strong penalties reduce individual contributions. However, this effect was statistically significant only in our Kazakhstani site. Across our core econometric specifications, water users in Kazakhstan contributed significantly more to the irrigation infrastructure than those in Uzbekistan. Even so, differences between villages irrespective of their location in either one of the countries were even more pronounced than between countries per se.

These results allow us to speculate about the long- and short-term drivers of water cooperation in Central Asia. We don't find evidence that cooperation is more prevalent in societies that have a long standing tradition of labour- and coordination-intensive agriculture (such as in the irrigated areas of Uzbekistan). This result disagrees with studies such as by Talhelm et al. (2014) trying to establish a "rice theory of culture" but supports von Carnap (2017) arguing that there were no clear-cut connections between historical agricultural practices and current levels of social capital in India. Our findings suggest that in comparison with paternalistic Uzbekistan, the more liberal style of local governance in post-independence Kazakhstan encouraged individual cooperation.

Our results thus call into question the long-term cultural determination of local cooperation. They rather suggest that short-term policy modifications of water users' interaction may well have rele-

vant effects on cooperation outcomes. In our study sites, other than top-down regulation, autonomous interaction by group members can improve their willingness to contribute to the common good. At the same time, the general inclination to work together was highly location specific. Taken together, these experimental results should encourage policymakers in Central Asia to pursue an agenda of decentralisation and local self-governance for water management.

The next section briefly reviews the literature describing both short-and long-term determinants of cooperation in the commons in an experimental and cultural context. Section three explores historical and current patterns of irrigation management in Central Asia. Section four elaborates on how field experiments capture context and inform policy. Section five, then, gives the core hypotheses of the study and provides insights into our experimental design and methodology. Section six presents the results to be discussed in the context of the literature, and section seven concludes.

### 2. Determinants of cooperation in the commons

#### 2.1. Information layers

The management of common pool resources (CPRs) represents a social dilemma, where human subjects face a situation in which individual interest conflicts with group interests. Consequently, organizing users' groups to achieve a collective solution is prone to free riding (Hardin, 1968). To understand how it could be overcome, Cárdenas and Ostrom (2004) ask how individuals make decisions concerning the use of natural resources within a group context and how those individuals come up with self-governed solutions mitigating the unsustainable exploitation of CPRs. They suggest that the participants of the experiment transform the material payoffs into a subjective-internal game in the field, driven by three categories of variables: (i) the material payoff of the game, (ii) the group-context and (iii) identity layer variables.

The information belonging to the *material-payoff* layer is the common knowledge of formally introduced rules of the game. Furthermore, the decisions of the individual might depend on how much that person knows about other participants of the game. The *group* composition knowledge thus refers to processes of reciprocity and retaliation, which might affect the level of trust and, thus, the cooperation decisions. Additionally, there are some types of information which are possessed or stored by the individuals themselves. This type of information about their *identity* is not conditional on others' behaviour in the game, but rather reflects the players' own characteristics, cultural and moral values, perceptions and experiences (Cárdenas & Ostrom, 2004).

This multi-layer framework helps to explain how other factors than short-run material payoffs will affect the cooperation decision of actors. In fact, the layers may make cooperation the best response in the internally re-constructed game. But they also illustrate how some of these factors may be influenced by on-the-spot alterations of material payoffs, whereas others are predetermined by long-term processes of socialisation and cultural identity formation. This distinction has important implications for the extent to which cooperation can be influenced by policy measures, as they typically affect material payoffs only. If, in a given empirical setting, cooperation outcomes are largely driven by material payoffs rather than culture, institutional and policy reforms will have a much bigger leverage to affect these outcomes.

### 2.2. Treatments as stylized interventions

In experimental research, two widely studied options for influencing cooperative outcomes include endogenous cooperation via

communication and external regulation via penalties. Laboratory experiments extensively proved the positive effect of *communication* on individuals' decision to cooperate in a repeated common pool resource environment. Ostrom and Walker (1991) found that when the communication was costless, players were able to successfully use this opportunity to efficiently improve their own understanding of the game settings, devise verbal agreements over the implementation of strategies and deal with non-conforming players. Furthermore, sanctioning opportunities, on a volunteer and majority-rule base, enabled the groups to achieve the highest average net yield (Ostrom, Gardner, & Walker, 1994). Furthermore, Cárdenas et al. (2011) detected similar positive effects of communication on cooperation decisions in a field experimental study with Colombian and Kenyan CPR users under anonymous individual decision making.

On the other hand, when faced with a credible threat of punishment, free riders will be induced to cooperate as well (Falk, Fehr, & Fischbacher, 2002). Tenbrunsel and Messick (1999) found that in dilemma situations, cheating was more likely to occur when sanctioning was weak. They also found evidence that sanctions made more people think of the decision as a business decision rather than an ethical one. When sanctions were high, cooperation could only be induced for the individuals who considered the decisions to be a business problem. However, Andreoni and Varian (1999) argue that the implementation of explicit incentive devices in the form of sanctions may also be damaging as they might crowdout voluntary cooperation. If sanctions signal that selfishness is an appropriate response, if they compromise individuals' sense of self-determination, or if they convey an atmosphere of distrust or unfair treatment, they are likely to undermine the inclination to contribute to the common good (Bowles, 2008). Cárdenas et al. (2011) found a positive high-penalty effect as opposed to a negative effect of low-penalty treatment, thus supporting Tenbrusel and Messick's findings.

#### 2.3. Long-term determinants

The long-term determinants of cooperation have recently become the focus of empirical work using the concept of social capital, such as norms of reciprocity and networks of civic engagement (Putnam et al., 1993, p. 167), von Carnap (2017) reviews the literature showing how agricultural practices and agro-ecological conditions of the past continue to exert an influence on the current-day organisation of cooperation. This work has become more fine-grained and focusing on specific subgroups of populations or societies. For example, Cohen, Nisbett, Bowdle, and Schwarz (1996) analysed behavioural differences between US males grown up in Northern or Southern states of the US to argue that descendants of pastoralists (the Southerners) display more aggressive behaviour than those of crop farmers (the Northerners), as they were used to defend their territory. Northerners, on the other hand, were more inclined to cooperate and coordinate. In their "rice theory of culture", Talhelm et al. (2014) show that Chinese students originating from rice growing regions displayed more interdependent and collectivist behaviour than students from wheat growing regions. They argue that rice growing needs much more coordination and interpersonal exchange in irrigation and labour management.

Cultural predispositions may make short-run policies more or less effective. For example, Cárdenas and Ostrom (2004) provide evidence of stronger externally introduced rule compliance among participants who self-classified as "state-believers", i.e. players who indicated that the state organization should take care of local CPR management. According to Wittfogel's (1957) classic theory of "hydraulic societies", the need to coordinate water management fostered the emergence of strong and hierarchically structured

states based on rule compliance. On the other hand, more "individualistic" societies may be more inclined to rely on grassroots organisation and self-governance. In particular, the degree of autonomy that local communities enjoy vis-à-vis a central government has been shown to be a decisive factor in improving local self-management of the commons (Ostrom, 2005, pp. 219–254; Wade, 1988).

# 3. The context of irrigation management in post-Soviet Central Asia

#### 3.1. From ancient to Soviet water management practices

Dominated by low-lying deserts and flanked by extensive mountain ranges, the Central Asia region has been dependent on irrigation water conveyed by river streams since the beginning of civilization (O'Hara, 2000). Water availability determined the location of early settlements, but ancient agricultural producers learned how to use this scarce resource as effectively as possible by establishing widely branched irrigation networks, water lifts, and accompanying management systems (Abdullaev & Rakhmatullaev, 2013; Dukhovny & de Schutter, 2011). Ancient cities like Bukhara, Samarkand or Merv thrived on their ability to economize on the precious resource. Archaeologists and historical geographers documented how traditional water management relied on a highly hierarchical system of water masters (mirabs) who nevertheless were accountable to the water user communities. Specifically, the water masters were elected by water users and were paid a portion of the grain harvest, thus providing incentives for productive water management (O'Hara, 2000, p. 373). Historic water user associations (ketmans) encompassing several villages were responsible for the local maintenance of the irrigation system and entrusted elders (aksakals) to decide about water distribution. Accountable to their local neighbourhood community (mahalla), elders would conscript the water users for regular construction and maintenance work (Dadabaev, 2017a). Villagers who refused to take part in labour mobilisation campaigns (hashar) would be fined or denied access to land and water.

The advent of first Russian Tsarist and later Soviet control of Central Asia in the early twentieth century undermined the traditional systems of water management. It replaced them by a staterun water bureaucracy detached from the finely calibrated incentive systems that had ensured productive water use for centuries (O'Hara, 2000). Central Asia became a major cotton exporter to the rest of the Soviet Union, as vast areas of former desert and steppe land were turned into irrigated cotton plantations (Dukhovny & de Schutter, 2011; Obertreis, 2017). For example, major land development took place in the Hunger Steppe, including the Maktaaral district of the then Kazakh Soviet Socialist Republic (SSR), and in the Vaksh river valley in the Tajik SSR. Under the order of Moscow, massive canal structures were constructed and local decision making was replaced by scientifically determined irrigation norms administered by agricultural and water ministries and their local agencies. Workers from other parts of the Soviet Union or formerly nomadic Kazakhs were settled in the newly developed territories (Obertreis, 2017). In the existing settlements, social institutions such as the neighbourhood community were absorbed by the collective and state farms established by the Soviets (kolkhozes and sovkhozes; Sievers, 2002). As in other parts of the Soviet economy, coordination failures, inefficiencies and the squandering of resources loomed large. However, access to water was no longer regarded as a problem: "Diversion schemes brought what seemed to many an infinite supply of free water; the population, who had long viewed water as a scarce commodity, forgot its worth" (O'Hara, 2000, p. 376). Considered nowadays

one of the biggest environmental disasters of humankind, extensive irrigation led to the almost complete desiccation of the Aral Sea (Micklin et al., 2014).

The disintegration of the Soviet Union in 1991 left the independent republics of Central Asia with a legacy of dilapidated irrigation networks, an inefficient and underfunded water administration, a cotton monoculture planted on increasingly salinized soils and the challenge to develop a strategy for their agricultural sectors (Lioubimtseva & Henerby, 2009; Saiko & Zonn, 2000). Administrative borders between the former Soviet republics that were almost invisible before suddenly raised the question of who would be entitled to use the water resources of the major transboundary rivers. Each independent republic embarked on a process of national identity formation that also led to different styles of governmentality and economic development strategies. Despite the common Soviet history, notable differences emerged between the two most populated countries of the region, Kazakhstan and Uzbekistan.

# 3.2. Governance approaches in independent Kazakhstan and Uzbekistan

Since independence, both Kazakhstan and Uzbekistan have been ruled by long-standing presidents who had been appointed as party leaders already during the late Soviet Union. However, referring to popular perceptions, Adams and Rustemova (2009, p. 1272) described state leadership in Kazakhstan as "managerial, flexible and pragmatic", whereas Uzbekistan's government was seen as "paternalistic and dogmatic". The authors' review of the recent academic literature suggests that these attributes of governmentality in both countries may reflect historic agro-ecological characteristics of the two nations:

"The nomadic Kazakhs had loose governmental structures that required consensus among various leaders, thus permitting them considerable autonomy, whereas sedentary societies such as that of the Tajiks and Uzbeks ... required strong central control, rewarding submission to the needs of the group, which leads to monitoring and control over individual behaviour. ... State centralisation in Kazakhstan may also be hampered by the vastness of the territory and low density of Kazakhstan's population, ... [which] led to an elite at the time of independence that was divided ethnically and regionally fragmented, pulling the state in various directions and resulting in a greater diversity of policy and greater pragmatism". On the other hand, "Uzbekistan's dense rural population and the distribution of water for the irrigation-dependent agriculture that makes up a large part of Uzbekistan's economy make it a 'hydraulic economy'" (p. 1274).

We concur with Adams and Rustemova that such historical determinism should be critically scrutinised, yet the agricultural reform paths chosen in both countries after independence and subsequent scholarly analysis lend some support to the general tendency (Table 1). Kazakhstan followed a course of gradual liberalisation of agriculture, dismantled the former collective farms and introduced private land ownership in 2003 (Petrick & Pomfret, 2018). In South Kazakhstan province, currently about half of the land is used by individual farms. The remaining land remains in state farms or private agricultural enterprises. On average, individual farms in South Kazakhstan cultivate much less land than similarly organized farms in the rest of the country, about 6 hectares of arable land per farm. A private cotton export sector had emerged in the 1990s that re-attracted government attention only recently (Petrick et al., 2017).

To the contrary, Uzbekistan left the existing state administration of cotton production widely intact and sweepingly introduced private farms only in the 2000s (Pomfret, 2008). This combination created a very particular Uzbekistani individual farmer who "has to bear the contradictions of being a state-steered, but privately owned, family managed enterprise" and who faces indirect taxation for production of state order crops such as wheat and cotton (Trevisani, 2007, p. 150). On a more general level, in Uzbekistan, "the state is still perceived by the people as the most legitimate organization for meeting their needs. Fundamental respect for the state as a legitimate representative institution is maintained in the minds of the people and is rooted in the Soviet-era political traditions and mindset in which the government was expected to provide an adequate living standard while the people did not challenge its authority" (Dadabaev et al., 2017, p. 17). The traditional institution of the Uzbekistani neighbourhood community (mahalla) underwent a gradual transformation that turned it into a hybrid organisation increasingly integrated into official legislation and co-opted by the government to exercise control over its citizens. This process started under Soviet rule and was further promoted after political independence (Dadabaev, 2017a; Sievers, 2002).

#### 3.3. The advent of Integrated Water Resource Management

Under the influence of international donors, both Kazakhstan and Uzbekistan considered the introduction of IWRM principles to tackle the long-standing challenges in irrigation management (Dukhovny & de Schutter, 2011; Zinzani, 2015). IWRM as a policy framework emerged from the principles endorsed by the International Conference on Water and the Environment held in Dublin in 1991 ("Dublin principles"). Found in several variations in the literature, the main prescriptions of IWRM include that (a) as a finite resource, water should be managed within natural hydrologic boundaries of rivers or catchment areas, (b) decisions about water management should involve the participation of all users at the lowest appropriate level, and (c) water should be treated as an economic good (Woodhouse & Muller, 2017; Zinzani, 2015). In Central

**Table 1** The two study sites in comparison.

	Maktaaral (Kazakhstan)	Samarkand (Uzbekistan)
Historical water management practices	Soviet land & irrigation development, water bureaucracy	Ancient irrigation systems based on communally accountable water masters, widely deformed during Soviet rule
Post-independence strategic role of agriculture	Production widely liberalised, emergence of a private cotton chain, recent subsidy increases	Cotton & wheat considered strategic crops, state-mandated delivery quotas, price controls
Land tenure	Private land ownership possible, long-term leases of state land	Long-term leases, state-mandated land allocations to strategic crops
Farm restructuring	Dissolution of state farms in early 1990s, av. cotton farm has 6 ha of land	Land distribution after 1998, reconsolidation after 2008, av. cotton farm has about 60 ha of land
Water governance	Formation of water user associations in 1990s, state water agency	Partly dysfunctional water user associations est. after 2003, central planning of water allocation prioritizing irrigation of strategic crops

Source: authors

Asia, donors but also governments supported the establishment of Water Users Associations (WUAs) as a key strategy of IWRM (Abdullaev & Rakhmatullaev, 2013; Barrett, Feola, Khusnitdinova, & Krylova, 2017). Implemented at different scales, often within the boundaries of former collective farms, donors envisioned WUAs as self-governing bodies of water users promoting the democratisation of water management, improving water use efficiency and lowering costs and defusing conflicts (Veldwisch & Mollinga, 2013).

Again, Kazakhstan introduced WUAs earlier than Uzbekistan and went further in granting them autonomy from state administration. However, local implementation proved difficult in either of the countries, as top-down government initiatives often conflicted with donor interests favouring bottom-up mobilisation of water users, and because of the rapid increase in the number of individual farms, changes in cropping patterns, generally poor financial and technical capacity of the new organisations, lacking leadership skills, and the persistence of mandatory state deliveries in Uzbekistan (Abdullaev & Rakhmatullaev, 2013; Barrett et al., 2017; Hamidov, Thiel, & Zikos, 2015; Veldwisch & Mollinga, 2013).

#### 4. How field experiments capture context and inform policy

#### 4.1. The role of cultural context

Because they allow the isolation of individual factors influencing cooperative outcomes while still providing a contextual frame to real-world decision makers familiar with that context, field experiments have become increasingly popular among social scientists (Baldassarri & Abascal, 2017). Within a spectrum ranging from laboratory experiments to observational studies, researchers conducting field experiments thus steer a middle ground between internal validity (does the study provide an unbiased estimate of a causal effect?) and external validity (does the effect prevail in other contexts too?). In contrast to laboratory experiments, field experiments are conducted with subjects belonging to a target population of interest to the study question, often in or near their place of residence. Experiments are framed by making explicit how the task and information set offered to participants relates to their everyday practice. In this way, contextual triggers and heuristics attached to the field setting are captured that may substantially influence behaviour in the experiment (Harrison & List, 2004).

Of course, even a field experimental setting abstracts from the real life of participants. Combining experimental results with other methods and complementary data may ease this constraint. By including data from post-experimental surveys into a regression analysis of experimental cooperation outcomes, Cárdenas and Ostrom (2004) show that contextual variables indeed do influence how people decide in field experiments – such as demographic or group characteristics. Our results below support this finding.

Field experiments are also used to study the effect of varying cultural context explicitly. A fixed experimental design allows controlling some of the incentives to which subjects are exposed, while the choice of the field setting serves to capture the cultural context prevailing in that particular setting and thus introduces cultural variation into the experiment. In this way, Henrich et al. (2004) studied the effect of culture on pro-social behaviour among humans in fifteen indigenous societies. Talhelm et al. (2014) compared the behaviour of students originating from two culturally different parts of China. Again, while culture is an amorphous concept, controlling for observable individual or group characteristics helps to pinpoint what aspect of culture is actually studied and how its influence could be separated from other confounders.

#### 4.2. Field experiments and policy evaluation

Roth (1995) distinguishes three uses of experimentation: (a) "speaking to theorists", (b) "searching for facts" and (c) "whispering in the ears of princes". The latter, informing policy makers, has been a recurrent aim of experimental work, although at different levels of abstraction. A recent literature drawing on randomised control trials (RCTs) to test specific policy packages in developing countries declares upscaling as a major goal (Banerjee et al., 2016). Many other studies engage in a dialogue between theory, empirics and policy making at a more abstract level. Challenging theoretical propositions may call into question the very foundations of certain policy approaches. For example, evidence on prosocial behaviour in field experiments suggests that command and control may not be the only or even best policy option to avert the "tragedy of the commons". At the same time, to what extent members of a certain community in fact voluntarily engage in the provision of public goods is a largely empirical question to which standardised experiments can give a meaningful answer (Cárdenas et al., 2011). Knowing which sort of stylised intervention promotes pro-sociality in a given context may give important hints for specific policy instruments to be developed in a later step. Moreover, experimental evidence suggests that some interventions may even have counterproductive effects and that small differences in institutional design may result in very different aggregate outcomes (Bowles, 2008).

#### 4.3. Field experiments and IWRM in Central Asia

Our experimental setting described below aims precisely at this stylised level that allows validating behavioural assumptions in a given cultural context and tests their implications for the viability of policy approaches. We take issue with the second and third IWRM prescription by examining the willingness of water users to contribute to the maintenance of irrigation infrastructure in different policy and cultural settings. The experiments draw on the idea that water is an economic good the reliable access to which requires investment, involving costs and benefits. Specifically, we investigate how real water users engage in a process of local selfgovernance that is influenced by different policies. In our "communication treatment", we give farmers the opportunity to deliberate their options, revise their behavioural strategies based on new information and collective learning, and thus participate in local decision making. This process is "integrated" in the sense that it takes into account the water needs of both up-, mid-, and downstream users (Schlüter, Hirsch, & Pahl-Wostl, 2010, p. 622). We test the effect of such a policy design against the alternatives of "no communication" and "penalties" levied by a local "enforcement agent". While this experimental setting abstracts from many complexities of real world policies, we nevertheless believe that it provides useful insights into which policy principles do or do not lead to the desired results of decentralised water management in Central Asia.

#### 5. Empirical approach

In Central Asia, attempts to analyse local cooperation have either focused on the description of social institutions such as clans or neighbourhood committees or, in rare cases, devised survey instruments (e.g. to measure "social capital" as in Radnitz, Wheatley, & Zürcher, 2009). At the same time, in addition to inevitable logistical issues, these efforts are regularly hampered by problems of official censorship, hostility of authorities towards independently conducted polls, and social expectations levied on respondents to please the authorities (Dadabaev, 2017b). Given

these possible constraints, our empirical study described next is an attempt to utilise the methodological advantages of field experiments in a Central Asian setting.<sup>1</sup>

#### 5.1. Core hypotheses

Our review of the literature on the effects of policy treatments on cooperation levels leads us to the following hypotheses to be tested in a field experimental setting:

H1: Communication increases the cooperation of water users.

**H2:** Penalties increase the cooperation of water users.

Based on the idea that Uzbekistan has a much longer tradition of local water cooperation than Kazakhstan, we posit:

**H3:** Water users in Kazakhstan make lower contributions to the common pool than users in Uzbekistan.

However, as the literature considers Kazakhstan to be associated with a more liberal and decentralised regulatory environment, whereas Uzbekistan seems to host more citizens that could be labelled as "state-believers", we suggest that:

**H4:** Communication has a stronger positive cooperation effect in Kazakhstan.

**H5:** Penalties have a stronger positive cooperation effect in Uzbekistan.

In the following, we subject these hypotheses to empirical scrutiny by using unique experimental data from irrigated areas of Maktaaral (South Kazakhstan) and Samarkand (Uzbekistan).

#### 5.2. Experimental design

We replicated the irrigation game experiments of Cárdenas et al. (2011) with a total of 235 farmers from twelve villages in pen and paper conditions (see Appendix 1 for details on the field setting). The framing of the experiment was around water management and we assume that it was not difficult for the participants of the experimental sessions to understand the task. The irrigation game captured the characteristic of the sequential access of users to nonstationary and storage-impossible canal irrigation systems. One session with one group consisted of five players and each game continued for 21 rounds in total. The anonymity of all players' decisions was provided with the use of experiment cabins, which isolated the players from each other. The participants noted their decisions on the decision sheet they had in their hands, which was collected after each round.

Before each round we provided each player with ten coupons of endowment. In each round the players had to make two decisions concerning the creation of irrigation infrastructure and water use respectively. Both their investments and their earnings based on their water use decisions were expressed in coupons. They were provided with information tables concerning the collective investment level implying a certain amount of "water minutes" made available to users and concerning the water use amounts with their respective crop-earnings in the form of coupons (Appendix 2)

We instructed the participants to make decisions on the endowment allocation. They could allocate the coupons across two options, namely to their private account or to their collective "public fund" which would then be used for the maintenance of the water infrastructure they were using to extract water for their crop production. The returns from these two accounts were constructed in a way to ensure that the situation symbolized a public good dilemma with multiple equilibria. Higher collective investment

means more water is available to the community of users. Under the experimental conditions, keeping everything in a private account is a best response Nash equilibrium, but if everyone contributes their endowments towards the public fund, then the socially optimum outcome is achieved. If the previous is the risk dominant equilibrium then the latter is the payoff dominant equilibrium.

We announced to the players how much they had collectively invested and how much water was available for their aggregate use. Then the next stage of the game started, the "appropriation" stage, where participants needed to make independent decisions on water extraction. Players were randomly assigned locations, symbolized by the first five letters of the alphabet (A, B, C, D and E). A was the head-end user, E the tail-end water user. These letters represented the order of the players' access to the resource. Water extracted by the head-enders was not available to tail-enders.

We assigned baseline and treatment groups. The baseline groups did not communicate and did not face penalties (see Appendix 2 for more details). Through these experiments we studied the influence of communication and sanctioning on cooperation in public good dilemma. The experimental groups were treated with communication, low and high penalties. In the communication treatment, the groups were allowed three minutes to talk to each other before each round. During the penalty sessions, equal water sharing norms were established and norm-obedience was monitored with a probability of one over six. If normviolation was detected in a low-penalty treatment case, then one of experimental administrators took the role of an "enforcement agent" and publicly withdrew the excess earnings from the player. In the case of a high penalty, the violator's excess earnings and an additional six coupons were subtracted from his or her revenue column. This procedure abstractly resembled the way WUAs were introduced in our study sites. While local users policed themselves under both treatments, they could engage in fully endogenous participation only in the communication treatment. The penalty level was dictated from outside, reflecting actual practice in Kazakhstan and Uzbekistan. Treatments started in the 12th round so that we were able to do both within group and between group comparisons.

#### 5.3. Econometric model

To test our research hypotheses, we estimated the following regression model using ordinary least squares (OLS):

$$y_i = x_i'\beta + \varepsilon_i$$

where  $y_i$  is the i'th player's cooperation level represented in the experimental observations as the share of his/her coupon endowment contributed to the public irrigation maintenance fund.  $\mathbf{x}_i'$  includes treatments, country and control variables described in Table 2.  $\beta$  is a vector of parameters to be estimated and  $\varepsilon$  is an independently and identically distributed error term.

The coefficients of the treatment and country variables allow testing H1–H3. We included interaction terms involving the treatment and country variables into one regression specification to test H4 and H5. All other variables serve as control variables which were partly taken from a post-experimental survey.

## 6. Results

### 6.1. Description of participants and outcomes

We conducted the irrigation game sessions among water users in six villages in Maktaaral and in six villages in Samarkand, from October to December 2016. Almost all of the participants were

<sup>&</sup>lt;sup>1</sup> In any of the post-Soviet republics, field experiments have rarely been used to investigate questions of natural resource management so far. In a pilot study of 20 farmers conducted in Uzbekistan, Roßner and Zikos (2018) provide evidence that group-endogenous rule formation may improve cooperative outcomes in a context of water management.

 Table 2

 Definition of variables and descriptive statistics of the experimental data.

Variable name		Maktaaral (Kazakhstan)			Samarkand (Uzbekistan)			
	mean	sd	min	max	mean	sd	min	max
Individual endowment share contributed to the public fund %	0.59	0.31	0	1	0.51	0.28	0	1
Round	10	6.03	0	20	9.95	6.07	0	20
Others' contribution in preceding round %	23.69	7.31	4	40	20.40	5.97	2	40
Relative share of extraction in preceding round %	0.20	0.17	0	2.17	0.20	0.25	0	1
Experimental location $[5 = A1 = E]$	3.02	1.42	1	5	3	1.42	1	5
Individual deviation in cotton land share from the group average <sup>a</sup>	-0.04	0.30	-0.78	0.54	< 0.01	0.09	-0.31	0.32
Individual deviation from group's average land size (ha)b	-0.08	11.30	-31.87	63.11	-0.02	22.92	-58.01	131.48
Actual position: Upstream (0/1)	0.27	0.45	0	1	0.33	0.47	0	1
Actual position: Midstream (0/1)	0.43	0.50	0	1	0.28	0.45	0	1
Education (years)	15.03	3.24	9	18	13.34	2.95	11	18
Household size (#persons)	6.50	2.86	2	20	6.61	2.51	2	21

Notes: N = 2363 (2484) in Maktaaral (Samarkand), based on group-wise non-missing observations.  $^{a}$ Individual deviation in cotton land share from the group average =  $c_{ij} - \bar{c_j}$  where  $c_i$  is i's share of cotton in total land (in real life) and  $\bar{c_j}$  is the mean cotton share in group j;  $^{b}$ Individual deviation from group's average land size =  $l_{ij} - l_{j}$  where  $l_{ij}$  is i's farm land size (in real life) and  $\bar{l_j}$  is mean farm land size in group j.

Source: Authors.

involved in crop production with an average farming land size of 10.5 ha in Maktaaral and 37 ha in Samarkand (Table 3). Out of 120 participants in Samarkand only two were women. In Maktaaral, 15 of the 115 farmers that took part in the irrigation game sessions were female. The average ages of the farmers in the Maktaaral and Samarkand sample were 40 and 42 respectively. More than 54% of Maktaaral farmers and 28% of Samarkand farmers possessed a university degree in our sample.

**Table 3** Description of the participants.

Characteristics	Maktaaral	Samarkand
Upstream (%)	27.42	33.45
Midstream (%)	43.42	28.14
Downstream (%)	30.94	42.59
Male (%)	86.75	98.31
Education level:		
Incomplete secondary (9 year school, %)	0.85	0
Secondary general (11 year school, %)	18.45	35.19
Secondary professional (vocational school, %)	26.66	36.63
Higher (University degree, %)	54.04	28.18
Land endowment per farm (mean, ha)	10.57	37.00
Age (mean, years)	40.39	41.78
Household size (mean, people)	6.50	6.62
Count of observations	2363	2484

Source: Authors based on post-experimental survey data.

The average contribution patterns were different across different treatment sessions and rounds (Table 4). The contributions of the players decreased over time in both study areas when no penalties and no communication were enacted. When the players were allowed to communicate with each other, the average share of endowment contribution to the public fund increased. This was not the case for either of the penalty treatment games, but rather the average share of endowment contribution continued to decrease even after the introduction of equal sharing rules with low and high penalties (Appendix 3).

The irrigation game sessions produced a total number of 4847 observations. These observations are nested within one player and players within sessions, sessions within villages and villages within countries. In order to capture these aspects of the data, we included fixed effects for countries and villages in the regression models. The identity and group layer variables-characteristics of players during the 21 rounds of the game do not change and they thus control for fixed session effects.

Table 5 presents the regression results of three OLS models. Model 1 represents the simplest specification including the treatments and a direct country effect. Model 2 adds country and treatment interaction effects to the specification. Model 3 keeps the treatments but replaces the country effects by village level fixed effects. All models generate insights about hypotheses H1 to H3, while model 2 specifically addresses H4 and H5. In the following

**Table 4**Average individual contributions to the public fund across session phases and treatments.

	Maktaaral	Percentage change between two sets of rounds	Samarkand	Percentage change between two sets of rounds
Baseline sessions Baseline, rounds 1–11 Baseline, rounds 12–21	0.64** 0.58**	-9.38%	0.52*** 0.45***	-13.46%
Communication sessions Baseline without communication, rounds 1–11 Communication, rounds 12–21	0.63 0.66	4.76%	0.49*** 0.61***	24.49%
Low-penalty sessions Baseline without low penalty, rounds 1–11 Low penalty, rounds 12–21	0.59 0.56	-5.08%	0.52** 0.47**	-9.62%
High-penalty sessions Baseline without high penalty, rounds 1–11 High penalty, rounds 12–21	0.55 0.50	-9.09%	0.52* 0.48*	-7.69%

Notes: t-test significance level: "1%, "5%, 10%: test on the equality of mean values of the 1-11 and 12-21 rounds of respective games.

**Table 5**Regression results of the individual endowment share contributed to the public fund.

	Model 1: Pure country effects	Model 2: Interacted country & treatment effects	Model 3: Village effects
Round	-0.003***	-0.003***	-0.004***
	(-3.93)	(-3.80)	(-5.35)
Communication treatment	0.100***	0.118***	0.134***
Low penalty treatment	(6.37) 0.004	(5.66) 0.005	(8.87) -0.002
bow penanty treatment	(0.24)	(0.26)	(-0.14)
High penalty treatment	-0.016	0.010	-0.020
	(-1.11)	(0.56)	(-1.46)
Others' contribution in preceding round %	0.007*** (10.31)	0.006***	>-0.001
Relative share of extraction in preceding round %	0.116***	(10.16) 0.115***	(-0.41) 0.108***
netative state of entraction in preceding round is	(5.05)	(5.03)	(4.78)
Experimental position $[5 = A1 = E]$	0.018***	0.019***	0.017***
	(5.29)	(5.30)	(5.12)
Individual deviation in cotton land share from the group	0.096***	0.095***	0.092***
average Individual deviation from group's average land size	(4.81) -0.001***	(4.82) -0.001***	(4.73) -0.001***
individual deviation from group's average land size	(-3.36)	(-3.35)	(-3.46)
Actual position: Upstream	-0.010	-0.010	0.004
	(-1.00)	(-1.00)	(0.34)
Actual position: Midstream	0.021**	0.023**	0.018*
Education (years)	(2.07) -0.005***	(2.28) -0.005***	(1.78) -0.007***
Education (years)	(-3.40)	(-3.34)	(-4.88)
Household size (#people)	-0.002	-0.002	-0.002
	(-1.45)	(-1.41)	(-1.08)
Engbekshi Village (0/1)			0.145*** (6.50)
Zhanazhol Village ((0/1)			0.313***
			(13.64)
Dostyk Village (0/1)			0.201***
Leterne de Willers (O(1)			(9.94)
Intymak Village (0/1)			0.391*** (18.21)
Maktaly Village (0/1)			0.145***
			(7.12)
Kyzylkum Village (0/1)			0.183***
Felt Levels of Ville of (0/1)			(8.49)
Eski Jomboy Village (0/1)			0.255*** (12.28)
Juriat Village (0/1)			0.199***
			(9.99)
Qochqor–Torayev Village (0/1)			0.069***
Automosli Villago (0/1)			(3.54)
Aytamgali Village (0/1)			0.162*** (8.45)
Dehkanabad Village (0/1)			0.136***
			(7.00)
Kazakhstan (0/1)	0.067***	0.08***	
Kazakhstan * Communication treatment	(7.62)	(7.55) -0.037	
Kazakhstan * Low penalty treatment		(-1.37) -0.004	
Kazakhstan * High penalty treatment		(-0.15) -0.058**	
Constant	0.393***	(-2.23) 0.386***	0.427***
Observations	(13.56)	(13.28)	(13.77)
Observations R-squared	4847 0.092	4847 0.093	4847 0.154

Robust t-statistics in parentheses; \*\*\*p < 0.01, \*\*p < 0.05, \*p < 0.1.

we discuss, in turn, the results on the core hypotheses, further determinants of cooperation, and village effects.

## 6.2. Communication, sanctioning and country effects

In the context of our study, the communication treatment tests whether self-organized cooperation in irrigation water management evolves if participants are allowed to talk to each other (H1). We found a positive effect of the communication treatment on the individual's decision to cooperate in the form of investing more in the public fund. The significantly positive effect is observable in all three models presented in Table 5, so that H1 is clearly confirmed. The participants were hence able to use the repetitive interactions to enhance their understandings of the game settings, and devise informal and internal agreements on strategies for dealing with norm violations, with

a direct effect size of between 10 (Model 1), 12 (Model 2) and 13 (Model 3) percentage points.

H2 entails the hypothesis that penalties induce cooperative behaviour. None of the three regression models allows rejecting the hypotheses that any of the direct low or high penalty effects were equal to zero, so that the evidence speaks against H2.

Model 1 provides an estimate of the direct country effect undisturbed by interaction terms and village effects. It suggests that users from Kazakhstan were contributing 6.7 percentage points more on average than the Uzbekistani users. This result provides evidence against H3.

To test H4 and H5, we used the coefficients of the interacted variables from models 2 to estimate the treatment effects by country, employing the delta method to calculate the standard errors of the compound effect (Table 6). In contrast to what we hypothesized, the effect of the communication treatment in Maktaaral was positive but smaller in size than in Samarkand (H4). Uzbekistani participants contributed 11.8 percentage points more under communication, whereas Kazakhstani players contributed only 8.1 percentage points more. That is, H4 is not supported by what we see in Table 6.

We did not find evidence of sanctioning effects, whether positive nor negative, on the decisions by Uzbekistani participants (H5). However, high penalties produced a significantly negative effect in the Kazakhstan sessions. Other than in Tenbrunsel and Messick (1999) and Cárdenas et al. (2011), high penalties were thus less effective than lower ones.

Our evidence thus calls into question the validity of H5, positing higher contributions under penalties. While we detected no positive penalty effects on cooperation in Uzbekistan, high penalties even crowded out contributions by Kazakhstani users (Table 6). Therefore, the externally introduced equal resource sharing rules with imperfect monitoring and enforcement mechanisms did not improve cooperation among participants in Kazakhstan, but rather deteriorated it.

#### 6.3. Further determinants of cooperation

With more repetition of the interactions, the players learn about the rules and the material consequences of particular actions and, with time, what Cárdenas and Ostrom (2004) call internal game payoffs converge with the external game payoffs. The decisions of the individuals might hence move closer towards the self-regarding Nash equilibrium as the rounds continue (Isaac, McCue, & Plott, 1985). We found evidence of a small learning effect across all three models in Table 5, around -0.3 and -0.4 percentage points.

According to estimates in models 1 and 2 when the participants experienced a higher contribution from the rest of the group in the previous round, they tended to increase their own contribution in the next one. This effect is very small in size although it is statisti-

**Table 6**Treatment effects on the individual endowment share contributed to the public fund, by country.

	Model 2				
Treatments	Maktaaral (Kazakhstan)	Samarkand (Uzbekistan)			
Communication	0.081***	0.118***			
	(3.93)	(5.66)			
Low penalty	0.001	0.005			
	(0.05)	(0.26)			
High penalty	-0.048**	-0.010			
	(-2.23)	(-0.56)			

*Note*: Effects based on coefficients of interacted variables shown in Table 5. Significance level: ""p < 0.01, "p < 0.05; t-statistics in parentheses.

cally significant. Players hence seem to behave reciprocally according to two models in Table 5, contrary to the results by Cárdenas et al. (2011). We tested for interaction with the country dummy, this effect proved to be significantly different from zero, but estimates were small in size ranging from 0.006 to 0.01. According to our data, players in Kazakhstan are more reciprocal than players in Uzbekistan. Moreover, we found that water users contributed more to the public fund when they received a higher share of water available to the group in the preceding round. We attribute this effect to reciprocating behaviour (tit-for-tat) or an increased certainty farmers perceive concerning the return on their own investment.

Furthermore, we hypothesized that individual decisions depend on how much the person knows about the other participants of the game. We expected that an individual farmer whose land endowment is higher (lower) than the group's average would be less (more) cooperative. We found that indeed such mechanism seems to be at play. On the other hand, farmers with an above average share of irrigation-dependent cotton in their crop rotation contributed more.

Players who were randomly assigned higher positions with respect to water tended to contribute more of their endowments to the public fund than players in lower positions, although the effect was quite small (Table 5). The upstream water users had better access to water than the downstream users. Therefore, they were surer that their investment in the infrastructure would pay back, as argued by Cárdenas et al. (2011).

The actual position along the canal also influenced the individual decisions to cooperate. Midstream farmers tended to contribute more than both the downstream and upstream water users in all three models. This finding supports Uphoff, Wickramasinghe, and Wijayaratna (1990) stating that farmers will be more willing to participate in water self-management where water supply is relatively scarce rather than absolutely scarce or abundant. Farmers with more years of education contributed slightly less.

## 6.4. Village effects

In addition to the country effects, our data also allows a more fine-grained analysis of village-level variation in farmers' contributions to the public fund. The village fixed effects (model 3 in Table 5) include all village-invariant observable and unobservable factors. There are many possible factors contributing to a village's social capital, which are hard to define and measure. The village fixed effect captures those effects without having to define or measure them explicitly. While we cannot separately isolate the effects of such different factors, complementary information on the villages allows us to speculate about some of the driving forces, including relative location at the canal, ethnic composition, the role of the cotton mandate, and other instances of local cooperation.

We list the average contributions by village relative to the lowest ranking village, Chimboy in Samarkand province, in Table 7. The average contributions are taken from model 3 in Table 5 and are thus purged from individual player characteristics as included in the regression. As Table 5 reports, the differences to the reference village are all significantly different from zero at the 1% level. The difference can be up to 39 percentage points (as for Intymak village). We ranked the villages according to their location along the canal, starting from the head end in both study sites, to qualitatively assess the relation between actual canal location and experimental cooperation levels. In fact, no clear pattern appears, thus calling into question arguments by Wade (1988, p. 163) that tail-end users are more inclined to cooperate as water is scarcer than at the head end (Table 7).

**Table 7**Village effects.

Villages listed	Average contribution	Remarks on village
according to their order	relative to lowest	characteristics
along the canal,	ranking village (from	characteristics
starting with head end	regression table)	
Maktaaral		
Engbekshi	0.145	Slavic settlement
3		established in 1900;
		relatively heterogeneous
		ethnic composition
Zhanazhol	0.313	
Dostyk	0.201	Ethnically homogeneous
	0.004	Tajik village
Intymak	0.391	Village name means "solidarity" in English
Maktaly	0.145	solidarity in English
Kyzylkum	0.143	
3 3	0.103	
Samarkand	0.255	Free from state cotton
Eski Jomboy	0.255	order
Juriat	0.199	Free from state cotton
juriat	0.155	order
Qochqor-Torayev	0.069	Ethnically distinct,
		called "Arab village" by
		outsiders
Chimboy	0 (=reference village)	Relatively poorest
		quality of roads among
		all villages
Aytamgali	0.162	
Dehkanabad	0.136	

Source: authors.

Moreover, we added a couple of remarks on village characteristics that we discovered during the field study. Ethnically heterogeneous or distinct villages (Engbekshi, Dostyk, Qochqor-Torayev) tend to display lower cooperation scores, thus lending some support to the view that ethnic fractioning may jeopardize cooperation (Khwaja, 2009). The extent of ethnic heterogeneity and associated social distance among members may lead to a lower level of social interactions and thus weaker social capital. Ineffective mutual monitoring and difficulties in enforcing sanctions in ethnically diverse communities might encourage free-riding (Miguel & Gugerty, 2005). The direction of causality can also be reverse, however, implying that ethnic homogeneity of a community results from historical patterns of social interactions and cooperation within that community. For example, ancient cooperation

in irrigation led to the formation of Uzbek as a sedentary culture, whereas more autonomous Kazakhs remained nomads. Even in the short run, higher cooperation within a given community may result in ethnic sorting processes.

Engbekshi was called "Slavyanka" ("Slavic") until 1993. According to local sources, it was founded in 1900 under Tsarist rule, when Slavs, Tatars, Greeks and Koreans were settling in the area. After the collapse of the Soviet Union, the share of the non-Kazakh population declined, although the old name remains in use among local people. We had particular difficulty in engaging players for the sessions in this village and even had to cancel one session (Table 8).

On the other hand, an ethnically homogenous village representing the majority group, Intymak (meaning "solidarity" in English), displays the highest cooperation score. Farmers voluntarily organised themselves into groups in front of the experiment venue, waiting for us to finish the session and asking us if we can run another session with them. In Chimboy, the low cooperation levels demonstrated during the experiments were also reflected in the exceptionally poor shape of the transport infrastructure. However, the absence of the cotton order in Eski Jomboy and Juriat did not seem to have a noticeable effect on cooperation levels. These observations don't provide conclusive evidence but should rather be taken to stimulate further research.

#### 7. Conclusions

Based on unique field experimental data from agricultural water users in Maktaaral (Kazakhstan) and Samarkand (Uzbekistan), we found that endogenous cooperation can be stimulated by a regulatory environment that enables more autonomous decision making (as in post-independence Kazakhstan). An experimental treatment that proxies the participation principle of IWRM promoted cooperation both in Kazakhstan and Uzbekistan. Starting from a higher ex-ante cooperation level, the policy effect was lower in Kazakhstan. Under a treatment allowing face-to-face communication in the group, the players consistently contributed more than 60 per cent of their endowment to the public fund. The average contribution level under communication among Kazakhstani water users (66 per cent) was in fact identical to the one found by Cárdenas et al. (2011) for Colombia using the same experimental setting. While contribution shares in Uzbekistan were slightly lower (61 per cent), they still exceeded the ones reported by Cárdenas et al. for Kenya (47 per cent).

**Table 8**Study sites and session schedule.

Province District	Relative location within Village the study area	Village	Average contributed share of endowment	Number of sessions per village	Number of participants per village	Sessions per treatment				
						В	С	L	Н	
South	Maktaaral	Head	Engbekshi	0.506	3	15	1	1	0°	1
Kazakhstan		Head	Zhanazhol	0.674	4	20	1	1	1	1
		Mid	Dostyk	0.546	4	20	1	1	1	1
		Mid	Intymak	0.739	4	20	1	1	1	1
		Tail	Maktaly	0.507	4	20	1	1	1	1
		Tail	Kyzylkum	0.548	4	20	1	1	1	1
Samarkand	Jomboy	Head	Eski Jomboy	0.627	4	20	1	1	1	1
		Head	Juriat	0.562	4	20	1	1	1	1
	Pastdargom	Mid	Q. Torayev	0.441	4	20	1	1	1	1
		Mid	Chimboy	0.371	4	20	1	1	1	1
	Payariq	Tail	Aytamgali	0.527	4	20	1	1	1	1
		Tail	Dehkanabad	0.503	4	20	1	1	1	1
			Total		47	235	12	12	11	12

Notes: B: Baseline; C: Communication; L: Low-penalty and H: High-penalty.

One Low-penalty session was cancelled in Engbekshi. We scheduled 3 times, but we could not attract enough farmers every time.

When farmers were allowed to self-organise, they achieved higher levels of cooperation as a result of bargaining during their group deliberation. Following our evidence, Central Asian farmers are able to design rules endogenously that lead to higher earnings and better enforce rules that induce cooperation. As in real life, where not all bargaining generates more effective rules, not all communication sessions resulted in enhanced cooperative outcomes

Our findings do not support the idea that historic irrigation patterns or ancient management practices constitute long-term determinants of local water cooperation today. While Samarkand has a much longer tradition of decentralised water management, current cooperation levels were actually higher in our Kazakhstani site.

Our results imply that penalties have little effect in an environment described as paternalistic and state-centred (represented here by Uzbekistan). In a more liberal environment (as in Kazakhstan), high penalties for defectors may even crowd out voluntary contributions.

In addition, strong village-level effects suggest that idiosyncratic local characteristics such as ethnic composition or norms of cooperation may be more decisive for cooperative outcomes than policy blueprints imposed from outside.

The results presented here thus call into question an emerging literature arguing that historic agricultural practices play a crucial role for understanding current-day cooperation outcomes (Talhelm et al., 2014; von Carnap, 2017). However, the findings support the idea that policies entrusting local users with a degree of autonomy and scope for local interaction do work in Central Asia. As this effect was stronger in the Uzbekistani site characterised by a more constrained and hierarchical real-world policy environment, the results even suggest that the potential for local cooperation is similar in both places. While this finding is borne out by many empirical studies worldwide (such as quoted in Ostrom et al., 1994 or Cárdenas et al., 2011), we experimentally demonstrate here that it also holds for post-Soviet Central Asia.

International observers repeatedly recommend that Central Asian water administrators should strive to revive ancient principles of local water cooperation and management in the region (Abdullaev & Rakhmatullaev, 2013; O'Hara, 2000). In our Maktaaral site, the only notable tradition of water management is due to the Soviet water bureaucracy, but still the cooperation levels are higher today than in ancient Samarkand. This insight suggests two conclusions: First, whatever historically beneficial management practices may have prevailed in Samarkand, they were muted or even revoked by a century of top-down administration and thus assimilated to practice elsewhere in the Soviet Union. Second, history is not predetermining the future; current water management can be policed and there are more or less conducive ways to do so.

In Central Asia, it appears that productive ways of water governance need to be re-invented and turned into going practice once again. As shown above, twenty-five years after national independence, both Kazakhstan and Uzbekistan display a decisively mixed record of experimenting with such new (or renewed) practices and policies. The results of a single experimental study are in no way sufficient to fully identify the behavioural trend of Kazakhstani or Uzbekistani water users as a whole. Our results, however, provide us with a basis for informed speculation. The evidence provided here supports the view also advocated by international donors that decentralised and participatory water management for example in WUAs under a regime of IWRM can be viable. While the complexity of administering such governance systems greatly exceeds the stylised forms of interaction captured in field experiments, our results nevertheless convey the message that greater

autonomy for water users enabling their truly endogenous organisation will evoke higher individual contributions to the local common good. However, the substantial heterogeneity in individual contributions apparent at the village level also signals a warning that one-size-fits-all approaches to local cooperation are unlikely to succeed.

#### Acknowledgements

We are grateful to Iskandar Abdullaev, Saule Burkitbayeva, Frederike Klümper, Richard Pomfret, Max Spoor, and two anonymous referees for their comments on previous versions of the manuscript. Aneeque Javaid, Jens Rommel, Mathias Kloss, Nozilakhon Mukhamedova, Sebastian Schiek, and Zhanli Sun supported our study at various stages with their hints and ideas. Hayley Moore assisted in language editing. We acknowledge the support by Begim and Beibit Serikovs in organizing field experiments in Maktaaral. Ibragim Ganiev, Shavkat Hasanov, and Husniddin Pardayev of Samarkand Agricultural Institute supported the organization of field experiments in Samarkand. Representatives of local government authorities (akimat/hokimyat) in Maktaaral, Payariq, Pastdargom and Jomboy facilitated our field study. The study was conducted in the framework of a research project "Institutional change in land and labour relations of Central Asia's irrigated agriculture" (AGRICHANGE) funded by the VolkswagenStiftung within the funding initiative "Between Europe and the Orient - A Focus on Research and Higher Education in/on Central Asia and the Caucasus". We gratefully acknowledge this financial support.

# Appendix 1. Field and project setting, selection of regions, villages, participants

We selected twelve villages in total for the experimental sessions. The selection of the villages in both Maktaaral and Samarkand was based on one common criterion: the relative location of the village with respect to the main surface irrigation source. We conducted the experiments in Kazakhstan during October and November of 2016 and in Uzbekistan during November and December of 2016. The team of experimenters consisted of the first author and a local moderator who explained the rules and regulations of the game to the participants and assistants.

After deciding on the particular village set in each country, we met with district level authority representatives to introduce ourselves and explain our objectives and request official permission for our activity in their territory. Once the formal matters were resolved, we paid a visit to all the villages on our list. During these initial introductory visits, we contacted local village leaders and explained them the context of our study and requested their support in communicating this message to local farmers. In this way, we created a preliminary schedule of our field trip, during which the experimental sessions needed to be accomplished in each village. Essentially, recruitment took place through word of mouth, but it was always sourced from the local leader. That is, we requested the village leader to announce our experiments to the farmers in his village on a particular date. This was especially useful to organize initial sessions in a new village. Then most of the times farmers, who participated in the experiments, supported us by engaging fellow farmers to take part in the next sessions in the villages.

The experiments were conducted in various locations in the villages. Sometimes it was classrooms of the village schools and technical colleges. Occasionally local village authority representatives provided us with a space from their own buildings. All sessions

were conducted with the permission of the respective local-district authorities.

Locations where experiments were conducted

*Engbekshi* – village school assigned a classroom for the experiments. It was equipped with a sufficient number of tables and chairs and a whiteboard.

Zhanazhol – village authority allocated a room from the aulakimat (village authority) building.

*Dostyk* – half of the sessions were conducted in a room located in a local WUA office. The other half of the sessions were run in a local village school classroom.

*Intymak* – the village authority allocated a room for us in its building for all sessions.

*Maktaly* – we conducted the sessions in a village authority building. The sessions which were run during the weekend were held in the private house of a local farmer.

*Kyzylkum* – we received a hall in the building of the village authority (aul-akimat).

Aytamgali – a classroom in a village school was assigned by the district authority (Payariq hokimiyat).

Dehkanabad – a classroom in the local agricultural technical college was assigned by the district authority (Payariq hokimiyat). Qochqor Torayev – a meeting room of a local machine tractor park (MTP) building was assigned by the director of the MTP. Chimboy – a classroom from a service college was assigned by the local MTP director of the village.

Juriat – a classroom from a village school was assigned by the district authority (Jomboy hokimiyat).

Eski Jomboy – a classroom from a village technical college was assigned by the district authority (Jomboy hokimiyat).

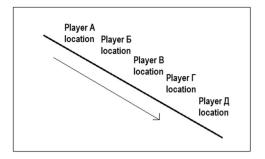
## **Appendix 2. Experimental Protocol**

Irrigation Game Baseline

- 1. Dear farmers, thank you very much for accepting our invitation and coming to this place.
- 2. This is Iroda Amirova from IAMO (Leibniz Institute of Agricultural Development in Transition Economies) in Halle, Germany and this is the group which has gathered to assist Iroda Amirova in conducting the experiment. I am \_\_\_\_\_\_, and I will be explaining all the instructions to you today. And these are \_\_\_\_\_\_ (names of other assistants) who will be assisting in the experiment.
- 3. This is a voluntary session. If you do not want to participate you can leave our session, but our request is to do so before we start the process.
- 4. We have gathered you here with the aim of conducting a research experiment. This is an exercise to understand the potential of farmers to manage irrigation systems in your area. Since Kazakhstan/Uzbekistan became independent, things have been gradually changing. Different reforms are being implemented. Such reforms are implemented in the irrigation water management sector of the country. The country is moving towards passing water management into the hands of water users like you. Because of these ongoing changes and processes in Kazakhstan/Uzbekistan, we are interested in studying the potential of water users.
- 5. Each person who takes part in the experiment will receive 2 euros (equivalent in local currency: KZT/UZS) for his/her participation. It is a payment for showing up here to the experiment.

- 6. You can earn more during the course of the experiment; the money you earn today comes from the research institute.
- 7. Why have we introduced a payment mechanism to this experiment? We wanted to have a realistic environment. We want to know what irrigation water means for crop production in Maktaaral/Samarkand. It means: if irrigation is applied appropriately, the farmer/peasant obtains a better harvest, and this means that he/she obtains better earnings. Am I right?
- 8. So our experiment wants to capture this real-life-aspect, though in a very simplified way. All details we receive today in this session will only be used for research purposes. No part of them will be available to any government agencies either in here or in Germany.
- 9. We request you to listen to the instructions very carefully. Whenever you do not understand, please just ask your question immediately, by raising your hand. Also, if you do not hear the instructions very well, let us know.
- 10. Each round of the experiment is expected to last 3–4 min. We are expecting to take 2–2.5 h of your time today.
- 11. Imagine all of you are farmers with the same sized land. And you cultivate the same crop.
- 12. In real life we know that in order to be able to irrigate our fields we need to have an appropriate irrigation system. In order to have an appropriate irrigation system we need to invest either in the form of money or labour. So this experiment is based on such real-life scenarios which are usually faced in making decisions about irrigation.
- 13. You all five are one group of water users, who use the same watercourse. You will play several rounds. Each round is equivalent to one irrigation season (figuratively).
- 14. Within this group of five, each player is randomly assigned a unique position identified in alphabetical order (Cyrillic): A, B, B, Γ, Д. (then converted in A, B, C, D, E equivalent in Latin).
- 15. By drawing concealed envelopes [an assistant distributes five envelopes to the participants in this moment] you will receive those letters. Please, without showing to others, open your envelope and see what letter of the alphabet you have received. See it and remember it please.
- 16. Now, as you may have noticed, there are folders in front of each player (on your tables). Please open that folder and you will see a first page which is a yellow colored piece of paper with the title "Player's decision and earnings in coupons". On the top of this yellow sheet you will see a line where it says: "player's position". If you remember what letter you received in the envelope (if not, then please look back and see again) please write that letter there (on the yellow page).
- 17. In the folder, you will see a name-badge with some numbers, could you please attach it so that we can see them clearly.
- 18. Before starting each round, we will distribute 10 coupons to each player. To save time, we will not distribute them physically, but they are inserted in your yellow paper. Look at that yellow paper and see the second column, there is "10" in every row. So this means that we are distributing them to you each round.
- 19. What do those coupons mean? They are our currency in the experiment. One coupon means 0.02 euro (local currency equivalent). Each round we are actually distributing to each player (0.02\*10) 0.2 euro. What to do with those coupons (with such monetary value)?

- 20. Each round you are asked to make two decisions: The first decision is about investment. That is investment of the coupons we distribute to you each round. You should decide where to invest.
- 21. There are two options of investment for every player. One is to keep in your private account. Another is to invest in the Public Fund, which will be used for the maintenance of irrigation infrastructure. Basically, whatever (amount of coupons) is not invested in the public fund it is kept in your private account.
- 22. Why do you need to invest in irrigation infrastructure? The amount of water available for you to irrigate depends on your collective level of investment. Investment in the maintenance of irrigation infrastructure means that less water is wasted. More water is available to you.
- 23. Collective investment for a group is calculated by adding the individual investment of each of you. The sum of the contribution will affect the amount of water available to the five players. Now I want to show you how it happens.
- 24. Again, look back to your folder. There you find a blue paper. In that paper you will see a table and graph. They both have the same information. Let's, for convenience, choose one of them, let's go to the table. There you will see two columns. One is the collective amount of investments made by your group. The second column illustrates the total water available to your group (in minutes). Let's say: if you altogether invest 41 coupons (all five of you) then you will have 96 min of water [SHOW IT VERY CAREFULLY, MAKE SURE EVERYONE IS UNDERSTANDING]. For simplicity sake we are using minutes instead of volumetric units of water use measures. [ASK FURTHER QUESTIONS ABOUT THE TABLE on blue sheet] We will announce your collective investment. But we will not say anything about your individual investments.
- 25. If you remember, we said each round each player makes two decisions. The investment decision was your first decision in the round. Your second decision is about your water extraction. That is your water use.
- 26. As in real life farming, here your earnings are dependent on your water use. Lets' go back to your folder. There you will see a pink paper, which has the title "Second decision". Again, there you see both a table and a graph. As it was on the blue paper, here as well both (table and graph) carry the same information. Let's go with the table as we did before [SHOW WHICH on the paper]. The first column of the table shows you how many minutes of water you used and the second column shows how many coupons you earn from your used water minutes. For example, one player uses 18 min of water, how many coupons do you earn? You earn 19 coupons. [ASK QUESTIONS TO MAKE SURE THEY EACH UNDERSTOOD the table]. This was briefly about your second decision.
- 27. Now we return to the yellow paper [SHOW IT], the paper where you wrote the letter of the alphabet. You might ask: why we need to give such a position to you? Well, you all are farmers in irrigated areas, who have a lot of experience in water use. That is, you know very well that there are always people who get access to water before others because of their position. In other words, there is always someone who is an upstream water user and someone who is a downstream water user. [DRAW THE FOLLOWING AND EXPLAIN]



- 28. So in our case, as you might have understood that player A is an upstream water user. Only after A finishes using water, can player  $\delta$  withdraw water to his field. Then comes B, then  $\Gamma$  and  $\Lambda$ . Remember, do not tell anyone your position, I mean the other players.
- 29. Now that I have somewhat introduced the main conditions of our experiment, I will provide you with an example for better understanding. For example, I am one of five players. In the envelope I received the "A" position. That is, I am the upstream water user. And [indicate another assistant] she/ he received "b". But we both don't know each other's letters. I just know my own. That is it. The round starts. The experimenter asked us to make our first decision of the first round. I need to decide where to invest my 10 coupons. [REMIND about initial endowment of each round, about 10 coupons]. I need to decide how many of the 10 coupons to invest in the public fund which then goes to the maintenance of the irrigation system we use. I will write down my decision on the yellow paper in the third column [SHOW IT]. Then all the yellow papers are collected. Here on this table [SHOW the table] everyone's investment is summed up and the group investment is written on the board. The point is that everyone knows the aggregate investment, but nobody will know what (for example) my particularindividual investment was. On the board we will write the group investment. And looking back to the blue paper we will see how much water that investment creates for our collective use.
- 30. Then the time for the second decision comes. NOW please pay attention! After the first decision, the experimenters collected the yellow paper (do you remember?), so in order for us to make our second decisions we need the yellow papers back. Those papers are returned back, BUT only one player receives his paper with such a sticker [SHOW the sticker] with water minutes available to him. For example, let's say the group investment was 42 coupons, please look to your blue paper, how many water minutes does it give? 95 right? So player A (upstream one) receives his paper with a sticker attached, where 95 is written. This means that first it is only this player's turn to withdraw water and the rest of the participants will just sit without doing anything. We have these wooden barriers in between you because of this reason, to make sure that you cannot see each other writing or not writing. So, coming back to this sticker. We said 95 min was the group's water level, player A's paper is attached with this "95" sticker. Then we will distribute the papers to the owners. So player A (who received his paper with the sticker) makes his first decision. Then we collect everyone's yellow paper. We take records for ourselves. We update the sticker. For example if

Player A used 15 min of water (95–15 = 80). We take a new sticker and write 80 minutes on it and attach it to player B's yellow paper. (Why B?, because it is the second person who can get access to the water – [show the graph]). B makes a decision then the yellow papers are collected, an updated sticker is attached to player B's paper (Cyrillic), and so on so forth, and this procedure continues until the last player A makes his water use decision. Then the next round starts.

- 31. To train ourselves, we can start with a "practice" round. You can see a row where it is written "Practice round". So we can play this round, and see if everyone has understood things correctly or not.
- 32. If you have any questions, you can also ask now. If not, we will start the round.

# [PLEASE BEFORE STARTING SHOW HOW TO CALCULATE THEIR EARNINGS]

Communication treatment (explained after round 11)

- 33. Now we would like to introduce something else to the experiment.
- 34. Before starting every round, that is, before making your first decision, we will invite you talk to each other. We will give you three minutes before each round to communicate. We will not intervene in your conversations. It is totally up to you how you lead the communication. After three minutes of communication, the same steps will follow. That is, you make your simultaneous first decision. Then the papers are collected. Then you will make your second decisions sequentially in alphabetical order.

Penalty treatment (explained after round 11)

[Either communication or Penalty treatment is played, but not both].

- 35. Now we would like to introduce something else. We will introduce a regulation.
- 36. The regulation is about the amount of water you use/extract. We say: whatever amount of water you have after your investment decision, we will divide the total water minutes by five (Total Water Minutes/5) and the result will be the norm (of equal sharing). [On the board we will write down new line "RULE\_\_\_\_minutes per person"] After the second decision is made, an inspector is sent to investigate your second (water use) decision. Our inspector will inspect you only when [SHOW THE DICE] "six" is rolled. One of our assistants [TELL THE NAMEs] will roll the dice in front of you. And if the dice shows 6 you will be checked. If you violate the normrule (which was written on the board), our assistant will tell us how much you extracted,
- 36.1 [Low-penalty-treatment] and we will subtract the extra coupons you made from the violation of the rule. We will take them back. If the dice does not roll 6, you will not be inspected.
- 36.1 [High-penalty-treatment] we will subtract the extra coupons you made from the norm violation, and in addition you will be forced to pay a fine in the form of 6 coupons.

Player's decision sheet (yellow paper) Player's position (alphabetical letter from your envelope)

Player's	Player's decisions and respective earnings							
	X	Y		Z	X-Y+Z			
Practice	of tokens (coupons) we give each round	1st DECISION: Your contribution for irrigation infrastructure maintenance	2nd DECISION: our water use (how many minutes you use water)	Your earning from water use (see how much water you used then look to the "water use" table)	Your total earning (in coupons)			
	• • •	•••	• • •	• • •	•••			

Player ID\_\_\_\_\_ Water amount resulting from collective investment – table First decision (blue sheet of paper)

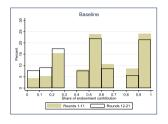
Group investment (in coupons)	Water available (in minutes)
0–10	0
11–15	5
16–20	20
21–25	40
26-30	60
31–35	75
36-40	85
41-45	95
46–50	100

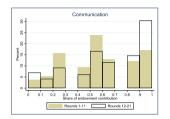
Amount of earnings (coupons) from irrigation decisions – table Second decision (pink sheet of paper)

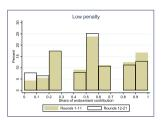
Your water extraction in minutes	Coupons earned
0–5	0
6–7	2
8–10	5
11–12	10
13–15	15
16–17	18
18-20	19
21–22	20
23-25	20
26–28	18

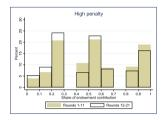
# Appendix 3. Distribution of contribution decisions across baseline and treatment games.

Fig. 1. Distribution of contribution decisions across baseline and treatment games.









Source: Irrigation game experiments in Kazakhstan and Uzbekistan

#### Appendix A. Supplementary data

Supplementary data associated with this article can be found, in the online version, at https://doi.org/10.1016/j.worlddev.2018.08.014.

#### References

Abdullaev, I., & Rakhmatullaev, S. (2013). Transformation of water management in Central Asia: From state-centric, hydraulic mission to socio-political control. *Environmental Earth Sciences*, 1–13.

Adams, L. L., & Rustemova, A. (2009). Mass spectacle and styles of governmentality in Kazakhstan and Uzbekistan. Europe-Asia Studies, 61(7), 1249–1276. https:// doi.org/10.1080/09668130903068798.

Andreoni, J., & Varian, H. (1999). Preplay contracting in the prisoners' dilemma. *Proceedings of the National Academy of Sciences*, 96, 10933–10938.

Baldassarri, D., & Abascal, M. (2017). Field experiments across the social sciences. Annual Review of Sociology, 43(1), 41–73. https://doi.org/10.1146/annurev-soc-073014-112445.

Banerjee, A., Banerji, R., Berry, J., Duflo, E., Kannan, H., Mukerji, S., et al. (2016). From Proof of Concept to Scalable Policies: Challenges and Solutions, with an Application. Cambridge MA: Harvard Kennedy School (Faculty Research Working Paper Series, 16-057).

Barrett, T., Feola, G., Khusnitdinova, M., & Krylova, V. (2017). Adapting agricultural water use to climate change in a Post-Soviet context. Challenges and opportunities in Southeast Kazakhstan. *Human Ecology*, 45(6), 747–762.

Bowles, S. (2008). Policies designed for self-interested citizens may undermine "the moral sentiments". Evidence from economic experiments. *Science*, 320(5883), 1605–1609. https://doi.org/10.1126/science.1152110.

Cárdenas, J. C., & Ostrom, E. (2004). What do people bring into the game? Experiments in the field about cooperation in the commons. Agricultural Systems, 82, 307–326.

Cárdenas, J. C., Rodriguez, L. A., & Johnson, N. (2011). Collective action for watershed management: Field experiments in Colombia and Kenya. *Environment and Development Economics*, 16, 275–303.

von Carnap, T. (2017). Irrigation as a historical determinant of social capital in India? A large-scale survey analysis. World Development, 95, 316–333. https:// doi.org/10.1016/j.worlddev.2017.02.035.

Cohen, D., Nisbett, R. E., Bowdle, B. F., & Schwarz, N. (1996). Insult, aggression, and the southern culture of honor: An experimental ethnography. *Journal of Personality and Social Psychology*, 70(5), 945–960.

Dadabaev, T. (2017a). Between state and society: The position of the Mahalla in Uzbekistan. In T. Dadabaev, M. Ismailov, & Y. Tsujinaka (Eds.), Social capital construction and governance in Central Asia (pp. 77–95). New York: Palgrave Macmillan US.

Dadabaev, T. (2017b). Introduction to survey research in post-soviet central Asia: Tasks, challenges and frontiers. In T. Dadabaev, M. Ismailov, & Y. Tsujinaka (Eds.), Social capital construction and governance in central Asia (pp. 29–55). New York: Palgrave Macmillan US. Dadabaev, T., Tsujinaka, Y., & Ismailov, M. (2017). Theoretical implications of and methodological approaches to studying social capital in Uzbekistan. In T. Dadabaev, Y. Tsujinaka, & M. Ismailov (Eds.), Social Capital Construction and Governance in Central Asia 2017, Palgrave Macmillan US; New York (pp. 1-27).

Dietz, T., Ostrom, E., & Stern, P. C. (2003). The struggle to govern the commons. *Science*, 302, 1907–1912.

Dukhovny, V. A., & de Schutter, J. (2011). Water in Central Asia: Past, present, future. Boca Raton: CRC Press/Balkema.

Falk, A., Fehr, E., & Fischbacher, U. (2002). Appropriating the commons-A theoretical explanation. In E. Ostrom, T. E. Dietz, N. E. Dolšak, P. C. Stern, S. E. Stonich, & E. U. Weber (Eds.), *The drama of the commons*. National Academy Press.

Guiso, L., Sapienza, P., & Zingales, L. (2004). The role of social capital in financial development. *American Economic Review*, 94, 526–556.

Hamidov, A., Thiel, A., & Zikos, D. (2015). Institutional design in transformation. A comparative study of local irrigation governance in Uzbekistan. *Environmental Science & Policy*, 53, 175–191. https://doi.org/10.1016/j.envsci.2015.06.012.

Hardin, G. (1968). The tragedy of the commons. Science, 162, 1243-1248.

Harrison, G. W., & List, J. A. (2004). Field experiments. *Journal of Economic Literature*, 42, 1009–1055.

Henrich, J., Boyd, R., Bowles, S., Camerer, C., Fehr, E., & Gintis, H. (2004). Foundations of human sociality. Economic experiments and ethnographic evidence from fifteen small-scale societies. Oxford, UK: Oxford University Press.

Isaac, M. R., McCue, K. F., & Plott, C. R. (1985). Public goods provision in an experimental environment. *Journal of Public Economics*, 26, 51–74.

Khwaja, A. I. (2009). Can good projects succeed in bad communities? *Journal of Public Economics*, 93(7–8), 899–916. https://doi.org/10.1016/j.jpubeco.2009.02.010.

Knack, S., & Keefer, P. (1997). Does social capital have an economic payoff? A cross-country investigation. Quarterly Journal of Economics, 112, 1251–1288.

Lioubimtseva, E., & Henerby, G. M. (2009). Climate and environmental change in arid Central Asia: Impacts, vulnerability, and adaptations. *Journal of Arid Environment*, 73, 963–977.

Micklin, P. P., Aladin, N. V., & Plotnikov, I. (Eds.). (2014). *The Aral Sea: The devastation and partial rehabilitation of a Great Lake.* Heidelberg: Springer (Springer Earth System Sciences).

Miguel, C., & Gugerty, M. K. (2005). Ethnic diversity, social sanctions, and public goods in Kenya. *Journal of Public Economics*, 89(11–12), 2325–2368.

Obertreis, J. (2017). Imperial Desert Dreams: Cotton growing and irrigation in Central Asia 1860–1991. Göttingen: Vandenhoeck & Ruprecht.

O'Hara, S. L. (2000). Lessons from the past: Water management in Central Asia. *Water Policy*, 2, 365–384.

Omelicheva, M. Y. (2015). *Democracy in Central Asia: Competing perspectives and alternative strategies*. Lexington: Univ. Press of Kentucky (Asia in the new millennium).

Ostrom, E. (2005). *Understanding Institutional Diversity*. Princeton: Princeton University Press.

Ostrom, E., Gardner, R., & Walker, J. (1994). Rules, games, and common-pool resources. University of Michigan Press.

Ostrom, E., & Walker, J. (1991). Communication in a commons: Cooperation without external enforcement. In T. R. Palfrey (Ed.), Contemporary laboratory research in political economy (pp. 287–322). Ann Arbor: University of Michigan Press.

Petrick, M., Oshakbayev, D., Taitukova, R., & Djanibekov, N. (2017). The return of the regulator. Kazakhstan's cotton sector reforms since independence. *Central Asian Survey*, 36(4), 430–452. https://doi.org/10.1080/02634937.2017.1392928.

Petrick, M., & Pomfret, R. (2018). Agricultural policy in Kazakhstan. In T. Johnson & W. H. Meyers (Eds.), Handbook on international food and agricultural policy. Volume I: Policies for agricultural markets and rural economic activity. https://doi.org/10.1142/9789813226463\_0021.

Pomfret, R. (2008). Tajikistan, Turkmenistan, and Uzbekistan. In K. Anderson & J. F.
 M. Swinnen (Eds.), Distortions to agricultural incentives in Europe's transition economies (pp. 297–338). Washington, D.C.: World Bank.
 Pretty, J. (2003). Social capital and the collective management of resources. Science,

Pretty, J. (2003). Social capital and the collective management of resources. *Science*, 302(5652), 1912–1914. https://doi.org/10.1126/science.1090847.

Putnam, R. D., Leonardi, R., & Nanetti, R. (1993). *Making democracy work: Civic* 

Putnam, R. D., Leonardi, R., & Nanetti, R. (1993). Making democracy work: Civic traditions in modern Italy. Princeton, NJ: Princeton Univ. Press.

Radnitz, S., Wheatley, J., & Zürcher, C. (2009). The origins of social capital: Evidence from a survey of post-soviet Central Asia. *Comparative Political Studies*, 42, 707–732.

Rose-Ackerman, S. (2001). Trust and honesty in post-socialist societies. *Kyklos*, 54, 415–443.

Roßner, R., & Zikos, D. (2018). The role of homogeneity and heterogeneity among resource users on water governance: Lessons learnt from an economic field experiment on irrigation in Uzbekistan. Water Economics and Policy. https://doi. org/10.1142/S2382624X1850008X.

Roth, A. E. (1995). Introduction to experimental economics. In J. H. Kagel & A. E. Roth (Eds.), *The handbook of experimental economics* (pp. 3–109). Princeton: Princeton University Press.

Saiko, T. A., & Zonn, I. S. (2000). Irrigation expansion and dynamics of desertification in the Circum-Aral region of Central Asia. *Applied Geography*, *20*, 349–367.

Schlüter, M., Hirsch, D., & Pahl-Wostl, C. (2010). Coping with change: Responses of the Uzbek water management regime to socio-economic transition and global change. *Environmental Science & Policy*, 13, 620–636.

Sievers, E. W. (2002). Uzbekistan's Mahalla: From Soviet to absolutist residential community associations. *Journal of International and Comparative Law at Chicago-Kent*, 2, 91–158.

- Talhelm, T., Zhang, X., Oishi, S., Shimin, C., Duan, D., Lan, X., et al. (2014). Large-scale psychological differences within China explained by rice versus wheat agriculture. *Science*, 344(6184), 603–608. https://doi.org/10.1126/science. 1246850.
- Tenbrunsel, A. E., & Messick, D. M. (1999). Sanctioning systems, decision frames, and cooperation. *Administrative Science Quarterly*, 44, 684–707.
- Trevisani, T. (2007). The emerging actor of decollectivization in Uzbekistan. In D. Kandiyoti (Ed.), The cotton sector in Central Asia: Economic policy and development challenges. Proceedings of a conference held at SOAS University of London 3-4 November 2005 (pp. 138–162). School of Oriental & African Studies University of London.
- Uphoff, N., Wickramasinghe, M., & Wijayaratna, C. (1990). "Optimum" participation in irrigation management: Issues and evidence from Sri Lanka. *Human Organization*, 49(1), 26–40.
- Veldwisch, G. J. A., & Mollinga, P. P. (2013). Lost in transition? The introduction of water users associations in Uzbekistan. *Water International*, 38, 758–773. https://doi.org/10.1080/02508060.2013.833432.
- Wade, R. (1988). Village republics. Economic conditions for collective action in South India. Cambridge: Cambridge University Press (Cambridge South Asian studies).
   Wittfogel, K. A. (1957). Oriental despotism. A comparative study on total power. New Haven: Yale University Press.
- Woodhouse, P., & Muller, M. (2017). Water governance—An historical perspective on current debates. *World Development*, 92, 225–241.
- Yakubov, M. (2012). A programme theory approach in measuring impacts of irrigation management transfer interventions: The case of Central Asia. International Journal of Water Resources Development, 28, 507-523.
- Zinzani, A. (2015). The Logics of Water Policies in Central Asia: The IWRM Implementation in Uzbekistan and Kazakhstan. Zürich: LIT (Geographie, [23]).