

Make Your Publications Visible.

# A Service of



Leibniz-Informationszentrum Wirtschaft Leibniz Information Centre

Casari, Marco; Dragone, Davide

Working Paper
On Negative Time Preference

Quaderni - Working Paper DSE, No. 711

# **Provided in Cooperation with:**

University of Bologna, Department of Economics

Suggested Citation: Casari, Marco; Dragone, Davide (2010): On Negative Time Preference, Quaderni - Working Paper DSE, No. 711, Alma Mater Studiorum - Università di Bologna, Dipartimento di Scienze Economiche (DSE), Bologna, https://doi.org/10.6092/unibo/amsacta/4531

This Version is available at: https://hdl.handle.net/10419/159552

# Standard-Nutzungsbedingungen:

Die Dokumente auf EconStor dürfen zu eigenen wissenschaftlichen Zwecken und zum Privatgebrauch gespeichert und kopiert werden.

Sie dürfen die Dokumente nicht für öffentliche oder kommerzielle Zwecke vervielfältigen, öffentlich ausstellen, öffentlich zugänglich machen, vertreiben oder anderweitig nutzen.

Sofern die Verfasser die Dokumente unter Open-Content-Lizenzen (insbesondere CC-Lizenzen) zur Verfügung gestellt haben sollten, gelten abweichend von diesen Nutzungsbedingungen die in der dort genannten Lizenz gewährten Nutzungsrechte.



https://creativecommons.org/licenses/by-nc/3.0/

#### Terms of use:

Documents in EconStor may be saved and copied for your personal and scholarly purposes.

You are not to copy documents for public or commercial purposes, to exhibit the documents publicly, to make them publicly available on the internet, or to distribute or otherwise use the documents in public.

If the documents have been made available under an Open Content Licence (especially Creative Commons Licences), you may exercise further usage rights as specified in the indicated licence.






# Alma Mater Studiorum - Università di Bologna DEPARTMENT OF ECONOMICS

# On Negative Time Preference

Marco Casari Davide Dragone

Quaderni - Working Papers DSE N° 711



# **On Negative Time Preference**

Marco Casari and Davide Dragone
University of Bologna

20 March 2010

#### **Abstract**

Survey data show that subjects positively discount both gains and losses but discount gains more heavily than losses. This holds for monetary and non-monetary outcomes.

JEL classification: C91, D90. Keywords: discounting, sequences

#### 1. Introduction

Under positive discounting, a subject wants to anticipate a given reward and to postpone a given pain. In two well-known papers, Loewenstein (1987) and Loewenstein and Prelec (1991) question the general validity of the assumption that people (positively) discount future outcomes (Koopmans, 1960). They support this point by reporting intertemporal choices over hypothetical situations with monetary and non-monetary stimuli. While subjects positively discount money, they sometimes negatively discount non-monetary outcomes, such as a kiss from your favorite movie star or an electric shock (Loewenstein, 1987, L87 from now on). In addition, subjects greatly dislike sequences of dinners at restaurants that decline in value (Loewenstein and Prelec, 1991, LP91 from now on).

We conducted a similar survey. Our data show differences between discounting of gains and losses and little support for negative time preferences.

The paper is structured as follows. Section 1 describes the setup. Section 2 reports the results. Section 3 discusses the results within the literature and concludes.

<sup>&</sup>lt;sup>1</sup> L87 has 223 citations and LP91 has 82 (18 March, 2010, Google Scholar, only published papers).

### 2. Design

We asked to 190 undergraduates hypothetical questions about money equivalents and preferences over sequences.<sup>2</sup>

We asked four questions about money equivalents: (1) "What is the *highest* amount of money you are willing to pay *now* to receive *with certainty* 100 euros in the specified date?" Each subject stated an amount for five dates: "I am willing to pay at most \_\_\_\_\_ euros **now** to receive 100 euros **in 1 year"** or in 4 weeks, or in 2 weeks, or 3 days, or now. The latter date was added as a control. The following questions had the same structure and concerned (2) "avoid losing with certainty 100 euros," (3) "avoid receiving with certainty a short, non-lethal 220-volt electric shock," (4) "receive with certainty a kiss from your favourite movie star/singer."

We asked three questions about preferences over sequences:

- (5) "If we gave you a voucher for a dinner at the restaurant, which one of the following options would you prefer?" (N=186)
  - A dinner in a fish restaurant (131, 70.4%)
  - A dinner in a pizzeria (55, 29.6%)
- (6a) "If you answered that you would use the voucher in a fish restaurant, select your favourite option between the following ones:"
  - A dinner in a fish restaurant on Saturday in **one** month (112, 85.5%)
  - A dinner in a fish restaurant on Saturday in **two** months (19, 14.5%) (...)
- (7a) "select your favourite option between the following ones:"
  - A dinner in a fish restaurant on Saturday in **one** month **and** a dinner in a pizzeria in **two** months (91, 69.5%)
  - A dinner in a pizzeria in **one** month **and** a dinner in a fish restaurant on Saturday in **two** months (40, 30.5%)
- (6b) "If you answered that you would use the voucher in a pizzeria, select your favourite option between the following ones:"
  - A dinner in a pizzeria on Saturday in **one** month (46, 83.6%)
  - A dinner in a pizzeria on Saturday in **two** months (9, 16.4%) (...)

\_

<sup>&</sup>lt;sup>2</sup> University of Bologna, Italy; session dates: April 1<sup>st</sup>, May 13, 20, 22, 2009.

<sup>&</sup>lt;sup>3</sup> Italics and bold in the original instructions.

- (7b) "select our favourite option between the following ones:"
  - A dinner in a pizzeria on Saturday in **one** month **and** a dinner in a fish restaurant in **two** months (48, 87.3%)
  - A dinner in a fish restaurant in **one** month **and** a dinner in a pizzeria on Saturday in **two** months (7, 12.7%)

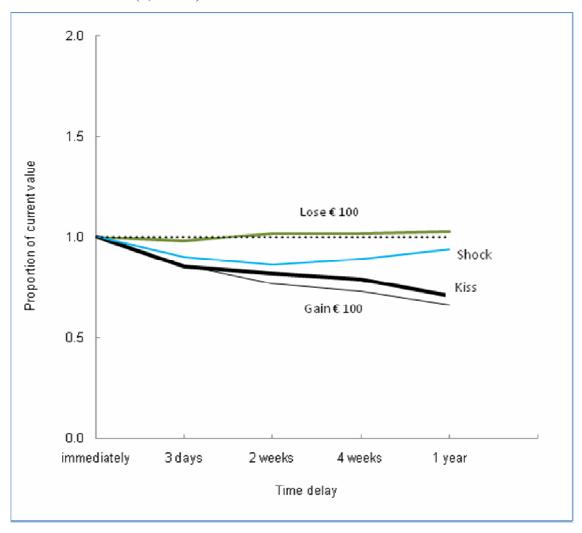


Figure 1: Maximum payment to obtain/avoid outcomes at selected time

Mean of the proportion of current value

Notes: If on a single question a subject did not fill in all items, we dropped this observation. If on other questions the same subject filled in all items, we kept those observations. Hence, sample sizes may vary across questions. N=178 for 100 euro gain, 180 for 100 euro loss, 138 for kiss, 163 for shock.

### 2. Results

We report the results about the money equivalents questions (1-4) and then about the preferences over sequences questions (5-7).

On the money equivalent questions we find that subjects positively discount both gains and losses but discount gains more heavily than losses. First, subjects *positively* and *monotonically* discount future outcomes. Figures 1 illustrates the mean willingness to pay for outcomes at selected times, normalized by their current value ("nwtp"). By definition the lines originate at 1 because they are expressed as proportion of the current value. When a nwtp value is below 1, it indicates positive discounting with respect to now. In Figure 1 all nwtp values, except loss of 100 euros, are always below 1. To support the result of positive discounting, we carried out four Wilcoxon matched-pairs signed-ranks tests for each question, and found that all nwtp values, including loss of 100 euros, are significantly below 1 (p<0.01, N=138-180 depending on the question). A monotonic line in Figure 1 indicates monotonic discounting. All lines are monotonic, except the shock but this deviation is not significant. For each question we checked for significantly positive discounting in all pairs of nwtp values (3 days vs. 2 weeks, 3 days vs. 4 weeks, etc.). We carried out six additional Wilcoxon matched-pairs signed-ranks tests for each question and found that more distant values are always significantly lower (p<0.01, N=138-180 depending on the question).

Second, subjects' intertemporal preferences are *domain-specific*. One can compare the nwtp values of different lines in Figure 1 for a given time delay. Sometimes, subjects discount differently kiss, shock, and monetary outcomes. For each time delay, we carried out six Wilcoxon matched-pairs signed-ranks tests and found that subjects discount the kiss differently than the shock at all time delays. Moreover, they discount the kiss differently than the 100 euro loss and they discount the shock differently than the 100 euro gain.<sup>5</sup>

\_

<sup>&</sup>lt;sup>5</sup> p<0.05, N=123-174 depending on the question. The kiss is not discounted differently than the 100 euro loss at 1 year delay (p=0.06) and the shock is not discounted differently than a 100 euro gain (p=0.06).

The crucial feature of the stimulus is not whether it is monetary or non-monetary. The above tests reveal similar discounting of a 100 euro loss and a shock, and similar discounting of a 100 euro gain and a kiss. The relevant characteristic of the stimulus is whether it is in the gain or loss domain. Within monetary stimuli, a 100 euro gain is discounted differently than a 100 euro loss. Within non-monetary stimuli, a kiss is discounted differently than a shock. This distinction was also mentioned in LP91 and has been reported in the literature review of Frederick et al. (2002, p. 362-363).

On the preferences over sequences questions we report, first, that an overwhelming majority of subjects *positively* discount dinner outcomes; and, second, that this tendency is stronger for individual items than for sequences. When comparing individual choices in questions 5 and 6, only 15.0% of subjects prefer to delay their best option, i.e. exhibit negative time preferences on single-outcome events (n=28). When comparing sequences of events, more subjects prefer to delay their best option. More precisely, 25.3% of individual choices in questions 5 and 7 reveal negative time preferences (n=47). Finally, when checking for consistency in choices across questions 5, 6, and 7, about 69.9% always exhibit positive time preferences, and 10.2% always negative time preferences.

#### 3. Discussion

Some of our results are different from those in the literature. Figure 2 reports the results of L87, which are similar to ours for the monetary outcomes and different for the non-monetary items. In Figure 2 subjects sometimes negatively discount a kiss and a shock, which we did not find.

<sup>&</sup>lt;sup>6</sup> The 100 euro loss and shock are discounted differently at 2 weeks; the 100 euro gain and the kiss are discounted differently at 1 year (5% significance level).

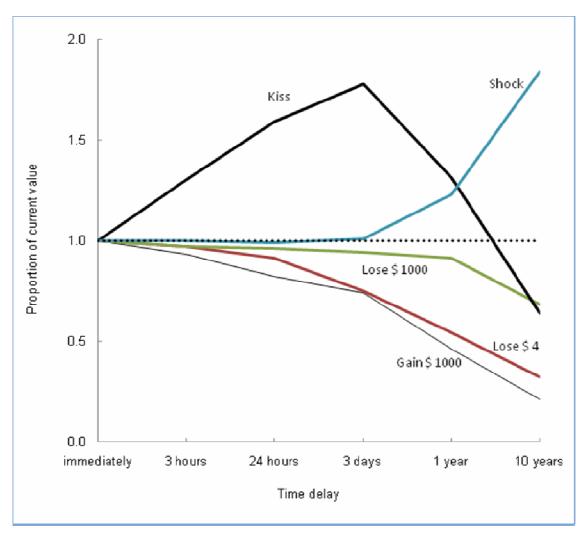


Figure 2: Maximum payment to obtain/avoid outcomes at selected time in Loewenstein (1987)

Mean of the proportion of current value

LP91 state that outcomes that decline in value are greatly disliked and report the supporting evidence that: "Of the 86 percent of subjects who preferred the fancy French dinner, 80 percent preferred a more immediate dinner over a more delayed dinner. However, when the French dinner was composed into a sequence with the Greek dinner, a slight majority (57 percent) preferred to have the better dinner come later. Even with single-outcome events there is some motivation to defer the French dinner -witness the 20 percent of subjects who opted for the longer delay. "(p. 348).

Based on questions 5-7 of this study, of the 70.4% of subjects who preferred the fish dinner, 85.5% preferred a more immediate dinner over a more delayed dinner. However, when the fish dinner was composed into a sequence with the pizza dinner, a minority (30.5%) preferred to have the better dinner come later. With single-outcome events there is some motivation to defer the fish dinner - as 14.5% of subjects opted for the longer delay. To conclude, subjects compatible with negative time preferences exists but in our study are a smaller fraction of about 10-20% of the sample.

One can put forward various conjectures for these discrepancies. One is that hypothetical questions generally yield noisy responses. To take care of it, we increased sample size and also looked at median instead of mean answers. While L87 involved 30 US undergraduates and LP91 involved 95 Harvard undergraduates, our sample size is 190. When checking results in Figure 1 in terms of median, they confirm positive time discounting. Another conjecture may be subject pool differences. L87 and LP91 conducted their study in the US while this study was conducted in Italy. Finally, there were some procedural and wording differences. Some of the time delays for the money equivalent questions were different from L87: we dropped 3 hours, 24 hours, and 10 years; we added 2 weeks and 4 weeks. L87 employed two money amounts (\$4, \$1000) while we employed just one (100€). Restaurant types were adjusted to fit the Italian culture. LP91 dinners were at either a fancy French or a local Greek restaurant. Frederick and Loewenstein (2008) found that procedural issues influenced results.

L87 and LP91 employed a survey as an illustrative example for a model where utility can depend not only on the consumption of a good (or a bad), but also on the anticipation of consumption. This argument sounds intuitive and appealing and should not be discarded simply because our data do not find support for it. Yet, the role of the experimenter is to try to replicate these studies. In the about 20-years period between the original experiments and our study, we have not found a published replication of this important result. Our results suggest that the behavioral difference in discounting is less between monetary and non-monetary stimuli, and more between gains and losses.

# **Bibliography**

- Frederick, S. and Loewenstein, G., 2008, Conflicting motives in evaluations of sequences, *Journal of Risk and Uncertainty*, 37, 221–235
- Frederick, S., Loewenstein, G., and O'Donoghue, T., 2002, Time discounting and time preference: A Critical Review, *Journal of Economic Literature*, 40(2), 351-401
- Koopmans T. C., 1960, Stationary Ordinal Utility and Impatience, *Econometrica*, 28(2), 287-309.
- Loewenstein, G., 1987, Anticipation and the Valuation of Delayed Consumption, *Economic Journal*, 97(387), 666-84.
- Lowenstein, G., and Prelec, D., 1991, Negative Time Preference, *American Economic Review*, 81(2), 347-52.



# Alma Mater Studiorum - Università di Bologna DEPARTMENT OF ECONOMICS

Strada Maggiore 45 40125 Bologna - Italy Tel. +39 051 2092604 Fax +39 051 2092664 http://www.dse.unibo.it