

A Service of



Leibniz-Informationszentrum Wirtschaft Leibniz Information Centre

Benndorf, Volker; Moellers, Claudia; Normann, Hans-Theo

# **Working Paper**

Experienced vs. inexperienced participants in the lab: Do they behave differently?

DICE Discussion Paper, No. 251

#### **Provided in Cooperation with:**

Düsseldorf Institute for Competition Economics (DICE), Heinrich Heine University Düsseldorf

Suggested Citation: Benndorf, Volker; Moellers, Claudia; Normann, Hans-Theo (2017): Experienced vs. inexperienced participants in the lab: Do they behave differently?, DICE Discussion Paper, No. 251, ISBN 978-3-86304-250-9, Heinrich Heine University Düsseldorf, Düsseldorf Institute for Competition Economics (DICE), Düsseldorf

This Version is available at: https://hdl.handle.net/10419/158027

## Standard-Nutzungsbedingungen:

Die Dokumente auf EconStor dürfen zu eigenen wissenschaftlichen Zwecken und zum Privatgebrauch gespeichert und kopiert werden.

Sie dürfen die Dokumente nicht für öffentliche oder kommerzielle Zwecke vervielfältigen, öffentlich ausstellen, öffentlich zugänglich machen, vertreiben oder anderweitig nutzen.

Sofern die Verfasser die Dokumente unter Open-Content-Lizenzen (insbesondere CC-Lizenzen) zur Verfügung gestellt haben sollten, gelten abweichend von diesen Nutzungsbedingungen die in der dort genannten Lizenz gewährten Nutzungsrechte.

#### Terms of use:

Documents in EconStor may be saved and copied for your personal and scholarly purposes.

You are not to copy documents for public or commercial purposes, to exhibit the documents publicly, to make them publicly available on the internet, or to distribute or otherwise use the documents in public.

If the documents have been made available under an Open Content Licence (especially Creative Commons Licences), you may exercise further usage rights as specified in the indicated licence.



# Düsseldorf Institute for Competition Economics

# **DISCUSSION PAPER**

No 251

Experienced vs.
Inexperienced
Participants in the Lab:
Do They Behave
Differently?

Volker Benndorf, Claudia Moellers, Hans-Theo Normann

May 2017



### **IMPRINT**

# **DICE DISCUSSION PAPER**

### Published by

düsseldorf university press (dup) on behalf of Heinrich-Heine-Universität Düsseldorf, Faculty of Economics, Düsseldorf Institute for Competition Economics (DICE), Universitätsstraße 1, 40225 Düsseldorf, Germany www.dice.hhu.de

### Editor:

Prof. Dr. Hans-Theo Normann

Düsseldorf Institute for Competition Economics (DICE)

Phone: +49(0) 211-81-15125, e-mail: normann@dice.hhu.de

### **DICE DISCUSSION PAPER**

All rights reserved. Düsseldorf, Germany, 2017

ISSN 2190-9938 (online) - ISBN 978-3-86304-250-9

The working papers published in the Series constitute work in progress circulated to stimulate discussion and critical comments. Views expressed represent exclusively the authors' own opinions and do not necessarily reflect those of the editor.

# Experienced vs. Inexperienced Participants in the Lab: Do They Behave Differently?\*

Volker Benndorf<sup>†</sup>

Claudia Moellers<sup>‡</sup>

Hans-Theo Normann§

May 2017

#### Abstract

We analyze whether subjects with extensive laboratory experience and first-time participants, who voluntarily registered for the experiment, differ in their behavior. Subjects play four one-shot, two-player games: a trust game, a beauty contest, an ultimatum game, a travelers' dilemma and, in addition, we conduct a single-player lying task and elicit risk preferences. We find few significant differences. In the trust game, experienced subjects are less trustworthy and they also trust less. Furthermore, experienced subjects submit fewer non-monotonic strategies in the risk elicitation task. We find no differences whatsoever in the other decisions. Nevertheless, the minor differences observed between experienced and inexperienced subjects may be relevant because we document a potential recruitment bias: the share of inexperienced subjects may be lower in the early recruitment waves.

**Keywords:** dilemma, experienced subjects, laboratory methods, trust game **JEL Classification** C90 C70 C72

<sup>\*</sup>We are grateful to Bob Slonim for helpful comments. Also Tim Cason's and Hannah Schildberg-Hörisch's comments helped improving the paper. Thanks to Brit Grosskopf and Rosemarie Nagel for sharing their data with us.

<sup>&</sup>lt;sup>†</sup>Goethe University Frankfurt am Main, Department of Economics, 60629 Frankfurt am Main. Tel.: +49 (69) 798-34806, Fax: +49 (69) 798-35021, email: benndorf@econ.uni-frankfurt.de

<sup>&</sup>lt;sup>‡</sup>Düsseldorf Institute for Competition Economics (DICE), Universitätsstr. 1, 40225 Düsseldorf, Germany. Tel.: +49-211-8115271, Fax: +49-211-8115499, email: moellers@dice.hhu.de

 $<sup>^\</sup>S$ Düsseldorf Institute for Competition Economics (DICE), Universitätsstr. 1, 40225 Düsseldorf, Germany. Tel.: +49-211-8115297, Fax: +49-211-8115499, email: normann@dice.hhu.de

# 1 Introduction

Participants of economics experiments differ in the number of experiments they have participated in. There are both inexperienced subjects who are participating for the first time and experienced subjects who have taken part in several experiments already. So lab experience is a background variable that may differ across subjects.

There are reasons to expect the number of lab visits to be correlated with subjects' behavior (see Cleave et al., 2013; Guillén and Veszteg, 2012; Matthey and Regner, 2013, and our literature survey below). Firstly, during their previous lab visits experienced subjects may have learned about the way people decide and may therefore behave differently. Secondly, it is also possible that there is a selection bias: lab experiments might be particularly attractive to subjects with certain preferences. Since participants self-select to become a repeat visitor, this would suggest that the preferences of experienced subjects differ from those of inexperienced subjects who do not return to the lab. In either case, it is not unlikely that the behavior of participants in economic experiments may be sensitive to the number of previous lab visits.

Now, even if the number of participants' previous lab visits is correlated with behavior, this would not be worrisome as long as the recruitment process is random. An implicit presumption underlying the recruiting of economics experiments is that, even if a prognostic factor – say, participant gender – matters this would be irrelevant because there is no reason to assume that participants of different genders are allocated non-randomly across sessions or treatments. Accordingly, there would be no need to control for background variables, even if relevant, provided the experimenter randomly allocates subjects to treatments.

Experimental experience, however, is a factor that may well not cancel out in the recruitment process. Subjects typically participate only once in each experimental study and often subjects compete for participation. Repeat visitors are familiar with this competition and may sign up more quickly than inexperienced subjects. After several sessions, the pool of experienced subjects may get depleted and so experienced subjects are likely to be allocated to the first sessions or treatments conducted a disproportionate number of times, and inexperienced subjects may appear relatively frequently in additional sessions and treatments conducted at a later phase of the research. Put simply: there may be a recruitment bias.

In this paper, we investigate the behavioral differences between experienced and inexperienced participants and we also analyze how subjects with different levels of experience register for different sessions in an online recruitment system. Our study analyzes the impact of subjects' laboratory experience across a number of games. Specifically, we compare experienced and inexperienced participants for four one-shot, two-player games (trust game, beauty contest, ultimatum game, and traveler's dilemma) and two individual decisions (lying task and risk preferences). We then analyze recruiting behavior in two unrelated experiments.

Our results are as follows. By and large, we find that the behavior of inexperienced vs. experienced subjects does not differ greatly. There are differences in the trust game: experienced subjects behave significantly more selfishly as second movers and they also trust less often. Further, experienced participants submit fewer non-monotonic strategies in the risk elicitation task. Importantly, no other differences can be found. We also find evidence for a potential recruitment bias. In the experiments we tracked, indeed in early recruitment waves relatively fewer inexperienced subjects register for the experiment. We

conclude with several measures that experimenters can take to avoid this bias.

# 2 Related literature

A study related to the present paper is Matthey and Regner (2013). They gather data from existing dictator, ultimatum, and trust experiments (published elsewhere) and regress the observed decisions with lab experience. They find that repeated participation in experiments is negatively correlated with subjects' giving decisions. The authors also analyze subjects' answers in post-experimental questionnaires and conclude that the differences in subjects' behavior are more likely to be driven by learning aspects than by a selection bias. Our analysis differs from theirs in that we investigate multiple decisions with the same cohort of subjects specifically invited for this purpose.

There is also some research on the decision to return to the lab. Guillén and Veszteg (2012) find that those who earned more in previous experiments are more likely to participate in future experiments. Similarly, Casari et al. (2007, p. 1295) find that successful players are more likely to return to the lab for a follow-up study. One implication of these studies is that experienced subjects may be less generous compared to subjects with fewer lab visits. The reason is that selfish behavior during experiments will often lead to higher monetary payoffs. While this implication is in line with Matthey and Regner's (2013) work, this line of research seems to favor the existence of a selection bias over learning aspects as an explanation for the results.

A third related literature analyzes whether the preferences of subjects voluntarily participating in experiments are representative of the population from which the participants are drawn. Cleave et al. (2013) conduct a large-scale classroom experiment and compare the preferences of those who eventually participate in lab experiments to those who do not. They do find some moderate differences in pro-social behavior (those who sent less in a trust game were more likely to participate in a laboratory experiment) and that overall risk preferences do not differ between participants and non-participants. Falk et al. (2013) show for a large population of undergraduate students that a non-lab donation decision does not explain whether students participate in at least one experiment. Regarding non-monetary decisions, Slonim et al. (2013) find a bias toward more pro-social participants. They find that lab participants have a lower income, more leisure time, more interest in economics and lab activities as well as more hours of volunteering.

# 3 Experimental design, procedures, and hypotheses

# 3.1 Design

Participants play four one-shot two-player games and two single-player tasks in a withinsubjects design. Subjects play a trust game (both roles), a beauty contest, an ultimatum game (both roles), and a traveler's dilemma. Two individual decision-making tasks were also included: a lying task and an elicitation of risk preferences. In total, there were eight decisions. Participants made decisions in the order shown: trust game, beauty contest, ultimatum game, travelers' dilemma, lying task and risk preferences.

Only one of the games or tasks was randomly selected at the end of the experiment to be payoff-relevant. If one of the two player games was chosen, then two subjects would be randomly matched and randomly assigned to each of the two roles. The payoffs were then determined according to the rules of the game.

- Our two-player trust game (henceforth TG) is a simplified two-action version where the first mover can trust or not trust (we used neutral labels in the instructions). If the first mover does not trust, both players receive €5. If the first mover trusts and the second mover is trustworthy, they each get €7. If the first mover trusts and the other player exploits, they earn €3.50 and €8.50, respectively. The gametheoretic prediction is (do not trust, exploit). Subjects had to play both roles in our experiment.¹
- The beauty contest (BC) (Nagel, 1995) was conducted as a two-player game (Grosskopf and Nagel, 2008). Both players had to name an integer in [0, 100] and the number closest to two-thirds of the average of the two numbers would win €10. In a two-player BC, the player with the lower number wins and choosing zero is the weakly dominant action, so (0, 0) is the unique Nash equilibrium.
- The ultimatum game (UG) (Güth et al., 1982) had a €10 pie. The proposer makes an offer €s to the responder, keeping €10- €s for himself. If the responder rejects, both players earn zero; if she accepts, players earn €10- €s and €s, as proposed. The responder decisions were (integer) minimum acceptable offers. The prediction for the UG is (€10, €0).<sup>2</sup> As in the TG, subjects decided both as proposers and responders.<sup>3</sup>
- Our traveler's dilemma (TD) (Capra et al., 1999) is a two-player game where subjects claim an integer eurocents amount between 500 and 1,000. Let  $n_i$  indicate player i's claim and  $i \in \{1, 2\}$ . The payoffs for players i and j in our TD are  $n_j 75$  and  $n_j + 75$  if  $n_i > n_j$ ,  $n_i + 75$  and  $n_i 75$  if  $n_i < n_j$  and  $n_i = n_j$  otherwise. In the unique Nash equilibrium of the game,  $n_1 = n_2 = 500c$ .
- The lying task (LT) is a single-player decision where each subject is equipped with a die (Fischbacher and Föllmi-Heusi, 2013). Subjects are told to throw the die once and to keep in mind the number they threw. In our variant, subjects who entered a six got €10 otherwise they got €0. Subjects who do not face a cost of lying should accordingly report a six.<sup>4</sup>
- The risk elicitation task (RE) is the non-incentivized version of Holt and Laury (2002). Subjects have to choose between two lotteries, option A or option B (see

<sup>&</sup>lt;sup>1</sup>Employing the strategy method in the trust game may have an impact on decisions. See Burks et al. (2003), Brandts and Charness (2011) or Casari and Cason (2009). Also the fact that participants played both roles in the trust game might have an impact on fairness considerations. Playing both roles may reduce the degree of trust and trustworthiness, see for example Burks et al. (2003) or Johnson and Mislin (2011).

<sup>&</sup>lt;sup>2</sup>As the UG was conducted effectively as a simultaneous-move game, we have multiple Nash equilibria but selection criteria such as trembling-hand perfection or weak dominance would yield the equilibrium reported above.

<sup>&</sup>lt;sup>3</sup>Using the strategy method might also influence the behavior in the UG. See Oxoby and McLeish (2004), Oosterbeek et al. (2004) or Brandts and Charness (2011).

<sup>&</sup>lt;sup>4</sup>After the payoff-relevant throw, we encouraged the subjects to keep on throwing the die in order to test whether the die was fair. In the end, subjects had to report the result of their first throw. Participants were seated in individual cubicles and were not monitored by anyone during this task, so lying can only be detected at the aggregate level and not at the individual level.

the table in the appendix). The switching point in the table indicates the degree of risk aversion of subjects, the further down subjects switch from option A to option B the more risk averse they are. An expected utility maximizer has a single switching point and risk-neutral subjects should *choose the safe option four times*.

# 3.2 Procedures

We do not have treatment variants, instead, we are interested in differences in behavior between experienced and inexperienced participants. As a consequence, we decided to invite participants non-randomly. Without a targeted recruitment wave, inexperienced subjects might not be so frequent in any experimental subject pool, so we had to make a specific appeal for inexperienced subjects. The inexperienced subjects had voluntarily registered for our laboratory before. For the experienced subjects, it is an open question as to which level of experience may count as significant lab experience (see 4.2 below, though). We decided to invite subjects with 10 or more visits to the lab. As experienced subjects they had substantial lab experience, but they had not participated in any of the experiments we use for this study. In other words, they had no game-specific experience.

Both experienced and inexperienced subjects were invited using ORSEE (Greiner, 2015). Upon arrival participants were randomly assigned to a closed cubicle and were given general instructions. Right before the decisions for a game were made, participants were provided with game-specific instructions.<sup>5</sup> To make sure that subjects understood the game, participants had to answer two questions correctly before they made their decisions in the UG and TD, respectively. Subjects were allowed to ask questions in the privacy of their cubicles. At the end of the experiment, participants were given feedback on their decisions. Furthermore, they were told which of the five games was relevant for their earnings. The experiment was implemented using the software z-Tree (Fischbacher, 2007).

Sessions were conducted in the DICElab of the University of Düsseldorf between November 2013 and October 2014. We conducted a total of six sessions. Four sessions were mixed with both experienced and inexperienced subjects. Two sessions consisted exclusively of either experienced or inexperienced subjects. In total, 98 participants took part in the experiment, with 48 experienced and 50 inexperienced subjects. Sessions lasted about 45 minutes and earnings were, on average,  $\in$ 12.26 including a lump-sum payment of  $\in$ 7.

# 3.3 Power analysis

For each of our games, we determined the minimum effect size which can be detected given our sample size of 48 and 50 subjects, respectively. It is based on a significance level of  $\alpha=0.05$  and power  $1-\beta=0.8$ . For BC, UG, TD, and RE, we calculated the Cohen's d assuming a two-tailed normal distribution. The minimum effect size we can detect in these games is d=0.59. For the binary decisions in TG and LT, we calculated the odds ratios OR and take proportions reported in Bolton et al. (2004) and Garbarino et al. (2016) as references. In the first stage of the TG the minimum effect size is OR=3.01 and in the second stage we also obtain OR=3.01. In LT the minimum effect size equals OR=5.14.

<sup>&</sup>lt;sup>5</sup>An English translation of the instructions can be found in the appendix.

How do our minimum effect sizes compare to the effect sizes found in the literature? Bolton et al. (2004) get an effect size of OR = 8.89 in the first and OR = 12.66 in the second stage of their TG. Grosskopf and Nagel (2008) report d = 0.49 for their BC. Andersen et al. (2011) obtain d = 1.03 for UG1 and d = 0.72 for UG2. Capra et al. (1999) get d = 1.65 for their TD. Garbarino et al. (2016) find OR = 3.41. We conclude that our sample size is sufficiently large to detect effect sizes typically found in the literature.<sup>6</sup>

# 3.4 Hypotheses

From Guillén and Veszteg (2012) and Matthey and Regner (2013), we expect experienced subjects to be more selfish than inexperienced subjects. Put differently, experienced subjects are greedier or suffer less disutility from advantageous payoff inequality. This translates into several testable hypotheses in our setting. Experienced subjects will exploit more often in TG2 and they will make weakly lower offers in UG1 (provided they maintain the same beliefs about second movers as inexperienced subjects). Fehr and Schmidt (1999) argue that advantageous payoff inequality and disadvantageous payoff inequality will be correlated. If so, experienced subjects will state lower minimum acceptable offers (maos) in UG2. Finally, in the LT, the gain from lying will exceed its cost more often for greedier (and hence experienced) subjects. We hypothesize:

**Hypothesis 1** Experienced subjects are greedier than inexperienced subjects: they (i) are less trustworthy in the TG2, (ii) offer less in UG1 and state lower minimum acceptable offers in UG2, and (iii) report more sixes in LT.

Guillén and Veszteg (2012) analyze the decision to return to the lab and find that better earners in previous experiments are more likely to participate in future experiments. Our experienced subjects should accordingly be those who earned more in previous experiments whereas at least some of our inexperienced subjects, namely those who will not return, should be bad at money-making. We thus hypothesize that experienced subjects make more decisions consistent with (ex-ante or ex-post) payoff maximization.

**Hypothesis 2** Experienced subjects are better at picking payoff-maximizing actions: (i) they bid lower numbers in the BC, and (ii) they are closer to the payoff-maximizing choice in TG1, UG1, and TD.<sup>7</sup>

# 4 Results

# 4.1 Instrument check

How do our results compare to similar experiments? Table 1 summarizes the data from our experiments, see the "overall" row. Our participants trust more (51%) than trustors

<sup>&</sup>lt;sup>6</sup>Our power calculations are (with the exception of BC) based on treatment effects reported in the literature where subjects are randomly assigned to treatments, whereas we are not looking at random assignments when we compare experienced vs. inexperienced subjects.

<sup>&</sup>lt;sup>7</sup>We note that we have two hypotheses here regarding UG1 which might, and in our data actually do, give rise to different hypotheses. Hypothesis 1 (ii) suggests lower offers made by experienced subjects but since the payoff-maximizing offer turns out to be above the average, Hypothesis 2 (iii) suggests experienced subjects make higher offers. We do not maintain hypotheses regarding RE. If experienced subjects earn higher payoffs, this might translate into less risk-averse attitudes. This, however, would be an indirect conclusion about preferences whereas direct evidence on risk preferences (Cleave et al., 2013) is not in favor of such a hypothesis.

in Blanco et al. (2014)'s baseline treatment (27.5%) but just as much as in their Elicit Beliefs (55%) and True Distribution (57%) treatments. Our degree of trustworthiness (57%) is almost the same as in their treatments (53% to 55%). In Grosskopf and Nagel (2008)'s two-player BC, student participants choose 35.57, close to our mean of 39.95. In the UG, we get an average offer of 4.16 and in the second stage a minimum acceptable offer of 2.95. Oxoby and McLeish (2004) obtain slightly lower averages with a pie of \$10: their mean offer is \$3.84 and their mean minimum acceptable offer equals \$2.78. As for the TD, our overall average (898.96) should roughly compare to Capra et al. (1999)'s first period R = 10 or R = 20 data. When we scale their TD data to our action space, we obtain a near perfect match for their R = 10 treatment (886.6). However, the comparison to their R = 20 treatment is not as close (712.1). From the 58% of our participants who reported a six in the LT, following Garbarino et al. (2016), we can calculate the rate of lying. An expected share of 49.68% of our participants were dishonest (with a 95% CI of [45.3%, 53.95%]) which is high compared to averages of 25.56% from the literature as reported in Garbarino et al. (2016).

	TG1 trust	TG2 trustw.	BC	UG1 offer	UG2 mao	TD	LT	RE
overall	0.51	0.57	39.95 (22.33)	4.16 (1.20)	2.95 (1.80)	898.96 (153.53)	0.58	5.30 (1.75)
experienced	0.33	0.44	37.58	3.98	3.08	906.46	0.58	$5.50^{'}$
inexperienced	0.68	0.70	(21.73) $42.22$	(1.34) $4.34$	(1.8) $2.82$ $(1.8)$	(154.38) 891.76	0.58	(1.61) $5.10$
n voluo	∠0.01	0.01	(22.88)	(1.02)	(1.8)	(153.91)	1.00	(1.88)
<i>p</i> -value	< 0.01	0.01	0.31	0.19	0.39	0.96	1.00	0.22

Table 1: Results. We have 48 observations for experienced subjects, 50 for inexperienced subjects. Standard deviations of non-binary variables are reported in parenthesis. TG1 indicates the share of first movers who trust and TG2 the frequency of second-mover trustworthiness. UG1 indicates the average proposer offer and UG2 the average minimum acceptable offer ("mao") of the responder. LT indicates the share of participants who report a six. For RE, we count the number of safe choices, for risk-neutral subjects risk is equal to 4. We use exact tests (Mann-Whitney U tests for BC, UG1, TD and RE and Fisher's exact tests for TG1, TG2, UG2, and LT) and report two-sided p-values.

### 4.2 Decisions

Our first result is a null result in that often the behavior of experienced subjects and inexperienced subjects do not differ. Table 1 shows that there are no significant differences in BC, UG, TD, LT, and RE. In fact, there are no differences at all in LT and TD where choices differ only marginally compared to the standard deviation. Experienced subjects choose somewhat lower numbers in the BC and request more in UG2, but both of these differences are insignificant. Results for UG1 are in line with Hypothesis 1 (ii) but, even if we considered one-sided p-values, the test would be only borderline significant at the 10 percent level.

Table 1 also shows that there are some significant differences. We obtain substantial differences for both stages of the trust game. Inexperienced subjects trust more in TG1 and are more trustworthy in TG2 compared to experienced subjects. Both differences are significant at p < 0.01 and p = 0.01, respectively (Fisher's exact tests, two-sided p-values). The result on TG2 constitutes support for Hypothesis 1 (i).<sup>8</sup>

As an aside, we find significant differences in the RE when it comes to monotonic decisions. As is well known, a substantial share of the subjects do not switch exactly once in RE and their decisions cannot easily be related to standard preferences. We find that while 96% of experienced subjects switch exactly once from Option A to Option B, only 80% of the inexperienced subjects do (Fisher's exact test, p = 0.03, two-sided).

**Result 1** (i) Experienced subjects trust significantly less and are (ii) significantly less trustworthy. (iii) They also submit significantly more often monotonic strategies. (iv) There are no other significant differences.

Interestingly, within the cohort of experienced subjects, behavior is not correlated with previous lab visits. Our experienced subjects have participated in an average of 14.85 experiments (with a range from 11 to 23). The correlation coefficients of lab visits and experimental decisions are insignificant (all Spearman's  $|\rho| < 0.14$ , all p > 0.34). In other words, once subjects have gained a certain level of experience (10 experiments, in our case), no more selection effects or changes in behavior due to experience appear to occur.

# 4.3 Payoff-maximizing actions

We now turn to Hypothesis 2 (i) and (ii) which state that experienced subjects are better at finding payoff-maximizing actions. In the BC, the payoff-maximizing action, zero (the weakly dominant action), was chosen by one inexperienced subject (2%) and by two experienced subjects (4.17%). The relatively low rate of payoff-maximizing choices hardly suggests that experienced subjects play better, even though their rate is twice as high. A similar picture emerges in UG2: among the thirteen subjects who chose the payoff-maximizing mao of zero, there were even slightly more (seven) inexperienced subjects. (The frequencies of payoff-maximizing actions TG2 and LT have already been reported above.)

For TG1, UG1, and TD, we can work out the ex-post payoff-maximizing actions (the optimal action given the choices of the other players). In TG1, it turns out that for risk-neutral players trusting is optimal: the cutoff for trust to pay is  $3/7 \approx 0.43$  which is exceeded by our overall trustworthiness rate. Since our inexperienced subjects trust more often than the experienced subjects, the TG1 data do not support Hypothesis 2 (ii). In UG1, to offer the equal split ( $\leq 5$ ) is the ex-post payoff-maximizing strategy (as is the case

<sup>&</sup>lt;sup>8</sup>Since we conduct eight different tests here, we may encounter false positives due to multiple testing. If we Bonferroni-correct our p-values, we obtain a critical p-value of 0.05/8 = 0.00625, and so only TG1 would remain significant. The Bonferroni method controls for the family-wise error rate and is known to be rather conservative. Following Benjamini and Hochberg (1995), we can alternatively control for the false discovery rate. This suggests a critical p-value of 2/80.056 = 0.014, on the basis of a significance level of 0.056, and we can maintain significance of our results for TG1 and TG2.

<sup>&</sup>lt;sup>9</sup>This result does not change when we include maos of one (which are also payoff maximizing) in the analysis.

<sup>&</sup>lt;sup>10</sup>Choices in TG1 and TG2 are strongly correlated ( $\rho = 0.51$ , p < 0.01). Blanco et al. (2014) suggest that a consensus effect may be driving this correlation: subjects who choose exploit in TG2 overestimate

in Blanco et al., 2011), see also Figure 5 in the appendix. Again, inexperienced subjects make offers closer to the payoff-maximizing choice. Finally, for the TD, ex-post optimal payoffs are somewhat intricate to calculate and the expected payoffs are not monotone in claims. The best action turns out to be 994 which was not chosen by anyone (see again Figure 5 in the appendix). Among the chosen bids, 989 was the best-performing action. Again, we do not find any impact of subject experience.

**Result 2** Experienced subjects are not better at picking (ex-ante or ex-post) optimal actions.

# 4.4 Discussion

Why do experienced and inexperienced participants differ? Can we find more causal factors that explain the—arguably few—behavioral differences?

Obviously, experienced subjects will be older than inexperienced subjects and they will also be more mature students. So can age or year of study be a driving factor? Among our participants, experienced subjects are indeed 2.5 years older and started their university studies 2.3 years earlier than the inexperienced participants. Both differences are significant (MWU, both p < 0.01, two-sided). However, when we correlate the TG1, TG2 and  $RE\_mon$  data on age, we find no significant results (rank-biserial correlation, all p > 0.66). The year-of-study variable significantly correlates for  $RE\_mon$  (p = 0.01) but this becomes insignificant in regressions also involving experience.

More experience could also be a proxy for fewer opportunities to have other sources of income. So experience could be correlated with lower income and this may then suggest that more experienced subjects might behave differently. We believe this hypothesis may have explanatory power, and it would be consistent with the findings in Slonim et al. (2013). Nevertheless, we note that fewer opportunities or a lower income may themselves be only proxies for other unobserved variables.

Addressing the question, however, of who among the inexperienced subjects returns to the lab and who does not (Guillén and Veszteg, 2012) we find some surprising results. We can compare (somewhat non-systematically) the behavior of "returning inexperienced subjects" and "non-returning inexperienced subjects" since 12 of our 48 inexperienced subjects never returned to the lab. Non-returning inexperienced subjects earn  $\in 1.92$  (36%) less than returning inexperienced subjects. Although the difference is insignificant (MWU, p = 0.14, two-sided), we note that this is a large difference and is consistent with Guillén and Veszteg (2012). Importantly, there are a couple of instances in which their behavior also differs. In the TG1, the non-returners trust even more often (92%) than those who return to the lab at least once (61%, Fisher's exact test, p = 0.07, two-sided). Second, inexperienced subjects who never return are more risk averse (number of safe choices equals 6.25 in RE) compared to those who do return (4.74) (MWU, p = 0.02, two-sided).

the share of people who exploit. In other words, the belief when making the TG1 choice is biased toward players' own TG2 decision and the two choices are positively correlated. This would explain why, in TG1, experienced subjects choose optimally less often than inexperienced subjects.

<sup>&</sup>lt;sup>11</sup>Following Holt and Laury (2002), we simply count the number of safe choices, also for subjects with

# 5 Recruitment bias?

In order to demonstrate that recruitment procedures may be potentially biased when it comes to lab experience, we tracked the invitation procedure for two unrelated experiments at our lab. We document the share of (in-)experienced subjects (as defined above), plus subjects with an intermediate level of experience who participated in these experiments. The first experiment was conducted in two recruitment waves. A total of 236 participants signed up for one of 10 sessions. The second experiment comprised 12 sessions which were conducted in three recruitment waves. Here, 294 signed up for one of the sessions. Putting the two experiments together, the three waves had a total number of 140, 239, and 151 participants, respectively.

It turns out only 1.4% (2 of 140) participants in the first wave were inexperienced subjects compared to 5.9% in the second wave and 13.2% in the third. The share of experienced subjects is, by contrast, constant at a rate of about 20.0%, 17.6% and 18.5%, respectively. The rest are subjects with intermediate experience. A  $3\times3$  Fisher exact test suggests that these proportions differ significantly (p < 0.01).

We note that the bias we report is small in magnitude. The share of inexperienced subjects may vary across recruitment waves, but their overall impact on the decision data in an experiment would not be substantial when their share is as low as it is in our group of participants.

**Result 3** There is a moderate but significant recruitment bias in that disproportionally few inexperienced subjects sign up for sessions of the first recruitment waves.

We interpret Result 3 such that a recruitment bias is possible. Together with our above results this implies that experimental research might be biased when experimenters do not control for lab experience.

Why can a bias occur even though the recruitment process is random (all subjects in the pool face an equal likelihood of receiving an invitation)? For a bias to occur, the composition of the subject pool must change over the course of the recruitment waves. This may concern the general subject pool or the pool available for a specific experiment (that is, those subjects who respond).

There are several channels of how the general subject pool composition may change. It obviously changes when there is a major number of new potential subjects signing up for the lab between waves. For our data, we can exclude this possibility. The composition will also change when the number of, say, experienced or intermediate subjects in the subject pool is limited. A bias will occur since the pool of experienced or intermediate potential subjects becomes depleted over the course of the recruitment waves. Such depletion will occur when inexperienced potential subjects respond to lab invitations more slowly than experienced subjects.<sup>12</sup> (Since all our sessions were fully booked, there actually was competition for participation.)

Potential subjects may also have different response behaviors at different recruitment waves. For example, (in-)experienced potential subjects might have systematic differences in their lecture and exam schedule. However, for our study we are unaware of systematic differences in lectures or exams. More to the point, inexperienced subjects may learn to

non-monotone decisions.

<sup>&</sup>lt;sup>12</sup>The direction of causality is not obvious here: inexperienced subjects may be slow because they are inexperienced, or inexperienced subjects may be (or remain) inexperienced because they respond slowly.

respond more swiftly after failing to register. In contrast to experienced subjects, they can be naively unaware that there is competition for slots.

To further explore the recruitment bias, one would need to control for the shares of (in-)experienced people in the subject pool at the time of the recruitment waves. With such detailed information about the composition of the subject pool, one can analyze the percentage of inexperienced subjects who are invited who then attend vs. the percentage of experienced subjects who are invited who then attend the experiment. Such data may be more conclusive. Also helpful would be to protocol the exact sequence with which participants sign up for sessions. We leave these explorations for future research.

# 6 Conclusion

We analyze whether lab experience correlates with subjects' behavior. Departing from the usual random invitation procedures, we specifically target experienced subjects—subjects who had participated in at least ten other experiments—and inexperienced subjects—those who had never participated in an experiment but had voluntarily signed up for participation. We find that experienced subjects behave differently compared to inexperienced subjects in the trust game: experienced subjects trust less often and they are less trustworthy than inexperienced subjects. We also find that experienced subjects submit significantly fewer non-monotone decisions in a risk-elicitation task (Holt and Laury, 2002), although the risk attitudes themselves do not differ.

The observed correlation of lab experience and behavior in the trust game would not be a problem if subject experience was evenly distributed across sessions and treatments. Our research, however, also suggests that a bias in the composition of the experimental sessions is possible when subjects' experimental experience is not systematically controlled for during the recruitment process. Inexperienced subjects sign up relatively less often for early sessions and more often for later sessions or treatments conducted during a later phase of the research.<sup>13</sup>

We contribute to the literature in a number of ways. Consistent with previous work by Matthey and Regner (2013), we document a correlation of lab experience and behavior in the trust game. Second, we extend the analysis to other games including the traveler's dilemma and the beauty contest, but find no differences in these cases. Taken together, this seems to suggest that experiments on fairness and/or pro-social behavior may be more prone to this kind of bias than other experiments.

Our study is also in line with the work by Cleave et al. (2013) who compare the social and risk preferences of students who eventually participated in a laboratory experiment to those who did not. The authors find that those participants who sent less in a trust game were more likely to participate in a laboratory experiment (the same applies to the amount returned, but this effect, although substantial, was not significant). Considering that our results in the trust game were particularly pronounced for inexperienced subjects who never returned to the lab, our results are supportive of Cleave et al. (2013).

Even though the recruitment bias and the behavioral differences between inexperienced subjects and experienced subjects are not particularly strong, we believe the following measures for experimental issues deserve more debate:

<sup>&</sup>lt;sup>13</sup>While we do not study treatments, the recruitment bias we find has implications when (in-)experienced subjects are unevenly distributed across treatments.

Recruitment procedures. Experimenters may consider distributing their various treatments randomly or evenly across early and late experimental recruitment waves. This effect can be strengthened when more than one treatment is conducted in one session (a downside of which would be that the different sets of instructions cannot be read aloud) and when there are more smaller sessions rather than fewer larger sessions (with the downside than smaller sessions are less anonymous and not suitable for random matching). Smaller recruitment waves can avoid a bias when a time gap between those waves gives inexperienced subjects a chance to register.

Reporting recruitment procedures. Experimenters may consider explicitly reporting lab experience, especially for experiments on fairness and trust. Reporting the magnitude and sequence of the recruitment waves may also be informative.

Classroom vs. lab. Classroom experiments presumably involve a relatively large number of inexperienced subjects and should therefore probably not be compared to lab sessions (as suggested also by the results in Eckel and Grossman, 2000).

Cap on lab experience. Laboratories may consider imposing a cap on the maximum number of experiments participants may attend. We believe this is a useful measure, which we have also implemented, not least because with every additional experiment it becomes more likely that a participant will gain experience in a specific type of game (dilemma, fairness, coordination, etc.) Our data, however, suggest that this policy may miss the point when it comes to selection effects. These are likely to occur at rather early stages, namely, when subjects sign up for online recruitment systems in the first place (Cleave et al., 2013) and after they have conducted their first experiment(s) (Guillén and Veszteg, 2012). This is suggested by our data of non-returning inexperienced subjects and by the fact that, once subjects have gained a certain level of experience, behavior is no longer correlated with previous lab visits.

# References

- Andersen S., Ertaç S., Gneezy U., Hoffman M., List J. A. (2011). Stakes matter in ultimatum games. The American Economic Review 101(7):3427–3439
- Benjamini Y., Hochberg Y. (1995). Controlling the false discovery rate: a practical and powerful approach to multiple testing. Journal of the royal statistical society Series B (Methodological) pp. 289–300
- Blanco M., Engelmann D., Normann H.-T. (2011). A within-subject analysis of other-regarding preferences. Games and Economic Behavior 72(2):321–338
- Blanco M., Engelmann D., Koch A. K., Normann H.-T. (2014). Preferences and beliefs in a sequential social dilemma: a within-subjects analysis. Games and Economic Behavior 87:122–135
- Bolton G. E., Katok E., Ockenfels A. (2004). How effective are electronic reputation mechanisms? an experimental investigation. Management science 50(11):1587–1602
- Brandts J., Charness G. (2011). The strategy versus the direct-response method: a first survey of experimental comparisons. Experimental Economics 14(3):375–398
- Burks S. V., Carpenter J. P., Verhoogen E. (2003). Playing both roles in the trust game. Journal of Economic Behavior & Organization 51(2):195–216

- Capra C. M., Goeree J. K., Gomez R., Holt C. A. (1999). Anomalous behavior in a traveler's dilemma? American Economic Review 89(3):678–690
- Casari M., Cason T. N. (2009). The strategy method lowers measured trustworthy behavior. Economics Letters 103(3):157–159
- Casari M., Ham J. C., Kagel J. H. (2007). Selection bias, demographic effects, and ability effects in common value auction experiments. American Economic Review 97(4):1278–1304
- Cleave B. L., Nikiforakis N., Slonim R. (2013). Is there selection bias in laboratory experiments? the case of social and risk preferences. Experimental Economics 16(3):372–382
- Eckel C. C., Grossman P. J. (2000). Volunteers and pseudo-volunteers: The effect of recruitment method in dictator experiments. Experimental Economics 3(2):107–120
- Falk A., Meier S., Zehnder C. (2013). Do lab experiments misrepresent social preferences? the case of self-selected student samples. Journal of the European Economic Association 11(4):839–852
- Fehr E., Schmidt K. M. (1999). A theory of fairness, competition, and cooperation. Quarterly journal of Economics pp. 817–868
- Fischbacher U. (2007). z-tree: Zurich toolbox for ready-made economic experiments. Experimental economics 10(2):171–178
- Fischbacher U., Föllmi-Heusi F. (2013). Lies in disguise—an experimental study on cheating. Journal of the European Economic Association 11(3):525–547
- Garbarino E., Slonim R., Villeval M. C. (2016). Loss aversion and lying behavior: Theory, estimation and empirical evidence. mimeo
- Greiner B. (2015). Subject pool recruitment procedures: organizing experiments with orsee. Journal of the Economic Science Association 1(1):114–125
- Grosskopf B., Nagel R. (2008). The two-person beauty contest. Games and Economic Behavior 62(1):93–99
- Guillén P., Veszteg R. F. (2012). On "lab rats". Journal of Socio-Economics 41(5):714–720
- Güth W., Schmittberger R., Schwarze B. (1982). An experimental analysis of ultimatum bargaining. Journal of Economic Behavior & Organization 3(4):367–388
- Holt C. A., Laury S. K. (2002). Risk aversion and incentive effects. American Economic Review 92(5):1644-1655
- Johnson N. D., Mislin A. A. (2011). Trust games: A meta-analysis. Journal of Economic Psychology 32(5):865–889
- Matthey A., Regner T. (2013). On the independence of history: experience spill-overs between experiments. Theory and Decision 75(3):403–419
- Nagel R. (1995). Unraveling in guessing games: An experimental study. American Economic Review 85(5):1313–1326

- Oosterbeek H., Sloof R., Van De Kuilen G. (2004). Cultural differences in ultimatum game experiments: Evidence from a meta-analysis. Experimental Economics 7(2):171–188
- Oxoby R. J., McLeish K. N. (2004). Sequential decision and strategy vector methods in ultimatum bargaining: evidence on the strength of other-regarding behavior. Economics Letters 84(3):399–405
- Slonim R., Wang C., Garbarino E., Merrett D. (2013). Opting-in: Participation bias in economic experiments. Journal of Economic Behavior & Organization 90:43–70

# Experienced vs. Inexperienced Participants in the Lab: Do They Behave Differently?

V. Benndorf, C. Moellers, and H.-T. Normann

#### Online appendix

#### A Instructions

#### A.1 General part

Hello and welcome to our experiment. You are participating in an experiment on decision making. If you follow the instructions and apply them carefully, you can earn a considerable amount of money. We will pay you €7 in any case, but you can earn more money on top of that.

From now on you are not allowed to talk to any participant in the experiment. If you have a question, please raise your hand and one of the instructors will attend you. Please do not speak out aloud. Thank you.

Today's experimental session consists of five parts and an additional questionnaire at the end. You will get instructions for every part separately. You will not get any feedback on the decision you have taken during the experiment. But you will get to know the decision of your counterpart at the end of the experiment.

At the end of the session, the computer will randomly choose one of the five parts of the experiment based on which you are paid. You should take your time to make your decision. All the information you provide will be anonymous.

#### A.2 Trust game

In this part, the situation is as follows:

Person A and Person B are each called to make a decision that affects their payoffs. You are randomly paired with another participant and also the roles of Person A and Person B will be randomly determined by the computer.

Person A has two options: Person A can choose either "D" or "E" as seen in Figure 1.

Person B has to choose between "x" and "y", but only in the case where A has chosen "D".

Together the choices of A and B determine each person's payoff as shown in Figure 1:

If A chooses "E", both persons receive  $\in 5$ .

If A chooses "D" and B chooses "x", they get  ${\in}7$  each.

If person A chooses "D" and B chooses "y", the payoff is €3.50 and €8.50 for A and B, respectively.

You will get in any case the show-up fee of €7 if this part of the experiment is selected for the payment.

Before making your decisions please read carefully the following paragraph and take your time to analyse Figure 1.

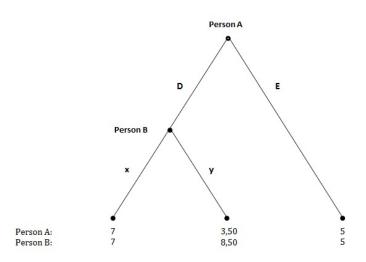


Fig. 1 Trust game

You will have to make decisions as if you were Person A and also as if you were Person B. In the latter case, for each of A's possible decisions ("D" or "E") you will also have to choose between "x" and "y".

In the case that this section is selected to determine your earnings, the computer will randomly pair you with another participant in the room and will assign the roles. The matching and roles assignment will remain anonymous. Once the computer had determined your role, only your decision in that role will be taken into account to determine your payoff.

Example 1: You have chosen "E" in case you have to make a decision for person A and "x" in case you are assigned the role of person B. You are randomly paired with another participant and your role is randomly chosen to be person B. Since your counterpart has chosen "D" in case she is person A and you chose "x", both of you receive  $\in$ 7 in addition to the show-up fee of  $\in$ 7.

Example 2: You have chosen "E" in case you have to make a decision for person A and "y" in case you are assigned the role of person B. You are randomly paired with another participant and your role is randomly chosen to be person B. Since your counterpart has chosen "D" in case she is person A and you chose "y", you get  $\in 8.50$  and person A gets  $\in 3.50$  in addition to the show-up fee of  $\in 7$ .

#### A.3 Beauty contest

In this part, the situation is as follows:

In this part of the experiment you are randomly paired with another participant. Both are asked to choose a number between 0 and 100. (The number can have up to two decimal points.) The person who chooses a number that is closest to 2/3 of the mean of the numbers chosen in that pair will receive  $\leq 10$ .

The winner will be determined as follows: First, the average number of both participants' choices will be computed. A target number will then be determined by multiplying the average of a pair's choices by two-thirds. The winner of this part of the experiment is the participant who is closest to the target number.

Remember that you will just choose a number but you won't get to know the choice of your counterpart. Only if this part is selected for the payment at the end of the experiment you will learn both numbers and the winner. If this part is chosen for the payment the winner of each pair receives  $\in 10$ . In the case of a tie, the points are divided between the winners, that is, each receives  $\in 5$  in addition to the show-up fee of  $\in 7$ .

#### A.4 Ultimatum game

In this part, the situation is as follows:

Person A is asked to choose one out of eleven possible distributions of money between her and Person B. Person B knows that A has been called to make these decision, and may either accept the distribution chosen by A, or reject it.

If Person B accepts A's proposed distribution, it will be implemented. If B rejects the offer, both receive nothing.

The roles of Person A and Person B will be randomly determined by the computer. Person A and B will remain anonymous.

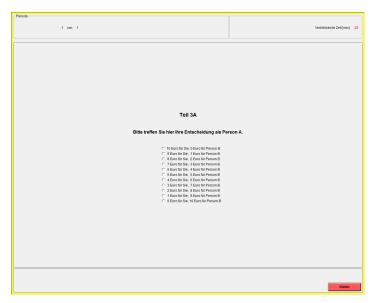


Fig. 2 Ultimatum game, first mover. Translation of the text: Part 3A; Please make your decision as Person A. The entries in the list have the form xEuro for you, 10-x Euro for Person B. The button says Continue.

Before making your decision please read carefully the following paragraphs.

In the case that this section is selected to determine your earnings, the computer will randomly pair you with another participant in the room and will randomly assign the A/B roles. The matching and roles assignment will remain anonymous.

You will have to make decisions as if you were Person A and also as if you were Person B.

In the first case you have to choose between a list of 11 different distributions of  $\leq$ 10 between the participant you are matched with and yourself.

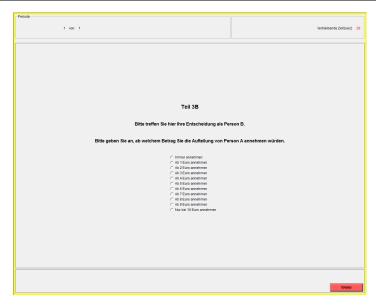


Fig. 3 Ultimatum game, second mover. Translation of the text: Part 3B; Please make your decision as Person B. Please enter the minimum offer of Person A for which you would accept the allocation. The entries in the list have the form Always accept; Accept starting at Euro x; Only accept Euro 10. The button says Continue.

For person B, you will have to choose your minimum acceptable offer, i.e. the lowest amount money you would accept if it was proposed by Person A. This of course implies rejection of all lower offers. Thus, if the amount of money offered Person A is lower than your minimum acceptable offer you and Person A will both earn zero profits.

If this part is chosen for the payment and you are assigned the role of Person A, you will earn the payoff you chose for yourself if the Person B that you are paired with accepts your offer. Otherwise, both will earn nothing.

If this part is chosen for the payment and you are assigned the role of Person B, you will earn the payoff that Person A that you are paired with chose for B, only if you had accepted that particular offer. Otherwise, you both earn nothing.

You will get in any case the show-up fee of €7 if this part of the experiment is selected for the payment.

#### A.5 Travelers' dilemma

In this part, the situation is as follows:

You and the person you are matched with will each have to choose an amount of money to claim, and your claim can be any number from 500 to 1000 cents. If your claims are equal, then you each get what you claimed. But if your claims are different, you each get an amount that is equal to the minimum of the two claims. In addition, the person making the larger claim is penalized and must give back 75 cents, and the person making the lower claim is rewarded and will receive an additional 75 cents.

To summarize,

 $\begin{aligned} & \text{Payoff} = \text{claim} & \text{if} & \text{Both claims equal} \\ & \text{Payoff} = \text{claim counterpart} - 75 \text{ Cents} & \text{if} & \text{Your claim is larger than the claim of your counterpart} \\ & \text{Payoff} = \text{your claim} + 75 \text{ Cents} & \text{if} & \text{Your claim is lower than the claim of your counterpart} \end{aligned}$ 

If this part is selected for the payment, you will be paired with another person, using a random draws by the computer. You will make a single decision, and your earnings will be determined by your decision and the decision of the person with whom you are matched.

You will get in any case the show-up fee of  $\in$ 7 if this part of the experiment is selected for the payment.

Example: You claimed 800 cents and the person you are matched with has claimed 650 cents. That means, the other person claimed less, so you are penalized and have to pay 75 cents to your counterpart. Therefore, you get the lower claim, i. e. 650 cents, minus 75 cents which is 575 cents. The person you are paired with gets her claim, i. e. 650 cents, plus 75 cents which is 725 cents.

#### A.6 Lying task

This part, you will play on your own and not with another participant. The situation is as follows:

We will soon equip you with a die. Please throw the die as soon as you are asked to. The first throw decides on how much money you will receive (if this part is chosen at the end). If you throw a "6" you receive €10. If you get any other number, that is "1", "2", "3", "4" or "5", you receive nothing.

We will allow you to throw the die more often afterwards to convince you that the die is working properly. However, only the first throw counts for your payoff.

If this part is chosen for payment, you get (in addition to the show-up fee of  $\in$ 7) the following payoff depending on the number you have thrown the first time:

Die shows	Payment
1	0€
2	0€
3	0€
4	0€
5	0€
6	10€

Table 1 Lying task

#### A.7 Questionnaire

This part, you will also play on your own and not with another participant. Moreover, this part is purely hypothetical, you will not receive payments from this part, it is excluded from the randomization described on the first page.

The Figure 4 summarizes 10 different binary lotteries. You have to take as-if decisions for each lottery. In each case you can either opt for Option A or for Option B.

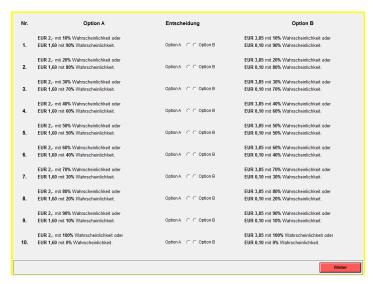


Fig. 4 Risk aversion. Translation of the text: The column headers are: No., Option A, Decision, Option B. The lotteries are presented in the form: Euro x with a probability of p% or Euro y with a probability of (100-p)%. The button says Continue.

Please make your decisions as if they were actually paid.

#### B Additional tables and figures

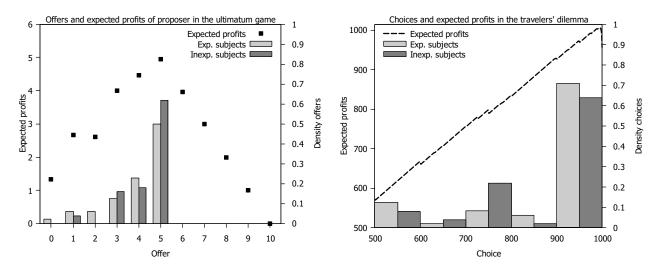


Fig. 5 The left panel shows the proposers' offers and their expected profits from choosing any offer in the UG given the observed responder behavior. The right panel illustrates choices and expected profits in the TD for any claim given the behavior of the participants.

Option A	Option B	Expected
		Payoff Difference
$1/10 \text{ of } \in 2.00, 9/10 \text{ of } \in 1.60$	$1/10 \text{ of } \in 3.85, 9/10 \text{ of } \in 0.10$	€1.17
2/10 of €2.00, $8/10$ of €1.60	$2/10 \text{ of } \in 3.85, 8/10 \text{ of } \in 0.10$	€0.83
$3/10 \text{ of } \in 2.00, 7/10 \text{ of } \in 1.60$	$3/10 \text{ of } \in 3.85, 7/10 \text{ of } \in 0.10$	€0.50
4/10 of €2.00, $6/10$ of €1.60	$4/10 \text{ of } \in 3.85, 6/10 \text{ of } \in 0.10$	€0.16
$5/10 \text{ of } \in 2.00, 5/10 \text{ of } \in 1.60$	$5/10 \text{ of } \in 3.85, 5/10 \text{ of } \in 0.10$	€-0.18
6/10 of €2.00, $4/10$ of €1.60	$6/10 \text{ of } \in 3.85, 4/10 \text{ of } \in 0.10$	€-0.51
7/10 of €2.00, $3/10$ of €1.60	$7/10 \text{ of } \in 3.85, 3/10 \text{ of } \in 0.10$	€-0.85
$8/10 \text{ of } \in 2.00, 2/10 \text{ of } \in 1.60$	$8/10 \text{ of } \in 3.85, 2/10 \text{ of } \in 0.10$	€-1.18
9/10 of €2.00, $1/10$ of €1.60	$9/10 \text{ of } \in 3.85, 1/10 \text{ of } \in 0.10$	€-1.52
10/10 of €2.00, $0/10$ of €1.60	$10/10 \text{ of } \in 3.85, 0/10 \text{ of } \in 0.10$	€-1.85

Table 2 Lottery choices taken from Holt and Laury (2002).

# PREVIOUS DISCUSSION PAPERS

- Benndorf, Volker, Moellers, Claudia and Normann, Hans-Theo, Experienced vs. Inexperienced Participants in the Lab: Do they Behave Differently?, May 2017.
- 250 Hunold, Matthias, Backward Ownership, Uniform Pricing and Entry Deterrence, May 2017.
- 249 Kreickemeier, Udo and Wrona, Jens, Industrialisation and the Big Push in a Global Economy, May 2017.
- Dertwinkel-Kalt, Markus and Köster, Mats, Local Thinking and Skewness Preferences, April 2017.
- 247 Shekhar, Shiva, Homing Choice and Platform Pricing Strategy, March 2017.
- 246 Manasakis, Constantine, Mitrokostas, Evangelos and Petrakis, Emmanuel, Strategic Corporate Social Responsibility by a Multinational Firm, March 2017.
- 245 Ciani, Andrea, Income Inequality and the Quality of Imports, March 2017.
- Bonnet, Céline and Schain, Jan Philip, An Empirical Analysis of Mergers: Efficiency Gains and Impact on Consumer Prices, February 2017.
- 243 Benndorf, Volker and Martinez-Martinez, Ismael, Perturbed Best Response Dynamics in a Hawk-Dove Game, January 2017.
  Published in: Economics Letters, 153 (2017), pp. 61-64.
- Dauth, Wolfgang, Findeisen, Sebastian and Suedekum, Jens, Trade and Manufacturing Jobs in Germany, January 2017.
  Forthcoming in: American Economic Review, Papers & Proceedings.
- 241 Borrs, Linda and Knauth, Florian, The Impact of Trade and Technology on Wage Components, December 2016.
- Haucap, Justus, Heimeshoff, Ulrich and Siekmann, Manuel, Selling Gasoline as a By-Product: The Impact of Market Structure on Local Prices, December 2016.
- Herr, Annika and Normann, Hans-Theo, How Much Priority Bonus Should be Given to Registered Organ Donors? An Experimental Analysis, November 2016.
- 238 Steffen, Nico, Optimal Tariffs and Firm Technology Choice: An Environmental Approach, November 2016.
- Behrens, Kristian, Mion, Giordano, Murata, Yasusada and Suedekum, Jens, Distorted Monopolistic Competition, November 2016.
- Beckmann, Klaus, Dewenter, Ralf and Thomas, Tobias, Can News Draw Blood? The Impact of Media Coverage on the Number and Severity of Terror Attacks, November 2016.
   Forthcoming in: Peace Economics, Peace Science and Public Policy.
- Dewenter, Ralf, Dulleck, Uwe and Thomas, Tobias, Does the 4<sup>th</sup> Estate Deliver? Towars a More Direct Measure of Political Media Bias, November 2016.
- Egger, Hartmut, Kreickemeier, Udo, Moser, Christoph and Wrona, Jens, Offshoring and Job Polarisation Between Firms, November 2016.

- 233 Moellers, Claudia, Stühmeier, Torben and Wenzel, Tobias, Search Costs in Concentrated Markets An Experimental Analysis, October 2016.
- 232 Moellers, Claudia, Reputation and Foreclosure with Vertical Integration Experimental Evidence, October 2016.
- Alipranti, Maria, Mitrokostas, Evangelos and Petrakis, Emmanuel, Non-comparative and Comparative Advertising in Oligopolistic Markets, October 2016. Forthcoming in: The Manchester School.
- Jeitschko, Thomas D., Liu, Ting and Wang, Tao, Information Acquisition, Signaling and Learning in Duopoly, October 2016.
- 229 Stiebale, Joel and Vencappa, Dev, Acquisitions, Markups, Efficiency, and Product Quality: Evidende from India, October 2016.
- Dewenter, Ralf and Heimeshoff, Ulrich, Predicting Advertising Volumes: A Structural Time Series Approach, October 2016.
- Wagner, Valentin, Seeking Risk or Answering Smart? Framing in Elementary Schools, October 2016.
- Moellers, Claudia, Normann, Hans-Theo and Snyder, Christopher M., Communication in Vertical Markets: Experimental Evidence, July 2016.
  Published in: International Journal of Industrial Organization, 50 (2017), pp. 214-258.
- Argentesi, Elena, Buccirossi, Paolo, Cervone, Roberto, Duso, Tomaso and Marrazzo, Alessia, The Effect of Retail Mergers on Prices and Variety: An Ex-post Evaluation, June 2016.
- Aghadadashli, Hamid, Dertwinkel-Kalt, Markus and Wey, Christian, The Nash Bargaining Solution in Vertical Relations With Linear Input Prices, June 2016. Published in: Economics Letters, 145 (2016), pp. 291-294.
- Fan, Ying, Kühn, Kai-Uwe and Lafontaine, Francine, Financial Constraints and Moral Hazard: The Case of Franchising, June 2016.

  Forthcoming in: Journal of Political Economy.
- Benndorf, Volker, Martinez-Martinez, Ismael and Normann, Hans-Theo, Equilibrium Selection with Coupled Populations in Hawk-Dove Games: Theory and Experiment in Continuous Time, June 2016.

  Published in: Journal of Economic Theory, 165 (2016), pp. 472-486.
- 221 Lange, Mirjam R. J. and Saric, Amela, Substitution between Fixed, Mobile, and Voice over IP Telephony Evidence from the European Union, May 2016. Published in: Telecommunications Policy, 40 (2016), pp. 1007-1019.
- Dewenter, Ralf, Heimeshoff, Ulrich and Lüth, Hendrik, The Impact of the Market Transparency Unit for Fuels on Gasoline Prices in Germany, May 2016. Published in: Applied Economics Letters, 24 (2017), pp. 302-305.
- Schain, Jan Philip and Stiebale, Joel, Innovation, Institutional Ownership, and Financial Constraints, April 2016.
- Haucap, Justus and Stiebale, Joel, How Mergers Affect Innovation: Theory and Evidence from the Pharmaceutical Industry, April 2016.
- 217 Dertwinkel-Kalt, Markus and Wey, Christian, Evidence Production in Merger Control: The Role of Remedies, March 2016.

- Dertwinkel-Kalt, Markus, Köhler, Katrin, Lange, Mirjam R. J. and Wenzel, Tobias, Demand Shifts Due to Salience Effects: Experimental Evidence, March 2016. Forthcoming in: Journal of the European Economic Association.
- Dewenter, Ralf, Heimeshoff, Ulrich and Thomas, Tobias, Media Coverage and Car Manufacturers' Sales, March 2016.
   Published in: Economics Bulletin, 36 (2016), pp. 976-982.
- Dertwinkel-Kalt, Markus and Riener, Gerhard, A First Test of Focusing Theory, February 2016.
- Heinz, Matthias, Normann, Hans-Theo and Rau, Holger A., How Competitiveness May Cause a Gender Wage Gap: Experimental Evidence, February 2016. Forthcoming in: European Economic Review, 90 (2016), pp. 336-349.
- Fudickar, Roman, Hottenrott, Hanna and Lawson, Cornelia, What's the Price of Consulting? Effects of Public and Private Sector Consulting on Academic Research, February 2016.
- Stühmeier, Torben, Competition and Corporate Control in Partial Ownership Acquisitions, February 2016.

  Published in: Journal of Industry, Competition and Trade, 16 (2016), pp. 297-308.
- 210 Muck, Johannes, Tariff-Mediated Network Effects with Incompletely Informed Consumers, January 2016.
- Dertwinkel-Kalt, Markus and Wey, Christian, Structural Remedies as a Signalling Device, January 2016.
   Published in: Information Economics and Policy, 35 (2016), pp. 1-6.
- Herr, Annika and Hottenrott, Hanna, Higher Prices, Higher Quality? Evidence From German Nursing Homes, January 2016.
  Published in: Health Policy, 120 (2016), pp. 179-189.
- 207 Gaudin, Germain and Mantzari, Despoina, Margin Squeeze: An Above-Cost Predatory Pricing Approach, January 2016.
  Published in: Journal of Competition Law & Economics, 12 (2016), pp. 151-179.
- Hottenrott, Hanna, Rexhäuser, Sascha and Veugelers, Reinhilde, Organisational Change and the Productivity Effects of Green Technology Adoption, January 2016. Published in: Energy and Ressource Economics, 43 (2016), pp. 172–194.
- Dauth, Wolfgang, Findeisen, Sebastian and Suedekum, Jens, Adjusting to Globalization Evidence from Worker-Establishment Matches in Germany, January 2016.
- 204 Banerjee, Debosree, Ibañez, Marcela, Riener, Gerhard and Wollni, Meike, Volunteering to Take on Power: Experimental Evidence from Matrilineal and Patriarchal Societies in India, November 2015.
- Wagner, Valentin and Riener, Gerhard, Peers or Parents? On Non-Monetary Incentives in Schools, November 2015.
- Gaudin, Germain, Pass-Through, Vertical Contracts, and Bargains, November 2015. Published in: Economics Letters, 139 (2016), pp. 1-4.
- 201 Demeulemeester, Sarah and Hottenrott, Hanna, R&D Subsidies and Firms' Cost of Debt, November 2015.

- Kreickemeier, Udo and Wrona, Jens, Two-Way Migration Between Similar Countries,October 2015.Forthcoming in: World Economy.
- Haucap, Justus and Stühmeier, Torben, Competition and Antitrust in Internet Markets,
   October 2015.
   Published in: Bauer, J. and M. Latzer (Eds.), Handbook on the Economics of the Internet,
   Edward Elgar: Cheltenham 2016, pp. 183-210.
- Alipranti, Maria, Milliou, Chrysovalantou and Petrakis, Emmanuel, On Vertical Relations and the Timing of Technology, October 2015.

  Published in: Journal of Economic Behavior and Organization, 120 (2015), pp. 117-129.
- 197 Kellner, Christian, Reinstein, David and Riener, Gerhard, Stochastic Income and Conditional Generosity, October 2015.
- 196 Chlaß, Nadine and Riener, Gerhard, Lying, Spying, Sabotaging: Procedures and Consequences, September 2015.
- 195 Gaudin, Germain, Vertical Bargaining and Retail Competition: What Drives Countervailing Power? September 2015.
- Baumann, Florian and Friehe, Tim, Learning-by-Doing in Torts: Liability and Information About Accident Technology, September 2015.
- Defever, Fabrice, Fischer, Christian and Suedekum, Jens, Relational Contracts and Supplier Turnover in the Global Economy, August 2015. Published in: Journal of International Economics, 103 (2016), pp. 147-165.
- Gu, Yiquan and Wenzel, Tobias, Putting on a Tight Leash and Levelling Playing Field: An Experiment in Strategic Obfuscation and Consumer Protection, July 2015. Published in: International Journal of Industrial Organization, 42 (2015), pp. 120-128.
- 191 Ciani, Andrea and Bartoli, Francesca, Export Quality Upgrading under Credit Constraints, July 2015.
- Hasnas, Irina and Wey, Christian, Full Versus Partial Collusion among Brands and Private Label Producers, July 2015.
- Dertwinkel-Kalt, Markus and Köster, Mats, Violations of First-Order Stochastic Dominance as Salience Effects, June 2015.
  Published in: Journal of Behavioral and Experimental Economics, 59 (2015), pp. 42-46.
- 188 Kholodilin, Konstantin, Kolmer, Christian, Thomas, Tobias and Ulbricht, Dirk, Asymmetric Perceptions of the Economy: Media, Firms, Consumers, and Experts, June 2015.
- Dertwinkel-Kalt, Markus and Wey, Christian, Merger Remedies in Oligopoly under a Consumer Welfare Standard, June 2015.
  Published in: Journal of Law, Economics, & Organization, 32 (2016), pp. 150-179.
- Dertwinkel-Kalt, Markus, Salience and Health Campaigns, May 2015. Published in: Forum for Health Economics & Policy, 19 (2016), pp. 1-22.
- Wrona, Jens, Border Effects without Borders: What Divides Japan's Internal Trade? May 2015.
- Amess, Kevin, Stiebale, Joel and Wright, Mike, The Impact of Private Equity on Firms' Innovation Activity, April 2015.
  Published in: European Economic Review, 86 (2016), pp. 147-160.

- 183 Ibañez, Marcela, Rai, Ashok and Riener, Gerhard, Sorting Through Affirmative Action: Three Field Experiments in Colombia, April 2015.
- Baumann, Florian, Friehe, Tim and Rasch, Alexander, The Influence of Product Liability on Vertical Product Differentiation, April 2015.
  Published in: Economics Letters, 147 (2016), pp. 55-58 under the title "Why Product Liability May Lower Product Safety".
- Baumann, Florian and Friehe, Tim, Proof beyond a Reasonable Doubt: Laboratory Evidence, March 2015.
- 180 Rasch, Alexander and Waibel, Christian, What Drives Fraud in a Credence Goods Market? Evidence from a Field Study, March 2015.
- Jeitschko, Thomas D., Incongruities of Real and Intellectual Property: Economic Concerns in Patent Policy and Practice, February 2015.

  Forthcoming in: Michigan State Law Review.
- Buchwald, Achim and Hottenrott, Hanna, Women on the Board and Executive Duration Evidence for European Listed Firms, February 2015.
- Heblich, Stephan, Lameli, Alfred and Riener, Gerhard, Regional Accents on Individual Economic Behavior: A Lab Experiment on Linguistic Performance, Cognitive Ratings and Economic Decisions, February 2015.
  Published in: PLoS ONE, 10 (2015), e0113475.
- Herr, Annika, Nguyen, Thu-Van and Schmitz, Hendrik, Does Quality Disclosure Improve Quality? Responses to the Introduction of Nursing Home Report Cards in Germany, February 2015.

  Published in: Health Policy, 120 (2016), pp.1162-1170.
- Herr, Annika and Normann, Hans-Theo, Organ Donation in the Lab: Preferences and Votes on the Priority Rule, February 2015.
  Published in: Journal of Economic Behavior and Organization, 131 Part B (2016), pp. 139-149.
- Buchwald, Achim, Competition, Outside Directors and Executive Turnover: Implications for Corporate Governance in the EU, February 2015.
- Buchwald, Achim and Thorwarth, Susanne, Outside Directors on the Board, Competition and Innovation, February 2015.
- Dewenter, Ralf and Giessing, Leonie, The Effects of Elite Sports Participation on Later Job Success, February 2015.
- Haucap, Justus, Heimeshoff, Ulrich and Siekmann, Manuel, Price Dispersion and Station Heterogeneity on German Retail Gasoline Markets, January 2015. Forthcoming in: The Energy Journal.
- 170 Schweinberger, Albert G. and Suedekum, Jens, De-Industrialisation and Entrepreneurship under Monopolistic Competition, January 2015. Published in: Oxford Economic Papers, 67 (2015), pp. 1174-1185.

Older discussion papers can be found online at:

http://ideas.repec.org/s/zbw/dicedp.html

Heinrich-Heine-University of Düsseldorf Düsseldorf Institute for Competition Economics (DICE)

Universitätsstraße 1\_ 40225 Düsseldorf www.dice.hhu.de