

Kilponen, Juha; Vanhala, Juuso

Working Paper

Productivity and job flows: heterogeneity of new hires and continuing jobs in the business cycle

ECB Working Paper, No. 1080

Provided in Cooperation with:

European Central Bank (ECB)

Suggested Citation: Kilponen, Juha; Vanhala, Juuso (2009) : Productivity and job flows: heterogeneity of new hires and continuing jobs in the business cycle, ECB Working Paper, No. 1080, European Central Bank (ECB), Frankfurt a. M.

This Version is available at:

<https://hdl.handle.net/10419/153514>

Standard-Nutzungsbedingungen:

Die Dokumente auf EconStor dürfen zu eigenen wissenschaftlichen Zwecken und zum Privatgebrauch gespeichert und kopiert werden.

Sie dürfen die Dokumente nicht für öffentliche oder kommerzielle Zwecke vervielfältigen, öffentlich ausstellen, öffentlich zugänglich machen, vertreiben oder anderweitig nutzen.

Sofern die Verfasser die Dokumente unter Open-Content-Lizenzen (insbesondere CC-Lizenzen) zur Verfügung gestellt haben sollten, gelten abweichend von diesen Nutzungsbedingungen die in der dort genannten Lizenz gewährten Nutzungsrechte.

Terms of use:

Documents in EconStor may be saved and copied for your personal and scholarly purposes.

You are not to copy documents for public or commercial purposes, to exhibit the documents publicly, to make them publicly available on the internet, or to distribute or otherwise use the documents in public.

If the documents have been made available under an Open Content Licence (especially Creative Commons Licences), you may exercise further usage rights as specified in the indicated licence.



EUROPEAN CENTRAL BANK

EUROSYSTEM

**WAGE DYNAMICS
NETWORK**

WORKING PAPER SERIES

NO 1080 / AUGUST 2009

**PRODUCTIVITY AND
JOB FLOWS**

**HETEROGENEITY OF
NEW HIRES AND
CONTINUING JOBS IN
THE BUSINESS CYCLE**

by Juha Kilponen
and Juuso Vanhala



EUROPEAN CENTRAL BANK

EUROSYSTEM



WORKING PAPER SERIES

NO 1080 / AUGUST 2009

**WAGE DYNAMICS
NETWORK**

PRODUCTIVITY AND JOB FLOWS HETEROGENEITY OF NEW HIRES AND CONTINUING JOBS IN THE BUSINESS CYCLE¹

by Juha Kilponen
and Juuso Vanhala²



In 2009 all ECB publications feature a motif taken from the €200 banknote.

This paper can be downloaded without charge from <http://www.ecb.europa.eu> or from the Social Science Research Network electronic library at http://ssrn.com/abstract_id=1444837.



¹ The authors wish to thank Olivier Blanchard, Matthieu Bussiere, Ricardo Caballero, Stephan Fahr, Erika Färnstrand, Christian Haefke, Michael Krause, Mika Kuismanen, Mika Maliranta, Christopher Pissarides, Tuomas Takalo, Timo Vesala, Jouko Vilmunen, Matti Viren and seminar participants at MIT, the ECB Wage Dynamics Network, 1st Nordic Summer Symposium in Macroeconomics, the European Economic Association 2007 meeting, 30th Annual Meeting of Finnish Economists and 13th International Conference on Macroeconomic Analysis and International Finance for comments and discussions.

The views expressed in this paper are those of the authors and do not necessarily reflect the views of the Bank of Finland or the European Central Bank.

² Both authors: Monetary Policy and Research Department, Bank of Finland, P.O. Box 160, FI-00101 Helsinki, Finland; e-mail: juuso.vanhala@bof.fi and juha.kilponen@bof.fi

Corresponding author: Juuso Vanhala

Wage Dynamics Network

This paper contains research conducted within the Wage Dynamics Network (WDN). The WDN is a research network consisting of economists from the European Central Bank (ECB) and the national central banks (NCBs) of the EU countries. The WDN aims at studying in depth the features and sources of wage and labour cost dynamics and their implications for monetary policy. The specific objectives of the network are: i) identifying the sources and features of wage and labour cost dynamics that are most relevant for monetary policy and ii) clarifying the relationship between wages, labour costs and prices both at the firm and macro-economic level.

The WDN is chaired by Frank Smets (ECB). Giuseppe Bertola (Università di Torino) and Julian Messina (Universitat de Girona) act as external consultants and Ana Lamo (ECB) as Secretary.

The refereeing process of this paper has been co-ordinated by a team composed of Gabriel Fagan (ECB, chairperson), Philip Vermeulen (ECB), Giuseppe Bertola, Julian Messina, Jan Babecký (CNB), Hervé Le Bihan (Banque de France) and Thomas Mathä (Banque centrale du Luxembourg).

The paper is released in order to make the results of WDN research generally available, in preliminary form, to encourage comments and suggestions prior to final publication. The views expressed in the paper are the author's own and do not necessarily reflect those of the ESCB.

© European Central Bank, 2009

Address

Kaiserstrasse 29
60311 Frankfurt am Main, Germany

Postal address

Postfach 16 03 19
60066 Frankfurt am Main, Germany

Telephone

+49 69 1344 0

Website

<http://www.ecb.europa.eu>

Fax

+49 69 1344 6000

All rights reserved.

Any reproduction, publication and reprint in the form of a different publication, whether printed or produced electronically, in whole or in part, is permitted only with the explicit written authorisation of the ECB or the author(s).

The views expressed in this paper do not necessarily reflect those of the European Central Bank.

The statement of purpose for the ECB Working Paper Series is available from the ECB website, <http://www.ecb.europa.eu/pub/scientific/wps/date/html/index.en.html>

ISSN 1725-2806 (online)

CONTENTS

Abstract	4
Non-technical summary	5
1 Introduction	7
2 Model	9
2.1 Match productivity	9
2.2 Matching and job flows	10
2.3 Value functions and match surplus	12
2.4 Wage determination	14
2.5 Job creation and destruction	15
2.6 Aggregate output	17
3 Calibration	18
4 Equilibrium responses to technology shocks	20
4.1 Responsiveness of new and old matches	21
4.2 Average productivity difference	29
5 Introducing nominal rigidities	30
6 Concluding remarks	31
References	35
Appendices	38
European Central Bank Working Paper Series	47

Abstract

This paper focuses on tenure driven productivity dynamics of a firm-worker match as a potential explanation of "unemployment volatility puzzle". We let new matches and continuing jobs differ by their productivity levels and by their sensitivity to aggregate productivity shocks. As a result, new matches have a higher destruction rate and lower, but more volatile, wages than old matches, as new hires receive technology associated with the latest vintage. Our contribution is to produce model driven stickiness of old jobs' wages which does not rely on ad hoc assumptions on wage rigidity. In our model, an aggregate productivity shock generates a persistent productivity difference between the two types of matches, creating an incentive to open new productive vacancies and to destroy old matches that are temporarily less productive. The model produces a well behaving Beveridge curve, despite endogenous job destruction, and more volatile vacancies and unemployment, without a need to rely on differing wage setting mechanisms of new and continuing jobs. Price rigidities do not alter the basic mechanism and the transmission of monetary policy shock is very similar to the standard New Keynesian model with search frictions.

Keywords: Matching, productivity shocks, job flows, Beveridge curve, vintage structure, nominal rigidities, monetary policy shock, tenure

JEL Classification: E24, E32, J64

Non-Technical Summary

This paper focuses on tenure driven productivity dynamics of a firm-worker match as a potential explanation of the "unemployment volatility puzzle". We study an economy in which new matches and continuing jobs differ in their productivity levels and in their sensitivity to aggregate productivity shocks. The former feature, lower productivity in new hires, implies that new matches have a higher destruction rate and lower wages than old matches, consistent with the empirical evidence. The latter feature, in turn, captures the basic idea that new hires receive productivity associated with the latest technology vintage, suggesting that young firms respond more and possibly with different margins to business cycle shocks than do the old ones (Campbell and Fisher, 1998).

We capture the match heterogeneity by using a vintage-type structure, where all matches are created as "new", but eventually transit exogenously from this state to "old". New and old matches differ in two ways: First, following a long tradition of works on productivity and job duration (or tenure), the productivity of matches is increasing with tenure, s.t. the average productivity of old matches is higher than that of new matches. This feature is typically attributed to e.g. learning by doing, learning of match quality or selection effects (e.g. Becker (1964), Brown (1989), Topel (1991)). Second, new matches are more responsive to aggregate productivity fluctuations than old matches. This means that positive realisations of productivity shocks lead into a temporary but persistent productivity advantage of new jobs over old jobs, but in the long run the aggregate shock induced productivity differences even out. This also means that the old jobs' wages more "sticky" with respect to new ones.¹ We emphasize this second feature as the stickiness of old jobs' wages is model driven and does not rely on *ad hoc* assumptions on wage rigidity as is common in the literature.

We show that heterogeneous productivity dynamics of new hires and continuing jobs tackles a number of problems in the standard matching model². First, the model produces a well behaving Beveridge curve despite endogenous job destruction. Second, it narrows the gap between the volatility of the model's labour market variables and actual data. The well behaving Beveridge curve is due to the fact that an aggregate productivity shock creates a temporary productivity difference between the two types of matches. This creates an incentive to create new productive vacancies and destroy the old matches that are temporarily less productive.³ Although employment adjustment does take place through the job destruction margin, it becomes

¹This feature is consistent with the idea that young plants (or firms) adopt more flexible organisations to cope with the greater risk and to exploit new opportunities. This suggests that young firms respond more and possibly with different margins to business cycle shocks than do the old ones (Campbell and Fisher, 1998).

²The standard matching model has difficulties to match key correlations and volatility of labour market variables and output (e.g. Shimer (2005), Hall (2005), Hornstein et al. (2005), Mortensen and Nagypál (2007a)). In particular, the standard matching model with endogenous job destruction fails to generate a strong positive (negative) correlation between output (unemployment) and vacancies: the Beveridge curve tends to be upward sloping. The reason is the sensitivity of the job destruction margin to exogenous shocks. Moreover, the standard model fails to generate the high volatility of labour market variables observed in the data.

³A similar mechanism is present also in the recent model by Michelacci and Lopez-Salido (2007), where old jobs cannot upgrade their technology in the same phase as new jobs.

less important relative to the standard model: there is a shift of employment adjustment from the job destruction margin towards the job creation margin. The shifting of adjustment margin from job destruction to job creation also increases the volatility of vacancies and unemployment and the model captures the dynamic correlations between labour market variables and output (and unemployment) better than the standard matching model.

1 Introduction

New hires and continuing jobs exhibit substantially differing productivity and wage dynamics as well as job separation behavior. Whereas it is well known that productivity and wages increase with tenure (e.g. Brown (1989), Topel (1991)) and that the probability of a job ending declines with tenure (e.g. Farber 1999), the differing wage cyclicalities of new hires and continuing jobs has been the focus of attention in recent labour market matching literature. Haefke et al. (2008) and Carneiro et al. (2008) provide evidence on the strong responsiveness of wages in new hires to productivity fluctuations, whereas wages of continuing jobs exhibit substantial rigidity. Pissarides (2008) surveys the empirical evidence about the cyclicalities of wages in new and continuing jobs and relates the evidence to the discussion of the 'unemployment volatility puzzle' in the Mortensen-Pissarides matching model. He argues that the observed cyclicalities of wages of new matches is consistent with the Nash wage equation, which gives a proportional relationship between wages and labour productivity, in the standard Mortensen-Pissarides model. Furthermore, he argues that given the weak empirical support for wage stickiness, plausible explanations of the unemployment volatility puzzle should not rely on a sticky wage *per se*, but should rather be consistent with the observed proportional relation between labor productivity and wages of new matches.

This paper focuses on tenure driven productivity dynamics of a firm-worker match as a potential explanation of the "unemployment volatility puzzle". We study an economy in which new matches and continuing jobs differ in their productivity levels and in their sensitivity to aggregate productivity shocks. The former feature, lower productivity in new hires, implies that new matches have a higher destruction rate and lower wages than old matches, consistent with the empirical evidence. The latter feature, in turn, captures the basic idea of Caballero and Hammour (1998) and Campbell (1997) where new hires receive productivity associated with the latest technology vintage, suggesting that young firms respond more and possibly with different margins to business cycle shocks than do the old ones (Campbell and Fisher, 1998). Instead of pursuing the path of incorporating alternative wage setting mechanisms in the matching model, we analyze the factors that underlie the standard Nash wage equation. Our contribution to the literature is to make old jobs' wages more rigid than new ones, without resorting to alternative wage setting mechanisms or *ad hoc* wage rigidity. In this sense, our approach is in the spirit of Mortensen and Nagypál (2007a) and Pissarides (2008) who conclude that a flexible wage is not the principal problem with the model and that the need for wage rigidity is overemphasized in the literature.

In order to capture the match heterogeneity, we use a vintage-type structure, where all matches are created as "new", but eventually transit exogenously from this state to "old". New and old matches differ in two ways: First, following a long tradition of works on productivity and job duration (or tenure), the productivity of matches is increasing with tenure, s.t. the average productivity of old matches is higher than that of new matches. In the literature, increasing productivity, and thus a wage increasing in tenure is attributed to e.g. learning by doing, learning of match quality or selection effects (e.g. Becker (1964), Brown (1989), Topel

(1991)). Second, new matches are more responsive to aggregate productivity fluctuations than old matches, which makes the old jobs' wages more "sticky" with respect to new ones.⁴ We emphasize this second feature as the stickiness of old jobs' wages is model driven and does not rely on *ad hoc* assumptions on wage rigidity as is common in the literature.

In our model new hires obtain a temporary but persistent productivity advantage over old jobs, but in the long run the aggregate shock induced productivity differences even out. This captures the standard property in vintage models that new hires receive productivity associated with the latest technology vintage, without producing a counterfactually higher productivity level of new hires relative to continuing jobs (Foster et al. 2006).

Our setup emphasizes the distinction between new and continuing matches, as opposed to e.g. Reiter (2008) who focuses on the timing of job creation in the business cycle. Reiter (2006) studies the role of embodied technological change on fluctuations in a matching model, where the productivity of a match depends partially on the aggregate productivity prevailing at the time of creating the match. We study an economy where matches are not locked into the prevailing technology at the job creation date as they eventually transit from new to old. We also model job destruction as arising endogenously from the optimizing decisions of agents in response to productivity shocks. This allows us to address the role of tenure related productivity differences and the non-trivial role of endogenous job destruction and creative destruction effects for the 'unemployment volatility puzzle' in the Mortensen-Pissarides matching model, as recently discussed by Mortensen and Nagypál (2007a, 2007b).

We show that heterogeneous productivity dynamics of new hires and continuing jobs tackles a number of problems in the standard matching model⁵. First, the model produces a well behaving Beveridge curve despite endogenous job destruction. Second, it narrows the gap between the volatility of the model's labour market variables and actual data. The well behaving Beveridge curve is due to the fact that an aggregate productivity shock creates a temporary productivity difference between the two types of matches. This creates an incentive to create new productive vacancies and destroy the old matches that are temporarily less productive.⁶ Although employment adjustment does take place through the job destruction margin, it becomes less important relative to the standard model: there is a shift of employment adjustment from the job destruction margin towards the job creation margin. The model thus produces a creative destruction or cleansing effect that Mortensen and Nagypál (2007a,b) suggest as a way to reconcile the Mortensen-Pissarides model with the data.

⁴This feature is consistent with the idea that young plants (or firms) adopt more flexible organisations to cope with the greater risk and to exploit new opportunities. This suggests that young firms respond more and possibly with different margins to business cycle shocks than do the old ones (Campbell and Fisher, 1998).

⁵The standard matching model has difficulties to match key correlations and volatility of labour market variables and output (e.g. Shimer (2005), Hall (2005), Hornstein et al. (2005), Mortensen and Nagypál (2007a)). In particular, the standard matching model with endogenous job destruction fails to generate a strong positive (negative) correlation between output (unemployment) and vacancies: the Beveridge curve tends to be upward sloping. The reason is the sensitivity of the job destruction margin to exogenous shocks. Moreover, the standard model fails to generate the high volatility of labour market variables observed in the data.

⁶A similar mechanism is present also in the recent model by Michelacci and Lopez-Salido (2007), where old jobs cannot upgrade their technology in the same phase as new jobs.

The shifting of adjustment margin from job destruction to job creation also increases the volatility of vacancies and unemployment and the model captures the dynamic correlations between labour market variables and output (and unemployment) better than the standard matching model. As opposed to many earlier papers (e.g. Farmer (2004), Shimer (2005), Hall (2005), and Gertler and Trigari (2005)), we do not need to take the route of introducing rigid wages. Rather, due to the heterogeneity of productivity dynamics and the assumption that wages are negotiated separately in the new and continuing jobs, wages of newly created matches are more procyclical than wages of continuing matches, consistent with the empirical evidence.

Finally, following the recent literature which combines New Keynesian monetary policy models with a search labour market framework, we introduce price rigidities into the model following Walsh (2005). It turns out that, price rigidities do not alter the basic mechanism. Furthermore, the transmission of interest rate changes is very similar to the standard New Keynesian model with search frictions.

The rest of the paper proceeds as follows. In section 2 we construct a Mortensen-Pissarides type matching model with endogenous job destruction and heterogeneity of matches. Section 3 describes the calibration of the model and in section 4 we analyse the behaviour of the model in response to productivity shocks. Section 5 introduces nominal rigidities into the model and discusses the transmission of monetary policy in the model. Section 6 concludes.

2 Model

We consider a discrete-time economy where there are three labour market states for both workers and firms. Workers may be either unemployed, or be employed in a *new* or an *old* match. Analogously, firms may either have an open vacancy, or have an occupied job in a *new* or an *old* match. Firm-worker matches are formed in a search market. All firm-worker pairs are initially new but may become old at an exogenous transition rate. Both new and old matches are subject to exogenous and endogenous job destruction. New and old matches differ wrt. their production function. Consequently their reservation productivity and job flow dynamics differ.

2.1 Match productivity

The productivity of a match depends on two factors: aggregate technology z_t which is common to all matches and on match-specific productivity a_{it} for which a value is drawn from a stationary distribution $F(a_{it})$ in each period. The stochastic shocks to z_t take place at the beginning of each period.

New and old jobs differ along two dimensions. First, newly created jobs are more responsive to aggregate technology shocks than continuing matches. Second, in line with the empirical evidence we allow the average productivity of old jobs to be higher than that of new jobs.

Formally, match output in a newly created and continuing matches is given by

$$a_{it}x^N(z_t) = a_{it}z_t \quad (1)$$

$$a_{it}x^O(z_t, \lambda) = a_{it}(z_t^\gamma - \lambda) \quad (2)$$

respectively. a_{it} is match specific productivity and z_t is the common aggregate technology shock that follows an $AR(1)$ process. Parameters γ and λ capture the relative responsiveness of old and new matches to aggregate technology shocks and the average productivity difference between new and old matches. Note that the empirical evidence suggests that $\gamma < 1$ and $\lambda < 0$. The parameter $\gamma < 1$ summarizes a number of reasons why continuing jobs may fail to fully incorporate the latest vintage of aggregate technology to their production process. For example, adoption of new technologies or managerial innovations may require costly organizational changes in a firm, changes in working practices, costly software updates etc. We abstract from the specifics of such obstacles/costs as our focus is on understanding the implications of this type of heterogeneity. The parameter λ captures increasing productivity with tenure that may be attributed to e.g. learning by doing or learning of match quality.

2.2 Matching and job flows

Unemployed workers and open vacancies are matched in a search labour market characterized by matching frictions. The number of matches in each period is determined by a matching function

$$m(u_t, v_t) = Au_t^\alpha v_t^{1-\alpha} \quad (3)$$

which is increasing in the number of unemployed workers u_t and open vacancies v_t and where $0 < \alpha < 1$. We thus assume that the matching function satisfies the standard properties.⁷ The probability of an open vacancy getting filled and the probability of a worker moving from unemployment to employment are given by

$$q^f(\theta_t) = \frac{m(u_t, v_t)}{v_t} \quad (4)$$

$$q^w(\theta_t) = \frac{m(u_t, v_t)}{u_t} \quad (5)$$

respectively, and where we denote labour market tightness $\theta_t = \frac{v_t}{u_t}$. The hazard rate q_t^f is decreasing and q_t^w is increasing in θ_t .

After being matched in period t , a firm-worker pair enters the next period $t + 1$ as a new match. In the beginning of that period, before production starts, it becomes immediately *old* with probability ϕ or remains *new* with probability $1 - \phi$. For already existing matches the same transition rule applies: matches that have remained *new* until that date become *old* with probability ϕ or remain *new* with probability $1 - \phi$ in the beginning of each period. Old matches remain old, and cannot become new.

Once the distribution of match types is determined, a fraction ρ^x of both types is destroyed by an exogenous shock. The surviving firm-worker pairs observe the aggregate productivity shock z_t and their match specific productivity realization a_{it} , after which they decide whether to start production or separate endogenously. There is a reservation productivity $\tilde{a}_t^j, j = N, O$ for both match types such that all new matches with productivity $a_{it} > \tilde{a}_t^j$ start production and

⁷The standard matching function is assumed to be homogenous and increasing in both of its arguments, concave and to have constant returns to scale.

all matches with a lower match specific realization are destroyed endogenously. The endogenous separation rate for matches of type j is then

$$\rho_t^{nj} = \Pr \left[a_t \leq \tilde{a}_t^j \right] = F \left(\tilde{a}_t^j \right). \quad (6)$$

where $F(\cdot)$ denotes cumulative distribution function of match specific productivity realizations. Note importantly that the reservation productivities \tilde{a}_t^N and \tilde{a}_t^O are not necessarily the same, although we assume that the match specific productivity draws are from the same distributions.

The total separation rate for matches of type j is

$$\rho_t^j = \rho^x + (1 - \rho^x) \rho_t^{nj}. \quad (7)$$

The separated workers return to the pool of searching unemployed workers within the same period.

We next turn to the job flow equations. The number of new matches that *enter* a period is given by

$$n_{t+1}^N = m(u_t, v_t) + (1 - \phi) (1 - \rho_t^N) n_t^N, \quad (8)$$

where n_{t+1}^N is the measure of employed new workers at the beginning of period $t + 1$ before production takes place. This consists of those workers that were matched in the previous period $m(u_t, v_t)$ and new workers of the previous period who remained new and survived from job destruction in the previous period. Notice that if $\phi = 1$, the measure of new workers at the beginning of period $t + 1$ consists of new matches only, i.e. $n_{t+1}^N = m(u_t, v_t)$.

The number of old matches that *enter* a period is given by

$$n_{t+1}^O = (1 - \rho_t^O) [n_t^O + \phi n_t^N]. \quad (9)$$

where n_t^O is a measure of employed old workers at the beginning of period $t + 1$ before production takes place. This consists of those who were old and survived from job destruction in the previous period. It also contains those who became old at the beginning of period $t + 1$ (when entering period $t + 1$). Alternatively, these are workers who were new in period t and became old at the end of the period after the end of production. Once more, notice a special case where $\phi = 1$. In this case, $n_{t+1}^O = (1 - \rho_t^O) [n_t^O + n_t^N]$. The overall number of matches that *enter* a period is given by

$$n_{t+1} \equiv n_{t+1}^N + n_{t+1}^O. \quad (10)$$

The number of searching workers u_t in period t differs from the number of unemployed workers $1 - n_t$ in the beginning of period t as some of the employed workers separate from their matches and start searching for a new job within the same period. A measure of workers who search in period t (and thus are not involved in production) is

$$u_t = 1 - n_t + (1 - \phi) \rho_t^N n_t^N + \rho_t^O (n_t^O + \phi n_t^N) \quad (11)$$

where $1 - n_t$ is the number of unmatched workers in the beginning of the period. $(1 - \phi) \rho_t^N n_t^N$ is the number of new matches at the beginning of the period that remain new and are subject



to job destruction at rate ρ_t^N and start to search, and $\rho_t^O(n_t^O + \phi n_t^N)$ is the number of matches in the beginning of the period which are destroyed at rate ρ_t^O and start to search. This consists of those that were already old at the beginning of period t , n_t^O , and those that were new, but became old at the beginning of period t , ϕn_t^N .

Next we turn into the net job creation and destruction rates. In each period $q_t^f v_t$ new vacancies are filled. A fraction ρ^x of the new and previously existing matches are destroyed exogenously at the beginning of the period. The rate of turnover is then $q_t^f \rho^x n_t$ and the net job creation rate can be expressed as

$$j c_t = \frac{q_t^f v_t}{n_t} - q_t^f \rho^x. \quad (12)$$

The net job destruction rate is given by

$$j d_t = \frac{(1 - \phi) \rho_t^N n_t^N + \rho_t^O (n_t^O + \phi n_t^N)}{n_t} - q_t^f \rho^x \quad (13)$$

where the first term on the RHS is the aggregate job destruction rate and $q_t^f \rho^x$ are the exogenously destroyed matches that re-match within the same period.⁸

2.3 Value functions and match surplus

Match surplus is a key element in determining job creation and destruction. The surplus is the difference between the asset values of being matched and the outside values and is given by

$$S_t^j(a_{it}) = [J_t^j(a_{it}) - V_t] + [W_t^j(a_{it}) - U_t] \quad (14)$$

$J_t^j(a_{it})$ and $W_t^j(a_{it})$ are the asset values for a firm and worker respectively of being matched and V_t and U_t are the asset values of being idle for the firm and the worker, that is, having an open vacancy for the firm and being unemployed for the worker.

The asset value to a firm of a filled new job with match specific productivity realization a_{it} is given by

$$\begin{aligned} J_{it}^N = & a_{it} x^N(z_t) - w_{it}^N(a_{it}) + E_t \beta \left\{ (1 - \rho^x) \left[\phi \int_{\tilde{a}_{t+1}^O}^{\infty} J_{t+1}^O(a) f(a) da \right. \right. \\ & \left. \left. + (1 - \phi) \int_{\tilde{a}_{t+1}^N}^{\infty} J_{t+1}^N(a) f(a) da \right] + \rho^x V_{t+1} \right\}. \end{aligned} \quad (15)$$

The value consists of the current payoff, given by the real value of match output $a_{it} x^N(z_t) = a_{it} z_t$ net of the wage cost $w_{it}^N(a_{it})$, and the expected future payoff of the match which is discounted according to the discount factor β . With probability ϕ the match becomes old and with probability $1 - \phi$ it remains new. The match survives exogenous job destruction with probability $(1 - \rho^x)$. For a surviving match that remains new or becomes old, a productivity realization below the respective reservation productivity \tilde{a}_{t+1}^N or \tilde{a}_{t+1}^O leads to endogenous separation. A match with a

⁸In the definitions of job destruction and job creation, we follow Trigari (2004) and Den Haan et. al. (2000).

productivity realization above the respective reservation productivity starts producing as either a new or an old match. In case of separation the firm gets the asset value of an open vacancy V_{t+1} .

The asset value of an old job is given by

$$J_{it}^O = a_{it}x^O(z_t) - w_{it}^O(a_{it}) + E_t\beta \left[(1 - \rho^x) \int_{\bar{a}_{t+1}^O}^{\infty} J_{t+1}^O(a) f(a) da + \rho^x V_{t+1} \right] \quad (16)$$

where match output and wage are determined by $a_{it}x^O(z_t, \lambda) = a_{it}(z_t^\gamma - \lambda)$ in period t and otherwise the equation has the same interpretation as the one for a new job. λ is the vintage parameter and γ determines a relative sensitivity of new matches to technology shocks when compared to old matches. For an old match the expected future payoff of the match is analogous to that of a new job, except that for old matches the future value is always that of an old match, as there is no transition from old matches back to new matches.

The value of an open vacancy satisfies

$$V_t = -\kappa + E_t\beta \left\{ q_t^f (1 - \rho^x) \left[\left(\phi \int_{\bar{a}_{t+1}^O}^{\infty} J_{t+1}^O(a) f(a) da + (1 - \phi) \int_{\bar{a}_{t+1}^N}^{\infty} J_{t+1}^N(a) f(a) da \right) - V_{t+1} \right] + V_{t+1} \right\} \quad (17)$$

where κ is the periodical search cost and the expected payoff of search is given by the second RHS term. With a probability q_t^f the firm matches with a worker, and with probability ϕ the match becomes old and with probability $1 - \phi$ it remains new. Endogenous separation and job values are given as above. If the firm doesn't match it gets the asset value of an open vacancy V_{t+1} .

Workers may either be unemployed and searching for a job or employed in a new or old match. The asset value of working in a *new* job with match specific productivity a_{it} is

$$W_{it}^N = w_{it}^N(a_{it}) + E_t\beta \left\{ (1 - \rho^x) \left[\phi \int_{\bar{a}_{t+1}^O}^{\infty} W_{t+1}^O(a_{t+1}) f(a) da + (1 - \phi) \int_{\bar{a}_{t+1}^N}^{\infty} W_{t+1}^N(a_{t+1}) f(a) da \right] + \rho^x U_{t+1} \right\} \quad (18)$$

The worker receives a wage of a new job $w_{it}^N(a_{it})$ in period t , depending on the production function $a_{it}x^N(z_t) = a_{it}z_t$. In the next period, with probability ϕ the match becomes old and with probability $1 - \phi$ it remains new. If the match survives exogenous job destruction, the old or new match with a productivity realization below the reservation productivity \bar{a}_{t+1}^O and \bar{a}_{t+1}^N respectively will separate endogenously. A match with a productivity realization above the respective reservation productivity will produce as either new or old matches with the value $W_{it+1}^j(a_{it+1})$, $j = N, O$. In case of separation the worker gets the asset value of unemployment U_{t+1} .

The value of working in an *old* job with match specific productivity a_{it} is

$$W_{it}^O = w_{it}^O(a_{it}) + E_t \beta \left[(1 - \rho^x) \int_{\bar{a}_{t+1}^O}^{\infty} W_{t+1}^O(a_{t+1}) f(a) da + \rho^x U_{t+1} \right] \quad (19)$$

with an analogous interpretation to equation (16) above. Notice that if matches are similar in all respects, equation (18) and (19) deliver the same. In particular, transition probability has no effect on determination of wages.

The value of unemployment U_t is given by

$$U_t = b + E_t \beta \left\{ q_t^w (1 - \rho^x) \left[\phi \int_{\bar{a}_{t+1}^O}^{\infty} W_{t+1}^O(a_{t+1}) f(a) da + (1 - \phi) \int_{\bar{a}_{t+1}^N}^{\infty} W_{t+1}^N(a_{t+1}) f(a) da - U_{t+1} \right] + U_{t+1} \right\}. \quad (20)$$

where b is the flow utility of non-market activities and the term in brackets is the asset value of search on the labour market. With a probability q_t^w the worker matches with a firm, and with probability ϕ the match becomes old and with probability $1 - \phi$ it remains new. Endogenous separation and the asset values of being matched in an old and new match are given analogously as above. An unmatched worker continues to receive the asset value of unemployment U_{t+1} .

2.4 Wage determination

We assume that wages are negotiated each period and separately for new and old matches. In both match types, the total intertemporal match surplus is shared through a Nash-bargaining process between the firm and the worker, giving rise to two separate Nash wage equations. Accordingly, the individual wage rate satisfies

$$w_{it}^j = \arg \max \left[W_t^j(a_{it}) - U_t \right]^\eta \left[J_t^j(a_{it}) - V_t \right]^{1-\eta}, \quad j = N, O \quad (21)$$

where the parameter η represents the worker's share of the match surplus. The first order condition is

$$\eta \left(J_{it}^j - V_t \right) = (1 - \eta) \left(W_{it}^j - U_t \right) \quad (22)$$

Substituting from the value equations and using the free entry condition $V_t = 0$ in the first order condition we arrive to the familiar individual Nash wage equation for new and old matches⁹

$$w_{it}^j = \eta \left(a_{it} x^j(z_t) + \kappa \theta_t \right) + (1 - \eta) b, \quad j = N, O \quad (23)$$

The wage depends both on idiosyncratic and aggregate conditions. Equation (23) also reflects the fact that wages are bargained after the realization of the idiosyncratic productivity a_{it} . The Nash wage equation implies that the wage dynamics between the new and old matches differ to the extent that match specific productivity a_{it} and responsiveness to aggregate technology

⁹See appendix for details.

shocks $x^j(z_t)$ differ. Our model thus captures the different wage dynamics in the old and new matches by relying on different match productivity dynamics, instead of assuming that the wage determination mechanism between new and old matches differs. The wage equation captures the standard feature that the worker's wage becomes increasingly dependent on the idiosyncratic component as the employment relationship matures. This reflects a higher dependence on accumulated match specific skills and less dependence on the value of outside job opportunities, which are more cyclical than the match specific component of wages. In this sense, the wages of old jobs appear more sticky than the wages of new jobs.

We define aggregate wages for each match type (new and old) as

$$w_t^j = \int_{\bar{a}_t^j}^{\infty} \frac{f(a^j)}{1 - F(\bar{a}_t^j)} w_t^j(a) da, \quad j = N, O. \quad (24)$$

Finally, aggregating over old and new matches we get the aggregate economy wide wage

$$w_t = \frac{(1 - \rho_t^N) (1 - \phi) n_t^N w_t^N + (1 - \rho_t^O) [n_t^O + \phi n_t^N] w_t^O}{(1 - \rho_t^N) (1 - \phi) n_t^N + (1 - \rho_t^O) [n_t^O + \phi n_t^N]}, \quad (25)$$

where $(1 - \rho_t^N) (1 - \phi) n_t^N + (1 - \rho_t^O) [n_t^O + \phi n_t^N]$ is a measure of workers involved in production, of which $(1 - \rho_t^N) (1 - \phi) n_t^N$ is a measure of workers in the new matches after destruction and transition and $(1 - \rho_t^O) [n_t^O + \phi n_t^N]$ is a measure of workers who after transition are in old matches and have survived job destruction. In essence, the aggregate wage is a weighted average (with time varying weights) of the wages in new and old matches. Consequently, the aggregate wage dynamics contain the composition effect due to fluctuations in the share of workers in old and new jobs. Note that in the special case where $\phi = 1$, equation (25) implies that $w_t = w_t^O$. This is natural, since in this case all new matches become old before the endogenous decision to continue with the match takes place, and thus before the wages are bargained.

2.5 Job creation and destruction

2.5.1 Job creation condition

Free entry of firms to the market implies that firms enter until the value of posting a vacancy is driven to zero in equilibrium. Setting $V_{t+i} = 0$ in (17) and substituting equation (15) produces the job creation condition

$$\frac{\kappa}{q_t} = E_t \beta (1 - \rho^x) \left[\phi \int_{\bar{a}_{t+1}^O}^{\infty} J_{t+1}^O(a) f(a) da + (1 - \phi) \int_{\bar{a}_{t+1}^N}^{\infty} J_{t+1}^N(a) f(a) da \right]. \quad (26)$$

This equation states that expected search costs are equal to expected value of a filled job. The expected value of a filled job takes into account the transition probability of new job becoming old immediately.

The job creation condition can be expressed more explicitly as a function of endogenous reservation productivities of the two job types. Using the free-entry condition and the relevant

wage equations (23) and (19) in the value equations for a new and old job (15) and (16) yields

$$J_{it}^N = (1 - \eta) (a_{it} x^N(z_t) - b) - \eta \kappa \theta_t \quad (27)$$

$$+ E_t \beta (1 - \rho^x) \left[\phi \int_{\tilde{a}_{t+1}^O}^{\infty} J_{t+1}^O(a) f(a) da + (1 - \phi) \int_{\tilde{a}_{t+1}^N}^{\infty} J_{t+1}^N(a) f(a) da \right],$$

$$J_{it}^O = (1 - \eta) (a_{it} x^O(z_t) - b) - \eta \kappa \theta_t + E_t \beta (1 - \rho^x) \int_{\tilde{a}_{t+1}^O}^{\infty} J_{t+1}^O(a) f(a) da \quad (28)$$

Evaluating these expressions at $a_{it} = \tilde{a}_t^j$, noting that $J_t(\tilde{a}_t^j) = 0$, and then subtracting the resulting equations from (27) and (28) respectively yields

$$J_{it}^j = (1 - \eta) x^j(z_t) (a_{it} - \tilde{a}_t^j). \quad (29)$$

Substituting (29) into the job creation condition (26) we arrive to an alternative expression for job creation condition which expresses the job creation condition as a function of the reservation productivities

$$\frac{\kappa}{q_t^f} = E_t \beta (1 - \rho^x) (1 - \eta) \left[\phi x^O(z_{t+1}) \int_{\tilde{a}_{t+1}^O}^{\infty} (a_{it+1} - \tilde{a}_{t+1}^O) dF(a_{it+1}) \right. \quad (30)$$

$$\left. + (1 - \phi) x^N(z_{t+1}) \int_{\tilde{a}_{t+1}^N}^{\infty} (a_{it+1} - \tilde{a}_{t+1}^N) dF(a_{it+1}) \right].$$

Naturally, there is only one job creation condition in the model, since all the new jobs are new matches.

2.5.2 Job destruction condition

Jobs are endogenously destroyed when the realization of match productivity makes the value of the match go to zero such that

$$S_{it}^j(\tilde{a}_t^j) = 0, \quad j = N, O \quad (31)$$

This condition implicitly determines the reservation productivities for old and new jobs. Because new and old jobs differ by productivity dynamics also the reservation productivities, and thus job destruction rates, for old and new matches are distinct. Due to the assumption of Nash bargaining this reservation productivity can equally be determined by the value of \tilde{a}_t^j at which match surplus is zero for either the firm or the worker.

Setting (27) and (28) to equal zero and substituting (29) we obtain the following job destruction conditions for new and old jobs

$$\tilde{a}_t^N x^N(z_t) - b - \frac{\eta}{1-\eta} \kappa \theta_t \quad (32)$$

$$\begin{aligned} & + E_t \beta (1 - \rho^x) \left[\phi x^O(z_{t+1}) \int_{\tilde{a}_{t+1}^O}^{\infty} (a_{it+1} - \tilde{a}_{t+1}^O) dF(a_{it+1}) \right. \\ & \left. + (1 - \phi) x^N(z_{t+1}) \int_{\tilde{a}_{t+1}^N}^{\infty} (a_{it+1} - \tilde{a}_{t+1}^N) dF(a_{it+1}) \right] \\ = & 0. \end{aligned}$$

$$\begin{aligned} & \tilde{a}_t^O x^O(z_t) - b - \frac{\eta}{1-\eta} \kappa \theta_t + \\ & E_t \beta (1 - \rho^x) x^O(z_{t+1}) \int_{\tilde{a}_{t+1}^O}^{\infty} (a_{it+1} - \tilde{a}_{t+1}^O) dF(a_{it+1}) \\ = & 0. \end{aligned} \quad (33)$$

We can relate the two reservation productivities by setting the LHS of (32) and (33) equal and cancelling terms. This yields

$$\begin{aligned} & E_t \beta (1 - \rho^x) (1 - \phi) \left[x^N(z_t) \int_{\tilde{a}_{t+1}^N}^{\infty} (a_{it+1} - \tilde{a}_{t+1}^N) dF(a_{it+1}) \right. \\ & \left. - x^O(z_t) \int_{\tilde{a}_{t+1}^O}^{\infty} (a_{it+1} - \tilde{a}_{t+1}^O) dF(a_{it+1}) \right] \\ = & \tilde{a}_t^O x^O(z_t) - \tilde{a}_t^N x^N(z_t) \end{aligned} \quad (34)$$

This relation will be used in the calibration of reservation productivities.

2.6 Aggregate output

Aggregate output Q_t is determined by output produced by workers in the new and old matches. Integrating over the production of all matches yields:

$$Q_t = (1 - \rho_t^N) (1 - \phi) n_t^N x^N(z_t) H(\tilde{a}_t^N) + (1 - \rho_t^O) [n_t^O + \phi n_t^N] x^O(z_t) H(\tilde{a}_t^O) \quad (35)$$

where $H(\tilde{a}_t^j) = \int_{\tilde{a}_t^j}^{\infty} a_{it} \frac{f(a_{it})}{1-F(\tilde{a}_t^j)} da_{it}$, $j = N, O$, is the conditional expectation of productivity realizations in new and old matches, and where we have used the fact that $(1 - \rho_t^j) = (1 - \rho^x)[1 - F(\tilde{a}_t^j)]$. Note that although the match specific productivity draws arrive from the same distribution $F(\cdot)$, possibly differing reservation productivities imply that the average productivity of the match types may differ. This is the case when we allow for vintage structure and set $\lambda \neq 0$.¹⁰ Finally, aggregate income Y_t defined as total production net of vacancy costs is:

$$Y_t = Q_t - \kappa v_t. \quad (36)$$

¹⁰In principle, one could also assume that the distributions for the first and subsequent period matches are different. This approach has been taken for instance in Mortensen and Nagypal (2007)

3 Calibration

We study the model's properties by linearizing the respective equilibrium conditions around their deterministic steady state and then evaluating the model's performance by means of impulse responses and stochastic simulations.¹¹ In particular, we compare the main unconditional moments produced by different versions of the model to those of the quarterly US data during 1951-2003. Our main interest is to contrast the performance of the model with heterogeneous matches to the standard model. The standard model is obtained by setting $\phi = 1$, $\lambda = 0$ and $\gamma = 1$. Our strategy is to calibrate the standard model following typical values from the literature (e.g. Walsh (2003, 2005), Trigari (2004), Krause and Lubik (2003) and den Haan et al. (2000)). Table 1 summarizes the calibration of the standard model.

The quarterly discount factor is set to $\beta = 0.99$. Job flows are determined by the matching and separation probabilities of firms and workers. The quarterly rate of filling vacancies is set to $\bar{q}^f = 0.71$, following den Haan et al. (2000). The job finding probability of the workers is set endogenously to $\bar{q}^w = 0.61$. This implies that labour market tightness $\bar{\theta}$ is 0.87. Shimer (2005) reports monthly job finding probability to be 0.45 in the US. If we aggregate the monthly job finding probability of 0.45 to a quarterly frequency, we get $\bar{q}^w = 0.83 = (1 - (1 - 0.45)^3)$. This is somewhat higher than our value of 0.61. For the matching function, we set $\alpha = 0.4$. This is in accordance with the empirical studies of the matching function¹². As for the worker's bargaining power and value of leisure, we use a standard calibration of $\eta = \alpha$. This internalizes the search externality.¹³ The size of the labour force is normalized to one and the employment rate is set to $\bar{n} = 0.94$, which implies an unemployment rate of 6 percent, close to true mean in the US data. For the exogenous job destruction rate we use the value calibrated by den Haan et al. (2000) $\rho^x = 0.068$ and this is the same for both new and old matches.¹⁴

Since our model makes a distinction between new and continuing matches, we need to determine the relative share of new and old matches in the steady state. We calibrate this share such that at given values of ϕ and λ , the aggregate job destruction rate is consistent with the empirical value of 0.1. We do this by employing the aggregate (steady state) job destruction rate given by (51). After fixing the ratio of old matches to employment \bar{n}^O/\bar{n} , we use the equation

$$\frac{\bar{n}^O}{\bar{n}} = \frac{(1 - \bar{\rho}^O) \phi}{\bar{\rho}^O + \phi(1 - \bar{\rho}^O)} \quad (37)$$

to compute $\bar{\rho}^O$ and thus reservation productivity \bar{a}^O for old jobs at given ϕ . After finding $\bar{\rho}^O$ we infer \bar{n}^N from the aggregate constraint $\bar{n}^N = \bar{n} - \bar{n}^O$. Using a linearized version of (34) and \bar{a}^O

¹¹Linearised equations and the deterministic steady state equations are provided in appendix A.1 and A.2.

¹²See e.g. Petrongolo and Pissarides (2001) and Blanchard and Diamond (1989).

¹³This is also known as Hosios (1990) efficiency condition: Workers bargaining power η is equal to elasticity of matching function with respect to unemployment. This makes bargaining efficient, in the sense that it maximizes the present value of market and non market income net of vacancy costs in the standard model. See Shimer (2005) for details.

¹⁴In the steady state, a measure of old matches which is destroyed must be equal to the measure of new matches that become old minus the measure which is destroyed. This secures that steady state distribution of old and new matches is well defined and constant in the steady state.

computed earlier we can then find $\bar{\rho}^N$ i.e. the reservation productivity of the new matches \bar{a}^N . Note that in the standard case, where $\phi = 1$, (37) implies that $\bar{n}^O = (1 - \bar{\rho}^O) \bar{n}$. This is natural, since it states that, in the steady state, the measure of old matches must be equal to \bar{n} minus those destroyed. We assume that $F(\bar{a}^j)$, $j = N, O$ is log normal c.d.f. with support $\mu_{\ln A} = 0$ and $\sigma_{\ln A} = 0.12$.¹⁵ These values are roughly consistent with den Haan et al. (2000) and Walsh (2005) and Krause and Lubik (2005).

Once reservation productivities for new and old matches have been found, we infer $m(u_t, v_t)$ from the steady state equation (3) and then compute \bar{v} and \bar{q}^w from (4) and (5). The level parameter A in the matching function is then computed from the following steady state condition:

$$\bar{n}^N = \frac{A\bar{\theta}^{1-\alpha}\bar{u}}{1 - (1 - \phi)(1 - \bar{\rho}^N)} \quad (38)$$

Note again that in the standard case where $\phi = 1$, this reduces to $\bar{n}^N = A\bar{\theta}^{1-\alpha}\bar{u}$. The periodical search cost κ and the value of leisure b are inferred from the steady state job creation condition (52) and the job destruction condition for old jobs (54), respectively.

Finally, the log of the aggregate productivity shock z_t is assumed to follow the first order autoregressive process. We estimate the $AR(1)$ coefficient and the standard error of innovations using the US data (see appendix B for details of the data). The point estimate for the first order autocorrelation coefficient is 0.78 with an unconditional standard deviation of 0.014 for the HP(1600) filtered productivity process. Innovations have a standard error of 0.0088.¹⁶ These values are basically the same as those reported in Hagedorn and Manovskii (2008).

Parameter	Value	Steady state	Value
β	0.99	\bar{n}	0.94
η	0.60	\bar{n}^O / \bar{n}	0.9
α	η	b / \bar{w}	0.63
$\mu_{\ln A}$	0	$\kappa v / \bar{y}$	0.009
$\sigma_{\ln A}$	0.12	\bar{v}	0.13
ρ_x	0.068	\bar{u}	0.15
γ	1	$\bar{\rho}^O$	0.10
ϕ	1	$\bar{\rho}^N$	0.10
λ	0	\bar{q}^f	0.71
σ_ϵ	0.0088	\bar{q}^w	0.61
ρ_z	0.78	$\bar{\rho}$	0.10
A	0.65		

Table 1: Parameters and steady state values in the standard model

As for the explicit values of the parameters ϕ , γ and λ , recall that the standard model is

¹⁵Mortensen and Pissarides (1994) used uniform distribution for $F(\bar{a})$.

¹⁶Labour productivity is measured in terms of log real non-farm output per log total non-farm employment

reproduced by setting $\phi = \gamma = 1$ and $\lambda = 0$. In this case, all new matches are converted to old before the endogenous decision to continue with the match takes place. In addition, all matches are similar in their responsiveness to productivity shocks and the steady state level of match productivities are the same.

To calibrate the heterogeneity, we draw on different literature. First, our preferred value for γ , the responsiveness of old matches to aggregate technology shocks, involves matching the responsiveness of wages of new and old jobs to aggregate unemployment rate roughly in accordance with the empirical literature summarized for instance in Pissarides (2008). In our preferred calibration, the difference between the elasticity of wages to unemployment of new and old matches is roughly 1.3, which is a plausible value in the light of the empirical evidence summarized in Pissarides (2008). This is achieved by setting $\gamma = 0.5$. Note that, in general, $\gamma < 1$ captures the basic idea of Caballero and Hammour (1998) and Campbell (1995) that the new firms receive productivity associated with the latest technology.

In order to calibrate the productivity level parameter λ , we exploit the following features. On the one hand, $\lambda < 0$ implies that in the steady state, the new jobs have a higher destruction rate than the old jobs. On the other hand, $\lambda < 0$ reduces an incentive to replace old matches with new ones in the face of positive and persistent productivity shocks. Combining $\lambda = -0.03$ with $\phi = 0.1$ and $\gamma = 0.5$ results in the standard error of aggregate job separation rate which is reasonably close to its empirical value of 2.78. At the same time, the separation rate of new jobs is roughly 20 % higher than that in the old jobs, also a reasonable number. Finally, as for the calibration of ϕ , we rely on Baldwin (1995), who has found that about half of the new entrants die within the first decade, while those who survive reach average productivity in about decade. This seems to support the fact that transition from new to old is a very slow process, i.e. that realistic values for ϕ should be closer to zero than 1. Since the empirical evidence does not give us a direct way to calibrate exact values for ϕ , we let $\phi \in (1, 0.3, 0.1)$. Our preferred value for ϕ is 0.1. An alternative way to calibrate the key parameters (γ, λ) would be to draw on micro level evidence on the wage-tenure relationship. For instance, Arozamena and Centeno (2006) find that the current wage-current unemployment elasticity significantly decreases with tenure. That the wage level increases with tenure has also been reported in a number of studies as discussed earlier. However, this evidence, although highly relevant to our basic idea, is difficult to quantify in our simplified model setup. We thus focus on the basic mechanism but note that existing micro-evidence on wage-tenure relationship could warrant alternative calibration strategies.

4 Equilibrium responses to technology shocks

After a persistent technology shock, the standard Mortensen and Pissarides (1994) model suggests that vacancies and thus also net job creation reacts on impact, while output and unemployment follow a hump-shape pattern. Labour market tightness or the vacancies to unemployment ratio, v/u , reacts also on impact. Due to the hump shaped pattern of the unemployment rate, the model with endogenous job destruction has difficulties to produce a negative correlation between vacancies and unemployment, *i.e.* that after a positive technology shock the vacancy rate goes up

and the unemployment rate drops contemporaneously. Our model with heterogeneous matches exhibits less such difficulties.

4.1 Responsiveness of new and old matches

We start the discussion of the model's performance by considering the heterogeneity in responsiveness of new and old matches to aggregate productivity shocks. We set $\gamma = 0.5$ s.t. old matches are less responsive than new hires and study two cases where the transition rate $\phi = 0.5$ and $\phi = 0.3$, while keeping $\lambda = 0$ in both cases. In each case, we re-calibrate the share of old matches to total employment such that $\bar{p} = 0.1$. Notice also that in the steady state the reservation productivity of old and new matches are the same. This is due to the fact that $\lambda = 0$ so the steady state average productivity level of new and old matches is equal i.e. we abstract from the vintage structure. We discuss the role of vintage later on.

4.1.1 Impulse responses

Figure 1 draws the impulse responses. In response to aggregate productivity shocks, the model with heterogeneous matches ($\gamma = 0.5$ with $\phi = 0.3$ and $\phi = 0.1$) shows a clearly stronger response of vacancies and job creation when compared to the standard model. The response of vacancies also shows clearly more persistence. On the contrary, the response of job destruction becomes muted.

Comparing the relative responses of job creation and job destruction, it is clear that heterogeneity shifts employment adjustment increasingly to the job creation margin (compare the case where $\phi = 0.3$ and $\phi = 0.1$ to the standard model in Figure 1). After a positive technology shock, a temporary productivity difference between new and old jobs creates an incentive for firms to create new productive vacancies and destroy the old matches that are temporarily less productive. As a result, job destruction decreases less and job creation increases more, relative to the standard model. This shifting of the adjustment margin towards job creation becomes stronger as the probability of transition from new to old jobs is smaller.

This is clearly visible in Figure 2, which shows the equilibrium responses of employment, wage and job destruction in new and old matches in the different model specifications: An aggregate productivity shock generates a temporary but persistent productivity difference between new and old matches. This makes employment adjustment increasingly procyclical (a-cyclical) in the new matches(old-matches), as transition from new to old matches becomes more sluggish. At the same time, the employment response in the old matches becomes increasingly muted. At the aggregate level, the employment response is also muted, since most of the variation in aggregate employment comes from employment variation of old matches. At the same time, however, the shift of the adjustment margin from destruction to creation amplifies quite strongly the response of unemployment, especially when the transition from new to old jobs is slow (see Figure 1). In response to a positive productivity shock, the destruction rate of new jobs reacts strongly counter-cyclically, leading to a large drop in the flow of workers from new jobs to unemployment, and thus in the measure of searching workers. This effect outweighs the procyclical reaction of

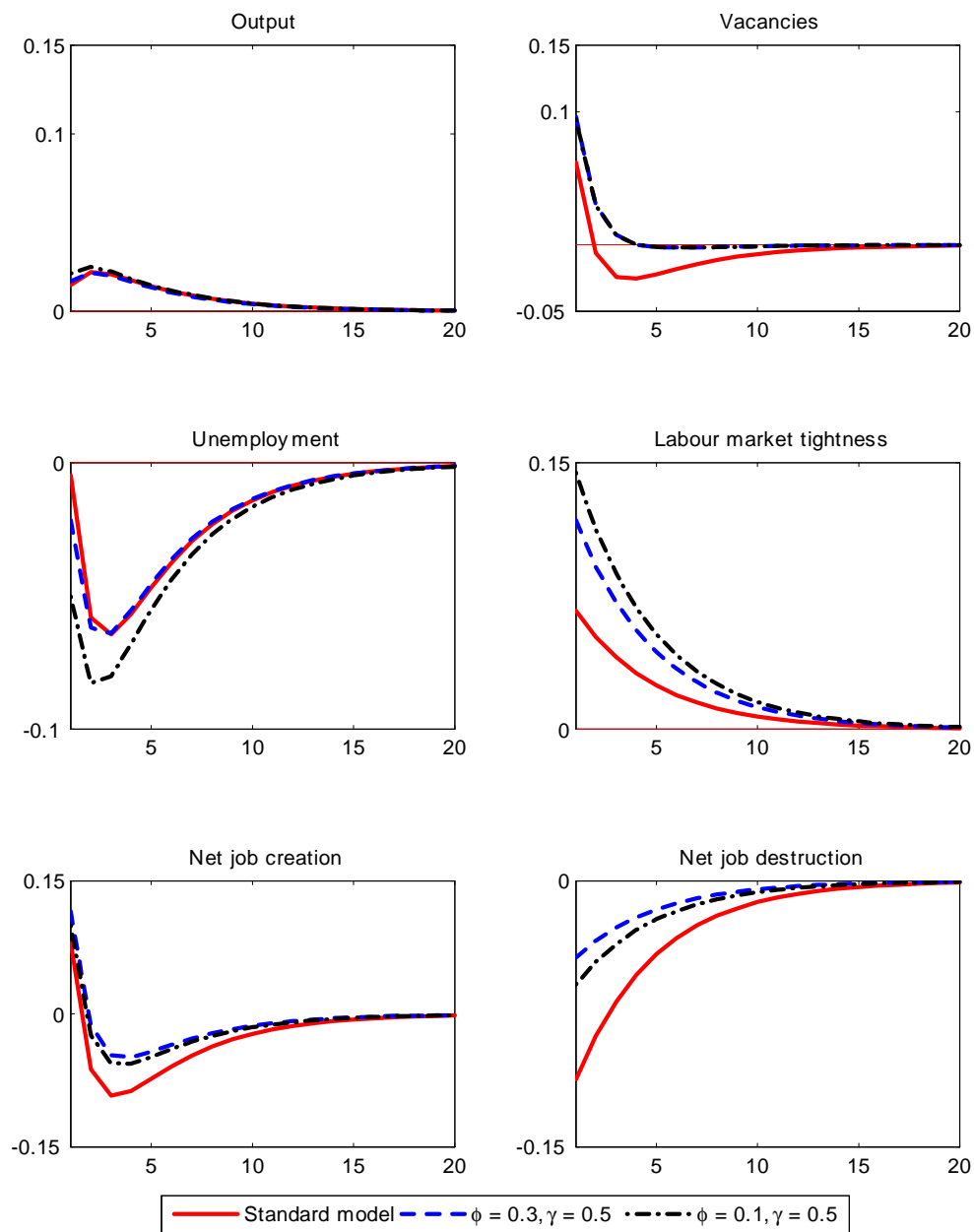


Figure 1: Equilibrium responses to persistent technology shock in different model specifications

the destruction of old jobs.

The feature that job destruction of old matches becomes pro-cyclical when ϕ is smaller is a "natural" property of the model (see the low-middle panel of Figure 2). A low ϕ implies that the expected time of remaining new (and consequently more productive in case of positive productivity shock) is relatively long. This means that the expected surplus of new matches is relatively high compared to the expected surplus of old matches and thus a high surplus differential makes it beneficial to destroy old matches and create new matches. With a higher transition rate ϕ jobs become old at a higher rate (faster), so the difference in expected surplus between new and old matches is smaller.

To demonstrate this further, consider the extreme high value $\phi = 1$ where matches transit immediately to being old before production starts.¹⁷ In this case newly created and older matches all have equal productivity and react to productivity shocks in an analogous way. All matches then have equal expected surplus and there is no reason for replacing old jobs with new ones. In other words, when all matches are homogeneous, a productivity shock will increase the expected surplus of all matches equally, implying a lower reservation productivity \tilde{a}_{it} for all matches. Higher expected surplus induces more job creation and the lower reservation productivity reduces job destruction, so job creation is procyclical and job destruction is countercyclical. As the transition probability ϕ decreases, the expected duration of a match remaining new (high productivity and highly shock responsive) increases and the expected surplus of new matches increases relative to that of old matches. A firm with an old match will now observe the match specific productivity and implied surplus of the current match and the expected value of posting a new vacancy. If the latter value is higher, the firm will destroy the current old match and post a vacancy to search for a new match. The lower is the transition probability ϕ and therefore the higher the difference in match surplus between new and old matches, the higher is the reservation value for the match specific productivity for old matches that leads to job destruction and creation of a new vacancy. Thus the model produces a "creative destruction" effect that increases as the transition rate decreases.

Figure 2 also shows that the wages in the new matches are more volatile than the wages in the old matches when the heterogeneity is allowed for. This is a direct consequence of new matches being more responsive to productivity fluctuations than the old matches, and the fact that Nash bargaining takes place separately to the new and old. Note also that temporary shifts in the composition of new and old matches drive partly the fluctuations of aggregate wages. The positive productivity shock increases the number of new matches with more responsive wages contributing to a stronger response of the aggregate wage in the economy. At the same time, wage fluctuations in continuing matches are moderate. This is consistent with the findings of Haefke et al. (2008) who argue that the relevant wage data for the search model are the wages of new hires, not aggregate wages. They show that wages for newly hired workers respond strongly, even one-for-one, to changes in labour productivity. Also Carneiro et al. (2008) cast some doubt on whether wage stickiness is primary explanation for the unemployment volatility puzzle. Using matched longitudinal employer-employee data from Portugal, they find that the real wage of

¹⁷This case is effectively the benchmark Mortensen-Pissarides model.

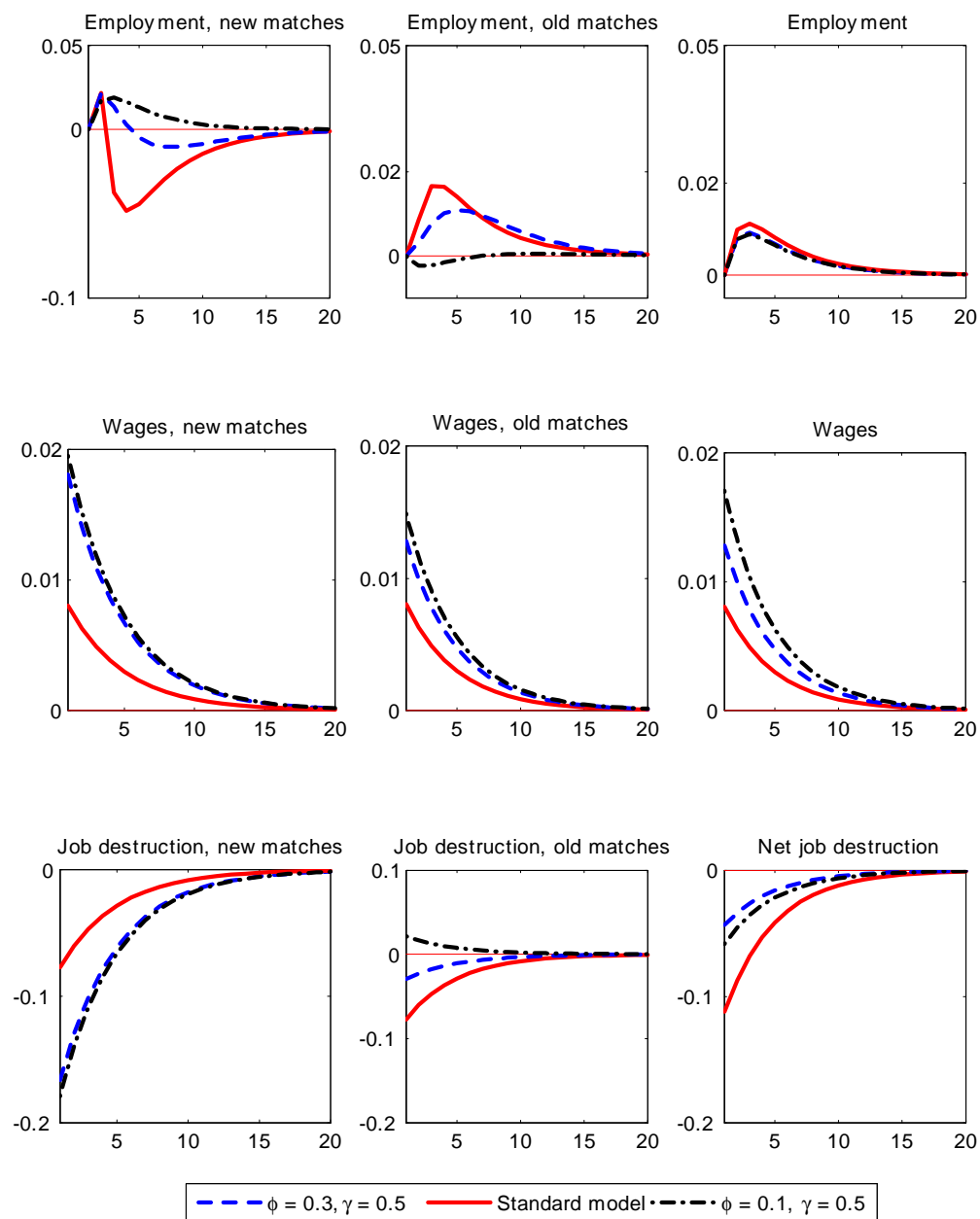


Figure 2: Equilibrium responses to persistent technology shock in different model specifications - new and old matches

continuously employed workers is moderately procyclical, while entering worker's real wage is strongly procyclical during 1986-2005. They find that a one point increase in the unemployment rate decreases wages of newly hired male workers by around 2.5 % and by just 1.5 % for workers in continuing jobs. In other words, the elasticity of wages to unemployment of newly hired workers is roughly 1.7 times larger than in the continuing jobs. In our model, the difference between the elasticity of wages to unemployment of new and old matches is roughly 1.3 in the calibration of the model where $\phi = 0.1$, and $\gamma = 0.5$. This is in the ball park of Carneiro et al. (2008), and also with the evidence summarized in Pissarides (2008).

4.1.2 Volatilities and correlations

Much of the literature has already explored the quantitative performance of the search models (for discussion, see e.g. Shimer (2005) and Yashiv (2006)) by studying the model's performance by means of stochastic simulations. This literature has found that the standard matching model is not able to generate enough fluctuations in labour market variables, when the main driving force of those fluctuations are productivity shocks. The standard matching model produces fluctuations in labour market variables that are 2 – 3 times smaller than they should be (see also Table 2). Furthermore, the standard matching model has difficulties to match dynamic cross-correlations between labour market variables and output and unemployment. The standard model fails in particular with respect to cross-correlations between vacancies and output and vacancies and unemployment: It generates too high correlation between job destruction and output and unemployment, but far too little negative (positive) correlation between vacancies and unemployment rate (output) (See Figures 4-3). A similar failure of the standard model was found also in Merz (1995) and Andolfatto (1996), who enriched the standard search model with a real business cycle framework. As Krause and Lubik (2007) point out, employment adjustment in the standard model takes place through a strong drop in separations rather than through increased job creation because firms can instantaneously and costlessly adjust employment at the separation margin.¹⁸ On the other hand, job creation is time consuming and costly. Therefore firms increase employment by keeping even less productive workers instead of engaging in time consuming and costly search.

In the previous section, the impulse response analysis shows that match heterogeneity amplifies the response of vacancies to productivity shocks. This can also be seen from Table 2. Figures 4-3 show that the model with heterogeneous matches does also a better job in terms of dynamic cross-correlations. In particular, the model matches much better the pattern of dynamic cross-correlations between vacancies and unemployment and vacancies and output than the standard model. The model with heterogeneous matches produces much higher contemporaneous correlation between vacancies and output (and unemployment), without compromising

¹⁸The fact that job separations, or job destruction, appear only moderately cyclical and volatile in comparison to job creation, a feature emphasized by Shimer (2005), has led several authors to abstract from models with endogenous job destruction and revert to models with exogenous job destruction. However, Elsby, Michaels, and Solon (2007) argue for an important role of counter-cyclical inflow into unemployment, or separations, over the business cycle in the US.

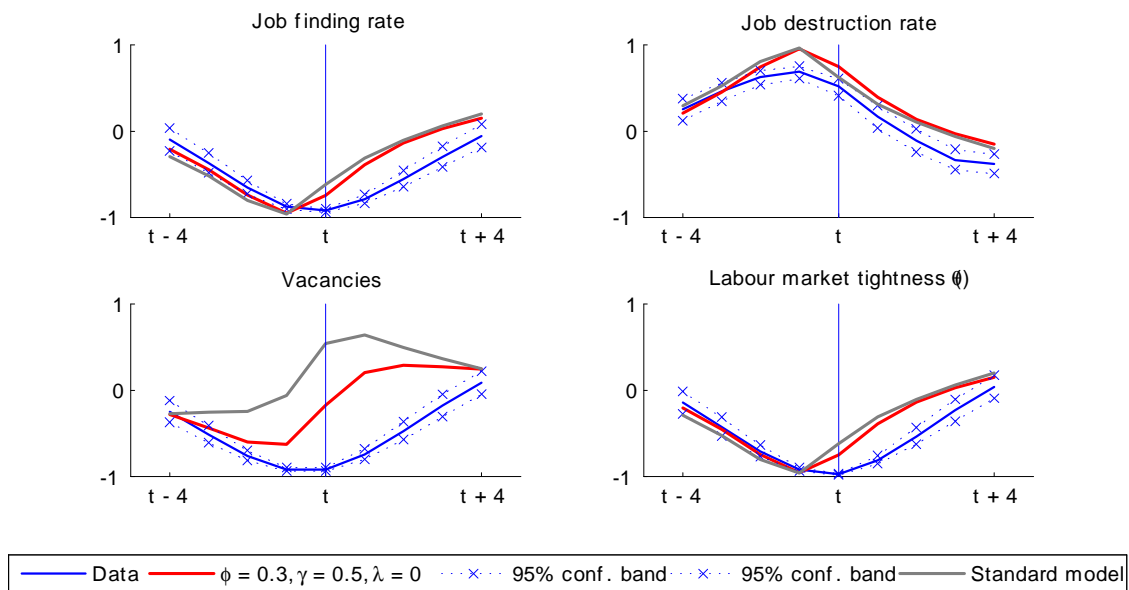


Figure 3: Dynamic cross-correlations of selected labour market variables and unemployment at $t \pm i$. Note: Blue (dark) lines correspond to the data, red (semi-light) lines correspond to the model with heterogeneous matches and grey (light) lines correspond to the standard model.

the fit in the other dimensions.¹⁹

From Table 2, columns Het Match I - Het Match III, we can also confirm that the model with heterogeneous matches generates more fluctuations in vacancies and unemployment, compared with the standard model.²⁰ This higher volatility in vacancies is due to the shifting of the adjustment margin from job destruction to job creation discussed earlier. There is also an increase in the volatility of labour market tightness and job finding rate in the model with heterogeneous matches.

Due to the increased relative importance of job creation margin, however, the model with heterogeneous matches produces less fluctuations in job destruction, bringing the volatility of

¹⁹Introducing convex vacancy costs would also help to match the persistence in vacancy creation, as well as strong pro-cyclical (counter-cyclical) correlation between vacancies and output (unemployment). See for instance Gertler and Trigari (2006). Convex vacancy costs, however, strongly increases job destruction even beyond the standard model and what is observed in the data.

²⁰We have compared the standard model and the model with heterogeneous matches (and vintage), also with the model with convex vacancy costs. Convex vacancy costs are supported by the empirical literature, such as Yashiv (2000a, 2000b). Convex vacancy costs help to match the high correlation between vacancies and output and unemployment. However, introduction of convex vacancy costs into the model strongly reduces the volatility of vacancy creation, since convex vacancy costs makes firms to smooth vacancy creation over time. Moreover, job destruction becomes more volatile, being a natural consequence of lower volatility of vacancy creation. The comparison is available on request from the authors.

	Data	Standard Model	Het. Match I	Het. Match II	Het. Match III
		$\gamma = 1$	$\gamma = 0.5$	$\gamma = 0.5$	$\gamma = 0.5$
		$\phi = 1$	$\phi = 0.3$	$\phi = 0.1$	$\phi = 0.1$
		$\lambda = 0$	$\lambda = 0$	$\lambda = 0$	$\lambda = -0.03$
Job finding	5.25	1.06	1.85	2.03	1.87
Job destruc.	2.76	4.47	1.71	2.06	3.00
Employment	0.65	0.51	0.43	0.36	0.37
Lab mkt tigh.	12.6	2.63	4.63	5.07	4.67
Wage	0.43	0.32	0.55	0.60	0.52
Unemploym.	6.13	2.93	2.90	3.25	3.51
Vacancies	6.83	2.57	3.13	2.88	2.32

Table 2: Volatility of selected variables in the data and in different model specifications. Volatilities are measured by standard errors of HP(1600) filtered series, and relative to output.

	Data	Standard Model	Het. Match I	Het. Match II	Het. Match III
		$\gamma = 1$	$\gamma = 0.5$	$\gamma = 0.5$	$\gamma = 0.5$
		$\phi = 1$	$\phi = 0.3$	$\phi = 0.1$	$\phi = 0.1$
		$\lambda = 0$	$\lambda = 0$	$\lambda = 0$	$\lambda = -0.03$
Job finding	0.75	0.89	0.93	0.95	0.95
Job destruct.	-0.58	-0.89	-0.94	-0.95	-0.94
Employment	0.70	0.86	0.83	0.76	0.79
Lab mkt tigh.	0.83	0.91	0.93	0.95	0.95
Wages	0.29	0.89	0.93	0.95	0.95
Unemploym.	-0.78	-0.91	-0.94	-0.98	-0.99
Vacancies	0.85	0.23	0.51	0.56	0.42

Table 3: Contemporaneous correlations with output in different model specifications

	Data	Standard Model	Het. Match I	Het. Match II	Het. Match III
		$\gamma = 1$	$\gamma = 0.5$	$\gamma = 0.5$	$\gamma = 0.5$
		$\phi = 1$	$\phi = 0.3$	$\phi = 0.1$	$\phi = 0.3$
		$\lambda = 0$	$\lambda = 0$	$\lambda = 0$	$\lambda = -0.03$
Job finding	0.80	0.58	0.63	0.55	0.61
Job destruct.	0.48	0.58	0.63	0.55	0.59
Employment	0.92	0.76	0.78	0.75	0.77
Lab mkt tigh.	0.89	0.58	0.69	0.55	0.61
Wages	0.81	0.58	0.63	0.55	0.60
Unemploym.	0.87	0.78	0.85	0.83	0.84
Vacancies	0.91	0.18	0.25	0.15	0.18
Output	0.81	0.83	0.81	0.75	0.78

Table 4: Autocorrelations in different model specifications

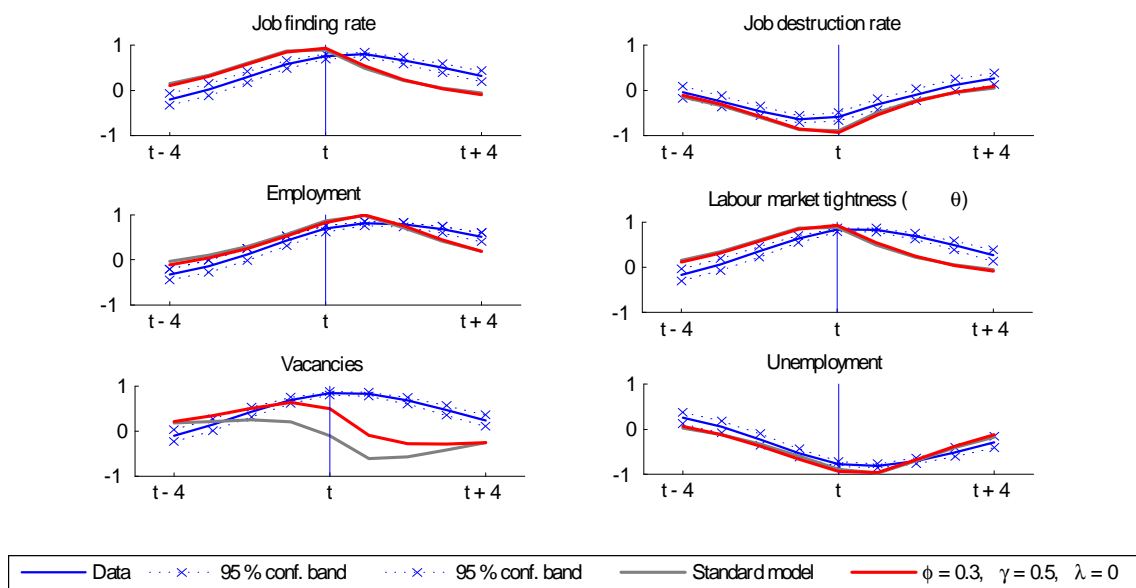


Figure 4: Dynamic cross-correlations of selected labour market variables and output at $t \pm i$.
Note: Blue (dark) lines correspond to the data, red (semi-light) lines correspond to the model with heterogenous matches and grey (light) lines correspond to the standard model.

the job destruction to a value even below the data. Increased contemporaneous correlation between vacancies and output is also clearly visible in Table 2. The standard model produces contemporaneous correlation of vacancies and output of 0.23, while the model with heterogeneous matches brings this correlation up to roughly 0.5. In the US quarterly data, this correlation is 0.85. A similar pattern is visible in the contemporaneous correlation between vacancies and unemployment as well²¹.

4.2 Average productivity difference

We have demonstrated above that the model with heterogeneous matches is able to fit better the dynamic cross correlations between vacancies and output and unemployment than the standard model. The model also generates a well behaving Beveridge curve despite of endogenous job destruction as well as more fluctuations in vacancies, in the job finding rate and in the labour market tightness. However, this comes at some cost, by reducing strongly the cyclical fluctuations in job destruction (See Tables 2-3). Note that empirical evidence suggest that productivity differences are persistent, suggesting that in our model the transition probability ϕ should be calibrated to a relatively low value, perhaps even lower than 0.1. At the same time, however, a small value of ϕ makes the adjustment at the creation margin stronger, such that that destruction of old matches becomes eventually pro-cyclical. While this is not totally implausible due to cleansing type arguments, pro-cyclical aggregate job destruction is not consistent with the data.

Introducing vintage structure i.e. allowing for the average productivity to differ between matches provides a possible empirically justified remedy for this problem, as it is consistent with the microlevel evidence. The empirical evidence points to that fact that the productivity of new jobs is below that of the already existing jobs on average. In our model, this *reduces* an incentive to replace old matches with new ones in the face of positive and persistent productivity shocks (see Table 2, Het. Match III). While this reduces somewhat the volatility of vacancies, the model with heterogeneous matches and long run productivity difference captures better the key correlation structure and relative volatility observed in the data in general. Furthermore, the empirical findings also support the view that the job destruction probability is higher in the new matches relative to older ones. This feature is captured by our model, since with $\lambda < 0$, endogenous separation rate of new jobs is higher than that of the old jobs: when $\gamma = 0.5$, $\phi = 0.1$, $\lambda = -0.03$ an endogenous separation rate for the new matches is 0.11, while for the old and more productive matches, endogenous separation rate is 0.09. In other words, job separation rate of the new matches is about 20 % higher than in the old matches.

²¹Note that an alternative way to respond to unemployment volatility puzzle is provided in Hagedorn and Manovskii (2008). They propose to calibrate the value of unemployment to a much higher value than one implied by the unemployment benefits. Moreover, they suggest to calibrate the value of bargaining power of workers to very low value. One problem with their approach is that the steady state unemployment rate becomes very sensitive to assumed values of b , as pointed out by Costain and Reiter (2008). Their approach also does not lead into strong procyclical (countercyclical) relationship between output (unemployment) and vacancies. It merely helps to match the volatility of vacancies and unemployment.

5 Introducing nominal rigidities

In order to gain further understanding on macroeconomic consequences of matching heterogeneity, we extend the model by allowing nominal rigidities. The search framework has been found a useful tool to model labour markets in the standard New Keynesian setup, which otherwise features Walrasian labour markets. The basic setup is laid down for instance in Walsh (2005).

The model consists of a continuum of households, who purchase consumption goods, and supply one unit of labour inelastically. The standard dynamic optimization problem gives rise to a consumption Euler equation which determines the evolution of a stochastic discount factor and of consumption. Under the assumption of perfect capital markets, the stochastic discount factor is used to value the future expected asset values of employment, unemployment, jobs and vacancies.

Apart from specifying the household's consumption, and thus aggregate demand, the key additional ingredients in the model are price setting and monetary policy. Price setting takes place at separate sectors typically referred to as a retail or a final goods sector. While wholesale firms produce to competitive markets using labour as the only input, the final good firms compete at monopolistic markets. Final good firms simply bundle the intermediate goods and sell directly to the households. In order to capture nominal price stickiness in pricing of the final goods, Walsh (2005) follows Christiano, Eichenbaum and Evans (2001), and assumes that only a fraction $1 - \omega$ of the firms can optimize their price each period. The remaining firms index their prices to the most recent aggregate rate of inflation. This specification delivers the standard New Keynesian Phillips curve

$$\pi_t = \frac{\beta}{1 + \beta} E_t \pi_{t+1} + \frac{1}{1 + \beta} \pi_{t-1} - \frac{\kappa}{1 + \beta} \hat{\mu}_t \quad (39)$$

for the aggregate inflation rate. $\hat{\mu}_t$ is the deviation of price markup (mark-up of final over wholesale prices) from its optimal steady state value and $\kappa \equiv (1 - \omega)(1 - \omega\beta)/\omega$.

The monetary policy is specified by the Taylor type of rule, where the short-term nominal gross interest rate R_t is given by

$$R_t = R_{t-1}^{\rho_R} \left(\frac{P_t}{P_{t-1}} \right)^{\phi_\pi (1 - \rho_R)} \exp(\epsilon_t^r). \quad (40)$$

ρ_R is the degree of interest rate smoothing, $\phi_\pi > 1$ is the response coefficient for inflation and ϵ_t^r is a serially uncorrelated, mean zero stochastic process representing an unanticipated interest rate shock.

Without going further into the details of the complete model specification²², we consider the importance of nominal rigidities in determining the equilibrium response of output and labour market variables to productivity and interest rate shocks in different model specifications. In calibrating the model, we follow closely Walsh (2005), except that we set habit persistence parameter to zero. We assume a CRRA utility function with the coefficient of relative risk aversion equal to 2. The steady state price markup for retail firms is set equal to 1.1. The degree of price rigidity is determined by the share of firms who do not optimally adjust their price ω .

²²Complete specification is available on request from the authors.

We set this fraction to equal 0.5. We set the response coefficient for inflation in the policy rule ϕ_π equal to 1.1 which implies a 110 basis points long-run nominal response to a 100 basis point increase in inflation. Finally, we set $\rho_R = 0.9$ which is roughly consistent with the empirical evidence on high inertia displayed by central bank policy rules (Walsh 2005).

Figure 5 shows the equilibrium responses to a productivity shock in different model specifications. The figure suggests that nominal rigidities dampen the responses of labour market variables and output to productivity shocks. The responses of output and unemployment show at the same time somewhat more persistence and the peak effects occurs clearly later than in the model without the nominal frictions.

Enriching the standard search model with nominal frictions with the heterogeneous matches improves the model's behavior in the same way as discussed earlier. In response to productivity shocks, responses of the key labour market variables become stronger and more persistent. This is particularly true for vacancies and labour market tightness. As for inflation, output and interest rates, heterogeneity does not have quantitatively important implications. This is primarily due to the fact that in this setup, search frictions *per se* has no implications on price setting behaviour of the firms, since vacancy posting decisions and price setting decisions of individual firms occur separately.

What about the transmission of monetary policy? In figure 6 we consider the impact of an unanticipated change in the interest rate in the standard search model with nominal frictions and the one with heterogeneous matches. We draw the same conclusion as regards the productivity shocks, namely that quantitatively heterogeneity does not have important implications for the transmission of interest rate changes at the aggregate level. However, inspection of dynamics of employment, wages and job destruction in the new and old matches separately reveals some differences. Notably, allowing for heterogeneous matches leads into more muted employment response of the new matches when compared with the standard model. This is mirrored by a stronger impact of job destruction in the new matches. The impact of heterogeneity on the dynamics of old matches is small: this also drives the results at the aggregate level, given that most of the dynamics in the aggregate labour market variables arise from the old matches.

6 Concluding remarks

The current labour market matching literature has overlooked match heterogeneity²³, and overemphasized the role of wage rigidity as a possible remedy for the difficulty of standard matching models to fit the key moments of the data. In this paper, we have developed a matching model with two types of firm-worker pairs, labelled as new and old. In accordance with the empirical evidence, we have assumed that new matches are more sensitive to productivity fluctuations upon job creation than already existing matches, and extended the model to the case where already existing matches are on average more productive than the new matches. Our main contribution to the literature is to make old jobs' wages more rigid than new ones without resorting to alternative wage setting mechanisms or *ad hoc* wage rigidity.

²³There are few exceptions, however, such as Mortensen and Nagypal (2007) and Reiter (2006).

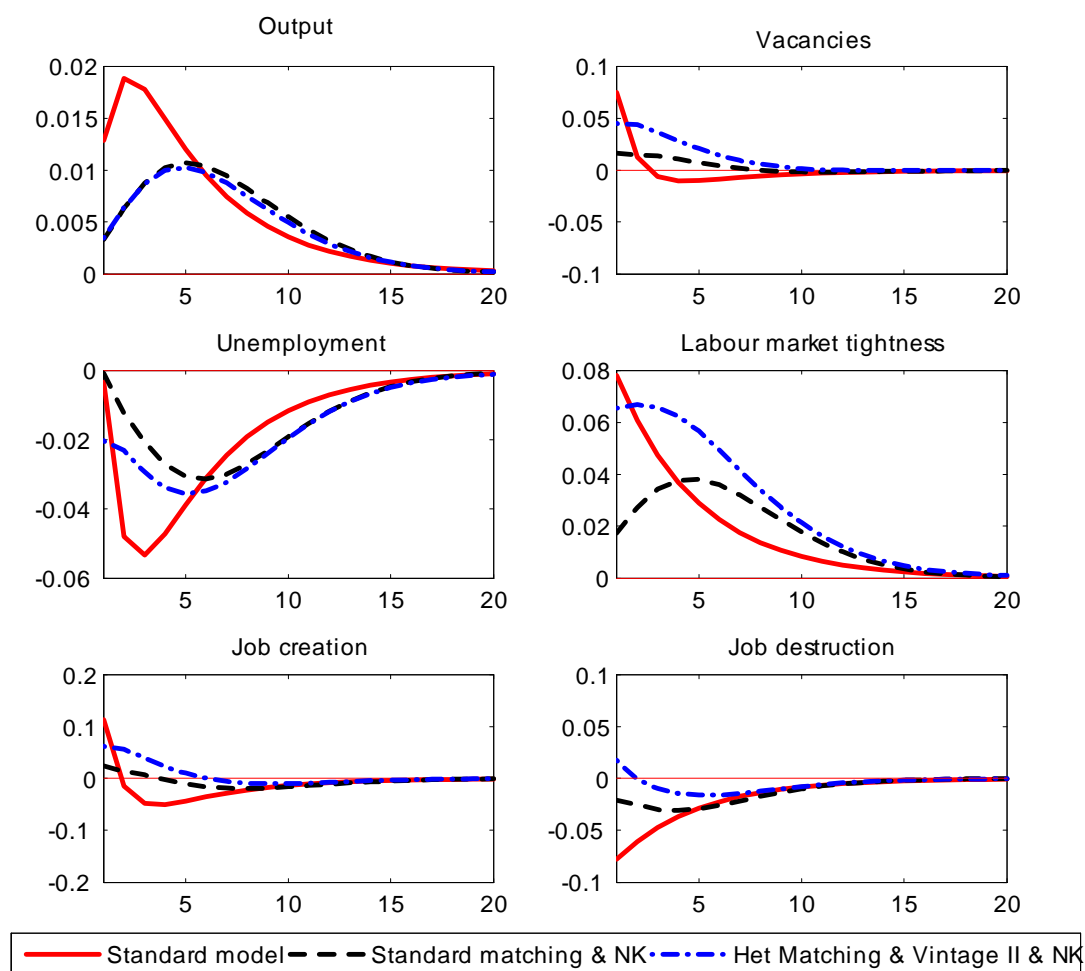


Figure 5: Equilibrium responses to productivity shocks in different model specifications with nominal rigidities

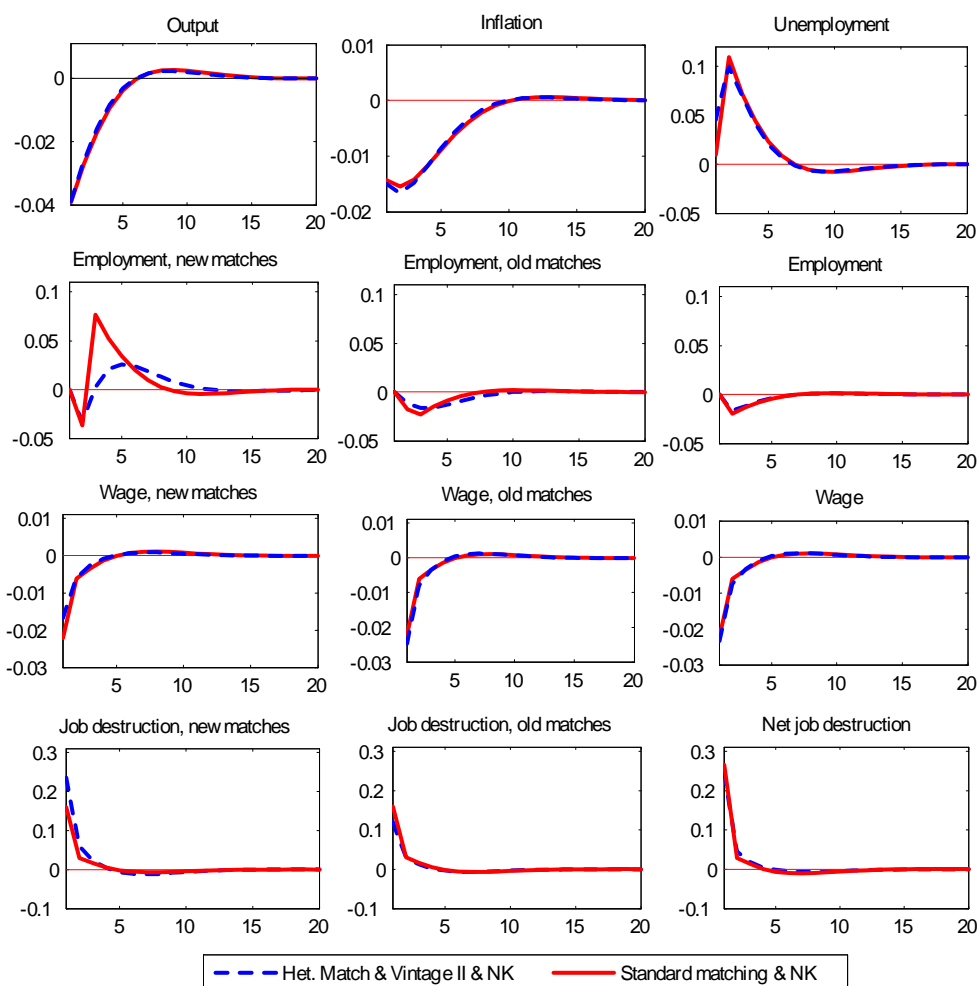


Figure 6: Equilibrium responses to unanticipated interest rate shock in different model specifications with nominal rigidities

This type of heterogeneity solves a number of problems in the standard matching model. In particular, our model produces a well behaving Beveridge curve despite endogenous job destruction and it narrows the gap between the volatility of the model's labour market variables and actual data. Furthermore, the model captures the dynamic correlations between labour market variables and output (and unemployment) better than the standard matching model, without a need to rely on wage rigidity.

In our model wages of new hires are more responsive to aggregate technology shocks compared to wages of existing hires, consistently with the findings of Haefke et al. (2008), Carneiro et al. (2008), and other studies summarized in Pissarides (2008). We show that persistent productivity differences across matches generated in the model shift the employment adjustment from the job destruction margin towards the job creation margin. In our model, an aggregate productivity shock creates a temporary but persistent productivity difference between the two types of jobs. After a positive and persistent technology shock, this creates an incentive for firms to create new productive vacancies and destroy the old matches that are temporarily less productive. Although employment adjustment does take place through the job destruction margin, this effect makes job destruction less important relative to the standard model. As a result, the model produces well behaving Beveridge curve, despite job destruction being endogenously determined. Also the volatility of the vacancies and unemployment increases.

Finally, we incorporated nominal frictions into the model following Walsh (2005) and studied transmission of productivity and interest rate shocks in the extended model. As for the interest rate shocks, it turned out that heterogeneity *per se* does not have quantitatively important implications for the transmission of interest rate changes in the model at the aggregate level. An obvious, but not necessarily straightforward, extension of our framework would be to allow price setting and vacancy posting decisions to occur within a single firm, following Krause and Lubik (2005), Kuester (2007), and Thomas (2008). In these models, search frictions give rise to real rigidity, which leads into more sluggish wage and price responses.

References

- [1] Andolfatto, David (1996): Business Cycles and Labour Market Search. *American Economic Review*, 86, 112-32.
- [2] Arozamena, Leandro. and Mario Centeno (2006): Tenure, Business Cycle and the Wage-Setting Process, *European Economic Review*, 50, 401-424.
- [3] Bartelsman, Eric J. and Mark Doms (2000): Understanding Productivity: Lessons from Longitudinal Microdata, *Journal of Economic Literature*, 38, 569-594.
- [4] Baldwin, John (1995): The Dynamics of Industrial Competition: A North American Perspective, Cambridge University Press.
- [5] Becker, Gary S. (1964): Human Capital (1st ed.) New York, Columbia University for the National Bureau of Economic Research.
- [6] Brown, James N. (1989): Why Do Wages Increase with Tenure? On-the-Job Training and Life-Cycle Wage Growth Observed within Firms. *The American Economic Review*, 79, 971-991
- [7] Carneiro, Anabela, Guimaraes Paulo and Pedro Portugal (2008): Real wages and the business cycle: Accounting for worker and firm heterogeneity, Mimeo. *Banco de Portugal*.
- [8] Caballero, Ricardo and Mohamad Hammour (1998): Jobless growth: Appropriability, factor substitution, and unemployment, *Carnegie-Rochester Conference Series on Public Policy*, 48, 51-94.
- [9] Campbell, Jeffrey (1997): Entry, Exit, Technology and Business Cycles. NBER Working Paper No. 5955.
- [10] Campbell, Jeffrey and Jonas Fisher (1998): Organizational Flexibility and Employment Dynamics at Young and Old Plants. NBER Working Paper No. 6809.
- [11] Costain, James S. and Michael Reiter (2008): Business Cycles, Unemployment Insurance, and the Calibration of Matching Models, forthcoming in *Journal of Economic Dynamics and Control*, 32, 1120-1155.
- [12] Davis, Steven J., John C. Haltiwanger and Scott Schuh (1996): Job Creation and Destruction. MIT Press, Cambridge, Massachusetts.
- [13] Dunne, Timothy, Mark Roberts and Larry Samuelson (1989): The Growth and Failure of US Manufacturing Plants. *Quarterly Journal of Economics*, 104, 671-698.
- [14] den Haan, Wouter J., Christian Haefke and Garey Ramey (2000): Job Destruction and the Propagation of Shocks. *The American Economic Review*, 90, 482-498.

- [15] Elsby, Michael, Gary Solon, and Ryan Michaels: (2007); The Ins and Outs of Cyclical Unemployment, NBER Working Paper No.12853, January 2007.
- [16] Farmer, Roger E. A. (2006): Shooting the Auctioneer. mimeo.
- [17] Foster, Lucia, John Haltiwanger and C.J. Krizan (2006): Market Selection, Reallocation, and Restructuring in the U.S. Retail Trade Sector in the 1990s. *The Review of Economics and Statistics*, 88, 748-758.
- [18] Gertler, Mark and Antonella Trigari (2006): Unemployment Fluctuations with Staggered Nash Wage Bargaining. NBER Working Paper No. 12498.
- [19] Haefke, Christian, Marcus Sonntag and Thijs van Rens (2008): Wage Rigidity and Job Creation. IZA Discussion Paper No.3174, September 2008.
- [20] Hagedorn, Marcus and Manowskii, Iouri (2008): The Cyclical Behavior of Equilibrium Unemployment and Vacancies Revisited, Forthcoming in *The American Economic Review*, 98, 1692-1706.
- [21] Hall, Robert E. (2005): Employment fluctuations with Equilibrium Wage Stickiness. *The American Economic Review*, 95, 50-65.
- [22] Hornstein, Andreas, Per Krusell and Giovanni L. Violante (2005): Unemployment and Vacancy Fluctuations in the Matching Model: Inspecting the Mechanism. *Economic Quarterly (Federal Reserve Bank of Richmond)*, 91, 19-51.
- [23] Hosios, Arthur J. (1990): On the Efficiency of Matching and Related Models of Search and Unemployment, *Review of Economic Studies*, 57, 279-98.
- [24] Krause, Michael U. and Thomas A. Lubik (2007): The (Ir)relevance of Real Wage Rigidity in the New Keynesian Model with Search Frictions. *Journal of Monetary Economics*, 54, 706-727.
- [25] Kuester, K. (2007): Real Price and Wage Rigidities in a Model with Matching Frictions, ECB Working Paper No. 720.
- [26] Merz, Monika. (1995): Search in the Labour Market and Real Business Cycle. *Journal of Monetary Economics*. 105, 385-411.
- [27] Michelacci, Claudio and David Lopez-Salido (2007): Technology Shocks and Job Flows, *Review of Economic Studies*, 74, 1195-1227.
- [28] Mortensen, Dale T. and Éva Nagypál (2007a): More on Unemployment and Vacancy Fluctuations. *Review of Economic Dynamics*, 10, 327-347.
- [29] Mortensen, Dale T. and Éva Nagypál (2007b): Labour market Volatility in Matching Models with Endogenous Separations, *Scandinavian Journal of Economics*, 109, 645-665.

- [30] Mortensen, Dale T. and Christopher A. Pissarides (1994): Job creation and destruction in the theory of unemployment. *Review of Economic Studies*, 61, 397-415.
- [31] Petrongolo, Barbara and Christopher A. Pissarides (2001): Looking into the Black Box: A Survey of the Matching Function. *Journal of Economic Literature*, XXXIX(2), 390-432.
- [32] Pissarides, Christopher A. (2008): The Unemployment Volatility Puzzle: Is Wage Stickiness the Answer? forthcoming in *Econometrica*.
- [33] Reiter, Michael (2008): Embodied technical change and the fluctuations of wages and unemployment, *Scandinavian Journal of Economics*, 109, 695-721.
- [34] Shimer, Robert (2005): The Cyclical Behavior of Equilibrium Unemployment and Vacancies. *The American Economic Review*, 95, 25-49.
- [35] Trigari, Antonella (2004): Equilibrium Unemployment, Job Flows and Inflation Dynamics. European Central Bank, Working Paper no. 304 / February 2004.
- [36] Thomas, Carlos. (2008): Search Frictions, Real Rigidities and Inflation Dynamics, Banco de España Working Paper No. 0806.
- [37] Topel, Robert H. (1991): Specific Capital, Mobility, and Wages: Wages Rise with Job Seniority. *The Journal of Political Economy*, 99, 145-176.
- [38] Walsh, Carl E. (2003): Labor Market Search and Monetary Shocks. Elements of Dynamic Macroeconomic Analysis. S. Altug, J Chadha, and C. Nolan, editors, Cambridge University Press.
- [39] Walsh, Carl E. (2005): Labor Market Search, Sticky Prices and Interest Rate Policies. *Review of Economic Dynamics*, 8, 829-849.
- [40] Yashiv, Eran (2006): Evaluating the Performance of the Search and Matching Model, *European Economic Review*, 50, 909-936.
- [41] Yashiv, Eran (2000a): Hiring as Investment Behavior, *Review of Economic Dynamics*, 3, 486-522.
- [42] Yashiv, Eran (2000b): The Determinants of Equilibrium Unemployment, *American Economic Review*, 3, 486-522

A Appendix

A.1 Steady state equations

- Number of new matches that enter a given period

$$\bar{n}^N = \frac{A\bar{u}^\alpha \bar{v}^{1-\alpha}}{1 - (1 - \phi)(1 - \bar{\rho}^N)} \quad (41)$$

- Number of old matches that enter a given period

$$\bar{n}^O = \frac{(1 - \bar{\rho}^O) \phi \bar{n}}{\bar{\rho}^O + \phi(1 - \bar{\rho}^O)} \quad (42)$$

- Aggregate employment

$$\bar{n} = \bar{n}^N + \bar{n}^O \quad (43)$$

- Unemployed job seekers

$$\bar{u} = 1 - \bar{n} + (1 - \phi) \bar{\rho}^N \bar{n}^N + \bar{\rho}^O (\bar{n}^O + \phi \bar{n}^N) \quad (44)$$

- Separation rate for matches of type j

$$\bar{\rho}^j = \rho^x + (1 - \rho^x) \bar{\rho}^{nj}. \quad (45)$$

- Firm's hazard rate

$$\bar{q}^f = \frac{m(\bar{u}, \bar{v})}{\bar{v}} \quad (46)$$

- Worker's hazard rate

$$\bar{q}^w = \frac{m(\bar{u}, \bar{v})}{\bar{u}} \quad (47)$$

- Labor market tightness

$$\bar{\theta} = \frac{\bar{v}}{\bar{u}} \quad (48)$$

- Net job creation rate

$$\bar{j}^{cr} = \frac{\bar{q}^f \bar{v}}{\bar{n}} - \bar{q}^f \rho^x \quad (49)$$

- Net job destruction rate

$$\bar{j}^{dr} = \frac{(1 - \phi) \bar{\rho}^N \bar{n}^N + \bar{\rho}^O (\bar{n}^O + \phi \bar{n}^N)}{\bar{n}} - \bar{q}^f \rho^x \quad (50)$$

- Aggregate job destruction rate

$$\bar{\rho} = \frac{(1 - \phi) \rho^N \bar{n}^N + \bar{\rho}^O (\bar{n}^O + \phi \bar{n}^N)}{\bar{n}} \quad (51)$$

- Job creation condition (determines \bar{q}^f).

$$\begin{aligned} \frac{\kappa}{\bar{q}^f} = & \beta (1 - \eta) \left\{ \phi \bar{x}^O (1 - \bar{\rho}^O) \left[\overline{H(\tilde{a}^O)} - \bar{a}^O \right] \right. \\ & \left. + (1 - \phi) \bar{x}^N (1 - \bar{\rho}^N) \left[\overline{H(\tilde{a}^N)} - \bar{a}^N \right] \right\} \end{aligned} \quad (52)$$

- Job destruction condition, new jobs (determines reservation productivity for new jobs).

$$\begin{aligned} & \bar{a}^N \bar{x}^N - b - \frac{\eta}{1 - \eta} \kappa \bar{\theta} \\ & + \beta \left\{ \phi \bar{x}^O \bar{\varphi}^O \left[\overline{H^O(\tilde{a})} - \bar{a}^O \right] \right. \\ & \left. + (1 - \phi) \bar{x}^N \bar{\varphi}^N \left[\overline{H^N(\tilde{a})} - \bar{a}^N \right] \right\} \\ = & 0 \end{aligned} \quad (53)$$

- Job destruction condition, old jobs (determines reservation productivity for old jobs)

$$\bar{a}^O \bar{x}^O - b - \frac{\eta}{1 - \eta} \kappa \bar{\theta} + \beta \bar{x}^O \bar{\varphi}^O \left[\overline{H^O(\tilde{a})} - \bar{a}^O \right] = 0 \quad (54)$$

- Average wage, new jobs.

$$\bar{w}^N = \eta \left[\bar{x}^N \overline{H(\tilde{a}^N)} + \kappa \bar{\theta} \right] + (1 - \eta) b \quad (55)$$

- Average wage, old jobs.

$$\bar{w}^O = \eta \left[\bar{x}^O \overline{H(\tilde{a}^O)} + \kappa \bar{\theta} \right] + (1 - \eta) b \quad (56)$$

- Average aggregate wage.

$$\begin{aligned} \bar{w} = & \frac{(1 - \bar{\rho}^N) (1 - \phi) \bar{n}^N}{(1 - \bar{\rho}^N) (1 - \phi) \bar{n}^N + (1 - \bar{\rho}^O) [\bar{n}^O + \phi \bar{n}^N]} \bar{w}^N \\ & + \frac{(1 - \bar{\rho}^O) [\bar{n}^O + \phi \bar{n}^N]}{(1 - \bar{\rho}^N) (1 - \phi) \bar{n}^N + (1 - \bar{\rho}^O) [\bar{n}^O + \phi \bar{n}^N]} \bar{w}^O \end{aligned} \quad (57)$$

- Output

$$\bar{Q} = (1 - \bar{\rho}^N) (1 - \phi) \bar{n}^N x_t^N \overline{H(\tilde{a}^N)} + (1 - \bar{\rho}^O) \bar{n}^O x_t^O \overline{H(\tilde{a}^O)} + \phi \bar{x}^O \bar{n}^N \overline{H(\tilde{a}^O)} \quad (58)$$

- Output, net of vacancy costs.

$$\bar{Y} = \bar{Q} - \kappa \bar{v}. \quad (59)$$

A.2 Linearized equations

- Number of new matches that enter a given period

$$\hat{n}_{t+1}^N = \frac{A\bar{u}^\alpha \bar{v}^{1-\alpha}}{\bar{n}^N} (\alpha \hat{u}_t + (1-\alpha) \hat{v}_t) + (1-\phi) \bar{\varphi}^N (\hat{\varphi}_t^N + \hat{n}_t^N) \quad (60)$$

- Number of old matches that enter a given period

$$\hat{n}_{t+1}^O = \bar{\varphi}^O (\hat{\varphi}_t^O + \hat{n}_t^O) + \bar{\varphi}^O \phi \frac{\bar{n}^N}{\bar{n}^O} (\hat{\varphi}_t^O + \hat{n}_t^N) \quad (61)$$

- Aggregate employment

$$\hat{n}_{t+1} = \frac{\bar{n}^N}{\bar{n}} \hat{n}_{t+1}^N + \frac{\bar{n}^O}{\bar{n}} \hat{n}_{t+1}^O \quad (62)$$

- Unemployed job seekers.

$$\hat{u}_t = -\frac{\bar{n}}{\bar{u}} \hat{n}_t + \frac{(1-\phi) \bar{\rho}^N \bar{n}^N}{\bar{u}} (\hat{\rho}_t^N + \hat{n}_t^N) + \frac{\bar{\rho}^O \bar{n}^O}{\bar{u}} \hat{\rho}_t^O + \frac{\phi \bar{\rho}^O \bar{n}^N}{\bar{u}} (\hat{\rho}_t^O + \hat{n}_t^N) \quad (63)$$

- Separation rate for new jobs

$$\hat{\rho}_t^N = \frac{(1-\rho^x) \bar{\rho}^{nN}}{\bar{\rho}^N} e_{F,a}^N \hat{a}_t^N \quad (64)$$

where $e_{F,a}^N = \frac{\partial F(\hat{a}_t^N)}{\partial \hat{a}_t^N} \frac{\hat{a}_t^N}{F(\hat{a}_t^N)}$.

- Separation rate for old jobs

$$\hat{\rho}_t^O = \frac{(1-\rho^x) \bar{\rho}^{nO}}{\bar{\rho}^O} e_{F,a}^O \hat{a}_t^O \quad (65)$$

where $e_{F,a}^O = \frac{\partial F(\hat{a}_t^O)}{\partial \hat{a}_t^O} \frac{\hat{a}_t^O}{F(\hat{a}_t^O)}$.

- Job survival rate for new jobs

$$\hat{\varphi}_t^N = -\frac{\bar{\rho}^N}{\bar{\varphi}^N} \hat{\rho}_t^N \quad (66)$$

- Job survival rate for old jobs

$$\hat{\varphi}_t^O = -\frac{\bar{\rho}^O}{\bar{\varphi}^O} \hat{\rho}_t^O \quad (67)$$

- Firm's hazard rate

$$\hat{q}_t^w = -\alpha A \hat{\theta}_t \quad (68)$$

- Worker's hazard rate

$$\hat{q}_t^w = (1-\alpha) A \hat{\theta}_t \quad (69)$$

- Labor market tightness

$$\hat{\theta}_t = \hat{v}_t - \hat{u}_t \quad (70)$$

- Productivity, new jobs

$$\hat{x}_t^N = \hat{z}_t \quad (71)$$

- Productivity, old jobs

$$\hat{x}_t^O = \frac{\gamma}{1-\lambda} \hat{z}_t \quad (72)$$

- Net job creation

$$\widehat{jcr}_t = \frac{\bar{v}\bar{q}^f}{\bar{jcr}\bar{n}} \left(\hat{q}_t^f + \hat{v}_t - \hat{n}_t \right) - \frac{\rho^x \bar{q}^f}{\bar{jcr}} \hat{q}_t^f. \quad (73)$$

- Net job destruction

$$\begin{aligned} \widehat{jdr}_t = & (1-\phi) \frac{\bar{\rho}^N \bar{n}^N}{\bar{jdr}\bar{n}} \left(\hat{\rho}_t^N + \hat{n}_t^N - \hat{n}_t \right) \\ & + \frac{\phi \bar{\rho}^O \bar{n}^N}{\bar{jdr}\bar{n}} \left(\hat{\rho}_t^O + \hat{n}_t^O - \hat{n}_t \right) - \frac{\bar{q}^f \rho^x}{\bar{jdr}} \hat{q}_t^f \end{aligned} \quad (74)$$

- Aggregate job destruction

$$\begin{aligned} \hat{\rho}_t = & (1-\phi) \frac{\bar{\rho}^N \bar{n}^N}{\bar{\rho}\bar{n}} \left(\hat{\rho}_t^N + \hat{n}_t^N - \hat{n}_t \right) \\ & + \frac{\phi \bar{\rho}^O \bar{n}^N}{\bar{\rho}\bar{n}} \left(\hat{\rho}_t^O + \hat{n}_t^O - \hat{n}_t \right) \end{aligned} \quad (75)$$

- Job creation (determines q^f).

$$\begin{aligned} -\frac{\kappa}{\bar{q}^f} \hat{q}_t^f = & E_t \beta (1-\eta) \phi \bar{x}^O \bar{\varphi}^O \left[\overline{H(\hat{a}_{t+1}^O)} - \bar{a}_{t+1}^O \right] \left(\hat{x}_{t+1}^O + \hat{\varphi}_{t+1}^O \right) \\ & + E_t \beta (1-\eta) \phi \bar{x}^O \bar{\varphi}^O \left[\overline{H(\hat{a}_{t+1}^O)} e_{H,a}^O - \bar{a}_{t+1}^O \right] \hat{a}_{t+1}^O \\ & + E_t \beta (1-\eta) (1-\phi) \bar{x}^N \bar{\varphi}^N \left[\overline{H(\hat{a}_{t+1}^N)} - \bar{a}_{t+1}^N \right] \left(\hat{x}_{t+1}^N + \hat{\varphi}_{t+1}^N \right) \\ & + E_t \beta (1-\eta) (1-\phi) \bar{x}^N \bar{\varphi}^N \left[\overline{H(\hat{a}_{t+1}^N)} e_{H,a}^N - \bar{a}_{t+1}^N \right] \hat{a}_{t+1}^N \end{aligned} \quad (76)$$

- Reservation productivity, new jobs. Job destruction condition, new jobs.

$$\begin{aligned} & \bar{a}^N \bar{x}^N (\hat{a}_t^N + \hat{x}_t^N) - \frac{\eta}{1-\eta} \kappa \bar{\theta} \hat{\theta}_t \\ & + \beta \phi \bar{x}^O \bar{\varphi}^O \left[H^O(\hat{a}) - \bar{a}^O \right] (\hat{x}_{t+1}^O + \hat{\varphi}_{t+1}^O) \\ & + \beta \phi \bar{x}^O \bar{\varphi}^O \left[\overline{H^O(\hat{a})} e_{H,a}^O - \bar{a}^O \right] \hat{a}_{t+1}^O \\ & + \beta (1-\phi) \bar{x}^N \bar{\varphi}^N \left[\overline{H^N(\hat{a})} - \bar{a}^N \right] (\hat{x}_{t+1}^N + \hat{\varphi}_{t+1}^N) \\ & + \beta (1-\phi) \bar{x}^N \bar{\varphi}^N \left[\overline{H^N(\hat{a})} e_{H,a}^N - \bar{a}^N \right] \hat{a}_{t+1}^N \\ = & 0 \end{aligned} \quad (77)$$

- Reservation productivity, old jobs. Job destruction condition, new jobs.

$$\begin{aligned}
& \bar{a}^O \bar{x}^O (\hat{a}_t^O + \hat{x}_t^O) - \frac{\eta}{1-\eta} \kappa \bar{\theta} \hat{\theta}_t \\
& + E_t \beta \bar{x}^O \bar{\varphi}^O \left[H^O(\bar{a}) - \bar{a}^O \right] (\hat{x}_{t+1}^O + \varphi_{t+1}^O) \\
& + E_t \beta \bar{x}^O \bar{\varphi}^O \left[\overline{H^O(\bar{a})} e_{H,a}^O - \bar{a}^O \right] \hat{a}_{t+1}^O \\
& = 0
\end{aligned} \tag{78}$$

- Average wage rate, new jobs.

$$\hat{w}_t^N = \eta \left[\frac{\bar{x}^N \overline{H(\bar{a}^N)}}{\bar{w}^N} (\hat{x}_t^N + e_{H,a}^N \hat{a}_t^N) + \frac{\kappa \bar{\theta}}{\bar{w}^N} \hat{\theta}_t \right] \tag{79}$$

- Average wage rate, old jobs.

$$\hat{w}_t^O = \eta \left[\frac{\bar{x}^O \overline{H(\bar{a}^O)}}{\bar{w}^O} (\hat{x}_t^O + e_{H,a}^O \hat{a}_t^O) + \frac{\kappa \bar{\theta}}{\bar{w}^O} \hat{\theta}_t \right] \tag{80}$$

- Aggregate wage

$$\begin{aligned}
\hat{w}_t = & \frac{\bar{\varphi}^N (1-\phi) \bar{n}^N \bar{w}^N (\hat{\varphi}_t^N + \hat{n}_t^N)}{\bar{\varphi}^N (1-\phi) \bar{n}^N \bar{w}^N + \bar{\varphi}^O [\bar{n}^O + \phi \bar{n}^N] \bar{w}^O} \\
& + \frac{\bar{\varphi}^O \bar{w}^O [\bar{n}^O (\hat{\varphi}_t^O + \hat{n}_t^O) + \phi \bar{n}^N (\hat{\varphi}_t^O + \hat{n}_t^N)]}{\bar{\varphi}^N (1-\phi) \bar{n}^N \bar{w}^N + \bar{\varphi}^O [\bar{n}^O + \phi \bar{n}^N] \bar{w}^O} \\
& + \frac{[\bar{\varphi}^N (1-\phi) \bar{n}^N \bar{w}^N] \hat{w}_t^N + \bar{\varphi}^O \bar{w}^O [\bar{n}^O + \phi \bar{n}^N] \hat{w}_t^O}{\bar{\varphi}^N (1-\phi) \bar{n}^N \bar{w}^N + \bar{\varphi}^O [\bar{n}^O + \phi \bar{n}^N] \bar{w}^O} \\
& - \frac{\bar{\varphi}^N (1-\phi) \bar{n}^N (\hat{\varphi}_t^N + \hat{n}_t^N) + \bar{\varphi}^O [\bar{n}^O (\hat{\varphi}_t^O + \hat{n}_t^O) + \phi \bar{n}^N (\hat{\varphi}_t^O + \hat{n}_t^N)]}{\bar{\varphi}^N (1-\phi) \bar{n}^N + \bar{\varphi}^O [\bar{n}^O + \phi \bar{n}^N]}
\end{aligned}$$

- Output.

$$\hat{Q}_t \bar{Q} = (1-\phi) \bar{\varphi}^N \bar{n}^N \bar{x}^N \overline{H(\bar{a}^N)} (\hat{\varphi}_t^N + \hat{n}_t^N + \hat{x}_t^N + e_{H,a}^N \hat{a}_t^N) \tag{81}$$

$$\begin{aligned}
& + \bar{\varphi}^O \bar{n}^O \bar{x}^O \overline{H(\bar{a}^O)} (\hat{\varphi}_t^O + \hat{n}_t^O + \hat{x}_t^O + e_{H,a}^O \hat{a}_t^O) \\
& + \bar{\varphi}^O \bar{n}^N \phi \bar{x}^O \overline{H(\bar{a}^O)} (\hat{\varphi}_t^O + \hat{n}_t^N + \hat{x}_t^O + e_{H,a}^O \hat{a}_t^O)
\end{aligned} \tag{82}$$

- Aggregate income net of vacancy costs

$$\hat{y}_t \bar{y} = \hat{Q}_t \bar{Q} - \kappa \bar{v} \hat{v}_t \tag{83}$$

A.3 Derivation of the wage equation

The match surplus is shared between the firm and the worker according to the parameter η which represents the workers share of the match surplus. The wage rate satisfies

$$w_t^j = \arg \max \left[W_t^j(a_{it}) - U_t \right]^\eta \left[J_t^j(a_{it}) - V_t \right]^{1-\eta}. \tag{84}$$

The first order condition is

$$\eta \left(J_{it}^j - V_t \right) = (1 - \eta) \left(W_{it}^j - U_t \right) \quad (85)$$

A.3.1 Wage N

Substituting the values for a filled job, the value of working, the value of unemployment and $V_t = 0$ into the first order condition, rearranging and cancelling terms produces

$$\begin{aligned} & \eta \left\{ a_{it} x_t^N - w_{it}^N(a_{it}) \right. \\ & \quad \left. + E_t \beta (1 - \rho^x) \left[\phi \int_{\bar{a}_{t+1}^O}^{\infty} J_{t+1}^O(a_{t+1}) f(a) da + (1 - \phi) \int_{\bar{a}_{t+1}^N}^{\infty} J_{t+1}^N(a_{t+1}) f(a) da \right] \right\} \\ = & (1 - \eta) \left\{ w_{it}^N(a_{it}) + E_t \beta (1 - \rho^x) \left[\phi \left(\int_{\bar{a}_{t+1}^O}^{\infty} W_{t+1}^O(a_{t+1}) f(a) da - U_{t+1} \right) \right. \right. \\ & \quad \left. \left. + (1 - \phi) \left(\int_{\bar{a}_{t+1}^N}^{\infty} W_{t+1}^N(a_{t+1}) f(a) da - U_{t+1} \right) \right] \right. \\ & \quad \left. - b - E_t \beta q_t^w (1 - \rho^x) \left[\phi \int_{\bar{a}_{t+1}^O}^{\infty} W_{t+1}^O(a_{t+1}) f(a) da \right. \right. \\ & \quad \left. \left. + (1 - \phi) \int_{\bar{a}_{t+1}^N}^{\infty} W_{t+1}^N(a_{t+1}) f(a) da - U_{t+1} \right] \right\} \end{aligned} \quad (86)$$

Using the free-entry condition $V_t = 0$ in the Nash bargaining first-order condition (85) gives the relation $\eta J_{it}^j = (1 - \eta) (W_{it}^j - U_t)$. Using this to cancel terms and re-arranging produces

$$\begin{aligned} w_{it}^N(a_{it}) = & \eta a_{it} x_t^N + (1 - \eta) \left\{ b + E_t \beta q_t^w (1 - \rho^x) \left[\phi \left(\int_{\bar{a}_{t+1}^O}^{\infty} W_{t+1}^O(a_{t+1}) f(a) da - U_{t+1} \right) \right. \right. \\ & \quad \left. \left. + (1 - \phi) \left(\int_{\bar{a}_{t+1}^N}^{\infty} W_{t+1}^N(a_{t+1}) f(a) da - U_{t+1} \right) \right] \right\} \end{aligned}$$

Use the Nash first order condition to transform the equation into

$$\begin{aligned} w_{it}^N(a_{it}) = & \eta a_{it} x_t^N + (1 - \eta) \left\{ b + E_t \beta q_t^w (1 - \rho^x) \frac{\eta}{1 - \eta} \left[\phi \int_{\bar{a}_{t+1}^O}^{\infty} J_{t+1}^O(a_{t+1}) f(a) da + \right. \right. \\ & \quad \left. \left. (1 - \phi) \int_{\bar{a}_{t+1}^N}^{\infty} J_{t+1}^N(a_{t+1}) f(a) da \right] \right\}. \end{aligned}$$

Substitute using the job creation condition (26) to obtain

$$w_{it}^N(a_{it}) = \eta a_{it} x_t^N + (1 - \eta) \left(b + \frac{\eta}{1 - \eta} \frac{q_t^w}{q_t^f} \kappa \right) \quad (87)$$

and by using the properties of the matching function we get

$$w_{it}^N(a_{it}) = \eta a_{it} x_t^N + (1 - \eta) \left(b + \frac{\eta}{1 - \eta} \kappa \theta_t \right). \quad (88)$$

A.3.2 Wage O

Substituting the values for a filled job, the value of working, the value of unemployment and $V_{t+1} = 0$ into the first order condition, rearranging and cancelling terms produces

$$\begin{aligned} & \eta \left\{ a_{it} x_t^O - w_{it}^O(a_{it}) + E_t \beta (1 - \rho^x) \int_{\bar{a}_{t+1}^O}^{\infty} J_{t+1}^O(a) f(a) da \right\} \\ &= (1 - \eta) \left\{ w_{it}^O(a_{it}) + E_t \beta (1 - \rho^x) \left[\int_{\bar{a}_{t+1}^O}^{\infty} W_{t+1}^O(a_{t+1}) f(a) da - U_{t+1} \right] \right. \\ & \quad \left. - b - E_t \beta q_t^w (1 - \rho^x) \left[\phi \int_{\bar{a}_{t+1}^O}^{\infty} W_{t+1}^O(a_{t+1}) f(a) da \right. \right. \\ & \quad \left. \left. + (1 - \phi) \int_{\bar{a}_{t+1}^N}^{\infty} W_{t+1}^N(a_{t+1}) f(a) da - U_{t+1} \right] \right\} \end{aligned} \quad (89)$$

Use the Nash bargaining first-order condition (85) to cancel terms from the first two rows of this equation and rearrange to get

$$\begin{aligned} w_{it}^O(a_{it}) &= \eta a_{it} x_t^O \\ &+ (1 - \eta) \left\{ b + E_t \beta q_t^w (1 - \rho^x) \left[\phi \left(\int_{\bar{a}_{t+1}^O}^{\infty} W_{t+1}^O(a_{t+1}) f(a) da - U_{t+1} \right) \right. \right. \\ & \quad \left. \left. + (1 - \phi) \left(\int_{\bar{a}_{t+1}^N}^{\infty} W_{t+1}^N(a_{t+1}) f(a) da - U_{t+1} \right) \right] \right\} \end{aligned} \quad (90)$$

Then proceed as in the derivation of $w_{it}^N(a_{it})$ in the preceding subsection to obtain

$$w_{it}^O(a_{it}) = \eta a_{it} x_t^O + (1 - \eta) \left(b + \frac{\eta}{1 - \eta} \kappa \theta_t \right) \quad (91)$$

B Data appendix

The data is collected from various US sources. Job finding rate and job separation rate are from Robert Shimer's homepage. Vacancies (help wanted index) are from St. Louis Fed database. Unemployment rate is from BLS database, series LNS14000000. Production is measured as per capita non-farm output, directly from NIPA tables. Real wage is measured as $\frac{\text{nominal compensation} \times \text{output}}{\text{hours} \times \text{nominal output}}$, using series PRS85006043, PRS85006033, PRS85006063, PRS85006053 from BLS. Employment is total non-farm employment, series CES0000000001 from BLS. Unemployment is series LNU03000000 from BLS. Job finding rate, job separation rate, vacancies,

employment and unemployment are quarterly averages, computed from monthly data. When computing the moments, all the variables have been transformed in logarithmics. Logarithmic variables have been then HP filtered with $\lambda^{HP} = 1600$. Figure 7 shows the key variables.

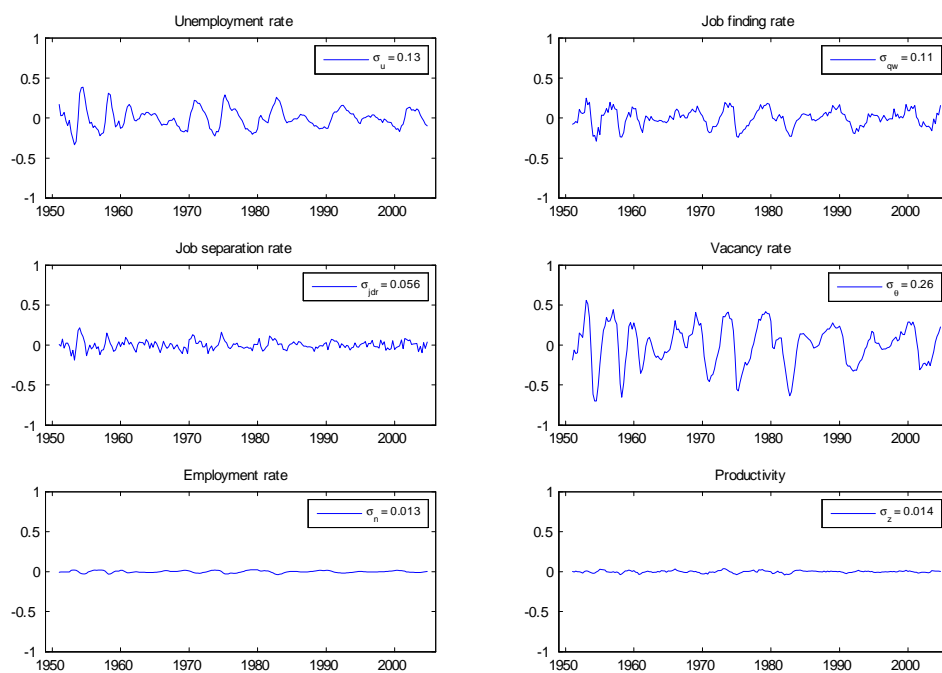


Figure 7: Fluctuations in selected business cycle and labour market variables in the US.

European Central Bank Working Paper Series

For a complete list of Working Papers published by the ECB, please visit the ECB's website (<http://www.ecb.europa.eu>).

- I049 "Labour force participation in the euro area: a cohort based analysis" by A. Balleer, R. Gómez-Salvador and J. Turunen, May 2009.
- I050 "Wealth effects on consumption: evidence from the euro area" by R. M. Sousa, May 2009.
- I051 "Are more data always better for factor analysis? Results for the euro area, the six largest euro area countries and the UK" by G. Caggiano, G. Kapetanios and V. Labhard, May 2009.
- I052 "Bidding behaviour in the ECB's main refinancing operations during the financial crisis" by J. Eisenschmidt, A. Hirsch and T. Linzert, May 2009.
- I053 "Inflation dynamics with labour market matching: assessing alternative specifications" by K. Christoffel, J. Costain, G. de Walque, K. Kuester, T. Linzert, S. Millard and O. Pierrard, May 2009.
- I054 "Fiscal behaviour in the European Union: rules, fiscal decentralization and government indebtedness" by A. Afonso and S. Hauptmeier, May 2009.
- I055 "The impact of extreme weather events on budget balances and implications for fiscal policy" by E. M. Lis and C. Nickel, May 2009.
- I056 "The pricing of subprime mortgage risk in good times and bad: evidence from the ABX.HE indices" by I. Fender and M. Scheicher, May 2009.
- I057 "Euro area private consumption: Is there a role for housing wealth effects?" by F. Skudelny, May 2009.
- I058 "National prices and wage setting in a currency union" by M. Sánchez, May 2009.
- I059 "Forecasting the world economy in the short-term" by A. Jakaitiene and S. Déés, June 2009.
- I060 "What explains global exchange rate movements during the financial crisis?" by M. Fratzscher, June 2009.
- I061 "The distribution of households consumption-expenditure budget shares" by M. Barigozzi, L. Alessi, M. Capasso and G. Fagiolo, June 2009.
- I062 "External shocks and international inflation linkages: a global VAR analysis" by A. Galesi and M. J. Lombardi, June 2009.
- I063 "Does private equity investment spur innovation? Evidence from Europe" by A. Popov and P. Roosenboom, June 2009.
- I064 "Does it pay to have the euro? Italy's politics and financial markets under the lira and the euro" by M. Fratzscher and L. Stracca, June 2009.
- I065 "Monetary policy and inflationary shocks under imperfect credibility" by M. Darracq Pariès and S. Moyen, June 2009.
- I066 "Universal banks and corporate control: evidence from the global syndicated loan market" by M. A. Ferreira and P. Matos, July 2009.
- I067 "The dynamic effects of shocks to wages and prices in the United States and the euro area" by R. Duarte and C. R. Marques, July 2009.

- 1068 “Asset price misalignments and the role of money and credit” by D. Gerdesmeier, H.-E. Reimers and B. Roffia, July 2009.
- 1069 “Housing finance and monetary policy” by A. Calza, T. Monacelli and L. Stracca, July 2009.
- 1070 “Monetary policy committees: meetings and outcomes” by J. M. Berk and B. K. Bierut, July 2009.
- 1071 “Booms and busts in housing markets: determinants and implications” by L. Agnello and L. Schuknecht, July 2009.
- 1072 “How important are common factors in driving non-fuel commodity prices? A dynamic factor analysis” by I. Vansteenkiste, July 2009.
- 1073 “Can non-linear real shocks explain the persistence of PPP exchange rate disequilibria?” by T. Peltonen, M. Sager and A. Popescu, July 2009.
- 1074 “Wages are flexible, aren’t they? Evidence from monthly micro wage data” by P. Lünneemann and L. Wintr, July 2009.
- 1075 “Bank risk and monetary policy” by Y. Altunbas, L. Gambacorta and D. Marqués-Ibáñez, July 2009.
- 1076 “Optimal monetary policy in a New Keynesian model with habits in consumption” by C. Leith, I. Moldovan and R. Rossi, July 2009.
- 1077 “The reception of public signals in financial markets – what if central bank communication becomes stale?” by M. Ehrmann and D. Sondermann, August 2009.
- 1078 “On the real effects of private equity investment: evidence from new business creation” by A. Popov and P. Roosenboom, August 2009.
- 1079 “EMU and European government bond market integration” by P. Abad, H. Chuliá and M. Gómez-Puig, August 2009.
- 1080 “Productivity and job flows: heterogeneity of new hires and continuing jobs in the business cycle” by J. Kilponen and J. Vanhala, August 2009.

