

A Service of

ZBW

Leibniz-Informationszentrum Wirtschaft Leibniz Information Centre for Economics

Fischer, Andreas

Working Paper On the inadequacy of Newswire reports for empirical research on foreign exchange interventions

Working Paper, No. 03.06

Provided in Cooperation with: Study Center Gerzensee, Swiss National Bank

Suggested Citation: Fischer, Andreas (2003) : On the inadequacy of Newswire reports for empirical research on foreign exchange interventions, Working Paper, No. 03.06, Swiss National Bank, Study Center Gerzensee, Gerzensee

This Version is available at: https://hdl.handle.net/10419/128017

Standard-Nutzungsbedingungen:

Die Dokumente auf EconStor dürfen zu eigenen wissenschaftlichen Zwecken und zum Privatgebrauch gespeichert und kopiert werden.

Sie dürfen die Dokumente nicht für öffentliche oder kommerzielle Zwecke vervielfältigen, öffentlich ausstellen, öffentlich zugänglich machen, vertreiben oder anderweitig nutzen.

Sofern die Verfasser die Dokumente unter Open-Content-Lizenzen (insbesondere CC-Lizenzen) zur Verfügung gestellt haben sollten, gelten abweichend von diesen Nutzungsbedingungen die in der dort genannten Lizenz gewährten Nutzungsrechte.

Terms of use:

Documents in EconStor may be saved and copied for your personal and scholarly purposes.

You are not to copy documents for public or commercial purposes, to exhibit the documents publicly, to make them publicly available on the internet, or to distribute or otherwise use the documents in public.

If the documents have been made available under an Open Content Licence (especially Creative Commons Licences), you may exercise further usage rights as specified in the indicated licence.



WWW.ECONSTOR.EU



On the Inadequacy of Newswire Reports for Empirical Research on Foreign Exchange Interventions

Andreas M. Fischer

Working Paper 03.06

This discussion paper series represents research work-in-progress and is distributed with the intention to foster discussion. The views herein solely represent those of the authors. No research paper in this series implies agreement by the Study Center Gerzensee and the Swiss National Bank, nor does it imply the policy views, nor potential policy of those institutions.

On the Inadequacy of Newswire Reports for Empirical Research on Foreign Exchange Interventions

Andreas M. Fischer*

Swiss National Bank and CEPR

Abstract

Reuters news reports have become an accepted tool for empirical studies analyzing informational asymmetries in FX markets. This paper tests the accuracy of the Reuters reports for Swiss interventions in the foreign exchange market. The evidence finds that the time stamp of the Reuters reports does not always lie near the recorded time of the first intervention trade as is commonly assumed in market microstructure studies. The standard deviation of the time difference is measured in hours and not in minutes. These and other regression results question the accuracy of Reuters reports for Swiss interventions.

JEL Classification Number: F31, F33 Keywords: Central Bank Interventions, Intra-Daily Data, Reuters News Reports

*address: Swiss National Bank, Postfach, CH-8022 Zurich, Switzerland telephone (+41 1) 631 31 11, fax (+41 1) 631 39 01 e-mail: fischer.andreas@snb.ch

1. Introduction

Reuters news reports have become an accepted tool for market microstructure studies of foreign exchange interventions. A key attribute of the electronic media reports is their time stamp. In the absence of actual intervention data, Reuters news reports allow researchers to define a narrow reaction window that is measured in minutes rather than in hours or days (see Goodhart and Hesse, 1993, for event windows defined in hours and Fatum and Hutchison, 2003, in days). Dominguez (2003a, b) and Goodhart and Hesse (1993) use Reuters news reports together with intra-daily data to test the signaling hypothesis. Chari (2002), Chang and Taylor (1998), and Melvin and Peiers (1995) rely on the same information source to determine if central bank interventions dampen exchange rate volatility. In a similar spirit, Peiers (1997) and Sapp (2002) work with Reuters intervention announcements to examine issues of price leadership. The key assumption in each of these empirical studies is that Reuters news reports are released shortly after the central bank has intervened. This conjecture implies that the electronic archives of Reuters offer researchers a high degree of precision in the absence of actual transactions data. One drawback of this empirical approach is that the qualitative accuracy of the Reuters news reports for exchange rate interventions has never been tested. I set out to do this.

The accuracy tests of Reuters intervention reports are carried out against transactions data from the Swiss National Bank (SNB).¹ The use of Swiss transactions data is interesting because, unlike many central banks, the SNB has an open communication strategy. This together with the observation that almost all SNB interventions were coordinated with a G3 country guarantees a high level of market presence by Reuters.² Against this backdrop, issues of time differences between the time stamp of actual transactions and Reuters intervention reports and whether the Reuters reports are able to capture the number of intervention transactions are examined. Tests examining microstructure issues of trading volume and exchange rate volatility are also conducted

¹ Osterberg and Wetmore Humes' (1993) and Klein's (1993) analysis of the accuracy of newspaper reports for central bank interventions may be regarded in many ways as a precursor to this study.

 $^{^{2}}$ To build on past studies, it would have been preferable to conduct the analysis for a G-3 country. This, however, is not possible due to problems of data availability.

(see Jorian, 1996). More specifically, I examine whether the number of Reuters reports for day t is able to replicate the volume-price volatility correlations observed for the number of actual intervention trades.

The paper is organized as follows. The next section discusses the SNB's intervention strategy and how the interventions are communicated. The same section explains the qualitative information of Reuters news reports. The section thereafter presents the empirical results. The main findings are Reuters news reports are accurate in announcing SNB interventions when indeed an intervention takes place but are deficient in capturing the timing and the frequency of the intervention rounds. The last section considers the implications of the Swiss results for other intervention studies using Reuters news reports.

2. SNB Interventions and Reuters News Reports

This section first outlines the SNB's intervention strategy and how the intervention activity is communicated to financial markets. Thereafter, the transactions data and Reuters news reports are discussed.

2.1 Institutional Considerations

The SNB intervenes to influence the trend of the exchange rate or to counteract market disturbances. Solidarity with other central banks has also been an important motive in the past because almost all interventions were coordinated. This however does not imply that the SNB has always followed the lead of the G-3 central banks. The Federal Reserve and the Bundesbank, for example, have intervened more frequently than the SNB has during the last fifteen years. This is further underscored by the observation that the scale of the SNB interventions tended to be small.

SNB interventions are conducted in the dealer market directly with foreign and domestic commercial banks operating in several Swiss cities. The SNB's activity in the dealer market is limited and should not to be treated as a market maker. SNB interventions are thus based on

market exchange rates. It is common for the SNB's trading desk to gather *binding* quotes from commercial banks before executing an intervention transaction.

The SNB communicates its interventions directly with the counterparty. After the intervention transaction has been completed, the SNB informs the trader of the commercial bank that the transaction was an official intervention.³ According to SNB officials, the intervention announcement spreads swiftly across the dealer market. The SNB makes no formal declaration to news agencies that it is intervening. The SNB instead may be asked by Reuters if it has intervened in which case a spokesman will confirm or refute the intervention claim. This unique communication strategy for SNB interventions is valid for the entire sample considered in the next section.

The SNB's intervention strategy may be described as following a shotgun tactic. Intervention sessions are characterized by numerous transactions of small volume in a short time span. The sessions are generally completed within 10 to 30 minutes. It is hoped this way that the intervention's news is disseminated broadly in the dealer market. The trading volume per transaction is most often either \$5 or \$10 million. On rare occasions is the transaction's size over \$20 million.

2.2 SNB Transactions Data, Reuters News Reports, and Data Properties

The intervention data used in this study are SNB spot transactions. They cover the Swiss franc/U.S. dollar, the Japanese Yen/U.S. dollar, the German mark/U.S. dollar, and the Swiss franc/German mark currencies for the period from January 1989 to August 1995.⁴ The availability of the Reuters news reports determines the starting date, whereas the last SNB intervention in August 1995 marks the terminal date. There are three days when the SNB intervened alone: 27 December 1989, 6 March 1992, and 11 March 1992. The remaining 66 intervention days are

³ The SNB also conducts customer transactions (i.e., passive interventions) for the federal government. These trades are transacted in the broker market or as interventions in the dealer market.

⁴ Earlier studies using SNB transactions data are by Fischer (2003), Fischer and Zurlinden (1999), Pasquariello (2002), and Payne and Vitale (2003).

coordinated in the sense that the SNB intervened on the same day and in the same direction as the Bundesbank and/or the Federal Reserve.⁵

Table 1 shows the currency breakdown of SNB intervention transactions that were conducted on the 69 intervention days. From 1989 to 1995, the SNB intervened primarily in the Swiss franc/US dollar currency market, followed by the German mark/US dollar, and then the Japanese Yen/US dollar currency market. Only on two intervention days did the SNB purchase Swiss francs against German marks.

Before discussing the properties of the Reuters news reports, it is important to review several uncertainties surrounding the use of this data source to capture Swiss intervention activity. At the first level, there is no consensus among empirical practitioners on how much time passes between the time stamp of the central bank intervention and that of the Reuters intervention announcement. Goodhart and Hesse (1993), on the one hand, write 'reliable sources confirm that in most cases interventions intended to be visible tend to appear on the Reuters screen with a delay no longer 15 to 30 minutes.' Sapp (2002), on the other hand, claims it is less than 15 minutes. As a consequence, the intervention studies do not work with an event window of the same size. Goodhart and Hesse (1993) measure the difference in terms of one hour. Chang and Taylor (1998) examine a 10 minute frequency, whereas Dominguez (2003a) and Sapp (2002) operate with a 5 minute interval.

A second form of uncertainty is that Reuters does not always mention in which market the SNB intervenes and never its intervention volume.⁶ Most central banks intervene in one or two currency markets. In the case of the SNB, there are four and on several occasions it intervened in different markets on the same day.

⁵ During this sample, coordinated interventions arose in the following manner: the SNB and other European central banks were informed in advance when the Bundesbank or the Federal Reserve would intervene. It was then up to the SNB if it decided to participate or not in the coordinated intervention.

⁶ Several studies examining the reaction to U.S. or Japanese interventions mention that Reuters' headlines give information on the volume or the exchange rate.

A third form of uncertainty concerns the proper filtering of the news reports and their updates. This is an important issue because no common approach prevails in the literature. Several studies such as Dominguez (2003a), Sapp (2002), and Chang and Taylor (1998) use the frequency of media reports as an indirect proxy for the number of intervention trades or the number of intervention sessions during a trading session. Chang and Taylor (1998) use a filtering rule that excludes announcements two hours after the first announcement, whereas Sapp (2002) excludes reports that are within the first two hours.

Table 2 and Figure 1 present comparative information between the SNB transactions and the reported interventions. The main observations are the following. First, there are only six days where Reuters failed to report an intervention when the SNB did intervene, however there were no cases of false reporting; i.e., Reuters announces an SNB intervention but no intervention took place. This latter issue of false reporting did arise in the accuracy studies of newspaper accounts by Frenkel et al. (2004), Klein (1993), and Osterberg and Wetmore Humes (1993).

Second, the volatility of the number of SNB transactions is three times higher than the number of intervention reports. This difference in the standard deviations also holds for interventions in the Swiss franc/US dollar currency market. A further striking feature of the data is that simple statistics of Table 2 show that the Reuters reports do not reflect the true intervention activity. The correlation between the number of SNB transactions and Reuters reports is 0.21 for the full sample and 0.33 for the days when the SNB intervened in the Swiss franc/US dollar currency market. This information is also underpinned by the results from the (non parametric) sign test, which strongly rejects the null hypothesis that the distribution of the actual and the reported series are the same.

3. Actual and Reported Interventions

The analysis on the accuracy of Reuters news reports considers three issues: the timing of the first intervention, the relationship between the frequency of the actual transactions and the

5

frequency of the reports, and the relationship between the exchange rate volatility and the trading volume. In each case, the empirical regressions suggest that the Reuters reports do not accurately capture information from the intervention activity.

3.1 The Timing of the First Intervention

Many intervention studies report that the first intervention is the most important.⁷ Figure 2 plots the time difference between the time stamp of the first SNB intervention trade and the first (time stamped) Reuters announcement during Zurich trading hours. Positive values denote time lags in Reuters reporting and negative values depict "too early" reporting. Of the twenty-one dates, fifteen Reuters reports mention that the SNB had confirmed that it had intervened. The remaining six reports do not give a source: i.e., dealer or central bank spokesman. The time differences of these latter reports are shaded in Figure 2.

The limited number of first reported Reuters announcements stem from two factors. Reuters news reports falling outside the Zurich trading hours were dropped from Figure 2. Many had a time stamp around 23:00 Zurich time (i.e., corresponding to the market's close in New York). These announcements focus on the US interventions and mention only in passing that other European central banks including the SNB had intervened. Further, no reported interventions and reports without a time stamp accounted for 31% of the missing observations.

The evidence from Figure 2 suggests that the Reuters time stamp does not accurately capture the timing of SNB behavior. The prior that Reuters announcements follow shortly (i.e., within 15 minutes) after the first intervention transaction does not hold. Only three (five) of the twenty-one reported interventions fall within the first +15 (+30) minutes after the actual interventions. While the average difference between actual and reported interventions is 44 minutes (with a standard deviation of 61 minutes), the absolute average difference is 51 minutes

⁷ See Fischer and Zurlinden (1999) and Payne and Vitale (2003) for Swiss evidence.

(with a standard deviation of 55 minutes). The time differences are thus frequently larger than the 30 minutes quoted in Goodhart and Hesse (1993).

A more puzzling feature of Figure 2 is that on six occasions Reuters reported that a SNB intervention occurred before the first actual SNB intervention trade was conducted. Of these all but one were confirmed by the SNB. This result is serious because the SNB confirmation process is certainly more cumbersome and time consuming for Reuters than if it reports the FX dealers as the source for the intervention news. This suggests that coordination problems existed within the SNB: i.e., between the trading room and the press room.⁸

To understand the source of the outliers in Figure 2, regression results of the time difference between the first SNB intervention and the first Reuters report on different measures of intervention activity are presented in Table 3. The regressions are based on a limited sample of 21 observations and need to be treated with caution. They show that intervention activity measured by the number of actual SNB trades (*ACTUAL*_t), the time of day (*AFTERNOON*_t = +1 if the timing of the first intervention was after 12:00, otherwise 0), coordinated intervention (*COORDINATED*_t = +1 if the SNB intervention is coordinated with the Federal Reserve or the Bundesbank, otherwise 0), intervention volume (*VOLUME*_t), or whether the Reuters report was confirmed by the SNB (*CONFIRMED*_t = +1 if the Reuters report mentions that the SNB confirmed the intervention, otherwise 0) is unable to explain the time difference. Each of these variables is statistically insignificant. This result says that the accuracy of Reuters time stamp is not dependent on the whether the interventions are coordinated (i.e., afternoon interventions were frequently coordinated with the Federal Reserve and always with the Bundesbank in the morning), the size of the intervention, its frequency measured by the number of trades or whether it was confirmed by the SNB. Instead, time variables such as year (*YEAR*_t) and day-of-the-week effects are more important

⁸ The SNB press was informed in advance that the SNB's trading room would conduct interventions at a specific time. When asked by Reuters after several central banks had already confirmed their interventions, the SNB press responded affirmatively on occasions without consulting the trading room if it had gone through with the planned intervention.

for explaining the time difference. The results find that the time difference decreases over time and is influenced by Tuesday and Thursday interventions.

The negative yearly trend in the time difference and the profile of Figure 2 suggests that the quality of intervention reporting may have improved over the years. Three observations are offered in support of this conjecture. First, the reported time difference for the first three years averaged 72 minutes (standard deviation 64 minutes) compared to an average of 5 minutes for the latter three years (standard deviation 28 minutes). Second, the lions share of the Reuters reports without a time stamp or those that fell outside the Zurich trading hours stem primarily from the years 1989, 1990, and 1991. Third, probit regressions predicting the 21 observations depicted in Figure 2 find that *YEAR*_{*t*} was the best determinant among the control variables of Table 3. The regressions, which are presented in Table 4, find that the time trend is positive; i.e., the probability of observing a Reuters report during Zurich trading hours when an intervention occurred increases over time. The variables controlling for day-of-the-week effects, a dummy for coordinated interventions (*COORDINATED*_{*t*}), intervention volume (*VOLUME*_{*t*}), and time of intervention (*AFTERNOON*_{*t*}) are found to be insignificant.

3.2 The Frequency of SNB Interventions and of Reuters News Reports

Although Reuters news reports do not mention the number of intervention trades, the frequency of news reports is used in numerous studies as a proxy for the number of central bank interventions.⁹ The frequency's accuracy of the reports can be tested by regressing the frequency error on a set of explanatory variables. The frequency error (R_ERROR_t) is defined as the number of SNB intervention trades for intervention day *t* minus the number of Reuters reports for *t*. The null hypothesis under this setup is equivalent to an efficiency test of the residual between actual and reported interventions; the constant and the coefficients of the explanatory variables should be equal to zero.

⁹ The studies following this strategy are Chang and Taylor (1998), Chari (2003), Dominguez (2003a), Goodhart and Hesse (1993), Peiers (1997), and Sapp (2002).

Table 5 summarizes the regressions of the frequency error on a set of variables, again relating to intervention activity. The considered variables are the intervention volume (*VOLUME*_t), the number of intervention sessions (*SESSIONS*_t, where a session is defined as a group of interventions lasting no more than 30 minutes with time intervals between sessions of at least 30 minutes), time of intervention defined through an afternoon dummy (*AFTERNOON*_t), and a volatility variable based on intervention information from SNB transaction prices (*VOLATILITY*_t = $[\max(s^*_{it}) - \min(s^*_{jt})]^2$, where s^*_{it} is the *i*th transactions price of a SNB intervention for day *t*). The variables, intervention rounds (*SESSIONS*_t) and exchange rate volatility (*VOLATILITY*_t), are motivated by the observation that more intervention sessions and greater exchange rate volatility should be positively correlated with the number of intervention trades.

The regression results with R_ERROR_t provide evidence that the Reuters reports are unable to replicate the frequency of the actual interventions. Although the timing of interventions (*AFTERNOON_t*) and exchange rate volatility (*VOLATILITY_t*) do not explain the difference in the frequency error, the other two variables do.¹⁰ *VOLUME_t* and *SESSIONS_t* are found to be statistically significant at the 5% level, both by themselves and in regressions with other variables. A further observation is that the two variables together are able to explain a large share of the frequency error; the R^2 is above 0.80%. A simple explanation for this result is that Reuters is more likely to dedicate one news report to one intervention trade than devote 100 news reports to 100 trades. This implies that the relationship is nonlinear; a higher intervention volume or interventions in sessions will lead to a greater error in reporting. The *p*-values of the Jarque-Bera tests in Table 5 support this claim. They show that the residuals from the linear regression suffer from excess skewness and kurtosis.

¹⁰ The insignificance result of *AFTERNOON*_t and *VOLATILITY*_t is robust to alternative definitions of timing and exchange rate volatility. Although not shown in Table 5, other factors such as day-of-the-week effects or time trends were also found to be insignificant.

3.3 Exchange Rate Volatility and Reuters Reports

Several studies in the microstructure literature have reported a strong contemporaneous correlation between trading volume and exchange rate volatility.¹¹ Jorion (1996) motivates the importance of the price-volume correlation as follows. The price-volume correlation offers an alternative perspective on the structure of financial markets by relating information arrival with market prices. The correlation also has implications about the probable success of new derivative contracts, which rely on sufficient price uncertainty of the underlying asset that cannot be fully cross-hedged through existing products. Lastly, the correlation is important for understanding the empirical distribution of speculative prices. For the purposes of whether Reuters reports reveal intervention activity, the first and third reasons apply.

Table 6 presents regression results between exchange rate volatility and intervention volume. The volatility variable is defined in four ways: $VI_t = [\max(s_{it}) - \min(s_{jt})]^2$, where $\max(s_{it})$ and $\min(s_{jt})$ are the maximum and minimum values of the (intraday with 10 minute interval for *i*) Swiss franc/US dollar exchange rate for intervention day *t*, $V2_t = [\max(s_{it}^*) - \min(s_{jt}^*)]^2$, where s_{it}^* is the *i*th transactions price for intervention day *t*, $V3_t$ is the one-day ahead forecast from a GARCH(1,1) model with student-t distribution using the daily Swiss franc/US dollar exchange rate, and $V4_t$ follows Dominguez (1998) and models volatility as a GARCH(1,1) with student-t distribution that includes trading volume as an independent regressor in the variance equation again using the daily Swiss franc/US dollar exchange rate.¹² The volume variable is defined either to be the number of SNB transactions for day *t* (i.e., denoted as *ACTUAL*_t in Table 6) or the number of the Reuters' intervention reports (i.e., *REPORTED*_t). The volatility regressions with VI_t $V2_t$, and $V3_t$ are for the 69 intervention days, whereas the GARCH estimates for $V4_t$ are for daily data, covering the period 1988:1:1 to 1995:12:27. Of interest is to determine how the Reuters series matches up with the constructed volatility series.

¹¹ See the discussion in Sarno and Taylor (2001) on page 28 and the references therein.

¹² The daily exchange rates are 11:00 quotes (Zurich local time). The (one-day ahead) GARCH forecast uses a sample covering the period from 1988 to 1995.

The regression estimates in Table 6 show that trading volume is positively correlated with the different measures of exchange rate volatility, however the strength of the correlations is dependent on the volatility measure. While *ACTUAL*_t and *REPORTED*_t tend to corroborate the same information for the GARCH generated volatility measures using daily exchange rates, the same cannot be said for the two volatility measures based on intraday exchange rates. From the reported R^2s , VI_t is found to be more strongly correlated with the number of Reuters reports, whereas $V2_t$ is more strongly correlated with the number of SNB transactions.

4. Is it Possible to Extrapolate the Swiss Results to other Studies?

The empirical results in the previous section highlight the importance of working with transactions data as opposed to the proxy data generated from Reuters news reports. The suggestive but not conclusive evidence based on a limited sample finds that the time stamp of Reuters news reports does not closely match the timing and trading intensity of SNB transactions. Additional regressions find that the information content of Reuters news reports is unable to capture fully the attributes of the SNB interventions. Can these negative results be generalized for intervention studies using Reuters news reports for other currencies?

The short answer is no. Important institutional features, which differ strongly across countries, do not allow the practitioner to determine the direction of the reporting bias for other countries. However, the Swiss results do raise issues that have not been addressed in studies using Reuters reports by Chang and Taylor (1998), Dominguez (2003), Peiers (1997), Sapp (2003) and others. The issues concern the observation that Reuters' coverage of foreign exchange interventions is not uniform across countries and that disclosure practices among the central banks have changed over time. These two issues are discussed next.

To gain an understanding that Reuters' coverage is not equal across countries comparisons are made with the Federal Reserve, the Bundesbank, and the Swiss National Bank intervention reports. On the 66 days when the SNB conducted coordinated interventions

11

between 1989 and 1995, Reuters reported 158 times that the SNB was intervening as opposed to 1465 reported Bundesbank interventions and 1637 reported Federal Reserve interventions. The large difference in the number of reports between the Swiss reports and the reports of the other two central banks suggests that financial markets and Reuters place greater weight on news from G-3 interventions than from Swiss interventions.¹³ Under the assumption that greater Reuters' coverage leads to greater timing accuracy, this would bias the Swiss results toward inaccuracy.¹⁴

A further consideration for Reuters news reports to be successful in capturing the timing of interventions is that the level of central bank transparency should be high. The standard deviations of the time differences between actual and reported interventions should be lower for central banks with a high level of intervention disclosure as opposed to a low level of transparency. Chiu (2003) notes there is considerable diversity regarding the visibility and disclosure of central bank intervention operations. Her survey on intervention practices notes that although the Swiss policy of announced interventions through the dealer market has been consistent since 1986, the communication policy of the Federal Reserve and the Bank of Japan (BoJ) has varied considerably over the last fifteen years. While the U.S. and Japanese monetary authorities have engaged in secret interventions on a case by case basis particularly in the early 1990s, the intervention operations in recent years have been visible.¹⁵

Again if the results from Figure 2 are to be used as a yardstick for other studies, then the transparency factor would predict that the time differences for US and Japanese interventions should not be smaller than the time differences for Swiss interventions for the early 1990 period. Frenkel et al. (2004) offer indirect evidence in the Japanese case. They examine the accuracy of newspaper reports on BoJ interventions between January 1995 and December 1999 and find that

¹³ Although Goodhart and Hesse (1993) do not explicitly mention it, their study shows that the frequency of Reuters news reports for similar intervention dates varies considerably across European countries.

¹⁴ At the same time it must be recognized that greater Reuters' coverage requires the researcher to make stronger assumptions for the intervention flow, making the empirical results more sensitive to the filtering assumptions. ¹⁵ Chiu's (2003) survey does not consider Bundesbank practices.

the press reports of interventions are an inaccurate indicator of actual BoJ interventions. Their results are in line with the earlier empirical studies by Klein (1993) and Osterberg and Wetmore Humes (1993) for the United States.

The two factors, i.e., reporting intensity and intervention visibility, show it is not possible from the Swiss results to make claims regarding the directional bias in the timing error for other studies using Reuters news reports. Nevertheless, this study offers a cautionary warning above and beyond the newspaper studies of Frenkel et al. (2004), Klein (1993), and Osterberg and Wetmore Humes (1993). First, the Reuters reports in this study show that the reporting of an intervention for day *t* is fairly accurate (i.e., correct in 63 of 69 cases with no false reporting). The high percentage suggests that future intervention studies using daily data should use Reuters and not newspaper reports. Second and more importantly, Reuters reports are accepted by many empirical economists as a relatively accurate tool that is able to replicate many of the attributes of financial transactions in intraday data. This study questions that ability for Swiss interventions measured by the time stamp and the trading intensity.

5. Conclusions

Reuters news reports have become an important tool for testing informational issues in the microstructure literature on foreign exchange interventions. Although the accuracy of the Reuters news reports for intervention announcements have never been formally tested, the combination of high frequency data and the time stamp from news reports gives researchers the illusion they are operating with a certain precision that is credible for microstructure studies. As such, these studies make important assumptions, which have implications as to how the testing framework is designed and how the empirical results are interpreted. The objective of this paper is to fill this void by examining the accuracy of Reuters news reports against SNB transactions data.

The empirical findings are suggestive and not conclusive. The regression results based on a limited sample show that the time-stamp of Reuters intervention reports do not match up closely

13

with those from SNB transactions slips. The regressions find that the time difference is best captured not with variables reflecting intervention activity such as the number of trades or trading volume, but with a negative time trend. This suggests that the quality of Reuters reporting improved over the years. The empirical results show that key assumptions made in the microstructure literature for foreign exchange interventions are not supported. The standard assumption is that the Reuters announcements are concentrated five to fifteen minutes after the first actual intervention. The Swiss evidence, however, finds the opposite result holds such that the standard deviation of the prediction error can be measured in hours and not in minutes and that there is evidence of Reuters intervention reporting before the first SNB intervention occurs.

These discrepancies in reporting Swiss interventions raise new questions for future studies. Although it cannot be shown that the empirical results for Switzerland apply for G-3 intervention studies using Reuters news reports, they do suggest that researchers need to recognize that the quality of the Reuters' coverage may be time and country dependent and that the accuracy of the Reuters reports may also depend on the disclosure practices of central banks. These issues should motivate future studies to define properly the event window for intervention news and to justify the filtering of news reports.

Acknowledgements

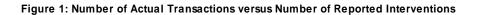
The author would like to thank Michael Melvin and an anonymous referee for helpful comments. He has also benefited from comments and suggestions by Kathryn Dominguez, Rasmus Fatum, Charles Goodhart, Philipp Harms, Elmar Mertens, Freyan Panthaki, Paolo Vitale, and Marcel Zimmermann in an earlier version of the paper.

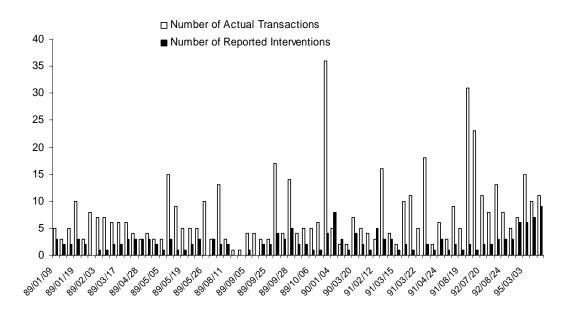
References

- Chang, Y., Taylor, S.J., 1998. Intraday Effects of Foreign Exchange Intervention by the Bank of Japan, Journal of International Money and Finance 17 (1), 191-210.
- Chiu, P., 2003. Transparency versus Constructive Ambiguity in Foreign Exchange Intervention, BIS Working Papers No. 144.
- Chari, A., 2002. Devine Intervention? Speculators and Central Banks in the Foreign Exchange Market, manuscript, University of Michigan.
- Dominguez, K.M., 2003a. The Market Microstructure of Central Bank Intervention, Journal of International Economics 59 (1), 25-45.
- Dominguez, K.M., 2003b. When Do Central Bank Interventions Influence Intra-Daily and Longer-Term Exchange Rate Movements?, manuscript, University of Michigan.
- Fatum, R., Hutchison, M.M., 2003. Is Sterilized Foreign Exchange Intervention Effective After All? An Event Study Approach, Economic Journal 113, 390-411.
- Fischer, A.M., 2003. Measurement Error and the Profitability of Interventions: A Closer Look at SNB Transactions Data, Economics Letters 81 (1), 137-142.
- Fischer, A.M., Zurlinden, M., 1999. Exchange Rate Effects of Central Bank Interventions: An Analysis of Transaction Prices, Economic Journal 109, 662-676.
- Frenkel, M., Pierdzioch, C., Stadtmann, G., 2004. The Accuracy of Press Reports Regarding the Foreign Exchange Interventions of the Bank of Japan, Journal of International Financial Markets, Institutions and Money 14 (1), 25-36.
- Goodhart, C., Hesse, T., 1993. Central Bank Forex Intervention Assessed in Continuous Time, Journal of International Money and Finance 12 (4), 368-389.
- Klein, M.W., 1993. The Accuracy of Reports of Foreign Exchange Intervention, Journal of International Money and Finance 12 (6), 644-653.

- Jorion, P., 1996. Risk and Turnover in the Foreign Exchange Market. in Frankel, J.A., Galli, G., Giovannini, A. (Eds.), The Microstructure of Foreign Exchange Markets. National Bureau of Economic Research Conference Report Series, University of Chicago Press, pp. 19-37.
- Lyons, R.K., 1996. Foreign Exchange Volume: Sound and Fury Signifying Nothing? in Frankel, J.A., Galli, G., Giovannini, A. (Eds.), The Microstructure of Foreign Exchange Markets. National Bureau of Economic Research Conference Report Series, University of Chicago Press, pp. 183-201.
- Melvin, M., Peiers, B., 1995. Twice a Day or Continuously? Observation Frequency and Influence on FX Volatility Persistence, in First International Conference on High Frequency Data in Finance, Proceedings Volume 2 - Zurich, Switzerland.
- Osterberg, W.P., Wetmore Humes, R., 1993. The Inaccuracy of Newspaper Reports of U.S. Foreign Exchange Intervention, Federal Reserve Bank of Cleveland, Economic Review 29 (4), 25-34.
- Payne, R., Vitale, P., 2003. A Transaction Level Study of the Effects of Central Bank Intervention on Exchange Rates, Journal of International Economics 61 (2), 331-329.
- Pasquariello, P., 2002. Informative Trading or Just Noise? An Analysis of Currency Returns, Market Liquidity, and Transaction Costs in Proximity of Central Bank Interventions, manuscript, Stern School of Business, NYU.
- Peiers, B. 1997. Informed Traders, Intervention and Price Leadership: A Deeper View of the Microstructure of the Foreign Exchange Market, Journal of Finance 52 (4), 1589-1614.
- Sapp, S.G., 2002. Price Leadership in the Spot Foreign Exchange Market, Journal of Financial and Quantitative Analysis 37 (3), 425-448.
- Sarno, L., Taylor , M.P., 2001. The Microstructure of the Foreign-Exchange Market: A Selective Survey of the Literature, Princeton Studies in International Economics No. 89 (May).

16





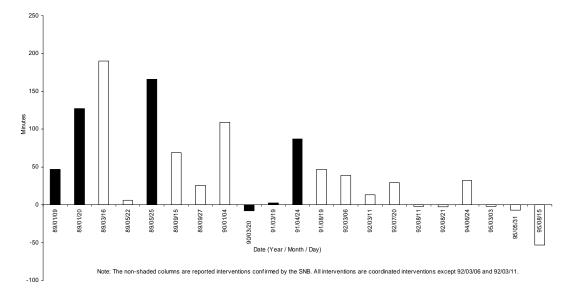


Figure 2: Time Difference (in Minutes) between the First SNB Intervention and the First Reuters Report of an SNB Intervention

		Dollar sales			Dollar purchases			
Number of transactions Number of days	total 405 58	CHF 389 54	YEN 16 4	DM 0 0	total 91 9	CHF 59 5	YEN 0 0	DM 32 4
		DM sales				DM pu	irchases	
Number of transactions Number of days	total 23 2	CHF 23 2	YEN 0 0		total 0 0	CHF 0 0	YEN 0 0	

Table 1: Number of SNB Intervention Transactions (1989 to 1995)

	Total SNB Transactions	Total Reported Interventions	Only CHF/USD SNB Coor-Inter	Only CHF/USD Reported Coor-Inter
Total Observations	519	165	496	138
Number of days	69	63	59	53
Number of transactions or reports per day				
average	7.52	2.39	6.67	2.33
median	5	2	5	2
max	36	9	18	9
min	1	0	1	0
std. deviation	6.38	1.79	4.22	1.86
skewness	2.39*	1.53*	1.14*	1.63*
kurtosis	7.18*	3.18*	0.52	3.37*
corr(ACTUAL, REPORT	TED_t) 0.2	1	0	33
Sign Test(ACTUAL, RE.	$PORTED_t$) 0.0	0	0.0	00

Table 2: Statistical Properties of SNB Intervention Transactions and Reported Interventions

Notes: *ACTUAL*, is the number of SNB transactions and *REPORTED*, is the number of Reuters reports for intervention day *t*. * denotes that the null hypothesis of no skewness and no kurtosis is rejected at the 5% significance level. The Sign Test considers whether the distribution of the actual transactions per day and the reported interventions are the same; their *p*-values are reported.

Table 3: OLS Regressions of the Time Difference

	(1)	(2)	(3)	(4)	(5)	(6)
CONSTANT	1158.245* (263.536)	1056.645* (246.797)	1081.856* (253.644)	1116.021* (274.555)	787.231* (203.664)	1096.301 (262.092)
YEAR _t	-11.863* (2.805)	-10.837* (2.578)	-11.401* (2.766)	-11.574* (2.908)	-7.809* (2.250)	-11.462* (2.792)
MONDAY _t	-29.250 (18.295)	-33.014 (18.163)	-31.222 (19.550)	-29.742 (18.462)	-26.427 (015.831)	-29.566 (18.598)
TUESDAY,	-56.274* (13.934)	-55.242* (11.931)	-58.771* (13.887)	-60.151* (14.300)	-68.203* (15.295)	-57.006* (12.697)
WEDNESDAY,	-17.220 (17.605)	-15.053 (18.812)	-13.990 (19.251)	-13.299 (21.172)	-17.214 (12.668)	-14.872 (19.331)
THURSDAY,	78.063* (22.345)	80.502* (23.537)	81.077* (24.348)	85.562* (24.816)	86.517* (20.974)	82.677* (23.526)
AFTERNOON _t	-1.806 (2.236)					
ACTUAL _t		-2.803 (2.214)				
COORDINATED,			10.526 (12.287)			
<i>VOLUME</i> ^t				-1.265 (2.381)		
CONFIRMED _t					-1.2654 (2.381)	
R^2	0.82	0.82	0.82	0.82	0.82	0.81
Degrees of Freedom	14	14	14	14	14	15

Dependent Variable is the time difference between the first SNB intervention and the first Reuters report

Notes: *YEAR*_{*t*} is the year in which the intervention was conducted; the day-of-the-week effects are captured through the dummy variables $MONDAY_t$, $TUESDAY_t$, $WEDNESDAY_t$, and $THURSDAY_t$; $AFTERNOON_t$ is a dummy variable +1 if the first intervention is conducted in the afternoon, otherwise 0; $TRADES_t$ is the number of SNB intervention transaction for day *t*; $COORDINATED_t$ is +1 if the SNB intervention is coordinated with either the Federal Reserve or the Bundesbank; $VOLUME_t$ is the intervention volume for day *t*; $CONFIRMED_t$ is a dummy variable +1 if the Reuters report mentions that the intervention was confirmed by the SNB, otherwise 0. Robust standard errors are given in the parentheses and * denotes significance at the 5% level.

Table 4: Probit Analysis of the Likelihood of a Reuters Report

intervention; otherwise 0 (Recall there are no false Reuters reports of a SNB intervention).								
	(1)	(2)	(3)	(4)	(5)			
CONSTANT	-33.167* (9.651)	-31.298* (9.533)	-33.119* (9.292)	-33.062* (9.223)	-36.155* (9.891)			
YEAR	0.362* (0.107)	0.350* (0.104)	0.371* (0.102)	0.376* (0.101)	0.410* (0.109)			
MONDAY _t			0.200 (0.506)	0.192 (0.507)	0.414 (0.517)			
TUESDAY,			-0.003 (0.462)	-0.009 (0.467)	0.139 (0.483)			
WEDNESDAY _t			-0.232 (0.556)	-0.246 (0.551)	-0.228 (0.572)			
THURSDAY,			0.434 (0.556)	0.435 (0.557)	0.689 (0.562)			
<i>VOLUME</i> _t				-0.001 (0.002)	-0.001 (0.002)			
AFTERNOON _t					0.567 (0.414)			
COORDINATED,		-0.794 (0.622)	-1.021 (0.671)	-1.454 (1.002)	-1.836 (1.045)			
Pseudo- <i>R</i> ²	0.18	0.19	0.21	0.21	0.23			
Cases Correct	55	55	53	52	55			
Degrees of Freedom	67	66	62	61	60			

Dependent variable is +1 when Reuters reports an intervention with a time stamp between 8:00 and 17:30 Zurich time on the day of an SNB intervention; otherwise 0 (Recall there are no false Reuters reports of a SNB intervention).

Notes: *YEAR*, is the year in which the intervention was conducted; the day-of-the-week effects are captured through the dummy variables $MONDAY_t$, $TUESDAY_t$, $WEDNESDAY_t$, and $THURSDAY_t$; $VOLUME_t$ is the intervention volume for day t; $AFTERNOON_t$ is a dummy variable +1 if the first intervention is conducted in the afternoon, otherwise 0; $COORDINATED_t$ is +1 if the SNB intervention is coordinated with either the Federal Reserve or the Bundesbank. Robust standard errors are given in the parentheses and * denotes significance at the 5% level.

	(1)	(2)	(3)	(4)	(5)	(6)
CONSTANT	5.130* (0.743)	0.620 (0.438)	-3.428* (1.688)	-1.290 (0.661)	-1.260 (1.027)	-1.217 (1.004)
VOLUME _t		0.066* (0.006)		0.058* (0.006)	0.057* (0.006)	0.058* (0.006)
SESSIONS _t			6.216* (1.461)	1.892* (0.662)	1.883* (0.666)	1.921* (0.674)
AFTERNOON _t					-0.028 (0.710)	0.035 (0.716)
<i>VOLATILITY</i> _t						-0.001 (0.002)
Jarque-Bera Test	0.000	0.006	0.000	0.004	0.004	0.001
R^2	0.00	0.81	0.50	0.84	0.84	0.84
Degrees of Freedom	68	67	67	66	65	64

Table 5: Regressions of (Number of Actual Trades minus Number of Reuters Reports)

Dependent Variable: Frequency error = (ACTUAL₁ - REPORTED₁)

Notes: $ACTUAL_t$ is the number of SNB transactions on intervention day t; $REPORTED_t$ is the number of Reuters reports on SNB interventions for day t; $VOLUME_t$ is the intervention volume for day t; $SESSIONS_t$ is the number of intervention sessions lasting no more than 30 minutes with an interval of at least 30 minutes; $AFTERNOON_t$ is a dummy variable +1 if the first intervention is conducted in the afternoon, otherwise 0; $VOLATILITY_t$ is = $[max(s^*_{it}) - min(s^*_{it})]^2$, where s^*_{it} is the *i*th transactions price of a SNB intervention for day t. Robust standard errors are given in the parentheses and * denotes significance at the 5% level. The Jarque-Bera test reports the p-values.

Dependent Variable:	V1 _t	VI ₁	$V2_t$	<i>V</i> 2,	V3 _t	V3,	V4 _t	V4 _t
CONSTANT	8.786* (2.197)	3.340 (4.503)	-25.685* (6.777)	18.421 (9.758)	0.081* (0.005)	0.083* (0.007)	-0.002 (0.007)	-0.002 (0.007)
ACTUAL _t	0.631* (0.307)		8.357* (1.181)		0.093 (0.056)		0.002* (0.001)	
REPORTED,		4.261* (2.011)		7.841 (4.003)		0.001 (0.003)		0.005* (0.002)
\mathcal{E}_{t-1}^2							0.032* (0.007)	0.032* (0.008)
<i>h</i> _{<i>t</i>-1}							0.912* (0.0197)	0.918* (0.019)
η (student t)							7.120* (1.070)	7.110* (1.089)
R^2	0.05	0.17	0.58	0.04	0.03	0.01		
L							-637.26	-639.26
Degrees of Freedom	67	67	67	67	67	67	2073	2073
Estimation	OLS	OLS	OLS	OLS	OLS	OLS	ML	ML

Table 6: Exchange Rate Volatility and Trading Volume

Notes: The estimation with the dependent (volatility) variables V1, V2, and V3 are with OLS and robust standard errors are given in parentheses. $V1_t = [\max(s_t) - \min(s_t)]^2$, where s_t is the CHF/USD on the days of an SNB intervention and $V2_t = [\max(s^*_{it}) - \min(s^*_{it})]^2$, where s^*_{it} is the *i*th transactions price of a SNB intervention for day *t*. The volatility variable, V3, is a volatility (one-day ahead) forecast stemming from a GARCH(1,1) ~ student-t model. The volatility variable, V4, is derived from a GARCH(1, 1) ~ student-t with trading volume as an independent regressor. The (daily) exchange rate for V3 and V4 is the CHF/USD. *ACTUAL*_t is the number of SNB transactions and *REPORTED*_t is the number of Reuters reports for intervention day t. Standard errors are given in the parentheses for $V4_t$ and robust standards for $V1_t$, $V2_t$, and $V3_t$. * denotes significance at the 5% level.